Reentrant Phase Coherence in Superconducting Nanowire Composites

Diane Ansermet^{*},[†] Alexander P. Petrović^{*},^{*,†} Shikun He,[†] Dmitri Chernyshov,[‡]

Moritz Hoesch,[¶] Diala Salloum,^{§,∥} Patrick Gougeon,[§] Michel Potel,[§] Lilia Boeri,[⊥]

Ole Krogh Andersen,[#] and Christos Panagopoulos^{*,†}

Division of Physics and Applied Physics, School of Physical and Mathematical Sciences, Nanyang Technological University, 637371 Singapore, Swiss-Norwegian Beamline, European Synchrotron Radiation Facility, 6 rue Jules Horowitz, F-38043 Grenoble Cedex, France, Diamond Light Source, Harwell Campus, Didcot OX11 0DE, Oxfordshire, United Kingdom, Sciences Chimiques, CSM UMR CNRS 6226, Université de Rennes 1, Avenue du Général Leclerc, 35042 Rennes Cedex, France, Faculty of Science III, Lebanese University, PO Box 826, Kobbeh-Tripoli, Lebanon, Institute for Theoretical and Computational Physics, TU Graz, Petersgasse 16, 8010 Graz, Austria, and Max Planck Institute for Solid State Research, Heisenbergstrasse 1, D-70569 Stuttgart, Germany

E-mail: appetrovic@ntu.edu.sg; christos@ntu.edu.sg

^{*} These authors contributed equally to this work.

Abstract

The short coherence lengths characteristic of low-dimensional superconductors are associated with usefully high critical fields or temperatures. Unfortunately, such materials are often sensitive to disorder and suffer from phase fluctuations in the superconducting order parameter which diverge with temperature T, magnetic field H or current I. We propose an approach to overcome synthesis and fluctuation problems: building superconductors from inhomogeneous composites of nanofilaments. Macroscopic crystals of quasi-one-dimensional $Na_{2-\delta}Mo_{6}Se_{6}$ featuring Na vacancy disorder ($\delta \approx 0.2$) are shown to behave as percolative networks of superconducting nanowires. Long range order is established via transverse coupling between individual one-dimensional filaments, yet phase coherence remains unstable to fluctuations and localization in the zero-(T,H,I) limit. However, a region of reentrant phase coherence develops upon raising (T,H,I). We attribute this phenomenon to an enhancement of the transverse coupling due to electron delocalization. Our observations of reentrant phase coherence coincide with a peak in the Josephson energy E_J at non-zero (T,H,I), which we estimate using a simple analytical model for a disordered anisotropic superconductor. Na_{2- δ}Mo₆Se₆ is therefore a blueprint for a future generation of nanofilamentary superconductors with inbuilt resilience to phase fluctuations at elevated (T,H,I).

KEYWORDS: superconductivity · nanofilaments · quasi-one-dimensional · reentrance

Composite nanofilamentary systems offer a unique environment in which to study the effects of dimensionality and phase fluctuations on the superconducting transition.¹ Such materials may

^{*}To whom correspondence should be addressed

[†]Division of Physics and Applied Physics, School of Physical and Mathematical Sciences, Nanyang Technological University, 637371 Singapore

[‡]Swiss-Norwegian Beamline, European Synchrotron Radiation Facility, 6 rue Jules Horowitz, F-38043 Grenoble Cedex, France

[¶]Diamond Light Source, Harwell Campus, Didcot OX11 0DE, Oxfordshire, United Kingdom

[§]Sciences Chimiques, CSM UMR CNRS 6226, Université de Rennes 1, Avenue du Général Leclerc, 35042 Rennes Cedex, France

^{II}Faculty of Science III, Lebanese University, PO Box 826, Kobbeh-Tripoli, Lebanon

¹Institute for Theoretical and Computational Physics, TU Graz, Petersgasse 16, 8010 Graz, Austria

[#]Max Planck Institute for Solid State Research, Heisenbergstrasse 1, D-70569 Stuttgart, Germany

be described as "quasi-one-dimensional" (q1D), since they exist in bulk macroscopic form yet exhibit an intense uniaxial anisotropy in their physical properties. Modulating the transverse (interfilamentary) coupling in these materials is of fundamental interest due to an expected dimensional crossover, whose impact on the electronic properties remains unclear.² From a practical perspective, one can also imagine synthetic "ropes" of coupled one-dimensional (1D) nanowires as future superconducting cables.³ Aside from the obvious morphological advantage, there are powerful incentives to develop functional superconductors from nanoscale q1D building blocks. Firstly, orbital limiting is suppressed in q1D superconductors,⁴ thus increasing the critical field H_{c2} to the Pauli limit (and in principle, a q1D superconductor with triplet pairing would be completely immune to magnetic fields). Secondly, various mechanisms for enhancing the critical temperature T_c exist in superconducting nanostructures, including tuning the density of states through van Hove singularities, shape resonances,⁵ strain-induced renormalization of the electronic structure⁶ and shell effects.⁷ Coupled arrays of nanowires therefore represent an attractive and realistic route towards developing new functional superconductors, as well as exploring the role of dimensionality in correlated electron systems.

Although fabrication techniques for such nanofilamentary composites are in their infancy, we may hasten their development by studying quasi-one-dimensional (q1D) crystals featuring chainlike structures, which behave as weakly-coupled arrays of parallel nanowires. Within the superconducting phase, coupling between nanowires is expected to occur *via* the Josephson effect, *i.e.* phase-coherent Cooper pair tunnelling.⁸ An identical process is responsible for establishing longrange order between crystal planes in highly two-dimensional (2D) superconductors, including cuprates⁹ and pnictides.¹⁰ However, the superconducting transitions in q1D materials exhibit important differences compared with 2D or 3D superconductors, which we summarize in Fig. 1(a). In a q1D system, transverse Josephson coupling (*i.e.* phase-coherent inter-chain Cooper pair tunnelling) is a second order process² which occurs below temperature $T_J \ge t_{\perp}^2/t_{//}$, where t_{\perp} and $t_{//}$ are the single-particle hopping energies perpendicular and parallel to the structural chains. For most q1D superconductors, $T_c \ll t_{\perp}^2/t_{//}$ and there is a direct transition from the normal state to a quasi-three-dimensional (q3D) superconducting phase (a detailed discussion is provided in section I of the Supporting Information (SI)). However, if the anisotropy and the pairing interaction are both sufficiently large, the onset temperature for superconducting fluctuations T_{ons} may be greater than $t_{\perp}^2/t_{//}$: in this case, a "2-step" superconducting transition occurs. Below T_{ons} , 1D superconductivity develops within individual chains but topological defects (phase slips) locally suppress the amplitude of the superconducting order parameter $|\Psi|$ to zero, creating a resistive state identical to that of a single nanowire.^{11–13} Subsequently, a 1D \rightarrow q3D dimensional crossover occurs within the superconducting state: phase coherence (and hence long range order) are established at $T_J < T_{ons}$.

The M_2 Mo₆Se₆ family¹⁴ (M = Tl, In, Na, K, Rb, Cs) are archetypal q1D materials, in which infinite-length (Mo₆Se₆)_∞ chains are aligned along the *c* axis of a hexagonal lattice (Fig. 1(b)). *M* ions are intercalated between the chains and act as a charge reservoir for a single 1D conduction band of predominant Mo d_{xz} character. Transverse coupling occurs *via* the *M* ions and the electronic anisotropy may hence be tuned by selection of *M*. Furthermore, M_2 Mo₆Se₆ crystals typically display small *M* ion deficiencies,¹⁵ constituting an intrinsic disorder. These *M* vacancies reduce the coupling between (Mo₆Se₆)_∞ chains and break them electronically into finitelength segments. Tl₂Mo₆Se₆ and In₂Mo₆Se₆ are already known to exhibit superconducting ground states;^{16–18} M_2 Mo₆Se₆ are therefore ideal materials in which to investigate the behavior of future superconducting composites made from coupled nanowire arrays.

In this work, we show that disordered single crystals of superconducting Na_{2- δ}Mo₆Se₆ display "reentrant" characteristics, where phase coherence is stabilized by an increased inter-filamentary coupling within a region of non-zero (T, H, I) phase space. The ability to control the transverse phase coherence by modulating (T, H, I) arises from the sensitivity of the inter-filamentary coupling to electron localization, which is gradually suppressed as (T, H, I) increase. Reentrant phase coherence is a highly desirable property, since maintaining phase stiffness¹⁹ at elevated (T, H, I) is perhaps the greatest challenge to the development of new functional superconductors.²⁰ Our results pave the way towards synthesizing nanofilamentary materials whose superconducting properties are enhanced rather than destroyed within the high (T, H, I) domain.

RESULTS

Electronic and crystal structure of $Na_{2-\delta}Mo_6Se_6$

Our identification of Na_{2- δ}Mo₆Se₆ as a model nanofilamentary superconductor was motivated by a combination of electronic structure calculations and crystal growth considerations. Firstly, strong crystalline anisotropy (*i.e.* a weak transverse coupling) is an essential prerequisite for accurately simulating a nanofilamentary superconductor. Using *ab initio* density functional theory, we have calculated transverse Josephson coupling temperatures $t_{\perp}^2/t_{//} = 4.4$ K, 3.0 K, 1.0 K for Tl₂Mo₆Se₆, In₂Mo₆Se₆ and Na₂Mo₆Se₆ respectively (see SI section I for details). The ground state of Na_{2- δ}Mo₆Se₆ has until now remained unknown; however the extremely weak transverse coupling implies that any superconducting order parameter in this material will be highly anisotropic and exhibit a low phase stiffness. Secondly, the small Na atomic radius and elevated growth temperature (1750 °C) are expected to increase the Na ion mobility during crystal synthesis, resulting in a substantially larger Na deficiency than the usual ~ 2.5 – 5% observed in Tl₂Mo₆Se₆.¹⁵ Increasing the Na vacancy concentration (and hence the disorder) will result in crystals which are more realistic analogies to an inhomogeneous nanofilamentary array.

We therefore synthesized a series of needle-like Na_{2- δ}Mo₆Se₆ single crystals with typical lengths 2-3 mm (see Methods for details). Synchrotron X-ray diffraction measurements indicate a typical 10% Na deficiency, *i.e.* $\delta \approx 0.2$, although the (Mo₆Se₆)_{∞} crystal superstructure remains highly ordered. [A complete structural refinement is included in the Supporting Information.] The influence of the Na vacancy-induced disorder can clearly be seen in the electrical resistivity R(T,H,I), which rises due to localization at low temperature (Fig. S6) before the crystals undergo a transition to a superconducting ground state (Figs. 2,3). Here we focus on the extent and control of phase-coherent superconductivity as a function of (T,H,I) alone. A brief discussion of the possibility of tuning the superconducting ground state by varying the disorder level may be found in SI section VIII.

Dimensional crossover in the superconducting transition

We first demonstrate that Na_{2- δ}Mo₆Se₆ displays the 2-step transition outlined in Fig. 1(a). Figure 2 shows the superconducting transitions in R(T) for a typical Na_{2- δ}Mo₆Se₆ single crystal with $T_{ons} = 2.7$ K. Na vacancy disorder will reduce the coherence length ξ and hence the energy barrier to topological defect formation^{12,13} in the 1D regime ($T_J < T < T_{ons}$). We therefore anticipate an important contribution to R(T) from thermally-activated phase slips (TAPS) along individual (Mo₆Se₆)_{∞} nanowires within this temperature range. To model our data, we adapt the well-known Langer-Ambegaokar-McCumber-Halperin (LAMH) TAPS model to describe an array of superconducting nanowires and proceed to fit the R(T) superconducting transitions (Fig. 2). A detailed discussion of the LAMH model may be found in SI section IIIB,C. Directly below T_{ons} , our model accurately reproduces R(T) independently of the excitation *I*: this indicates a universal onset of fluctuating 1D superconductivity. To the best of our knowledge, Na_{2- δ}Mo₆Se₆ is the first bulk q1D superconductor to be accurately described by any 1D phase slip theory.

However, 1D LAMH theory can only describe our data over a finite temperature range ~ 0.4 K. As the temperature is reduced further, an anomaly appears in each R(T) curve whose position is displaced to lower temperature as I increases. For $I \le 0.1$ mA, the LAMH regime in R(T) is terminated by a sharp peak: this corresponds to a suppression of single-particle tunnelling between phase-incoherent superconducting filaments, followed by the onset of phase coherence (*i.e.* interchain Cooper pair tunnelling) at lower temperature. R(T) subsequently forms a finite-resistance plateau instead of falling to zero, which we attribute to isolated barriers such as micro-cracks and twin boundaries separating macroscopic phase-coherent superconducting regions (SI sections IIID, VIII). Eventually R(T) rises again as $T \rightarrow 0$: this is the first experimental signature of reentrance. In contrast, for I > 0.1 mA the resistance begins to diverge from the LAMH model around $T \sim$ 1.8 K but continues to fall without forming a plateau, and eventually saturates with no upturn in the $T \rightarrow 0$ limit. The sharp peak is smeared into a broad hump (Fig. S3), which we attribute to pair-breaking effects from the increased current. Together, these features indicate the emergence of a phase-coherent q3D superconducting state composed of coupled 1D filaments.

Our electronic structure calculations predict that a 1D \rightarrow q3D dimensional crossover for twoparticle hopping (*i.e.* Josephson coupling) should occur at temperature $t_{\perp}^2/t_{//} = 1.0$ K (SI Section I). However, the anomaly in the R(T) data and the deviation from LAMH fits suggest that transverse coupling develops at higher temperature 1.4 K $\leq T_J \leq 2.0$ K. This increase in T_J relative to our theoretical expectations may be attributed to two factors: firstly, any defects (including Na vacancies) strongly reduce the effective $t_{//}$ due to the ease of blocking electron motion along a single (Mo₆Se₆)_∞ filament. Although it may initially seem counter-intuitive for inter-chain defects to influence intra-chain transport, each Na vacancy not only removes one electron from the conduction band (which is predominantly of Mo d_{xz} character), but also locally modifies the crystal field. In such intensely anisotropic materials, even minor crystal field inhomogeneities can lead to an enhanced back-scattering at low temperature.²¹ Secondly, T_J is believed to be enhanced to higher temperatures by increasingly strong electron-electron interactions,² although the behavior of q1D electron liquids below the single-particle dimensional crossover temperature ($T_x \leq t_{\perp} \sim 120$ K in Na_{2-\delta}Mo₆Se₆) remains to be completely understood.

Interestingly, our experimental R(T) and voltage-current V(I) data share all the features of the well-known Berezinskii-Kosterlitz-Thouless (BKT) transition, which establishes long-range order in 2D materials. This suggests that an exponential divergence in the transverse phase correlation length occurs close to T_J in q1D materials. The similarity between 2D systems exhibiting BKT transitions and q1D superconductors becomes apparent upon considering the phase of the order parameter on each 1D filament (Fig. S4(a)). In the plane perpendicular to the filaments, the spatial variation of the phase satisfies 2D *XY* symmetry. However, the validity of BKT physics in q1D materials is neither obvious nor trivial, since it would imply that phase fluctuations parallel to the filaments do not influence the onset of transverse phase coherence. Nevertheless, a BKT-type analysis (SI section IIIE) of our transport data yields $T_J = 1.71$ K, in good agreement with the anomalies which we observe in our R(T) data.

Combining our LAMH fitting parameters and T_J enables us to estimate a typical filament diameter ~ 0.4-0.7 nm (SI section IV). This corresponds closely to the (Mo₆Se₆)_{∞} chain diameter of 0.60 nm and the hexagonal lattice parameter a = 0.86 nm, indicating that single (Mo₆Se₆)_{∞} chains behave as 1D superconducting nanowires. Our analysis also indicates that current flows inhomogeneously through Na_{2- δ}Mo₆Se₆ and is supported by simulations of a disordered q1D conductor with an anisotropic random resistor network (SI section V). We attribute the inhomogeneous flow to the enhanced influence of disorder in 1D materials: above T_J , defects (e.g. Na vacancies) restrict transport along individual (Mo₆Se₆)_{∞} chains, forcing the current to follow a highly percolative route.

Reentrant phase coherence

Aside from the 2-step 1D \rightarrow q3D transition, the major feature of interest in Fig. 2 is the rise in resistance as $T \rightarrow 0$ for $I \leq 0.1$ mA. This reversion to a fluctuation-dominated state suggests that the transverse phase coherence is fragile and reentrant. We track the evolution of the reentrance with current in Fig. 3(a), where three important trends may be identified. Firstly, the superconducting transition is conventionally suppressed to lower temperature as I increases. However, the temperature dependence of the critical current $I_c(T)$ does not follow the standard Bardeen relation derived for bulk superconductors²² (Fig. 3(a) inset), remaining unusually large at high temperature. Secondly, for T < 1 K the resistance falls as I rises. This indicates that elevated currents induce reentrant phase coherence even in the $T \rightarrow 0$ limit. Thirdly, the resistance rises (signalling a loss of phase coherence) upon reducing the temperature for $I \leq 0.1$ mA. Long range superconducting order is therefore only stable within a well-defined region of non-zero (T, I) phase space.

To determine whether the phase coherence is also reentrant in magnetic fields, we measure the magnetotransport perpendicular and parallel to the *c* axis (Fig. 3(b-e)). A clear dichotomy is observed between data acquired using low (Fig. 3(b,d)) and high (Fig. 3(c,e)) currents. The R(T)transitions in $I_{high} \equiv 0.6$ mA resemble those of a conventional superconductor (albeit substantially broadened) and no trace of reentrance is visible. In this case, transverse phase coherence has already been stabilized by the large current and hence the magnetic field exhibits a purely destructive effect on superconductivity. In contrast, for $I_{low} \equiv 1 \ \mu A$, R(T) rises at low temperature, indicating field-induced reentrance. For $H_{\perp} = 0.75$ T, R(T) falls again below T = 0.5 K, indicating double-reentrant behavior.^{23,24} Crucially, both phase coherence and double-reentrance are absent as $T \rightarrow 0$ in our zero-field data acquired at low current. This implies that a sequence of superconducting fluctuations, suppression of quasiparticle tunnelling and eventual macroscopic phase coherence (which has been suggested to create "double dips" in $R(T \rightarrow 0)$ in other inhomogeneous superconductors^{25,26}) cannot be responsible for these data. Instead, the double-reentrance may be a signature of a divergent H_{c2} caused by mesoscopic fluctuations.²⁷

Regardless of the applied current, the magnetotransport varies strongly with the field orientation, as expected for a q1D superconductor. We quantify this anisotropy *via* the temperature dependence of the upper critical fields $H_{c2\perp,//}(T)$, which we plot in Fig. 3(f). Using the Werthamer-Helfand-Hohenberg (WHH) model to estimate $H_{c2//}(T = 0, I_{small})$ and subsequently applying anisotropic GL theory (SI Section VI), we extract coherence lengths 14.4 nm $\leq \xi_{//}(0) \leq 21.0$ nm, 4.28 nm $\leq \xi_{\perp}(0) \leq 4.58$ nm and an anisotropy $\varepsilon \equiv \xi_{//}/\xi_{\perp}$ of $3.14 \leq \varepsilon \leq 4.90$. This value is lower than the 12.6 reported for Tl₂Mo₆Se₆, ¹⁷ in spite of the increased electronic anisotropy: $t_{//}/t_{\perp} = 86$ for Na_{2- δ}Mo₆Se₆, *versus* 31 for Tl₂Mo₆Se₆. Two factors are responsible for this: firstly, disorder from the high Na vacancy density strongly suppresses $\xi_{//}$ and hence ε . This is exposed by the orbitally-limited values for $H_{c2\perp}$ in Tl₂Mo₆Se₆ and In₂Mo₆Se₆: 0.47 T and 0.25 T respectively,¹⁷ an order of magnitude lower than the 3.7-5 T measured for Na_{2- δ}Mo₆Se₆. [Note that this reduction in ε also supports the previously-discussed enhancement of T_J above $t_{\perp}^2/t_{//} \equiv 1.0$ K.] Secondly, our estimated $H_{c2//} \approx 16-18$ T exceeds the weak-coupling BCS Pauli limit $H_P \equiv 1.84T_{ons} = 5.0$ T. This means that paramagnetic rather than orbital limiting is likely to suppress superconductivity for H//c and hence GL theory may only provide an upper limit for ξ_{\perp} .

A striking divergence of R(T) is observed at low current for $T \leq 0.8$ K and $H_{\perp} \gtrsim 2.5$ T (Fig. 3(d)). This is a signature of magnetic field-induced Anderson localization, predicted to occur in q1D materials when a field is applied perpendicular to the high-conductivity axis.²⁸ In the nor-

mal state, the conditions for localization are $\hbar \omega_c \gg t_{\perp}$ and $k_B T \ll t_{\perp}$ (where ω_c is the cyclotron frequency $\mu_0 He/m_e$). Since electrons are paired for $T < T_{ons}$, Josephson tunnelling supplants single-particle hopping as the transverse coupling mechanism and we replace t_{\perp} in the above conditions with $k_B T_J$. Cooper pair localization is therefore expected for $H_{\perp} \gg 1.3$ T and $T \ll 1.7$ K, in good agreement with our data. The resistance does not diverge for high currents (Fig. 3(e)) due to the pair-breaking effect of the increased current: in this case, field-induced localization is only expected for $\mu_0 H > t_{\perp} m_e / \hbar e \equiv 90$ T.

Experimental phase diagram

The reentrance visible within our R(T) data in Figs. 2,3 may be summarized by independently scanning R(T), $R(H_{\perp,//})$ and R(I) (Fig. 4(a)). In the superconducting phase of Na_{2- δ}Mo₆Se₆, *R* is always minimized at non-zero (T, H, I): this is in direct contrast to the behavior of a conventional bulk superconductor, where phase fluctuations in *R* are invariably minimized as $(T, H, I) \rightarrow 0$. We highlight the fact that the $R(H_{//,\perp})$ and R(I) curves were acquired at T = 0.1 K, thus confirming that transverse phase coherence is reentrant even as $T \rightarrow 0$ for sufficiently large magnetic fields or currents. We also note that the magnetoresistance (MR) is initially positive for $R(H_{\perp,//})$, before falling steeply to its minimum value as transverse coupling is established. Conversely, quasiparticle tunnelling contributions to the transport would be expected to yield a gradual, monotonic negative MR prior to reentrance at low temperature.²⁹ The absence of such a feature from our data provides further evidence that quasiparticle tunnelling does not play a major role in the reentrant behavior of Na_{2- δ}Mo₆Se₆.

We map the extent of phase coherence in Na_{2- δ}Mo₆Se₆ by assembling our experimental data into a single phase diagram (Fig. 4(b)). $H_{c2}(T)$ and $I_c(T)$ (circles) from Figs. 2,3 accurately describe the evolution of the superconducting transition, but do not capture the loss of phase coherence at lower temperature. To track this loss of coherence, we therefore define a "reentrance threshold" temperature $T_R(H,I)$ (stars) using the minima in R(T,H) from Figs. 3,4(a). T_R varies from zero to 1.6 K, illustrating how the reentrant regime spans a broad temperature range as (H,I) are tuned. At temperatures below $T_R(H,I)$, neighboring filaments are phase-incoherent and Na_{2- δ}Mo₆Se₆ exhibits the finite resistance characteristic of a fluctuating 1D superconductor. The volume enclosed by $H_{c2}(T)$, $I_c(T)$ and $T_R(H,I)$ in (T,H,I) phase space hence contains a reentrant "shell" of phase-coherent superconductivity (dark red shading in Fig. 4(b)), which surrounds a phase-incoherent regime as $(T,H,I) \rightarrow 0$ (pink shading in Fig. 4(b)). Even if two of (T,H,I) fall to zero, reentrance can still occur if the third parameter is sufficiently large: for example, phase coherence is still reentrant as $(T,H) \rightarrow 0$ above a threshold $I \sim 0.1$ mA.

Mechanisms for reentrance

In an inhomogeneous superconductor, reentrance may occur if the Josephson energy $E_J(T,H,I)$ rises with respect to the thermal energy k_BT (or the Coulomb energy E_C in granular materials).^{23,30–34} E_J is a measure of the phase stiffness (and hence the coupling strength) between neighboring superconducting regions: microscopically, E_J is proportional to the spatial overlap of the Cooper pair wavefunctions from each region. A rise in E_J increases the energy cost of creating phase discrepancies, hence facilitating Cooper pair (Josephson) tunnelling between the regions. Once E_J exceeds a threshold value of the order of $k_BT + E_C$, global phase coherence is established. Previous experimental observations of reentrance attributed to Josephson effects have generally occurred in amorphous, ultra-thin or granular films.^{24,26,29,34–40}

 $Na_{2-\delta}Mo_6Se_6$ is not an inhomogeneous or granular superconductor in the traditional sense, where phase coherence is determined by the ratio of E_J to E_C for individual grains.^{31,32} Instead, it is a crystalline superconductor whose normal state is a localized metal, due to the combination of Na vacancy disorder and intense 1D anisotropy. Signatures of localization are clearly visible in the normal-state resistance R_{NS} , which diverges as $T \rightarrow 0$ and displays a large negative magnetoresistance (Fig. S6). Localization causes electronic states which lie close in energy to become widely separated in space,⁴¹ leading to a characteristic activation energy⁴² $E_a(T,H)$. Although we deduce the presence of localization from the normal-state transport, its influence persists within the superconducting phase, where pairing occurs between localized electrons (provided that $\xi_{//}$ remains shorter than the localization length⁴¹). As the temperature falls, the electron wavefunctions become increasingly localized and the inter-filamentary pair hopping energy begins to fall below the $t_{\perp}^2/t_{//}$ limit imposed by the electronic anisotropy. This implies a progressive reduction in the wavefunction overlap between neighbouring filaments: localization is suppressing the transverse coupling and hence E_J . Eventually, $E_J(T,H,I)$ falls below the threshold for phase coherence $\sim k_B T$ at $T = T_R(H,I)$. The influence of localization is accentuated by an emergent spatial inhomogeneity in the superconducting order parameter^{43–45} which may locally suppress pairing, leading to further reductions in E_J . To achieve reentrant phase coherence, it is necessary to increase E_J by delocalising the electrons. In principle, this may be achieved by thermal activation (raising T), reducing the barrier height between localized states (raising I) or Zeeman-splitting localized energy levels⁴⁶ (raising H).

Let us now attempt to model the effects of localization on the transverse phase coherence. The (T,H,I) evolution of the inter-filamentary pair hopping energy cannot be determined experimentally: even if the transverse resistance $R_{\perp}(T,H,I)$ could be accurately measured (an extremely challenging task due to the crystal morphology, anisotropy and disorder), it would contain inseparable contributions from single-particle and pair hopping, and fall to zero (depriving us of information) upon establishing phase coherence. Instead, we estimate the (T,H,I) dependence of E_J within an analytical framework originally proposed by Belevtsev *et al.* for inhomogeneous superconductors:³⁴

$$E_J \propto \frac{1}{R_T} \triangle \tanh\left(\frac{\triangle}{2k_BT}\right)$$
 (1)

where R_T is the resistance between superconducting filaments and \triangle is the pairing energy. For reentrant superconductivity, a peak is expected to form in E_J at finite (T, H, I). Since $\triangle \tanh(\triangle/2k_BT)$ falls monotonically to zero as (T, H, I) increase, a peak in E_J at non-zero (T, H, I) can only develop if the drop in $\triangle \tanh(\triangle/2k_BT)$ is initially compensated by a larger reduction in R_T (see Fig. S7). In the granular superconductors for which equation (??) was originally derived, the origins of this reduction are well understood. Energy levels in individual grains are quantized, creating an activation energy for electron transfer: R_T therefore falls exponentially as T rises. Increasing I also reduces R_T , since the associated increase in voltage diminishes the effective barrier height between grains. If R_T furthermore exhibits negative magnetoresistance, then reentrance may occur upon raising T, H or I. Applying a similar scenario in Na_{2- δ}Mo₆Se₆, we extract $E_a(T,H)$ from $R_{NS}(T,H)$ and treat this term analogously to the granular activation energy discussed above. We do not consider any Coulomb contribution to the reentrance, since Na_{2- δ}Mo₆Se₆ is crystalline and $R_{NS}(T)$ does not obey the Efros-Shklovskii hopping law⁴² indicative of strong Coulomb repulsion. Using a similar current dependence for the inter-filamentary electron transfer rate to that in granular superconductors (see SI Section VII), we may then utilize the framework of equation **??** to estimate the evolution of $E_J(T, H, I)$.

Although we cannot calculate absolute values of E_J (since several scaling parameters remain unknown), we may nevertheless establish the existence and location of any peaks in $E_J(T,H,I)$. The resultant curves are plotted above the corresponding R(T,H,I) data in Fig. 4(a). Independently of changing T, H or I, a peak appears in E_J . The peak positions approximately correspond to the resistance minima and hence the reentrance threshold $T_R(H,I)$. An exception to this trend occurs for H//c, where the minimum in $R(H_{//})$ occurs at a lower field than the peak in $E_J(H_{//})$. This may be caused by the WHH model overestimating the true $H_{c2//}$ for Na_{2- δ}Mo₆Se₆ due to paramagnetic limiting. Finally, we simulate our experimental phase diagram, plotting the theoretical $\Delta(T,H,I)$ instead of $H_{c2}(T), I_c(T)$ and calculating $T_R(H,I)$ by evaluating the locus of the peaks in E_J within the (H,T) and (I,T) planes. The results are shown as an inset to Fig. 4(b): a clear agreement is visible between our experimental and simulated phase diagrams.

DISCUSSION

Our data indicate that phase coherence in superconducting $Na_{2-\delta}Mo_6Se_6$ is stabilized by a large reentrant coupling between electron-doped (Mo_6Se_6)_{∞} chains. The reentrance is a direct consequence of electron localization induced by Na vacancy disorder. To clarify this mechanism, we sketch an inhomogeneous q1D superconductor composed of finite-length dirty nanofilaments in Fig. 5(a). The conduction band electrons become localized at low temperature, leading to a rise in R(T) and a negative MR (Fig. 5(b)). In the $(T,H,I) \rightarrow 0$ limit, Josephson coupling between the nanofilaments is suppressed, resulting in phase-incoherent fluctuating superconductivity. Here we must point out a flaw in our model, which predicts $R_T \rightarrow \infty$ as $T \rightarrow 0$, independently of (H,I). This would imply a vanishing Josephson energy $E_J \rightarrow 0$ and an invariable loss of phase coherence as $T \rightarrow 0$. In contrast, our experiments suggest that phase coherence remains stable at elevated (H,I), even at T = 0 (Fig. 4(b)). R_T must therefore remain finite (*i.e.* metallic) at T = 0.

This discrepancy between data and model is linked to the nature of the disorder-induced superconductorinsulator transition in Na_{2- δ}Mo₆Se₆. It is possible that the typical disorder level in our crystals is sub-critical, *i.e.* $R(T = 0) \ll \infty$ and the q1D hopping model which reproduces our experimental R(T) data (Fig. S6, SI Section VII) is merely valid over a finite temperature range. The superconductor-insulator transition may also be replaced by a superconductor-metal-insulator transition for sufficiently large (H, I), as suggested by the finite resistance which we measure as $T \rightarrow 0$ in Fig. 3(e). We note that zero-temperature metallic states have been predicted⁴⁷ and observed^{45,48} in Josephson-coupled superconducting arrays as well as amorphous Nb_xSi_{1-x}.⁴⁹ However, the physical concept which underlies our model (*i.e.* the formation of peaks in E_J at non-zero (T, H, I)) remains valid regardless of the zero-temperature state of Na_{2- δ}Mo₆Se₆: equation (??) continues to yield values for $T_R(H, I)$ in good agreement with our experimental data, even as our calculated E_J values become vanishingly small in the $T \rightarrow 0$ limit.

Upon increasing (T, H, I), the electrons are delocalized due to thermal activation, Zeeman level splitting and reduced barrier heights. Cooper pairs begin to tunnel between the $(Mo_6Se_6)_{\infty}$ filaments and phase coherence is initially stabilized rather than destroyed (Fig. 5(c)). Provided that the order parameter exhibits *s*-wave symmetry, we conclude that disorder in a nanofilamentary composite is beneficial to superconductivity, shortening $\xi_{//}$ (thus raising $H_{c2\perp}$) while facilitating reentrant phase coherence. Although we acknowledge that T_{ons} is low (≤ 3 K) in Na_{2- δ}Mo₆Se₆ (due to the combination of a small density of states at the Fermi level and weak electron-phonon coupling), the electron delocalization mechanism responsible for reentrance remains active at tem-

peratures at least an order of magnitude higher (see Fig. S6). We stress that in the presence of a pairing interaction, there is no obvious thermal limitation to this reentrance mechanism: negative MR and dR/dT < 0 can both persist up to room temperature in disordered nanomaterials.⁵⁰ Furthermore, we anticipate that competing instabilities (such as density waves partially gapping the Fermi surface) which generate similar normal-state transport properties in other q1D superconductors may also enable reentrant phenomena to develop.

In addition to the transverse coupling detailed above, we cannot rule out some contribution from intra-filamentary defects - *i.e.* Josephson coupling across barriers cutting $(Mo_6Se_6)_{\infty}$ chains to the observed reentrance in $Na_{2-\delta}Mo_6Se_6$. Such defects are certain to be present in our samples, and we believe that they share responsibility for the finite-resistance plateaus which form in R(T)at low current (Figs. 2, S8; SI Section VIII). However, supercurrents can percolate around such barriers without large resistive losses, provided that the chains are phase-coherent: this explains why R(T) remains small and approximately constant in the plateau region. Since phase coherence is established at $T_J > T_R$, the clear rise in the resistance for $T < T_R(H,I)$ must correspond to the loss of transverse phase coherence. This is an inter- rather than intra-filamentary effect. The key role of transverse coupling in establishing phase coherence is confirmed by Fig. 3(d), in which 1D localization of Cooper pairs completely suppresses transverse coupling between $(Mo_6Se_6)_{\infty}$ chains for sufficiently large transverse magnetic fields and low temperatures. If the transverse coupling were not the principal factor controlling the resistance below T_J , R(T) would not diverge as $T \rightarrow 0$, in direct contrast with our data.

In summary, we have demonstrated that Na_{2- δ}Mo₆Se₆ single crystals behave as ideal inhomogeneous nanofilamentary superconductors, in which a 1D \rightarrow q3D dimensional crossover occurs *via* transverse Josephson coupling. Inhomogeneity and disorder result in electron localization, which is evident from the normal-state magnetotransport: the superconducting nanofilaments consequently become decoupled at low temperatures. However, transverse phase coherence is reentrant upon increasing (*T*,*H*,*I*), since the electrons are progressively delocalized and hence the Cooper pair wavefunction overlap rises between neighbouring filaments. This reentrance constitutes a key advantage over homogeneous materials, whose superconducting properties generally deteriorate at elevated (T, H, I) due to phase fluctuations. Together with recent work indicating giant T_c enhancements in superconducting nanoparticles, ^{5–7,51,52} this inbuilt resilience to phase fluctuations supports the assembly of dirty nanowire arrays as an attractive route towards synthesizing new functional superconductors. Moreover, Na_{2– δ}Mo₆Se₆ and similar q1D filamentary materials provide unrivalled opportunities for investigating dimensional crossover and its influence on emergent electronic order: a field of key relevance to low-dimensional materials and nanostructures.

Methods

Crystal growth and characterization

 $Na_2Mo_6Se_6$ precursor powder was prepared using a solid-state ion exchange reaction technique. ⁵³ $Na_{2-\delta}Mo_6Se_6$ single crystals of mass approximately 150 μ g and diameter 100-200 μ m were grown by heating this cold-pressed powder in a sealed Mo crucible at 1750 °C for 3 hours. A full structural (X-ray) characterization may be found in a .cif file attached to the Supporting Information.

Transport measurements

Crystals were initially cleaned using sequential baths of hydrochloric acid, an ethanol/acetone mixture and distilled water. Subsequently, four Au pads of thickness 20 nm were sputter-deposited onto the surface, two at each end of the crystal $(I_{+/-})$ and two closer to the centre $(V_{+/-})$. Electrical contacts were made to these pads using 50 μ m Au wire and Epotek E4110 Ag-loaded epoxy. Resistivity measurements were performed using a standard ac four-probe method (v = 470 Hz) using two separate systems: a Quantum Design Physical Property Measurement System (PPMS) with a 14 T magnet and a cryogen-free dilution refrigerator equipped with a 9 T/4 T vector magnet. RF noise was removed from our measurement cables using ferrite filters prior to entering the dilution refrigerator. Inside the refrigerator, all signals were carried by stainless steel microcoaxial cables. To remove blackbody radiation, the cables were thermally anchored at numerous points (including the mixing chamber, *i.e.* the coldest part of the refrigerator) before reaching the sample. The standard inbuilt ac transport hardware was used in the PPMS, while R(T) measurements in the dilution refrigerator were performed using a Keithley 6221 ac current source and a Stanford SRS830 lock-in amplifier. Both methods provided identical and reproducible data. Importantly, no phase shift was observed by the lock-in, implying that no extrinsic capacitive effects are present in our data. The V(I) curves in Fig. 2 were acquired using a pulsed dc technique with a Keithley 6221 current source and 2182A nanovoltmeter. The crystals are fragile and highly sensitive to thermal cycling from 0.05-300K. They therefore exhibit a finite experimental lifetime, at the end of which R_{NS} exhibits small irreversible jumps after each subsequent thermal cycle. We exclude such "end of lifetime data" from our analysis. The data which we plot in Figs. 2-4 are directly obtained from the raw voltage output of the lock-in using $R = V/I_{ac}$: no further data-processin

Acknowledgement

We thank A. Chang and M. Croitoru for enlightening discussions, and Alexei Bosak (Beamline ID28, ESRF Grenoble) for assistance with data collection and processing. This work was supported by the National Research Foundation, Singapore, through Grant NRF-CRP4-2008-04.

This document is the unedited Author's version of a Submitted Work that was subsequently accepted for publication in ACS Nano, copyright © American Chemical Society after peer review. To access the final edited and published work see DOI: 10.1021/acsnano.5b05450.

Supporting Information Available

Supplementary data including electronic structure calculations, X-ray diffraction, modelling of q1D superconducting transitions, calculation of the filamentary diameter, crystal simulation using an anisotropic random resistor network, Werthamer-Helfand-Hohenberg fits for $H_{c2}(T)$, Josephson energy simulation, a discussion of additional reentrance mechanisms and the impact of tuning the disorder level. (PDF) Crystallographic Information File (CIF)

This material is available free of charge via the Internet at http://pubs.acs.org/.

References

- Klemm, R. A. Theory of the Superconducting Properties of Quasi-One-Dimensional Materials. In *Electronic Properties of Inorganic Quasi-One-Dimensional Compounds*; Monceau, P., Ed.; Springer: Netherlands, 1985; Vol. 1, pp. 195–241.
- (2) Giamarchi, T. Theoretical Framework for Quasi-One Dimensional Systems. Chem. Rev. 2004, 104, 5037–5056.
- (3) Mishra, S.; Song, K.; Koza, J. A.; Nath, M. Synthesis of Superconducting Nanocables of FeSe Encapsulated in Carbonaceous Shell. ACS Nano 2013, 7, 1145–1154.
- (4) Turkevich, L. A; Klemm, R. A. Ginzburg-Landau Theory of the Upper Critical Field in Filamentary Superconductors. *Phys. Rev. B* 1979, *19*, 2520–2539.
- (5) Shanenko, A. A.; Croitoru, M. D. Shape Resonances in the Superconducting Order Parameter of Ultrathin Nanowires. *Phys. Rev. B* 2006, 73, 012510.
- (6) Tian, M.; Wang, J.; Ning, W.; Mallouk, T. E.; Chan, M. H. W. Surface Superconductivity in Thin Cylindrical Bi Nanowire. *Nano Lett.* 2015, 15, 1487-1492.
- (7) Kresin, V. Z.; Ovchinnikov, Y. N. Shell Structure and Strengthening of Superconducting Pair Correlation in Nanoclusters. *Phys. Rev. B* 2006, 74, 024514.
- (8) Schulz, H. J.; Bourbonnais, C. Quantum Fluctuations in Quasi-One-Dimensional Superconductors. Phys. Rev. B 1983, 27, 5856-5859.
- (9) Kleiner, R.; Steinmeyer, F.; Kunkel, G.; Muller, P. Intrinsic Josephson Effects in Bi₂Sr₂CaCu₂O₈ Single Crystals. *Phys. Rev. Lett.* 1992, 68, 2394–2397.
- (10) Moll, P. J. W.; Zhu, X.; Cheng, P.; Wen, H.-H.; Batlogg, B. Intrinsic Josephson Junctions in the Iron-Based Multi-Band Superconductor (V₂Sr₄O₆)Fe₂As₂. *Nat. Phys.* **2014**, *10*, 644–647.

- (11) Bezryadin, A.; Lau, C. N.; Tinkham, M. Quantum Suppression of Superconductivity in Ultrathin Nanowires. Nature 2000, 404, 971–974.
- (12) Arutyunov, K. Y.; Golubev, D. S.; Zaikin, A. D. Superconductivity in One Dimension. Phys. Rep. 2008, 464, 1-70.
- (13) Altomare, F.; Chang, A. M. In One-Dimensional Superconductivity in Nanowires; Wiley-VCH Verlag GmbH & Co.: Weinheim, Germany, 2013.
- (14) Potel, M.; Chevrel, R.; Sergent, M.; Armici, J.; Decroux, M.; Fischer, Ø. New Pseudo-One-Dimensional Metals: M_2 Mo₆Se₆ (M = Na, In, K, Tl), M_2 Mo₆Se₆ (M = K, Rb, Cs), M_2 Mo₆Te₆ (M = In, Tl). J. Solid State Chem. **1980**, 35, 286–290.
- (15) Brusetti, R.; Briggs, A.; Laborde, O. Superconducting and Dielectric Instabilities in Tl₂Mo₆Se₆: Unusual Transport Properties and Unsaturating Critical Field. *Phys. Rev. B* 1994, 49, 8931–8943.
- (16) Armici, J.; Decroux, M.; Fischer, Ø.; Potel, M.; Chevrel, R.; Sergent, M. A New Pseudo-One-Dimensional Superconductor: Tl₂Mo₆Se₆. Solid State Commun. **1980**, 33, 607–611.
- (17) Petrović, A. P.; Lortz, R.; Santi, G.; Decroux, M.; Monnard, H.; Fischer, Ø.; Boeri, L.; Andersen, O. K.; Kortus, J.; Salloum, D.; Gougeon, P.;
 Potel, M. Phonon Mode Spectroscopy, Electron-Phonon Coupling, and the Metal-Insulator Transition in Quasi-One-Dimensional *M*₂Mo₆Se₆.
 Phys. Rev. B 2010, *82*, 235128.
- (18) Bergk, B.; Petrović, A. P.; Wang, Z.; Wang, Y.; Salloum, D.; Gougeon, P.; Potel, M.; Lortz, R. Superconducting Transitions of Intrinsic Arrays of Weakly Coupled One-Dimensional Superconducting Chains: The Case of the Extreme Quasi-1D Superconductor Tl₂Mo₆Se₆. *New J. Phys.* 2011, *13*, 103018.
- (19) Emery, V. J; Kivelson, S. A. Importance of Phase Fluctuations in Superconductors with Small Superfluid Density. Nature 1995, 374, 434-437.
- (20) Gurevich, A. To Use or Not to Use Cool Superconductors? Nat. Mater. 2011, 10, 255-259.
- (21) Fisher, M. P. A.; Glazman, L. I. Transport in a One-Dimensional Luttinger Liquid. In *Mesoscopic Electron Transport*; Sohn, L. L., Kouwenhoven, L. P., Schön, G., Eds.; Springer Netherlands, 1997; Vol. 345, pp. 331–373.
- (22) Bardeen, J. Critical Fields and Currents in Superconductors. Rev. Mod. Phys. 1962, 34, 667-681.
- (23) van der Zant, H. S. J.; Elion, W. J.; Geerligs, L. J.; Mooij, J. E. Quantum Phase Transitions in Two Dimensions: Experiments in Josephson-Junction Arrays. *Phys. Rev. B* 1996, 54, 10081–10093.
- (24) Hadacek, N.; Sanquer, M.; Villégier, J.-C. Double Reentrant Superconductor-Insulator Transition in Thin TiN Films. Phys. Rev. B 2004, 69, 024505.
- (25) Gerber, A.; Grenet, T.; Cyrot, M.; Beille, J. Double-Peak Superconducting Transition in Granular *L-M*-Cu-O (*L* = Pr, Nd, Sm, Eu, D; *M* = Ce, Th) Superconductors. *Phys. Rev. Lett.* **1990**, *65*, 3201–3204.
- (26) Parendo, K. A.; Tan, K. H. S. B.; Goldman, A. M. Evolution Towards Superconductivity in Granular Films of Bismuth. *Phys. Rev. B* 2007, 76, 100508.
- (27) Spivak, B.; Zhou, F. Mesoscopic Effects in Disordered Superconductors near H_{c2}. Phys. Rev. Lett. 1995, 74, 2800–2803.

- (28) Dupuis, N.; Montambaux, G. Magnetic-Field-Induced Anderson Localization in a Strongly Anisotropic Conductor. *Phys. Rev. Lett.* **1992**, *68*, 357–360.
- (29) Kunchur, M.; Zhang, Y. Z.; Lindenfeld, P.; McLean, W. L.; Brooks, J. S. Quasireentrant Superconductivity near the Metal-Insulator Transition of Granular Aluminium. *Phys. Rev. B* 1987, *36*, 4062–4065.
- (30) Simanek, E. Effect of Charging Energy on Transition Temperature in Granular Superconductors. Solid State Commun. 1979, 31, 419-421.
- (31) Efetov, K. B. Phase Transitions in Granulated Superconductors. Zh. Eksp. Teor. Fiz. 1980, 78, 2017–2032.
- (32) Simanek, E. Reentrant Phase Diagram for Granular Superconductors. Phys. Rev. B 1985, 32, 500-502.
- (33) Zwerger, W. Quantum Effects in The Current-Voltage Characteristic of a Small Josephson Junction. Phys. Rev. B 1987, 35, 4737–4753.
- (34) Belevtsev, B. I.; Komnik, Y. F.; Fomin, A. V. Reentrant Phenomena in Superconductivity of Ultrathin Amorphous Bismuth Films. J. Low Temp. Phys. 1989, 75, 331–347.
- (35) Lin, T. H.; Shao, X. Y.; Wu, M. K.; Hor, P. H.; Jin, X. C.; Chu, C. W.; Evans, N.; Bayuzick, R. Observation of a Reentrant Superconducting Resistive Transition in Granular BaPb_{0.75}Bi_{0.25}O₃ Superconductor. *Phys. Rev. B* 1984, 29, 1493–1496.
- (36) Orr, B. G.; Jaeger, H. M.; Goldman, A. M. Local Superconductivity in Ultrathin Sn Films. Phys. Rev. B 1985, 32, 7586–7589.
- (37) Belevtsev, B. I.; Komnik, Y. F.; Fomin, A. V. Superconductivity Effects near the Metal-Insulator Transition in Granular Indium Films. J. Low Temp. Phys. 1987, 69, 401–417.
- (38) Jaeger, H. M.; Haviland, D. B.; Orr, B. G.; Goldman, A. M. Onset of Superconductivity in Ultrathin Granular Metal Films. *Phys. Rev. B* 1989, 40, 182–196.
- (39) Hollen, S. M.; Nguyen, H. Q.; Rudisaile, E.; Stewart, M. D.; Shainline, J.; Xu, J. M.; Valles, J. M. Cooper-Pair Insulator Phase in Superconducting Amorphous Bi Films Induced by Nanometer-Scale Thickness Variations. *Phys. Rev. B* 2011, 84, 064528.
- (40) Heera, V.; Fiedler, J.; Hübner, R.; Schmidt, B.; Voelskow, M.; Skorupa, W.; Skrotzki, R.; Herrmannsdörfer, T.; Wosnitza, J.; Helm, M. Silicon Films with Gallium-Rich Nanoinclusions: From Superconductor to Insulator. *New J. Phys.* 2013, *15*, 083022.
- (41) Sadovskii, M. V. Superconductivity and Localization. Phys. Rep. 1997, 282, 225-348.
- (42) Shklovskii, B. I.; Efros, A. L. Electronic Properties of Doped Semiconductors; Springer-Verlag: Berlin Heidelberg, 1984; Vol. 45.
- (43) Dubi, Y.; Meir, Y.; Avishai, Y. Nature of the Superconductor-Insulator Transition in Disordered Superconductors. Nature 2007, 449, 876-880.
- (44) Sacépé, B.; Chapelier, C.; Baturina, T. I.; Vinokur, V. M.; Baklanov, M. R.; Sanquer, M. Disorder-Induced Inhomogeneities of the Superconducting State Close to the Superconductor-Insulator Transition. *Phys. Rev. Lett.* **2008**, *101*, 157006.
- (45) Lin, Y. H.; Nelson, J.; Goldman, A. M. Suppression of the Berezinskii-Kosterlitz-Thouless Transition in 2D Superconductors by Macroscopic Quantum Tunneling. *Phys. Rev. Lett.* 2012, 109, 017002.
- (46) Fukuyama, H.; Yoshida, K. Negative Magnetoresistance in the Anderson Localized States. J. Phys. Soc. Japan 1979, 46, 102-105.

- (47) Feigel'man, M. V.; Larkin, A. I.; Skvortsov, M. A. Quantum Superconductor-Metal Transition in a Proximity Array. Phys. Rev. Lett. 2001, 86, 1869–1872.
- (48) Eley, S.; Gopalakrishnan, S.; Goldbart, P. M.; Mason, N. Approaching Zero-Temperature Metallic States in Mesoscopic Superconductor-Normal-Superconductor Arrays. *Nat. Phys.* 2011, 8, 59–62.
- (49) Humbert, V.; Couëdo, F.; Crauste, O.; Bergé, L.; Drillien, A.-A.; Marrache-Kikuchi, C. A.; Dumoulin, L. Superconductor-Metal-Insulator Transitions in Two Dimensional Amorphous Nb_xSi_{1-x}. J. Phys. Conf. Ser. 2014, 568, 052012.
- (50) Wang, Y.; Santiago-AvileÌAs, J. J. Large Negative Magnetoresistance and Strong Localization in Highly Disordered Electrospun Pregraphitic Carbon Nanofiber. Appl. Phys. Lett. 2006, 89, 123119.
- (51) Bose, S.; García-García, A. M.; Ugeda, M. M.; Urbina, J. D.; Michaelis, C. H.; Brihuega, I.; Kern, K. Observation of Shell Effects in Superconducting Nanoparticles of Sn. *Nat. Mater.* **2010**, *9*, 550–554.
- (52) He, M.; Wong, C. H.; Tse, P. L.; Zheng, Y.; Zhang, H.; Lam, F. L. Y.; Sheng, P.; Hu, X.; Lortz, R. âĂIJGiantâĂİ Enhancement of the Upper Critical Field and Fluctuations above the Bulk T_c in Superconducting Ultrathin Lead Nanowire Arrays. ACS Nano 2013, 7, 4187–4193.
- (53) Potel, M.; Gougeon, P.; Chevrel, R.; Sergent, M. *Rev. Chim. Min.* Labilité des Cations dans les Chalcogénures Ternaires de Molybdène: Voies d'Accès à de Nouvelles Synthèses. 1984, 21, 509–536.

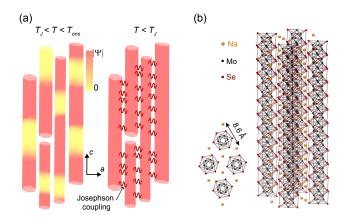


Figure 1: Na_{2- δ}Mo₆Se₆: an ideal q1D nanofilamentary superconductor. (a) In a q1D superconductor, the intense uniaxial anisotropy leads to a 2-step superconducting transition in which pairing within individual superconducting filaments occurs prior to the establishment of global phase coherence. Above T_J , the crystal behaves as an array of decoupled 1D filaments due to the electronic anisotropy. For stoichiometric Na₂Mo₆Se₆, the filament diameter is 1 unit cell (u.c.); however variations in the Na vacancy distribution across macroscopic crystals could potentially create broader filaments several u.c. wide. Neighboring filaments are phase incoherent and fluctuations suppress $|\Psi|$ to zero at certain points (yellow shading), preventing the establishment of a zero-resistance state. Below T_J , phase coherence develops from transverse Josephson coupling between filaments and a dimensional crossover occurs from 1D to q3D superconductivity. (b) Crystal structure of Na_{2- δ}Mo₆Se₆, viewed parallel to the *c* axis (left) and at an oblique angle to *c* (right). A clear structural parallel exists with the ideal q1D superconductor shown in (a).

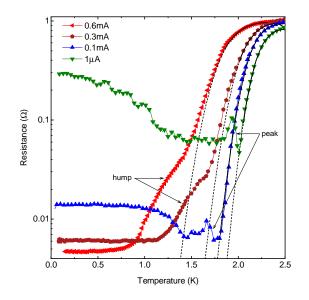


Figure 2: R(T) curves for 0.04 K < T < 2.5 K and $I = 1 \mu A$, 0.1, 0.3 and 0.6 mA. 2.5 K is the maximum temperature attainable in our dilution refrigerator; $T_{ons} = 2.7$ K was determined using $dR/dT|_{T_{ons}} = 0$ from a separate measurement in another cryostat (see Fig. S5). Data are fitted using a modified LAMH model over the range $T_J < T < T_{ons}$ (solid black lines, switching to dotted lines where the fits diverge from the experimental data). The same fits are plotted on a linear *y*-scale in SI Fig. S3(a) for comparison. Only 50% of our raw data-points are indicated in each R(T) curve for clarity.

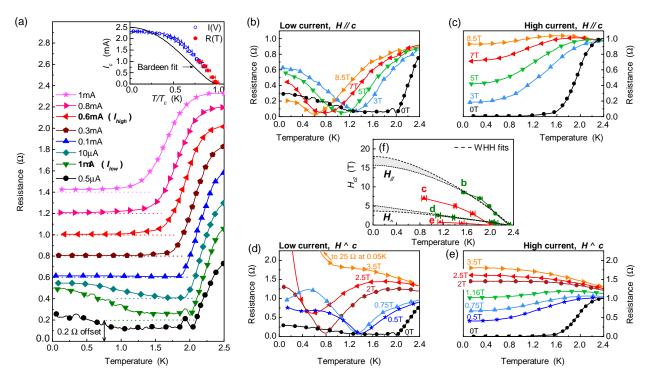
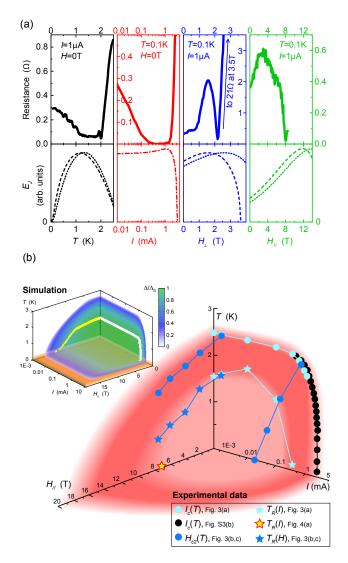


Figure 3: Reentrant phase coherence and the eventual suppression of superconductivity by current and magnetic field. (a) R(T) in zero magnetic field, acquired using 8 different currents $0.5\mu A \le I \le 1$ mA. An offset of 0.2Ω separates each curve for clarity; dashed lines indicate R = 0 for each data-set. Inset: $I_c(T)$, defined as $I(R(T) = 0.8R_{\rm NS})$, where $R_{\rm NS}$ is the normal-state resistance at T_{ons} . Red circles correspond to data from Fig. 3(a), while blue data at larger I_c are extracted from IV curves in Fig. S3(a). The solid line shows the theoretical $I_c(T)$ variation in a 3D material.²² (b-e) Evolution of R(T) in magnetic fields applied parallel $(0 \le H_{//} \le 8.5 \text{ T}, (b,c))$ and perpendicular ($0 \le H_{\perp} \le 3.5 \text{ T}$, (d,e)) to the c axis, using two excitations: $I_{\text{low}} = 1 \ \mu \text{A}$ (b,d) and $I_{\text{high}} = 0.6 \text{ mA}$ (c,e). (f) $H_{c2//,\perp}(T)$ extracted from (b-e). A similar 80% R_{NS} criterion is used to define H_{c2} , *i.e.* $H_{c2}(T) \equiv H(R(T) = 0.8R_{NS})$. We define $H_{c2}(T)$ (and $I_c(T)$) in this manner to consistently characterize the entire superconducting phase, since the error in $T_{ons}(H, I)$ is large for high (H,I). The dotted/dashed lines are fits representing upper/lower limits to $H_{c2}(T,I_{low})$. For $H_{c2\perp}$, the lower limit is defined by a WHH fit to the experimental data, while the upper limit assumes that $H_{c2}(T)$ remains linear at all temperatures, similar to a previous report for Tl₂Mo₆Se₆.¹⁵ For $H_{c2//}$, the limits are calculated using WHH fits to $H_{c2}(T \pm \triangle T)$, where $\triangle T$ is the error on the temperature axis.



Evolution of reentrant coherence across (T, H, I) phase space. Figure 4: (a) Resistance $R(T, I, H_{\perp}, H_{//})$ in the superconducting phase (above, solid lines), together with our estimated coupling between superconducting filaments $E_J(T, I, H_{\perp}, H_{//})$ (below). Upper/lower limits in E_J are denoted by dotted/dashed lines, respectively; the E_J estimation is detailed in SI section VII. When E_J is maximized, phase coherence is established between filaments and hence the resistance is minimized. (b) Experimental phase diagram illustrating H_{c2} , I_c (circles) and $T_R(H, I)$ (stars). Dark red shading is a guide to the eye, highlighting the shell of reentrant phase coherence at elevated (T, H, I), while the fluctuation-dominated incoherent region at low $(T, H_{I/I}, I)$ is shaded in pink. Replacing $H_{//}$ by H_{\perp} leads to a similar diagram with the H axis normalized by ε . Inset: calculated phase diagram showing $T_R(H,I)$ (yellow/white data-points, obtained from maxima in $E_J(T,H,I)$ and the normalized pairing energy $\Delta(T,H,I)/\Delta_0$ (blue-green shading). The close correspondence between our calculated and experimental $T_R(H,I)$ illustrates how we may establish transverse phase coherence by increasing the strength of the Josephson coupling. Despite providing realistic values for T_R , our basic model fails in the $T \to 0$ limit since it predicts $E_J \to 0$: the T = 0 plane is shaded orange to highlight this deficiency.

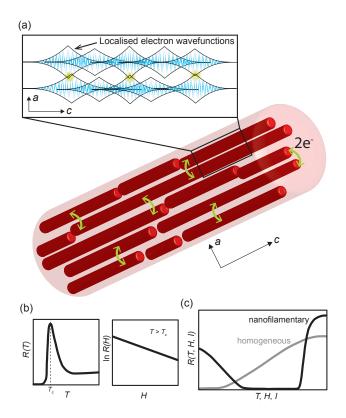


Figure 5: Inhomogeneous nanofilamentary materials as future functional superconductors. (a) Schematic illustrating the nanoscopic structure of our proposed filamentary superconductor: in the normal state, the electron wavefunction overlap (green shading) between the filaments is small due to localization. (b) Signatures of localization will be visible in the electrical transport: dR/dT < 0 and dR/dH < 0 for $T > T_c$. (c) Electrons are delocalized as (T,H,I) increase, enhancing the inter-filamentary coupling and leading to reentrant phase coherence: R(T,H,I) therefore falls. The result is a material whose superconductors (grey line) in which *R* rises monotonically upon raising (T,H,I). Note that (b,c) are merely schematics illustrating typical normal-state transport properties required for reentrance and their effects on nanofilamentary superconductivity respectively. For real $R_{NS}(T,H)$ data from Na_{2- δ}Mo₆Se₆, see Fig. S5.

I. ELECTRONIC STRUCTURE OF $Na_2Mo_6Se_6$

We have performed *ab initio* density functional theory (DFT) calculations of the electronic structure of stoichiometric Na₂Mo₆Se₆, using the internal coordinates obtained from our X-ray structural refinement described in Sect. II and the full-potential linear augmentedplane-wave method.^{1,2} The main features of the electronic structure are nearly identical to those previously calculated and published³ for $Rb_2Mo_6Se_6$, $In_2Mo_6Se_6$, and Tl₂Mo₆Se₆. In Fig. S1 we show the band structures for $Na_2Mo_6Se_6$, $Rb_2Mo_6Se_6$ and $Tl_2Mo_6Se_6$, for k along the central k_z -axis (ΓA) and along lines (AL-LH-HA) perpendicular to it on the Brillouin-zone boundary $(k_z = \pi/c)$. In a 1 eV region around the Fermi level, $E_F \equiv 0$, there is only one, spin-degenerate band, which crosses the BZ boundary at the Fermi level for the stoichiometric ($\delta = 0$) compounds. The band is not gapped at the BZ boundary because translation by c/2 followed by 180° -rotation around any z-axis is a covering operation of the crystal; choosing \mathbf{k} to enumerate the irreducible representations of this Abelian group, rather than of the translation group, the band structure can be folded out to a BZ twice as high, whose boundary lies at $k_z = \pi/(c/2)$ and whose formula unit is $M Mo_3 Se_3$.⁴

The conduction band has a strong and linear dispersion in the 1 eV region around the Fermi level where there are no other bands. When *linearly* extrapolated and folded out to the distance $2\Gamma A = \pi/(c/2)$, the conduction band may be seen to have a width W which is 7.4 eV for Na₂Mo₆Se₆, and nearly the same when M =K, Rb, In and Tl (Table II in Ref.).³ The corresponding velocity component is $v_{\parallel} = Wc/(2\pi)$ and, taking the dispersion to be $-2t_{\parallel} \cos(k_z c/2)$, the hopping integral is $t_{\parallel} = W/(2\pi) = 1.2$ eV for Na_{2- δ}Mo₆Se₆ and nearly the same for the other cations (see Table I). This hopping along the chain is between neighboring Mo₃-molecular orbitals. Each of these is the antibonding linear combination of the 3 atomic $4d_{xz}$ -orbitals on the Mo₃-triangle and x is the local tangential direction.

In the direction perpendicular to the chain, the dispersion is very small. From Fig. S1 we see that for Na₂Mo₆Se₆, Rb₂Mo₆Se₆, and Tl₂Mo₆Se₆, the warping is w = 90, 23, and 180 meV respectively. Since the relative energies at A, L, and H are respectively $-6t_{\perp}, 2t_{\perp}$, and $3t_{\perp}$ in terms of the hopping integral between neighboring chains, $t_{\perp} = w/9 = 10, 3$, and 20 meV for Na₂Mo₆Se₆, Rb₂Mo₆Se₆, and Tl₂Mo₆Se₆. This strong material dependence comes from the facts that the inter-chain distance is larger for the Rb than for the Na compound and that the hopping proceeds via the *M*-cation, and less so through polarization of *M*-valence orbitals with *s* than with *p*-character (Fig. S1).

Note that w/W is not quite as tiny as t_{\perp}/t_{\parallel} since in the perpendicular direction there are 6 nearest-neighbor chains, but in the parallel direction only 2 nearestneighbor triangles. The tight-binding expression for the band dispersion is⁵:

$$E\left(\mathbf{k}\right) = -2t_{\parallel}\cos\left(\frac{c}{2}k_{z}\right) - 2t_{\perp}\left\{\cos\left(ak_{y}\right) + \cos\left(\frac{a}{2}\left(k_{y} + \sqrt{3}k_{x}\right)\right) + \cos\left(\frac{a}{2}\left(k_{y} - \sqrt{3}k_{x}\right)\right)\right\};$$

Here, in contrast to the convention used to define the molecular orbitals above, the cartesian xyz-system is global with y pointing between nearest-neighbor chains.

With w/W being so small, the density of states (DoS) is simply N(E) = 1/W states per spin per MMo_3Se_3 , independently of w, E, and the M-stoichiometry, as long as the dispersion is linear and no other band conducts. In the rigid-band band picture, this is valid from approximately $M_{0.75}$ to $M_{1.05}$. The measured Na content of our crystals ($\delta \sim 0.2$) lies comfortably within this range. For Na_{2- δ}Mo₆Se₆ and Tl₂Mo₆Se₆, respectively, we therefore obtain N(E) = 0.135 and 0.166 states/(eV×spin× MMo_3Se_3). This bare DoS will be renormalized by electron-phonon and electron-electron interactions with a mass-enhancement factor $1 + \lambda$. This can be obtained from the ratio between the experimental electronic specific heat coefficient γ and the bare DoS. In the absence of heat capacity data for $Na_{2-\delta}Mo_6Se_6$, we use data³ from $In_2Mo_6Se_6$ and, assuming that the mass enhancement is the same for the two materials, we end up with an enhanced DoS of 0.17 states/(eV×spin× MMo_3Se_3) for $Na_{2-\delta}Mo_6Se_6$.

For the present study, the most important parameters from the electronic structure are t_{\parallel} and t_{\perp} . Our calculated values (in °K) for the Na, K, Rb, In, and Tl chain compounds are given in Table I. For comparison, we also provide the hopping integrals for two of the best-known q1D superconductors: the Bechgaard salt (TMTSF)₂ClO₄ and the purple bronze Li_{0.9}Mo₆O₁₇, as well as some recent experimental data from the highly one-dimensional Sc₃CoC₄.

These calculations provide a significant advance in understanding the superconducting transition in q1D materials. Specifically, the relative size of t_{\perp} and $t_{//}$ deter-

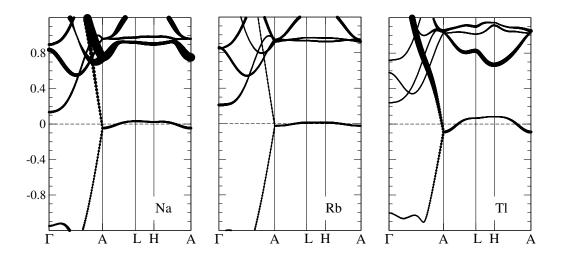


Figure S 1: Calculated band structures of M_2 Mo₆Se₆ for M = Na, Rb, and Tl decorated with M valence-orbital characters. Energies are in eV with respect to the Fermi level of the stoichiometric compounds.

TABLE I: Electronic anisotropy and superconducting transition temperatures in q1D materials Hopping integral units have been converted from eV to K for ease of comparison. $In_2Mo_6Se_6$,³ (TMTSF)₂ClO₄⁶ and $Li_{0.9}Mo_6O_{17}^7$ all exhibit single, sharp and complete superconducting transitions at T_c .

	$t_{//}$	t_{\perp}	$t_{\perp}^2/t_{//}$	T_c	T_{ons}	T_{BKT}	$t_{\perp}^{2}/t_{//}T_{P}$
Tl ₂ Mo ₆ Se ₆	12000	230	4.4	-	6.5	4.5	0.7
In ₂ Mo ₆ Se ₆	12000	190	3.0	2.85	-	-	1.05
$Na_{2-\delta}Mo_6Se_6$	14000	120	1.0	-	2.7	1.73	0.4
$K_2Mo_6Se_6$	14000	60	0.3	-	-	-	-
$Rb_2Mo_6Se_6$	14000	30	0.06	-	-	-	-
(TMTSF) ₂ ClO ₄ ⁸	3000	300	30	1.4	-	-	21
$Li_{0.9}Mo_6O_{17}^{9}$	9300	170	3.3	1.9	-	-	1.7
$Li_{0.9}Mo_6O_{17}^{10}$	8600	230	6.2	1.9	-	-	3.3
Sc_3CoC_4					4 - 4.5	1.55	

mines whether a single, sharp transition to the superconducting state occurs, or if the material exhibits a 2-step transition. In the case of a 2-step transition, a fluctuating phase-incoherent 1D superconducting phase is initially formed at $T_J < T < T_{ons}$ and phase coherence is only established below T_J . So far, 2-step transitions have been reported only in Na_{2- δ}Mo₆Se₆, Tl₂Mo₆Se₆¹¹ and Sc₃CoC₄.¹²

If we compare data from the literature in other q1D superconductors, we find that a crossover from single to 2-step transitions occurs at $t_{\perp}^2/t_{\parallel}/T_P = 1$. Here T_P is the pairing temperature: in the absence of any pseudogap or other exotic effects, $T_P \equiv T_c$ for a conventional superconductor, while $T_P \equiv T_{ons}$ for a q1D material exhibiting a 2-step transition. This ratio is tabulated in the last column of Table I: we clearly see that a 2-step transition occurs for $t_{\perp}^2/t_{\parallel}/T_P < 1$.

A simple physical explanation exists for this crossover: $t_{\perp}^2/t_{\parallel} \sim T_J$, where T_J is the two-particle hopping – *i.e.* Josephson coupling – temperature. At temperatures above T_J , Josephson tunnelling of Cooper pairs between individual 1D filaments cannot occur and hence it is impossible to establish inter-filamentary phase coherence. Therefore, if $T_P > T_J$, a 2-step transition occurs and phase coherence is only established at T_J .

To the best of our knowledge, M_2 Mo₆Se₆ and Sc₃CoC₄ are unique amongst q1D crystalline superconductors in possessing a sufficiently large electronic anisotropy to exhibit 2-step transitions. No calculations for the hopping integrals in Sc₃CoC₄ exist in the literature and we were therefore unable to verify whether this material complies with our empirical criterion for the crossover.

The key point which we wish to reinforce is that from a superconducting perspective, $Na_{2-\delta}Mo_6Se_6$, $Tl_2Mo_6Se_6$ and Sc_3CoC_4 all remain one-dimensional until $T < T_J$, upon which pairs of electrons may hop between filaments. The unique property which differentiates $Na_{2-\delta}Mo_6Se_6$ from the other compounds is its propensity for intrinsic disorder, caused by the large Na vacancy population. It is this disorder which leads to the reentrant behavior in the inter-filamentary phase coherence which we observe.

II. SINGLE CRYSTAL X-RAY DIFFRACTION

X-ray diffraction experiments were performed at the Swiss-Norwegian Beamlines (SNBL) of the European Synchrotron Radiation Facility (Grenoble, France) at the end station BM01A, using a PILATUS2M pixel area detector.¹³ A monochromatic beam at a wavelength of 0.694Å was slit-collimated down to a size of $100 \times 100 \ \mu m^2$. The sample-to-detector distance and the parameters of the detector were calibrated using a LaB_6 NIST standard. The detector images were recorded by ϕ -scans in shutter-free mode with a 0.1° angular step. We have performed measurements both at room temperature (293 K) and 20 K, cooling the crystals using a helium blower. Our data were preprocessed by the SNBL Tool Box,¹⁴ followed by the CrysAlis Pro¹⁵ software package. The crystal structure was solved with SHELXS and subsequently refined with SHELX.¹⁶ A crystallographic information (.cif) file acquired from a typical sample at room temperature is attached to this Supporting Information.

Our refinement indicates a hexagonal lattice with space group P6₃/m and parameters $a = 8.65\text{\AA}$, $c = 4.49\text{\AA}$ at 293 K, with a minimum inter-chain Mo-Mo separation of 6.4 Å. This is in agreement with previous reports.^{17,18} The lattice parameters fall to $a = 8.61\text{\AA}$, $c = 4.48\text{\AA}$ at 20 K. There is no evidence for any Peierls-type structural transition (*i.e.* a $2k_F$ charge density wave doubling the *c*-axis lattice parameter) in the XRD patterns acquired at 20 K. This implies that the upturn in the resistance at low temperature (Fig. S6) is predominantly a consequence of electron localization.

The key result from our XRD experiments is the large Na deficiency observed in superconducting Na_{2- δ}Mo₆Se₆: we measure $\delta = 0.2\pm0.036$ for the crystal whose .cif file is attached, while similar crystals provided $\delta = 0.22\pm0.030$ and $\delta = 0.26\pm0.08$. The quality of the refinement can be quantified using a goodness of fit parameter χ_f provided by SHELX, where $\chi_f = 1$ describes a flawless correspondence to the theoretical structure. We obtain $\chi_f = 1.086$, 1.160 and 1.351 respectively for the three crystals detailed above. It is therefore clear that although small variations may exist between crystals, the typical Na deficit is at least 10%. Crucially, we cannot detect any Mo or Se deficit, implying that the (Mo₆Se₆)_{∞} chains remain highly structurally ordered.

III. MODELLING Q1D SUPERCONDUCTING TRANSITIONS

A. Estimating $\xi(0)$

Before proceeding with any quantitative analysis of the superconducting transition in R(T), we require an estimate of the coherence length ξ . We can of course use our experimentally-determined $\xi_{//}$ from our fits to the upper critical fields $H_{c2//,\perp}$ in Fig. 3(f) from the main text, but it is instructive to compare this value with that obtained

from dirty-limit BCS theory, ξ_d .

A superconductor lies in the dirty limit if $l < \xi_0$, where l is the mean free path and ξ_0 is the clean limit coherence length. The substantial presence of Na vacancies suggests that $Na_{2-\delta}Mo_6Se_6$ will fall into this category: to verify this, we evaluate l using $1/\rho = ne^2 l/\hbar k_F$ (where $n = 3.13 \times 10^{21} \text{ cm}^{-3}$ is the carrier density assuming $0.9e^{-}$ /unit cell, *i.e.* $\delta = 0.2$) and ρ is the normal-state resistivity. To avoid any extraneous influence from localization, we use $\rho(300 \ K) = 1.1 \times 10^{-6} \ \Omega m$, yielding $l \sim 8$ nm. ξ_0 is calculated from the BCS relation $\xi_0 = \hbar v_F / 1.76 \pi k_B T_c$, in which we set $T_c \equiv T_{ons}$ and $\hbar v_F = dE/dk|_{k_F} \equiv 3.6 \text{ eV} \times c/\pi$ (from our band structure calculations). This yields $\xi_0 \lesssim 397 \text{ nm} \gg l$. The clean limit ξ_0 must therefore be replaced by the dirty limit $\xi_d = 0.85\sqrt{l\xi_0}$ and we hence obtain $\xi_d = 48.0$ nm. Our experimentally-estimated $\xi_{//} = 14.4-21.0$ nm lies below this BCS value, as expected for a short coherence length superconductor.¹⁹

B. Introducing the LAMH Model

In a 1D filament at temperature $T < T_{ons}$ (where T_{ons} is the pairing temperature and hence corresponds to the onset of superconducting fluctuations), the superconducting order parameter may fluctuate to zero at certain points along the filament. This allows the phase to slip by 2π , creating a resistive state. A theory describing these thermally activated phase slips was originally developed by Langer, Ambegaokar, McCumber and Halperin (LAMH)^{20,21}: within this model, phase slip formation necessitates overcoming an energy barrier $\triangle F$ proportional to the superconducting condensation energy, the coherence length $\xi(T) = \xi(0)(1 - T/T_{ons})^{-1/2}$ and the crosssectional area of the wire. A characteristic timescale for the fluctuations is fixed using a prefactor Ω , related to the attempt frequency of random excursions in the superconducting order parameter. The resultant fluctuationdominated resistance of a 1D superconducting wire can be expressed as follows:

$$R_{LAMH}(T) = \frac{\pi \hbar^2 \Omega}{2e^2 k_B T} \exp\left(\frac{-\Delta F}{k_B T}\right) \tag{1}$$

where the attempt frequency is given by:

$$\Omega = \frac{L}{\xi} \left(\frac{\triangle F}{k_B T}\right)^{1/2} \frac{1}{\tau_{GL}} \tag{2}$$

and $\tau_{GL} = [\pi \hbar/8k_B(T_{ons} - T)]$ is the Ginzburg-Landau relaxation time. Following a development of the energy barrier by Lau *et al.*,²² we write ΔF as

$$\Delta F = Ck_B T_{ons} \left(1 - \frac{T}{T_{ons}} \right)^{3/2} \tag{3}$$

where C is a dimensionless parameter relating the energy barrier for phase slips F to the thermal energy near T_{ons} :

$$C \approx 0.83 \left(\frac{L}{\xi(0)}\right) \left(\frac{R_q}{R_{\rm NS}}\right)$$
 (4)

Here $R_q = h/4e^2 = 6.45 \ k\Omega$ is the resistance quantum for Cooper pairs and $R_{\rm NS}$ the normal state resistance of the wire. We plot the temperature dependence of ΔF and Ω in Figs. S2(a,b): both parameters decrease to zero as $T \rightarrow T_{ons}$. However, ΔF behaves as an activation energy and R_{LAMH} therefore falls exponentially as $T \rightarrow 0$, reaching zero for $T \leq 0.5T_{ons}$ (Fig. S2(c)). Finally, the total resistance of the 1D filament is evaluated by including the normal-state quasiparticle contribution, which is assumed to be temperature-independent for simplicity:

$$R = (R_{\rm NS}^{-1} + R_{LAMH}^{-1})^{-1}$$
 (5)

It is important to note that the peak emerging in R_{LAMH} and R (Figs. S2(c,d)) is a mathematical artifact with no physical significance, which should be disregarded during the fitting procedure.^{23–25}

C. Applying LAMH theory to $Na_{2-\delta}Mo_6Se_6$

A macroscopic Na_{2- δ}Mo₆Se₆ crystal cannot be treated as a single quantum wire within LAMH theory since its diameter is much greater than ξ . Instead, we model a Na_{2- δ}Mo₆Se₆ crystal as a $m \times n$ array of 1D filaments, *i.e.* a $m \times n$ network of identical resistors R_F (Fig. S4(a)). The choice of a 2D array to describe a crystal existing in 3 spatial dimensions is made purely for simplicity and has no effect on our results, since the resistance of a line of n resistors in parallel is equivalent to that of a $\sqrt{n} \times \sqrt{n}$ lattice. The total normal-state resistance of our $m \times n$ array is $R_{\rm NS} = mR_F/n$. Below $T_{ons}, R^{-1} = R_{\rm NS}^{-1} + \frac{n}{m}R'^{-1}$ where R' is the LAMH resistance of a single superconducting filament of length L, where $C \approx 0.83 \left(\frac{L}{\xi(0)}\right) \left(\frac{R_q}{R_F}\right)$. Now, we would like to re-express C in terms of $R_{\rm NS}$ (which we know) and therefore write $C \approx 0.83 \left(\frac{L}{n\xi(0)}\right) \left(\frac{R_q}{R_{\rm NS}}\right)$. Defining an effective length $L_{eff} = Lm/n$ and renormalizing Ω accordingly, we obtain $R^{-1} = R_{\rm NS}^{-1} + R_{eff}^{-1}$. R_{eff} is the total LAMH contribution to the resistance, controlled by $C \approx 0.83 \left(\frac{L_{eff}}{\xi(0)}\right) \left(\frac{R_q}{R_{\rm NS}}\right)$.

The above argument shows that standard LAMH theory using a geometrically renormalized length L_{eff} can describe q1D superconducting crystals as well as individual nanowires, with the limiting assumption that all the filaments in the crystal have the same geometry. We therefore perform least-squares fits to our experimental R(T) curves using equation 5, with $L_{eff}/\xi(0)$ and T_{ons} as free parameters. The results are summarized in Table II, while the fits are displayed graphically in Fig. 2(a) from the main text. We note that the rise in $\xi(0)$ with increasing current which we infer from these fits is also clearly revealed by the reduction in H_{c2} at high currents (Fig. 3(f) in the main text).

D. Indicators for the onset of transverse phase coherence below the LAMH regime

At low currents $I \leq 0.1$ mA, a sharp peak in R(T)emerges at the lower boundary of the temperature range

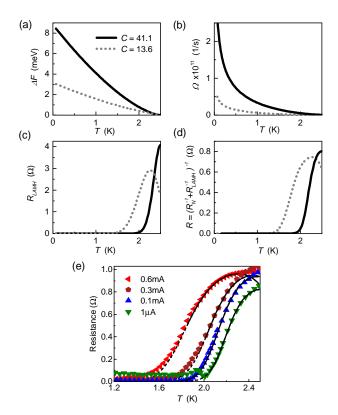


Figure S 2: (a-d) Parameter evolution with temperature in the LAMH model for 1D superconducting transitions. All curves are calculated using $R_{\rm NS} = 1$ Ω and $T_{ons} = 2.7$ K, similar to the values observed in our experiments. Each parameter is evaluated using C = 41.1 (black solid line) and C = 13.6 (grey dotted line), to illustrate the influence of the $L/\xi(0)$ ratio. (a) ΔF from equation 3; (b) Ω from equation 2; (c) R_{LAMH} from equation 1; (d) Total sample resistance $R = (R_{\rm NS}^{-1} + R_{LAMH}^{-1})^{-1}$; (e) LAMH fits (black lines) to experimental R(T) data acquired at four distinct excitation currents, plotted on a linear y-scale (which masks the "hump" developing close to T_J). The fits to I = 0.6 mA and I = 1 μ A correspond to the values C = 41.1 and C = 13.6, respectively. Data are identical to those shown in Fig. 2 of the main text.

within which the LAMH model is valid (Fig. 2 of the main text). We interpret this feature as follows: upon reducing the temperature, the superconducting gap is growing and the quasiparticle density of states falls, thus suppressing quasiparticle transport between filaments. Eventually, this quasiparticle reduction balances the drop in R(T)due to fluctuating 1D superconductivity within individual filaments, causing a minimum and subsequent upturn in R(T). The upturn is abruptly suppressed by the onset of transverse phase coherence at T_J , which enables Cooper pair transfer between $(Mo_6Se_6)_{\infty}$ filaments and hence establishes long-range superconducting order: R(T) therefore falls once more, creating a peak. As the applied current rises, we anticipate that pair-breaking should increase the quasiparticle population close to T_J , thus reducing the size of the upturn in R(T) and gradu-

TABLE II: LAMH fitting parameters and their evolution with current in a Na_{2- δ}Mo₆Se₆ single crystal. The errors quoted for $L_{eff}/\xi(0)$ and T_{ons} are the standard deviations obtained from our least-squares fitting routine. Fitting ranges define the segments of each R(T) curve used to perform each fit.

Ι	$L_{eff}/\xi(0)$	T_{ons} (K)	Fitting range (K)
$1 \ \mu A$	0.0082 ± 0.0004	2.73 ± 0.02	2-2.45
0.1 mA	0.0075 ± 0.0004	2.74 ± 0.02	1.8-2.4
0.3 mA	0.0057 ± 0.0002	$2.76 {\pm} 0.02$	1.71-2.4
0.6 mA	$0.0037 {\pm} 0.0002$	$2.71 {\pm} 0.02$	1.71-2.3

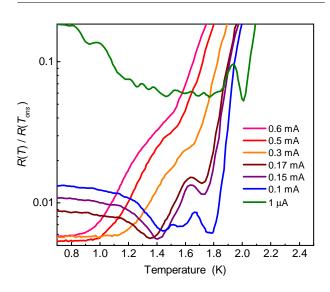


Figure S 3: R(T) data normalized to the normal-state resistance at T_{ons} for currents varying from 1 μ A to 0.6 mA. As Iincreases, the finite-resistance plateau vanishes and the peak terminating the 1D LAMH regime at higher temperature is gradually broadened into a hump.

ally smearing the peak into a broad hump.

Figure S3 shows an extended series of R(T) curves illustrating the progression from peak to hump with increasing *I*. In particular, we highlight the data acquired at I = 0.15, 0.17 mA, where R(T) exhibits a small peak at ~ 1.65 K. Below this peak R(T) continues to fall, but eventually passes through a minimum at T_R and rises again thereafter. The "reentrance threshold" $T_R(H,I)$ falls with increasing current, disappearing for $I \geq 0.3$ mA. These data support our assertion that the peak/hump and low-temperature rise in R(T)correspond to the onset and loss of transverse phase coherence, respectively. Furthermore, the presence of these two features is clearly independent from (and hence unrelated to) the finite-resistance plateau visible for $I < 10 \ \mu$ A. We believe that this plateau is masking the presence of long-range superconducting order at low current: its likely origins will be discussed further in section VIII.

E. Similarities to the 2D BKT transition

Although Berezinskii-Kosterlitz-Thouless (BKT) transitions are generally considered to be a property of 2D materials, evidence for BKT-type behavior has been reported in experimental and numerical studies of q1D superconductors.^{11,12,30,31} In Fig. S4(a), we sketch the spatial variation of the phase of the superconducting order parameter on each $(Mo_6Se_6)_{\infty}$ filament in a crosssectional "slice" perpendicular to the c (high-symmetry) axis. For $T > T_J$ in a q1D superconductor, phase fluctuations within individual filaments will take place over distances of the order of $\xi_{//}$. In Na_{2- δ}Mo₆Se₆, $\xi_{//}$ is almost two orders of magnitude larger than the characteristic lengthscale for transverse phase fluctuations (the inter-filamentary separation). This large anisotropy suggests that the influence of phase fluctuations along the caxis may be weak, thus encouraging us to visualize q1D crystals as arrays containing many such slices of thickness $\xi_{//}$ or more, in which phase fluctuations parallel to c may be ignored. A clear analogy between q1D and 2D materials now emerges: within an individual slice, the phase of the order parameter on each filament satisfies 2D XY symmetry. In this scenario, the BKT transition temperature T_{BKT} would be equivalent to T_J , at which phase-locking occurs between the filaments. We therefore examine our data for possible signatures of a BKT-type transition.

Several unique electrical transport characteristics are observable at BKT transitions. Firstly, V(I) should exhibit power-law behavior with $V \propto I^{\alpha(T)}$, where $\alpha(T)$ is related to the superfluid density ρ_s by $\alpha =$ $1 + \pi \rho_s \hbar^2 / 4 m_e k_B T$. ρ_s (and hence α) rises steeply in a "Nelson-Kosterlitz jump" at the BKT transition,^{26,27} with $\alpha(T_{BKT}) = 3$. Secondly, the resistivity scales exponentially as $R(T) = R_0 \exp\left(-bt^{-1/2}\right)$ over a narrow temperature range above T_{BKT} , where $t = T/T_{BKT} - 1$ and $R_{0,b}$ are material constants.^{28,29,32} Close to T_{BKT} , finite size effects limit the exponential divergence of the correlation length, creating a hump in $\log(R(T))$, which is further broadened below T_{BKT} by the effects of inhomogeneity and vortex unbinding at elevated current.³³ [Such factors are likely to share responsibility with pairbreaking effects for the peak→hump smearing shown in Fig. S3.]

Together, these characteristics enable the accurate determination of T_{BKT} from transport experiments, as previously demonstrated in a range of $2D^{27,28,32,34}$ and suggested in q1D^{11,12,30} materials. Figure S4(b) shows the evolution of V(I) with temperature in Na_{2- δ}Mo₆Se₆: a supercurrent gap opens for $T \leq 1.8$ K. The V(I)curves display power-law behavior in the 1-2.5 mA range (Fig. S4(c)) with an exponent $\alpha(T) = 3$ at $T_{BKT} =$ 1.72 ± 0.01 K (Fig. S4(d)). R(T) also displays a narrow exponential scaling regime from ~ 1.8-1.9 K (Fig. S4(e)) which may be extrapolated to obtain $T_{BKT} = 1.69 \pm$ 0.02 K, in close agreement with the $\alpha = 3$ definition. We therefore conclude $T_{BKT} \equiv T_J = 1.71 \pm 0.02$ K. As discussed in the main text, we attribute the enhancement of T_J relative to $t_{\perp}^2/t_{//} = 1$ K to the large Na vacancy

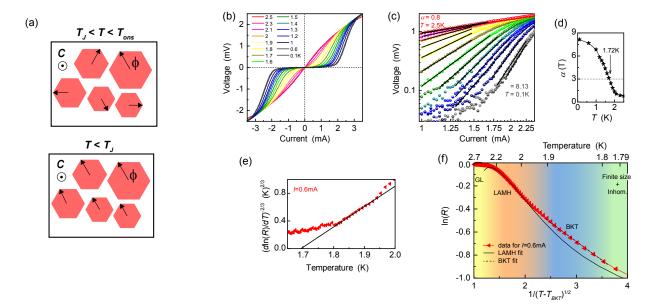


Figure S 4: (a) Emergence of 2D XY-symmetry in a q1D system within the plane perpendicular to the chains (*c*-axis). The correspondence with 2D BKT physics is apparent from the phase ϕ of the order parameter on each filament: above T_J neighboring filaments are phase incoherent and fluctuating 1D superconductivity develops on individual filaments. Below T_J , phase-locking occurs between the filaments inducing a 1D \rightarrow q3D dimensional crossover. (b) V(I) curves for T = 0.1 to 2.5 K, acquired using 90 μ s dc current pulses. At high currents for $T \gtrsim 2.4$ K, non-Ohmic behavior ($\alpha < 1$) is due to sample heating, since dR/dT < 0 in the normal state (Fig. S5). (c) Power-law fitting to the V(I) raw data from (b), where $V \propto I^{\alpha(T)}$ (solid lines). Within a BKT-type scenario, the Ohmic "tails" at low current can be created by finite size effects. (d) $\alpha(T)$ obtained from the fitting procedure in (c), displaying a Nelson-Kosterlitz jump. The sharp jump predicted²⁶ in $\alpha(T)$ at T_{BKT} is substantially broadened by inhomogeneity in real materials.^{27,28} (e) Exponential R(T) scaling above T_J : extrapolating the linear region to zero (black line) yields $T_{BKT} = 1.69 \pm 0.02$ K. (f) Halperin-Nelson²⁹ rescaled resistance lnR vs. $1/(T - T_{BKT})^{1/2}$ for I = 0.6 mA, illustrating the principal contributions to R(T) for $T_J < T < T_{ons}$. The solid black line is the LAMH fit from (a), while the dashed black line indicates BKT-type regime.

disorder and possible strong correlation effects. For comparison, Tl₂Mo₆Se₆ crystals consistently exhibit a lower (2.5-5%) Tl deficiency³⁵ and display a closer correspondence between $T_J \equiv T_{BKT} = 4.5 \text{ K}^{11}$ and $t_1^2 / t_{//} = 4.4 \text{ K}$.

We summarize the sequential contributions to $R(T < T_{ons})$ in Fig. S3(f): close to T_{ons} , the usual Ginzburg-Landau (GL) fluctuations of the superconducting order parameter are replaced by LAMH phase slips as the temperature falls. LAMH theory is only valid in the 1D limit, *i.e.* at temperatures above the dimensional crossover at T_J . Approaching T_J from above, the LAMH behavior gives way to a narrow regime of exponential BKT-type scaling close to T_J .

Given that exponential BKT-type scaling in R(T) and LAMH phase slips may both contribute to R(T) above T_J , one might wonder why the exponential component is not obscured by phase slips. In Fig. S3(f), we also include a Halperin-Nelson logarithmic rescaling²⁹ of the same LAMH R(T) fit used to model our data acquired at I = 0.6 mA (Fig. 2(a)). A quasi-linear trend is visible over a broad temperature range, thus explaining why the linear BKT-type regime emerging at the lower end of this range can remain experimentally accessible. The divergence between the LAMH fit and our experimental data also becomes clear: while the LAMH fit rescales to a gentle curve in the 2.5 $\leq 1/(T - T_J)^{1/2} \leq 3.5$ region corresponding to 1.9 > T > 1.8 K, a linear BKT-type regime is observed in our rescaled data (Figs. S3(e,f)). BKT-type scaling is only visible in a narrow temperature range close to T_J , limited from above by phase slips and from below by finite size effects and inhomogeneity.

The quasi-linear behavior exhibited by the LAMH model after Halperin-Nelson rescaling is a consequence of the duality between vortices in a BKT transition and phase slips in 1D. In fact, a chain of Josephson junctions (analogous to a 1D array of phase slips) may also undergo a zero-temperature transition of the BKT universality class.^{36,37} However, any BKT-type transition in Na_{2- δ}Mo₆Se₆ would correspond to a 1D \rightarrow q3D dimensional crossover rather than 1D phase slip binding, for numerous reasons beyond the fact that our experiments are performed at finite temperature. Although the 1D nature of superconductivity for $T_J < T < T_{ons}$ is indisputable since the LAMH model accurately describes R(T), Na_{2- δ}Mo₆Se₆ is a macroscopic crystalline material and must undergo a finite-temperature dimensional crossover (at a minimum temperature of $t_{\perp}^2/t_{\parallel} \sim 1$ K, if we disregard the effects of localization). The presence of 3D coupling at low temperature is also evident from the field-induced Cooper pair localization, which decouples the filaments and confines electron pairs on individual $(Mo_6Se_6)_{\infty}$ chains (Fig. 3(d) in the main text). Furthermore, in the absence of 3D ordering one would expect a quantum phase slip contribution²³⁻²⁵ and an exponential decay in R(T), leading to a finite resistance as $T \to 0$: such features are absent from our data.

IV. CALCULATING THE FILAMENTARY DIAMETER

The results of our LAMH fitting procedure allow us to estimate the typical diameter d_F of the superconducting filaments in $Na_{2-\delta}Mo_6Se_6$. First, let us naively assume that current flows homogeneously through the crystal. By setting Lm = w (where w = 0.4 mm is the voltage contact separation) and using our experimental $\xi_{//} = 14$ –21 nm, we may deduce n (the number of filaments in a typical crystal cross-section) and hence estimate the filament diameter. For $I = 1 \ \mu A$, we obtain $n = 3.5 - 2.3 \times 10^6$ and use the crystal cross-section $A\sim 8\times 10^{-9}~{\rm m}^2$ to deduce a maximum filament diameter $d_F=$ 54–66 nm. The diameter of a 1D superconducting filament must be smaller than its coherence length and so this figure is clearly far too large: we have overestimated d_F due to the inhomogeneous current flow through the crystal. In such a strongly 1D material, defects will force charge transport to occur *via* a highly percolative route. The typical current-carrying fraction of the crystal crosssection will therefore be small ($\ll A$), leading to a considerable reduction in d_F . (We will quantitatively justify the reduction in the current-carrying fraction in section V, in which we describe a random resistor network simulation which proves that the majority of the current is carried by a small fraction of isolated filaments.)

To estimate the reduction in d_F , we use our experimentally-estimated $T_J = 1.71$ K to extract a Josephson energy³⁸ $E_J \equiv 2k_B T_J/\pi = 94 \ \mu eV$, and hence an inter-filamentary critical current $I_c^f \equiv$ $2eE_J/\hbar = 46$ nA. Defining a total critical current $I_c(T =$ 1.71K = 1.2 mA from our V(I) data (see Fig. 2(b) and Fig. 3(a) inset in the main text), we estimate the number of current-carrying filaments in the crystal cross-section $n_J \equiv I_c/I_c^f$ to be 2.6×10⁴, considerably smaller than the n $\equiv \sim$ 3.5–2.3×10^6 filaments deduced from our LAMH fitting. The ratio of these values n_J/n provides an approximate fraction of the total crystal cross-section carrying a supercurrent, thus implying a typical filamentary diameter $d_F = 0.41$ –0.74 nm. The Se-Se diameter of a single $(Mo_6Se_6)_{\infty}$ chain is 0.60 nm: we conclude that for $T_J < T < T_{ons}$, single $(Mo_6Se_6)_{\infty}$ chains are behaving as 1D superconducting filaments, as expected from the electronic structure.

V. ANISOTROPIC RANDOM RESISTOR NETWORK

As we have demonstrated in section IV, the filamentary diameter d_F which we extract from our LAMH fits is only physically meaningful if the current flows inhomogeneously through a $Na_{2-\delta}Mo_6Se_6$ crystal. Here we justify this assertion of inhomogeneity by simulating the current flow through a q1D material using an anisotropic random resistor network (Fig. S5(b)). Our model consists of a 2D $m \times n$ array of nodes, each connected to its 4 nearest neighbors by a resistor. Anisotropy is incorporated by setting the transverse (inter-chain) resistance R_{inter} to be a factor of 10³ higher than the longitudinal (filament) resistance R_{fil} , motivated by the reported resistivity ratio $\rho_{\perp}/\rho_{//} \sim 10^3$ in Tl₂Mo₆Se₆.³⁹ Current injected at the base of the array therefore principally flows vertically through R_{fil} . However, to simulate the effects of the Na vacancy disorder we randomly increase 10% of R_{fil} by a factor of 10⁹, thus inserting "breaks" in the chain and forcing the current to take a percolative path through our q1D pseudocrystal. The current distribution is calculated by applying Kirchoff's law to each node:

$$\sum_{j} \sigma_{ij} (V_i - V_j) = 0 \tag{6}$$

where $\sigma_{ij} \equiv 1/R_{ij}$ are the conductances between nodes *i* and *j*, $V_{i,j}$ are the voltages at each node in the array, and we employ the boundary conditions V = 1 at the base of the array and V = 0 at the top. This creates a set of $m \times n$ coupled simultaneous equations, which we solve by matrix inversion. The results for a 120×120 array are shown in Fig. S5(c): it is immediately clear that the current distribution within the array is highly inhomogeneous. Linecuts normal to the current flow show that roughly 50% of the current is carried by only $\sim 10\%$ of the filaments (Fig. S5(d)), thus confirming that electrical transport is not uniform across macroscopic Na_{2- δ}Mo₆Se₆ crystals. We stress that our selection of $R \to 10^9 R_{fil}$ to simulate disorder is an arbitrary choice and similar results are obtained even for much weaker disorder potentials.

A further source of inhomogeneity stems from the current injection profile. Electrical contacts to the crystal were made by sputtering Au contact pads onto the cleaned crystal surface, then attaching 50 μm Au wires using silver epoxy (see Methods). Although we attempted to thoroughly soak each end of the $Na_{2-\delta}Mo_6Se_6$ crystals in epoxy, it was not possible to ensure that the ends of the crystal were uniformly coated with Au during the preceding sputtering procedure. Even small local variations in the contact resistance due to an inhomogeneous Au coating will accentuate the intrinsic inhomogeneity in the current flow due to onedimensionality and disorder, thus leading to the highly inhomogeneous current distribution which we infer from our measurements.

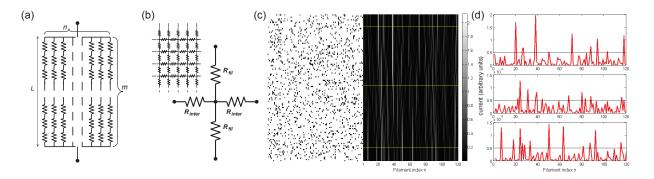


Figure S 5: Resistor networks for modelling the superconducting transitions of $Na_{2-\delta}Mo_6Se_6$. (a) Uniform $m \times n$ array of identical resistors, used to estimate an upper limit for the superconducting filament diameter from the LAMH fits to R(T). (b) Random resistor network for simulation of the current flow through a q1D filamentary material. $R_{inter} = 1000$ is the transverse (inter-filamentary) resistance, while R_{fil} is the longitudinal (filamentary) resistance. 90% of the longitudinal resistors R_{fil} are set to 1 in order to reproduce the crystal anisotropy, while a randomly-chosen 10% of R_{fil} are set to 10^9 to accommodate the effects of Na disorder. (c) A typical random Na vacancy distribution in a 120×120 array (left) and the resultant current distribution calculated using equation 7 (right). (d) Cross-sectional current distributions at the three yellow linecuts in (c). Peaks exceeding 0.5 (black horizontal lines) are used to quantify the disproportionately large current carried by a small fraction of the filaments.

VI. WERTHAMER-HELFAND-HOHENBERG FITTING FOR $H_{c2}(T)$

(WHH) model:⁴⁰

We estimate the zero-temperature upper critical fields $H_{c2\perp,//}$ using the Werthamer-Helfand-Hohenberg

$$\ln \frac{1}{t} = \sum_{n=-\infty}^{\infty} \frac{1}{|2n+1|} - \left[|2n+1| + \frac{\overline{h}}{t} + \frac{(\alpha \overline{h}/t)^2}{|2n+1| + (\overline{h} + \lambda_{so})/t} \right]^{-1}$$
(7)

where $t = T/T_c$, the Maki parameter $\alpha = -5.2758 \times 10^{-5} \frac{dH_{c2}}{dT}|_{T_c}$, the reduced magnetic field $\overline{h} = -(4/\pi^2)H_{c2}/\frac{dH_{c2}}{dt}|_{t=1}$ and λ_{so} is the spin-orbit coupling. Our fits yield 3.66 T $\leq H_{c2\perp}(0) \leq 5.02$ T and 15.7 T $\leq H_{c2//}(0) \leq 18.0$ T.

Within our experimentally-accessible field range, $H_{c2}(T)$ varies approximately linearly with temperature for both field orientations and so the values of λ_{so} required to reproduce our data are unphysically large: $\lambda_{so} = 40$ for $H_{c2\perp}$ and $17 \leq \lambda_{so} \leq 80$ for $H_{c2//}$. This suggests that orbital limiting may not be the principal factor contributing to the suppression of superconductivity. It is well known that multiband superconductors with at least one dirty band can exhibit linear $H_{c2}(T)$ behavior followed by an upturn at low temperature.⁴¹ However, a single Mo d_{xz} helix band crosses the Fermi level in Na_{2- δ}Mo₆Se₆: multiband physics therefore cannot be applicable. Furthermore, the open nature of the Fermi surface in Na_{2- δ}Mo₆Se₆ implies that Landau quantization of the electron orbitals does not occur in high fields, ruling out any divergent H_{c2} in the quantum limit.⁴² While the quasi-linear trend in $H_{c2\perp}(T)$ may be attributed to a suppression of orbital limiting due to Cooper pair confinement⁴³ (which shares a similar physical origin to the field-induced localization observed for large H_{\perp}), the mechanism controlling $H_{c2//}(T)$ and any eventual FFLO phase remains unknown. Further work at a high magnetic field facility will be required to track $H_{c2//}$ down to milliKelvin temperatures; in the meantime, the WHH model for dirty single-band superconductors provides our best estimate for $H_{c2//}(0)$.

VII. JOSEPHSON ENERGY SIMULATION

In a generalized inhomogeneous superconductor, the Josephson coupling between phase-disparate superconducting islands can be expressed by:

$$E_J = \frac{\pi\hbar}{4e^2R_T} \triangle(T, H, I) \tanh\left(\frac{\triangle(T, H, I)}{2k_BT}\right) \quad (8)$$

Here, $R_T = E_a/e^2 \omega_T$ is the tunneling resistance between superconducting filaments with a characteristic tunnelling frequency ω_T :

$$\omega_T = A \exp\left[-\left(\frac{2m_e s^2(\phi - eV)}{\hbar^2}\right)^{1/2}\right] \cdot \exp\left[-\frac{E_a}{k_B T}\right]$$
(9)

where s is the barrier width, $(\phi - eV)$ is the effective barrier height for tunnelling between filaments and A is a constant.⁴⁴ We do not consider any periodic Fraunhofer oscillations in E_J within a magnetic field,⁴⁵ since these will be suppressed due to variations in size and homogeneity across the thousands of Josephson junctions in our macroscopic crystals.

In granular superconductors (for which these equations were originally derived), E_a is a characteristic energy scale describing the quantized level mismatch and typical capacitive charging energy $\frac{2e^2}{C}$ of each superconducting grain.^{46,47} In Na_{2- δ}Mo₆Se₆ we are not dealing with charged nanograins, but rather with conducting nanofilaments which are strongly influenced by Na vacancy disorder. Fig. S6(a) illustrates the effect of this disorder on the electrical transport: a minimum in R(T) at $T_{min} \sim 30$ K is followed by a divergence at lower temperature, prior to the onset of superconductivity. This divergence is accurately described by a variable range hopping (VRH) model⁴⁸:

$$R \propto \exp\left(\frac{T_0}{T}\right)^{\frac{1}{1+d}} \tag{10}$$

using fitting parameters $T_0 = 71\pm5$ K and dimensionality $d = 1.4\pm0.05$. d was deliberately left as a free parameter during fitting and the resultant value of 1.4 corresponds closely to the calculated VRH exponent $\nu \equiv$ 1/(1+d) = 0.4 for q1D electron crystals.⁴⁹ Importantly, d > 1, implying that the Coulomb repulsion is screened or weak.⁵⁰

Transport via variable range hopping is a characteristic of strongly localized electrons. Given the excellent structural quality of our crystals as determined from our XRD analysis, this localization must be a direct consequence of the Na vacancy disorder. The magnetic field dependence of the VRH temperature $T_0(H)$ may be estimated from the normal-state magnetoresistance $R(H) \propto \exp\left(\frac{T_0(H)}{T}\right)^{\frac{1}{1+d}}$. R(H) at T = 1.8 K (below the onset of superconducting fluctuations) is plotted in Fig. S6(b): the high-field magnetoresistance is strongly negative as expected for strongly-localized electrons,⁵¹ approximately independent of field orientation and can be fitted by an exponential decay $a + b \exp(-cH)$ to obtain a numerical expression for $T_0(H)$.

In the absence of any capacitive effects in $Na_{2-\delta}Mo_6Se_6$, we use the VRH activation energy

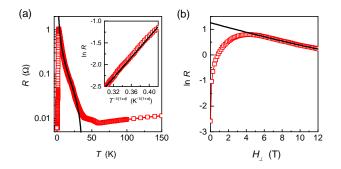


Figure S 6: Normal-state electrical transport in $Na_{2-\delta}Mo_6Se_6.$ (a) Zero-field electrical resistance in $Na_{2-\delta}Mo_6Se_6$ (red symbols), illustrating a minimum at $T_{min} \sim 60$ K and a subsequent divergence prior to the superconducting transition. At low temperature, R(T) is well-fitted by a VRH model (black line, see text for details). Inset: rescaled raw data $\ln R$ vs. $T^{-1/(1+d)}$ with d = 1.4 (red symbols), illustrating the linear behavior characteristic of VRH (black line). (b) Magnetoresistance $\ln R(H)$ at 1.8 K (red symbols). The initial rise in the resistance is due to a suppression of superconducting fluctuations. At higher fields, a strong negative magnetoresistance is observed which decays exponentially (black line).

 $E_a(T, H)$ to evaluate E_J in equations 8,9:

$$E_a(T,H) \equiv \frac{\partial \ln R}{\partial (k_B T)^{-1}} = \frac{k_B T_0(H)}{1+d} \left(\frac{T_0(H)}{T}\right)^{\frac{1}{1+d}-1}$$
(11)

To achieve the reentrant superconductivity which we observe as a function of temperature, current and magnetic field, peaks must develop in $E_J(T), E_J(H), E_J(I)$ for non-zero T, H, I respectively. We consider these cases individually below.

Temperature

To evaluate $E_J(T)$ we require the temperature dependence of the superconducting gap $\Delta(T)$ and the activation energy $E_a(T)$ for electron transport between filaments. $\Delta(T)$ is obtained from a numerical solution of the s-wave BCS gap equation:

$$\Delta_{k}(T) = -\frac{1}{2} \sum_{k'} V_{kk'}^{(0)} \frac{\Delta_{k'}}{\sqrt{|\varepsilon_{k'}^{2}| + |\Delta_{k'}^{2}|}} \tanh \frac{\sqrt{|\varepsilon_{k'}^{2}| + |\Delta_{k'}^{2}|}}{2T}$$
(12)

where $V_{kk'}$ is the pairing potential and $\sqrt{|\varepsilon_{k'}^2| + |\Delta_{k'}^2|}$ is the quasiparticle excitation energy. $E_a(T)$ is evaluated using our experimentally-determined VRH parameters T_0 and d. We plot $\Delta(T)$ and $R_T^{-1}(T)$ in Fig. S7(a); the upper and lower limits to $E_J(T)$ shown in Fig. 4(a) of the main text are calculated using the errors in T_0 and d from our VRH fitting procedure.

Field

The reentrant behavior which we observe in a magnetic field is perhaps the least obvious to predict, since at first glance there is no field-dependent term in equation 1

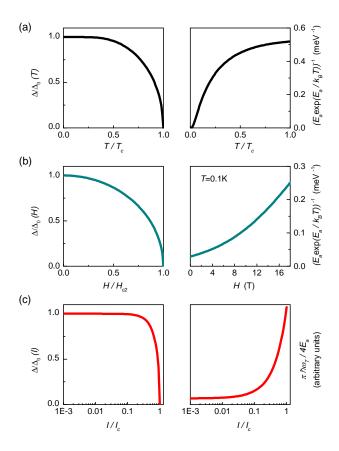


Figure S 7: Origins of the peak in the Josephson energy at high (T, H, I).

(a) Factors controlling $E_J(T)$. Left: temperature-dependent BCS gap $\triangle(T)$. Right: $(E_a(T)\exp(E_a(T)/k_BT))^{-1}$, which is proportional to the inter-filamentary tunnelling conductance $R_T^{-1}(T)$. (b) Factors controlling $E_J(H)$. Left: field-dependent BCS gap $\triangle(H)$. Right: $(E_a(H)\exp(E_a(H)/k_BT))^{-1}$, which is proportional to $R_T^{-1}(H)$. (c) Factors controlling $E_J(I)$. Left: currentdependent BCS gap $\triangle(I)$. Right: $\pi\hbar\omega_T(I)/4E_a$, which is proportional to $R_T^{-1}(I)$.

which will increase E_J for non-zero field. However, we recall that strongly-localized electrons exhibit an exponentially large negative magnetoresistance. Within the VRH transport model, this can be expressed as a fielddependent localization temperature:

$$\rho(H) = \rho_0 \exp\left(\frac{T_0(H)}{T}\right)^{\frac{1}{1+d}} \tag{13}$$

We use our $\rho(H)$ curve at T = 1.8 K (Fig. S6(b)) to determine $T_0(H)$. Once the superconductivity and fluctuation paraconductivity have been suppressed (H > 5.2 T), we fit $\rho(H)$ using the expected exponential decay $a + b \exp(-cH)$. We now have:

$$a + b \exp(-cH) = \rho_0 \exp\left(\frac{T_0(H)}{T}\right)^{\frac{1}{1+d}}$$
(14)

which we may rearrange and solve for $T_0(H)$. Substituting our numerical expression for $T_0(H)$ into equation 11, we obtain a field-dependent activation energy $E_a(H)$ which balances $\Delta(H)$, the field dependence of the superconducting gap. $\Delta(H)$ can be approximated as⁵²:

$$\triangle(H) = \triangle_0 \left(1 - \left(\frac{H}{H_{c2}}\right)^2 \right)^{\frac{1}{2}} \tag{15}$$

in which H_{c2} is determined from our WHH fits (Fig. 3(f) in the main text). $\triangle(H)$ and $R_T^{-1}(H)$ are plotted in Fig. S7(b); the two $E_J(H)$ curves for each field orientation in Fig. 4(a) of the main text are calculated using the upper and lower WHH limits for $H_{c2//,\perp}$.

Current

In a transport experiment, a voltage V must be applied for a current I to flow. For our crystals, the normalstate resistance is approximately Ohmic, *i.e.* $V = IR_{\rm NS}$ where $R \approx 1\Omega$. This is justified by the linear I - Vcurves which we acquire in the normal state (Fig. 2(b) in the main text; the slight non-linearity at high current is principally due to sample heating effects). A peak in E_J is formed by balancing $\exp\left[-\left(\frac{2m_e s^2(\phi - eV)}{\hbar^2}\right)^{1/2}\right]$ with $\Delta(I) \tanh\left(\frac{\Delta(I)}{2k_BT}\right)$: since we have $V \sim I$, we may substitute I for V in order to compare these two expressions.

Since we know neither the barrier height ϕ nor width s, calculating $E_{I}(I)$ is daunting and we are obliged to approximate heavily: for this reason, we do not provide any estimate of the error in $E_{I}(I)$. We start by exploiting the apparent analogy between the onset of phase coherence in our q1D crystals with 2D materials exhibiting BKT transitions, where $E_J = \frac{2}{\pi} k_B T_{BKT}$ at T_{BKT} . Setting $T_J \equiv T_{BKT} = 1.71$ K, we evaluate $\triangle(T = T_J)$ and $E_a(T = T_J)$ using T_0 and d from our VRH fits, then substitute these numerical values into equation 8 (setting A=1), leaving us with $\frac{2m_e s^2(\phi-I)}{\hbar^2} = 775$. Now we are finally forced to make an educated guess at the average barrier width: here we cannot simply assume that this is equivalent to the interchain separation ~ 0.64 nm, since we must take into consideration the real-space decay of the amplitude of the localized electron wavefunctions. The ef*fective* barrier width therefore ranges from 0.64 nm up to the 1D localization length⁵³ $\xi_L \equiv 4/k_B T_0 N_{EF}^{1D} = 380$ nm (where $N_{EF} = 1.07 \times 10^{28} \text{ J}^{-1}\text{m}^{-1}$ is the 1D density of states, which we estimate using the experimentallydetermined 0.055 states eV^{-1} atom⁻¹ for In₂Mo₆Se₆).³ The tunnelling probability decays exponentially with barrier width and so we opt for the logarithmic average of these values, 16 nm, which yields a physically reasonable effective barrier $\phi - eV = 0.1155$ eV. Since the T_J and T_{ons} which we use in the calculation of $\phi - eV$ were acquired at $I = 6 \times 10^{-4}$ A and we know that $I \sim V$, we set $\phi = 0.1161$ eV in our simulation of $E_J(I)$.

The current dependence of the superconducting gap $\triangle(I)$ is still an open question theoretically. However,

we may derive an approximate relation using Ginzburg-Landau theory:

$$\frac{|\psi|^2}{\psi_{\infty}^2} = 1 - \left(\frac{\xi m_e v_s}{\hbar}\right)^2 \tag{16}$$

where ψ is the Ginzburg-Landau order parameter and v_s the superfluid velocity. We recall that the supercurrent density $J_s = 2en_s v_s$, where the superfluid density $n_s =$ $|\psi|^2$, *i.e.* J_s varies linearly with v_s (except close to J_c). Now, $\frac{|\psi|^2}{\psi_{\infty}^2} \propto \left(\frac{\Delta(I)}{\Delta_0}\right)^2$; to impose gap closure at I_c we therefore approximate $\Delta(I)$ using

$$\triangle(I) = \triangle_0 \left(1 - \left(\frac{I}{I_c}\right)^2 \right)^{\frac{1}{2}}$$
(17)

The similarity of this relation to the gap variation in a low-dimensional superconductor in a magnetic field (equation 15 above) should not be surprising, since if we disregard vortex penetration then the current-induced uniform magnetic field varies linearly with the applied current I. Very close to I_c , equation 17 breaks down and the gap is expected to close more rapidly; however this occurs too late to have any effect on the peak formation in $E_J(I)$. We plot the resulting $\Delta(I)$ and $R_T^{-1}(I)$ in Fig. S7(c). Despite the numerous approximations required to estimate $E_J(I)$, the correspondence between the maximum in E_J and the resistive minima (Fig. 4(a,b) in the main text) is strikingly accurate, thus validating our reasoning.

VIII. TUNING REENTRANCE BY VARYING THE DISORDER LEVEL

Until now, we have focused on tuning the reentrant phase coherence by modulating (T, H, I), since these are the key parameters which will vary during practical applications of a nanofilamentary superconductor. It is also instructive to consider the effect of the disorder level on the reentrance, since future methods of synthesizing nanofilamentary superconductors are likely to enable some tuning of the eventual disorder.

Reentrance in a less-disordered crystal

The Na vacancies responsible for the disorder in Na_{2- δ}Mo₆Se₆ form naturally due to the high crystal growth temperature (1750°C) and we cannot precisely control their concentration. However, we may infer the resultant disorder level in our crystals using two parameters: the resistivity at room temperature $\rho(300\text{K})$ and the variable range hopping temperature T_0 which describes the normal-state divergence of $\rho(T)$ at low temperature. $\rho(300\text{K})$ and T_0 both rise with disorder. A detailed study of the evolution of the normal-state $\rho(T)$ and T_{ons}, T_J with disorder is beyond the scope of this work and will be published elsewhere.⁵⁴ Here, we restrict ourselves to examining reentrance at low temperature in a second crystal with reduced disorder compared with that studied in

our manuscript: $\rho(300 \text{K}) = 9.9 \times 10^{-7} \Omega \text{m}, 1.1 \times 10^{-6} \Omega \text{m}$ and $T_0 = 112$ K, 180 K respectively. Figure S8(a) displays R(T) curves acquired in this less-disordered crystal at a range of applied currents. The similarities with the data in Figs. 2,3(a) in the main text are immediately apparent: an upturn in R(T) emerges at low temperature as the current is reduced, indicative of reentrant phase coherence. A familiar finite-resistance plateau develops for $I < 10\mu A$, while the onset of transverse phase coherence is supported by BKT-style exponential scaling in R(T). Reentrance is also observed for increasing current as $T \to 0$ (Fig. S8(b)), just as seen in Fig. 4(a) from the main text. However, the reentrance threshold T_R (below which R(T) rises steeply) lies at much lower temperature: ~ 0.45 K, compared with ~ 1.1 K in the more disordered crystal (Fig. S8(c)). This is consistent with the concept of localization-driven reentrance: less disorder implies that a lower temperature will be required to reduce the Cooper pair wavefunction overlap sufficiently strongly to decouple the filaments.

We therefore believe that reentrant phase coherence can persist in nanofilamentary superconductors as long as there is sufficient disorder to cause localization in the normal state (i.e. dR/dT < 0, dR/dH < 0). The reentrance threshold $T_R(H, I)$ will fall to zero as the disorder is reduced. In the weak disorder limit (where the normal state remains metallic), we expect behaviour simi-

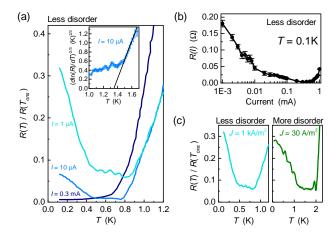


Figure S 8: Electrical transport data from a less-disordered $Na_{2-\delta}Mo_6Se_6$ single crystal.

(a) R(T) curves at three different currents, illustrating reentrant phase coherence for (T, I) > 0. Inset: BKT-type exponential scaling (similar to Fig. S4(e)), indicating $T_J \sim 1.35$ K with a characteristic hump forming around/below this temperature. [Note that $T_{ons} \sim 2.0$ K in this crystal.] (b) R(I)acquired at 0.1 K in the less-disordered crystal, illustrating current-induced reentrance even as $T \rightarrow 0$. (c) Comparison of the finite-resistance plateau in less-disordered (left) and more-disordered (right) samples for $I = 1\mu A$. No peak is visible in R(T) in the less-disordered crystal since T_J lies above the *T*-axis limit and the current density is higher due to the smaller crystal diameter. lar to that seen in Tl₂Mo₆Se₆, in which a 1D \rightarrow q3D dimensional crossover occurs,¹¹ but no reentrance is observed.^{3,39} Conversely, for extremely disordered samples, we do not expect to observe any reentrance. Although the onset of superconducting fluctuations will remain visible in R(T) as a peak, R(T) will remain large at all temperatures due to a combination of emergent spatial inhomogeneity in the order parameter and the increasing prevalence of quantum phase slips. This situation will be discussed in detail elsewhere.⁵⁴ A finite yet easilyaccessible disorder window therefore exists for developing nanofilamentary superconductors with reentrant phase coherence.

Deducing the origins of the finite-resistance plateau

Data from this less-disordered crystal are also helpful to understand the origin of the finite-resistance plateau which forms in both crystals for $I < 10\mu$ A. In Fig. S8(c) we compare R(T) curves acquired at $I = 1\mu A$ in both crystals. Given that non-zero resistance in a superconductor is a signature of inhomogeneity or disorder, one might therefore expect the finite-resistance plateau to be reduced or absent in the less-disordered crystal. On the contrary, the plateau remains prominent and may even be enhanced: at 1 μ A the plateau lies at a similar height $(\sim 7\% \text{ of } R(T_{ons}))$ to that in the more disordered crystal, despite the fact that the current density J in the less disordered crystal is much higher $(1 \text{ kA m}^{-2} \text{ vs. } 30 \text{ A m}^{-2})$ and increasing the current clearly suppresses the plateau (Figs. 2,3(a) in the main text, Fig. S8(a)). We therefore find no obvious link between the plateau and the intrinsic (Na vacancy) disorder responsible for localization.

Instead, we believe that this plateau originates from isolated cracks, twin boundaries or other large-scale extrinsic barriers which separate crystalline regions exhibiting transverse phase-coherence, i.e. long-range superconducting order. This is supported by the plateau resistance remaining approximately constant over a broad temperature range (> 1 K for $I = 0.5\mu A$ in Fig. 3(a) from the main text). If no long-range order existed within this region, R(T) would rise steeply as temperature falls, since in this case current would only pass between filaments via quasiparticle tunneling (and the quasiparticle density is rapidly suppressed by the opening of the superconducting gap). The flat plateau is incompatible with such quasiparticle transport and instead implies that the majority of the crystal is phase-coherent. Together with the systematic appearance of a peak/hump feature (SI section IIID) and the fact that our experimental data are well-described by a Josephson coupling model which assumes transverse phase coherence (Fig. 4(b) in the main text), this provides compelling evidence for the presence of long-range order within the plateau regime, despite its non-zero resistance. Raising the current increases the electron tunneling frequency across the extrinsic

micro-cracks/barriers responsible for plateau formation: the resultant decrease in the barrier resistance eventually enables supercurrents to cross the barriers by Josephson tunneling, suppressing the plateau for $I \ge 10\mu$ A. However, the transverse phase coherence remains reentrant even at larger currents (up to ~ 0.2 mA in Fig. S3, for example). This confirms the distinct energy scales of the plateau and the reentrance. We therefore attribute the plateau to isolated extrinsic defects within the crystals, and the reentrance to intrinsic Na vacancy-induced localization.

IX. ADDITIONAL REENTRANCE MECHANISMS IN $Na_{2-\delta}Mo_6Se_6$

Regarding the possible role of other (non-Josephson) effects in $Na_{2-\delta}Mo_6Se_6$, we note that the observation of reentrance in zero magnetic field (Figs. 2(a), 3(a), 4(a,b) absolves exchange-field compensation, geometric vortex pinning,⁵⁵ Fermi surface reconstruction⁵⁶ and Fulde-Ferrell-Larkin-Ovchinnikov (FFLO) phase formation 43,57,58 from responsibility for this phenomenon. Magnetic impurities have also been predicted⁵⁹ and observed⁶⁰ to enhance superconductivity in a magnetic field, even causing reentrance for a narrow (T, H, I) parameter range. However, this mechanism is unlikely to play an important role in $Na_{2-\delta}Mo_6Se_6$, since $M_2Mo_6Se_6$ crystals show no evidence for any significant magnetic impurity content.³ Furthermore, the reentrant phase coherence which we report in $Na_{2-\delta}Mo_6Se_6$ is visible at zero field and in small currents $\ll I_c$, in contrast to magnetic impurity-induced reentrance which only develops for currents close to I_c in a non-zero magnetic field.

However, we do not exclude the presence of a FFLO phase at high fields in $Na_{2-\delta}Mo_6Se_6$. The weak-limit BCS Pauli limit $H_P \equiv 1.84T_{ons} = 5.0$ T: we observe reentrant phase coherence at $H_{//} = 8.5$ T, considerably above H_P (Fig. 4(a) in the main text). Furthermore, the WHH-estimated $H_{c2//} \sim 16-18$ T (Fig. 3(f) in the main text; section VI) is more than three times larger than H_P and seems far too high to be explained by spin-orbit scattering alone. If the Maki parameter $\alpha \equiv \sqrt{2}H_{c2//}/H_P > 1.6$, a FFLO phase may form at temperatures below 0.55 T_{ons} .⁶¹ Our large Maki parameter $4.4 \leq \alpha \leq 5.1$ therefore encourages a FFLO scenario at low temperature in $Na_{2-\delta}Mo_6Se_6$. Although FFLO phases are generally incompatible with disorder, this condition may be lifted if the nodes in the spatiallymodulated FFLO order parameter coincide with crystal defects. The evolution of $H_{c2//}(T)$ in Na_{2- δ}Mo₆Se₆ clearly merits future experimental attention.

- ¹ Andersen, O. K. Linear Methods in Band Theory. *Phys. Rev. B* **1975**, *12*, 3060–3083.
- ² Blaha, P. WIEN2k, edited by K. Schwarz (TU Wien, Austria, **2001**).
- ³ Petrović, A. P.; Lortz, R.; Santi, G.; Decroux, M.; Monnard, H.; Fischer, O.; Boeri, L.; Andersen, O. K.; Kortus, J.; Salloum, D.; Gougeon, P.; Potel, M. Phonon Mode Spectroscopy, Electron-Phonon Coupling, and the Metal-Insulator Transition in Quasi-One-Dimensional M₂Mo₆Se₆. *Phys. Rev. B* **2010**, *82*, 235128.
- ⁴ Kelly, P.; Andersen, O. K. Band Structure of the Pseudo-One-Dimensional Compounds of Type TlMo₃Se₃. In Superconductivity in d- and f- Band Metals; Buckel, W.; Weber, W., Eds.; Kemforschungszentrum Karlsruhe GmbH.: Karlsruhe, Germany, 1982; pp. 137–140.
- ⁵ Nohl, H.; Klose, W.; Andersen, O. K. Band Structures of M_xMo₆X₈- and M₂Mo₆X₆-Cluster Compounds. In Superconductivity in Ternary Compounds I; Fischer, O., Maple, M., Eds.; Springer: Berlin Heidelberg 1982; Vol. 32, pp. 214–220.
- ⁶ Bechgaard, K.; Carneiro, K.; Olsen, M.; Rasmussen, F. B.; Jacobsen, C. S. Zero-Pressure Organic Superconductor: Di-(Tetramethyltetraselenafulvalenium)-Perchlorate [(TMTSF)₂ClO₄]. *Phys. Rev. Lett.* **1981**, *46*, 852–855.
- ⁷ Mercure, J.-F.; Bangura, A. F.; Xu, X.; Wakeham, N.; Carrington, A.; Walmsley, P.; Greenblatt, M.; Hussey, N. E. Upper Critical Magnetic Field Far Above the Paramagnetic Pair-Breaking Limit of Superconducting One-Dimensional Li_{0.9}Mo₆O₁₇ Single Crystals. *Phys. Rev. Lett.* **2012**, *108*, 187003.
- ⁸ Giamarchi, T. Theoretical Framework for Quasi-One Dimensional Systems. *Chem. Rev.* 2004, *104*, 5037–5056.
- ⁹ Chudzinski, P.; Jarlborg, T.; Giamarchi, T. Luttinger-Liquid Theory of Purple Bronze Li_{0.9}Mo₆O₁₇ in the Charge Regime. *Phys. Rev. B* **2012**, *86*, 075147.
- ¹⁰ Nuss, M.; Aichhorn, M. Effective Model for the Electronic Properties of Quasi-One-Dimensional Purple Bronze Li_{0.9}Mo₆O₁₇ Based on ab Inition Calculations. *Phys. Rev. B* **2014**, *89*, 045125.
- ¹¹ Bergk, B.; Petrović, A. P.; Wang, Z.; Wang, Y.; Salloum, D.; Gougeon, P.; Potel, M.; Lortz, R. Superconducting Transitions of Intrinsic Arrays of Weakly Coupled One-Dimensional Superconducting Chains: The Case of the Extreme Quasi-1D Superconductor Tl₂Mo₆Se₆. New J. Phys. **2011**, 13, 103018.
- ¹² He, M.; Wong, C. H.; Shi, D.; Tse, P. L.; Scheidt, E.-W.; Eickerling, G.; Scherer, W.; Sheng, P.; Lortz, R. 1D to 3D Dimensional Crossover in the Superconducting Transition of the Quasi-One-Dimensional Carbide Superconductor Sc₃CoC₄. J. Phys. Condens. Matter **2015**, 27, 075702.
- ¹³ Henrich, B.; Bergamaschi, A.; Broennimann, C.; Dinapoli, R.; Eikenberry, E. F.; Johnson, I.; Kobas, M.; Kraft, P.; Mozzanica, A.; Schmitt, B. PILATUS: A Single Photon Counting Pixel Detector for X-ray Applications. *Nuclear Instr. and Methods* **2009** *607*, 247–249.
- ¹⁴ Dyadkin, V. SNBL Tool Box, Release 2012-1, Swiss Norwegian Beam Lines at ESRF, Grenoble, France, 2012.
- ¹⁵ Agilent Technologies, version 171.36.24.
- ¹⁶ Sheldrick, G. M., SHELXL97, University of Gottingen, Germany, 1997.
- ¹⁷ Potel, M.; Chevrel, R.; Sergent, M.; Armici, J.; De-

croux, M.; Fischer, O. New Pseudo-One-Dimensional Metals: $M_2Mo_6Se_6$ (M = Na, In, K, Tl), $M_2Mo_6S_6$ (M = K, Rb, Cs), $M_2Mo_6Te_6$ (M = In, Tl). J. Solid State Chem. **1980**, 35, 286–290.

- ¹⁸ Tarascon, J. M.; Hull, G. W.; DiSalvo, F. J. A Facile Synthesis of Pseudo One-Monodimensional Ternary Molybdenum Chalcogenides M₂Mo₆X₆. *Mater. Res. Bull.* **1984**, *19*, 915–924.
- ¹⁹ Deutscher, G. Short Coherence Length Superconductors. In *The Vortex State*; Bontemps, N., Bruynseraede, Y., Deutscher, G., Kapitulnik, A., Eds.; Springer: Netherlands, 1994; Vol 438, pp. 85–97.
- ²⁰ Langer, J. S.; Ambegaokar, V. Intrinsic Resistive Transition in Narrow Superconducting Channels. *Phys. Rev.* **1967**, *164*, 498–509.
- ²¹ McCumber, D. E.; Halperin, B. I. Time Scale of Intrinsic Resistive Fluctuations in Thin Superconducting Wires. *Phys. Rev. B* **1970**, *1*, 149–157.
- ²² Lau, C.; Marković, N.; Bockrath, M.; Bezryadin, A.; Tinkham, M. Quantum Phase Slips in Superconducting Nanowires. *Phys. Rev. Lett.* **2001**, *87*, 217003.
- ²³ Arutyunov, K. Y.; Golubev, D. S.; Zaikin, A. D. Superconductivity in One Dimension. *Phys. Rep.* **2008**, 464, 1–70.
- ²⁴ Altomare, F.; Chang, A. M. In One-Dimensional Superconductivity in Nanowires; Wiley-VCH Verlag GmbH & Co.: Weinheim, Germany, 2013.
- ²⁵ Bezryadin, A. In Superconductivity in Nanowires: Fabrication and Quantum Transport; Wiley-VCH Verlag GmbH & Co.: Weinheim, Germany, 2012.
- ²⁶ Nelson, D.; Kosterlitz, J. Universal Jump in the Superfluid Density of Two-Dimensional Superfluids. *Phys. Rev. Lett.* **1977**, 39, 1201–1205.
- ²⁷ Kadin, A. M.; Epstein, K.; Goldman, A. M. Renormalization and the Kosterlitz-Thouless Transition in a Two-Dimensional Superconductor. *Phys. Rev. B* **1983**, *27*, 6691–6702.
- ²⁸ Benfatto, L.; Castellani, C.; Giamarchi, T. Broadening of the Berezinskii-Kosterlitz-Thouless Superconducting Transition by Inhomogeneity and Finite-Size Effects. *Phys. Rev. B* **2009**, *80*, 214506.
- ²⁹ Halperin, B. I.; Nelson, D. R. Resistive Transition in Superconducting Films. J. Low Temp. Phys. **1979**, 36, 599–616.
- ³⁰ Wang, Z.; Shi, W.; Lortz, R.; Sheng, P. Superconductivity in 4-Angstrom Carbon Nanotubes - A Short Review. *Nanoscale* **2012**, *4*, 21–41.
- ³¹ Sun, M. Y.; Hou, Z. L.; Zhang, T.; Wang, Z.; Shi, W.; Lortz, R.; Sheng, P. Dimensional Crossover Transition in a System of Weakly Coupled Superconducting Nanowires. *New J. Phys.* **2012**, *14*, 103018.
- ³² Minnhagen, P. The Two-Dimensional Coulomb Gas, Vortex Unbinding, and Superfluid-Superconducting Films. *Rev. Mod. Phys.* **1987**, *59*, 1001–1066.
- ³³ Cotón, N.; Ramallo, M. V.; Vidal, F. Effects of Critical Temperature Inhomogeneities on the Voltage-Current Characteristics of a Planar Superconductor Near the Berezinskii-Kosterlitz-Thouless Transition. *Supercond. Sci. Technol.* **2011**, *24*, 085013.
- ³⁴ Reyren, N.; Thiel, S.; Caviglia, A. D.; Kourkoutis, L. F.; Hammerl, G.; Richter, C.; Schneider, C. W.; Kopp, T.; Rüetschi, A.-S.; Jaccard, D.; Gabay, M.; Muller, D. A.; Triscone J.-M.; Mannhart J. Superconducting Interfaces

Between Insulating Oxides. Science 2007, 317, 1196–1199.

- ³⁵ Brusetti, R.; Briggs, A.; Laborde, O. Superconducting and Dielectric Instabilities in Tl₂Mo₆Se₆: Unusual Transport Properties and Unsaturating Critical Field. *Phys. Rev. B* **1994**, *49*, 8931–8943.
- ³⁶ Bobbert, A.; Fazio, R.; Schon, G.; Zaikin, A. Phase Transitions in Dissipative Josephson Chains: Monte Carlo Results and Response Functions. *Phys. Rev. B* **1992**, 45, 2294–2304.
- ³⁷ Fazio, R.; van der Zant, H. Quantum Phase Transitions and Vortex Dynamics in Superconducting Networks. *Phys. Rep.* **2001**, 355, 235–334.
- ³⁸ Kosterlitz, J. M.; Thouless, D. J. Ordering, Metastability and Phase Transitions in Two-Dimensional Systems. J. Phys. C **1973**, 6, 1181–1203.
- ³⁹ Armici, J.; Decroux, M.; Fischer, O.; Potel, M.; Chevrel, R.; Sergent, M. A New Pseudo-One-Dimensional Superconductor: Tl₂Mo₆Se₆. Solid State Commun. **1980**, 33, 607–611.
- ⁴⁰ Werthamer, N.; Helfand, E.; Hohenberg, P. Temperature and Purity Dependence of the Superconducting Critical Field, H_{c2} . III. Electron Spin and Spin-Orbit Effects. *Phys. Rev.* **1966**, *147*, 295–302.
- ⁴¹ Gurevich, A. Enhancement of the Upper Critical Field by Nonmagnetic Impurities in Dirty Two-Gap Superconductors. *Phys. Rev. B* **2003**, *67*, 184515.
- ⁴² Tesanovic, Z.; Rasolt, M.; Xing, L. Quantum Limit of a Flux Lattice: Superconductivity and Magnetic Field in a New Relationship. *Phys. Rev. Lett.* **1989**, *63*, 2425–2428.
- ⁴³ Dupuis, N.; Montambaux, G.; Sa de Melo, C. Quasi-One-Dimensional Superconductors in Strong Magnetic Fields. *Phys. Rev. Lett.* **1993**, *70*, 2613–2016.
- ⁴⁴ Belevtsev, B. I.; Komnik, Y. F.; Fomin, A. V. Reentrant Phenomena in Superconductivity of Ultrathin Amorphous Bismuth Films. J. Low Temp. Phys. **1989**, 75, 331–347.
- ⁴⁵ Bulaevskii, L. N.; Clem, J. R.; Glazman, L I. Fraunhofer Oscillations in a Multilayer System with Josephson Coupling of Layers. *Phys. Rev. B* **1992**, *46*, 350–355.
- ⁴⁶ Abeles, B. Effect of Charging Energy on Superconductivity in Granular Metal Films. *Phys. Rev. B* 1977, 15, 2828–2829.
- ⁴⁷ Efetov, K. B. Phase Transitions in Granulated Superconductors. Zh. Eksp. Teor. Fiz. **1980**, 78, 2017–2032.
- ⁴⁸ Mott, N. Conduction in Non-Crystalline Materials: III. Localized States in a Pseudogap and Near Extremities of Conduction and Valence Bands. *Phil. Mag.* **1969**, *19*, 835–852.

- ⁴⁹ Fogler, M. M.; Teber, S.; Shklovskii, B. I. Variable-Range Hopping in Quasi-One-Dimensional Electron Crystals. *Phys. Rev. B* **2004**, *69*, 035413.
- ⁵⁰ Shklovskii, B.; Efros, A. In *Electronic Properties of Doped Semiconductors*; Springer-Verlag: Berlin Heidelberg New York Tokyo 1984.
- ⁵¹ Fukuyama, H.; Yosida, K. Negative Magnetoresistance in the Anderson Localized States. J. Phys. Soc. Jpn. **1979**, 46, 102–105.
- ⁵² Douglass, D. Magnetic Field Dependence of the Superconducting Energy Gap. *Phys. Rev. Lett.* **1961**, *6*, 346–348.
- ⁵³ Shante, V. K. S.; Varma, C. M.; Bloch, A. N. Hopping Conductivity in "One-Dimensional" Disordered Compounds. *Phys. Rev. B* **1973**, *8*, 4885–4889.
- ⁵⁴ Petrović, A. P.; Ansermet, D.; Chernyshov, D.; Hoesch, M.; Salloum, D; Gougeon, P.; Potel, M; Boeri, L.; Panagopoulos, C. A Disorder-Enhanced Quasi-One-Dimensional Superconductor. *Submitted.*
- ⁵⁵ Córdoba, R.; Baturina, T. I.; Sesé, J.; Mironov, A. Y.; De Teresa, J. M.; Ibarra, M. R.; Nasimov, D. A.; Gutakovskii, A. K.; Latyshev, A. V.; Guillamón, I.; Suderow, H.; Vieira, S.; Baklanov, M. R.; Palacios, J. J.; Vinokur, V. M. Magnetic Field-Induced Dissipation-Free State in Superconducting Nanostructures. *Nat. Commun.* **2013**, *4*, 1437.
- ⁵⁶ Yelland, E. A.; Barraclough, J. M.; Wang, W.; Kamenev, K. V.; Huxley, A. D. High-Field Superconductivity at an Electronic Topological Transition in URhGe. *Nat. Phys.* **2011**, *7*, 890–894.
- ⁵⁷ Lebed, A. G. Hidden Reentrant and Larkin-Ovchinnikov-Fulde-Ferrell Superconducting Phases in a Magnetic Field in a (TMTSF)₂ClO₄. *Phys. Rev. Lett.* **2011**, *107*, 087004.
- ⁵⁸ Croitoru, M. D.; Buzdin, A. I. Peculiarities of the Orbital Effect in the Fulde-Ferrell-Larkin-Ovchinnikov State in Quasi-One-Dimensional Superconductors. *Phys. Rev. B* **2014**, *89*, 224506.
- ⁵⁹ Kharitonov, M. Y.; Feigel'man, M. Enhancement of Superconductivity in Disordered Films by Parallel Magnetic Field. *Pis'ma Zh. Eksp. Teor. Fiz.* **2005**, *82*, 473–477.
- ⁶⁰ Rogachev, A.; Wei, T.-C.; Pekker, D.; Bollinger, A. T.; Goldbart, P. M.; Bezryadin, A. Magnetic-Field Enhancement of Superconductivity in Ultranarrow Wires. *Phys. Rev. Lett.* **2006**, *97*, 137001.
- ⁶¹ Gruenberg, L. W.; Gunther, L. Fulde-Ferrell Effect in Type-II Superconductors. *Phys. Rev. Lett.* **1966**, *16*, 996–998.