STRIPS Planning in Infinite Domains

Caelan Reed Garrett, Tomás Lozano-Pérez, and Leslie Pack Kaelbling

MIT CSAIL 32 Vassar Street Cambridge, MA 02139

Abstract

Many practical planning applications involve continuous quantities with non-linear constraints, which cannot be modeled using modern planners that construct a propositional representation. We introduce STRIPStream: an extension of the STRIPS language which supports infinite streams of objects and static predicates and provide two algorithms, which reduce the original problem to a sequence of finite-domain planning problems. The representation and algorithms are entirely domain independent. We demonstrate them on simple illustrative domains, and then on a highdimensional, continuous robotic task and motion planning problem.

Introduction

Many important planning domains naturally occur in spaces that are continuous or discrete but very large or even unbounded. Such problems include spatial planning, including robot task and motion planning, problems with dynamics where state may include velocities, as well as planning with other kinds of resources, such as fuel or storage space.

We propose an approach, called STRIPStream, which allows the representation of continuous, countably infinite, and large finite domains using streams. It is accompanied by two algorithms, a simple and a focused version, which operate by constructing and solving a sequence of STRIPS planning problems. This strategy takes advantage of the highly optimized search strategies and heuristics that exist for STRIPS planning, while considerable expanding the domain of applicability of those techniques.

Just allowing objects in a STRIPS planning specification to be drawn from domains specified as infinite streams does not make many new problems feasible: to do so, we must manage the generation of new objects so that they are focused on parts of the space that are likely to contribute to a solution to the problem instance at hand. We use three techniques to achieve this focus:

• conditional streams: a stream of objects may be defined as a function of other objects; for example, a stream of

possible positions of one object given the position of another object that it must be on top of, or a stream of possible settings of parameters of a factory machine given desired properties of its output.

- **certified streams**: streams of objects may be declared not only to be of a specific type, but also to satisfy an arbitrary conjunction of predicates; for example, one might define a certified conditional stream that generates positions for an object that satisfy requirements that the object be on a surface, that a robot be able to reach the object at that position, and that the robot be able to see the object while reaching.
- plan-focused sampling: planning may proceed using abstract objects that "stand in" for particular individuals if appropriate concrete objects are not yet available; our focused algorithm explicitly plans to generate new individuals satisfying those specifications and then does so, causing the particular streams from which objects are generated to be strongly driven by their utility for planning.

As a result of these three strategies, we are able to effectively model domains with complex predicates that are only true for small sets of their argument values. By conditioning on partial argument values and using sampling, we can even effectively model continuous domains where the set of valid argument values is lower dimensional than the possible argument space. Additionally, using plan-focused sampling, we can efficiently solve problems where calling streams is computationally expensive by carefully choosing to only call potentially useful streams.

The approach is entirely domain-independent, and reduces to STRIPS in the case of finite domains. The only additional requirement is the specification of a set of streams that can generate objects satisfying the static predicates in the domain.

Related work There are a number of existing generalpurpose approaches to solving planning problems in infinite domains, each of which has some significant limitation.

The continuous aspects of an important set of planning problems, including temporal planning, can be formulated ultimately in terms of constraints of plan variables, typically linear constraints, for example (Hoffmann and others 2003; Coles *et al.* 2013), or in some cases non-linear constraints,

Copyright © 2015, Association for the Advancement of Artificial Intelligence (www.aaai.org). All rights reserved.

for example (Bajada *et al.* 2015; Bryce *et al.* 2015). However these approaches are not general enough to capture the more general constraints, such as from collision avoidance and robot kinematics, that arise in robotics applications.

General-purpose lifted and first-order approaches, such as those based on first-order situation calculus or Prolog, provide semi-decision procedures for a large class of lifted planning problems. However, the generality tends to come at a huge price in efficiency and these planning strategies are rarely practical.

The most relevant general-purpose approaches start with a lifted domain description and construct one or more finite propsitionalized versions of it, and solve them using existing efficient techniques. For example, the FFROB system (Garrett *et al.* 2016) addresses robotic task and motion planning problems in continuous spaces by using domaindependent sampling strategies to construct a finite planning problem instance and then solving it using strategies similar to FF (Hoffmann and Nebel 2001).

Another similar approach is found in the ICLINGO system (Gebser *et al.* 2008). It operates iteratively, first fixing a level of "depth" used in the derivation of an atom, and then making a finite propositional grounding of the lifted problem to that depth. It seeks an answer in the grounded problem; if one is found, it is returned. If an answer is not obtained, the depth limit is increased, a new grounding is constructed and attempted to be solved, etc. We believe that the same approach could be extended to handle other infinite domains and that the language of ASP allows specification of conditional and certified streams. However, the ground ASP solver still has to address a much more general and difficult problem and will not have the appropriate heuristic strategies that make current domain-independent STRIPS planners so effective.

Many approaches to robotics planning problems, including motion planning and task-and-motion planning, have developed strategies for handling continuous spaces that go beyond *a priori* discretization. These approaches have been very successful in their intended domains of application but are not articulated as domain-independent methods. Randomized sampling, for example, can be made to be effective in some spaces (as evidenced by the success of the RRT and PRM algorithms (LaValle 2006) for robot motion planning). Several approaches, for example (Dornhege et al. 2009; Kaelbling and Lozano-Pérez 2011; Erdem et al. 2011; Srivastava et al. 2014; Garrett et al. 2015), have been suggested for integrating these sampling-based robot motion planning methods with symbolic planning methods. Of these approaches, those able to plan in realistic robot domains have typically been quite special purpose; the more general purpose approaches have typically been less capable.

Representation

In this section we describe the representational components of a planning domain and problem, which include static and fluent predicates, operators, and streams. *Objects* serve as arguments to predicates and as parameters to operators; they are generated by streams. A *static predicate* is a predicate which, for any tuple of objects, has a constant truth value throughout a problem instance. Static predicates generally serve to represent constraints on the parameters of an operator. We restrict static predicates to only ever be mentioned positively because, in the general infinite case, it is not possible to verify that a predicate does not hold.

An *operator* schema is specified by a tuple of formal variables (X_1, \ldots, X_n) and conjunctions of static positive preconditions **stat**, fluent literal preconditions **pre**, and fluent literal effects **eff** and has the same semantics as in STRIPS. An operator instance is a ground instantiation of an operator schema with objects substituted in for the formal parameters. When necessary, we augment the set of operator schemas with a set of axioms that naively use the same schema form as operators. We assume the set of axioms can be compiled into a set of derived predicates as used in PDDL.

A generator $g = \langle \bar{o}^1, \bar{o}^2, ... \rangle$ is a finite or infinite sequence of object tuples $\bar{o} = (o_1, ..., o_n)$. The procedure NEXT(g) returns the next element in generator g and returns the special object **None** to indicate that the stream has been exhausted and contains no more objects. A conditional generator $f(\bar{x})$ is a function from $\bar{x} = x_1, ..., x_n$ to a generator $g_{\bar{x}}$ which generates tuples from a domain not necessarily the same as the domain of \bar{x} .

An stream schema, $\sigma(\bar{Y} \mid \bar{X})$, is specified by a tuple of input variables $\bar{X} = (X_1, ..., X_m)$, a tuple of output variables $\bar{Y} = (Y_1, ..., Y_n)$, a conditional generator **gen** = $f(\bar{X})$ defined on \bar{X} , a conjunction of input static atoms **inp** defined on \bar{X} , and a conjunction of output static atoms **out** defined on \bar{X} and \bar{Y} . The conditional generator f is a function, implemented in the host programming language, that returns a generator object such that, for all \bar{x} satisfying the conditions **inp**, $\forall \bar{y} \in f(\bar{x}), (\bar{x}, \bar{y})$ satisfy the conditions **out**. A stream instance is a ground instantiation of a stream schema with objects substituted in for input variables (X_1, \ldots, X_n) ; it is *conditioned* on those object values and, if the **inp** conditions are satisfied, then it will generate a stream of tuples of objects each of which satisfies the certification conditions **out**.

The notion of a conditional stream is quite general; there are two specific cases that are worth understanding in detail.

An unconditional stream $\sigma(\bar{Y} \mid ())$ is a stream with no inputs whose associated function f returns a single generator, which might be used to generate objects of a given type, for example, independent of whatever other objects are specified in a domain.

A test stream $\sigma(() | \bar{X})$ is a degenerate, but still useful, type of stream with no outputs. In this case, $f(X_1, ..., X_m)$ contains either the single element (), indicating that the **inp** conditions hold of \bar{X} , or contains no elements at all, indicating that the **inp** conditions do not hold of \bar{X} . It can be interpreted as an implicit Boolean test.

A planning domain $\mathcal{D} = (\mathcal{P}_s, \mathcal{P}_f, \mathcal{C}_0, \mathcal{A}, \mathcal{X}, \Sigma)$ is specified by finite sets of static predicates \mathcal{P}_s , fluent predicates \mathcal{P}_f , initial constant objects \mathcal{C}_0 , action schemas \mathcal{A} , axiom schemas \mathcal{X} , and stream schemas Σ . Note that the initial objects (as well as objects generated by the streams) may in general not be simple symbols, but can be numeric values or even structures such as matrices or objects in an underly-

ing programming language. They must provide a unique ID, such as a hash value, for use in the STRIPS planning phase.

A STRIPS*tream problem* $\Pi = (\mathcal{D}, O_0, s_0, s_*)$ is specified by a planning domain \mathcal{D} , a finite set of initial objects O_0 , an initial state composed of a finite set of static or fluent atoms s_0 , and a goal set defined to b the set of states satisfying fluent literals s_* . We make a version of the closed world assumption on the initial state s_0 , assuming that all true fluents are contained in it. This initial state will not be complete: in general, it will be impossible to assert all true static atoms when the universe is infinite.

Let \mathcal{O}_{Π} and \mathcal{S}_{Π} be the universe of all objects and the set of true initial atoms that can be generated from a finite set Σ of stream schemas, a finite set $C_0 \cup O_0$ of initial objects, and initial state s_0 .

Theorem 1. \mathcal{O}_{Π} and \mathcal{S}_{Π} are recursively enumerable (*RE*).

Proof. Consider an enumeration procedure for \mathcal{O}_{Π} and \mathcal{S}_{Π} :

- The first sequences of elements in \mathcal{O}_{Π} and \mathcal{S}_{Π} are $\mathcal{C}_0 \cup \mathcal{O}_0$ and s_0 respectively.
- Initialize a set of stream instances $\Sigma_{\Pi} = \{ \}.$
- Repeat:
 - For each stream schema $\sigma \in \Sigma$, add all instantiations $\sigma(\bar{Y} \mid \bar{x})$ where $x \subseteq \mathcal{O}_{\Pi}$ such that $\sigma.inp(\bar{x})$ is contained within S_{Π} , to Σ_{Π} . There are finitely many new elements of Σ_{Π} .
 - For each stream instance $\sigma(\bar{Y} \mid \bar{x}) \in \Sigma_{\Pi}$, add $\bar{y} = \text{NEXT}(\sigma.f(\bar{x}))$ to \mathcal{O}_{Π} and add $\sigma^*.out((\bar{x},\bar{y}))$ to \mathcal{S}_{Π} . There are finitely many new elements of \mathcal{O}_{Π} and \mathcal{S}_{Π} .

This procedure will enumerate all possible objects and all possible initial atoms generated within the problem Π . \Box

STRIPStream is undecidable but semi-decidable, so we restrict our attention to feasible instances. We give these proofs in the supplementary material.

Theorem 2. The existence of a correct plan for a STRIPStream problem Π is undecidable.

Theorem 3. The existence of a correct plan for a STRIPStream problem Π is semi-decidable.

Planning algorithms

We present two algorithms for solving STRIPStream problems: the *incremental* planner takes advantage of certified conditional streams in the problem specification to generate the necessary object for solving the problem; the *focused* planner adds the ability to focus the object-generation process based on the requirements of the plan being constructed. Both algorithms are sound and complete: if a solution exists they will find it in finite time.

Both planners operate iteratively, alternating between adding elements and atoms to a current set of objects and initial atoms and constructing and solving STRIPS planning problem instances by constructing a PDDL problem description and calling any sound and complete planner for the STRIPS subset of PDDL. A STRIPS problem ($\mathcal{P}, \mathcal{A}, O, s_{init}, s_*$) is specified by a set of predicates, a set of operator schemas, a set of constant symbols, an initial set of atoms, and a set of goal literals. Let S-PLAN($\mathcal{P}, \mathcal{A}, O, s_{init}, s_*$) be any complete planner for STRIPS problems. We implement S-PLAN using FastDownward (Helmert 2006).

Incremental planner The incremental planner maintains a queue of stream instances Q and incrementally constructs set \mathcal{O} of objects and set \mathcal{S} of fluents and static atoms that are true in the initial state. The *done* set D contains all streams that have been constructed and exhausted. In each iteration of the main loop, a STRIPS planning instance is constructed from the current sets \mathcal{O} and \mathcal{S} , with the same predicates, operator and axiom schemas, and goal. If a plan is obtained, it is returned. If not, then K attempts to add new objects are made; in each one, a stream $\sigma(Y \mid \bar{x})$ is popped from Q and a new tuple of objects \bar{y} is extracted from it. If the stream is exhausted, it is stored in D. Otherwise, the objects in \bar{y} are added to \mathcal{O} , the output fluents from σ applied to (\bar{x}, \bar{y}) are added to \mathcal{S} , and a new set of streams Σ_n is constructed. For all stream schemas σ and possible tuples of the appropriate size \bar{x}' , if the input conditions σ' .**inp**(\bar{x}') are in S, then the instantiated stream $\sigma'(\bar{Y}' \mid \bar{x}')$ is added to Q if it has not been added previously. We also return the stream $\sigma(\bar{Y} \mid \bar{x})$ to Q so we may revisit it and extract additional objects in the future. The psuedo-code is shown below.

IN

CREMENTAL(((
$$\mathcal{P}_s, \mathcal{P}_f, \mathcal{C}_0, \mathcal{A}, \mathcal{X}, \Sigma$$
), O_0, s_0, s_*), S-PLAN, K):
 $\mathcal{O} = \mathcal{C}_0 \cup O_0$; $\mathcal{S} = s_0$; $D = \emptyset$
 $Q = QUEUE(\{\sigma(\bar{Y} \mid \bar{x}) \mid \sigma \in \Sigma, \bar{x} \in \mathcal{O}^{m_{\sigma}}, \sigma.inp(\bar{x}) \subseteq \mathcal{S}\})$
while True:
 $\pi =$ S-PLAN($\mathcal{P}_s \cup \mathcal{P}_f, \mathcal{A} \cup \mathcal{X}, \mathcal{O}, \mathcal{S}, s_*$)
if $\pi \neq$ None: return π
for $k \in [1..K]$:
if EMPTY(Q):
if $k = 1$: return None else break
 $\sigma(\bar{Y} \mid \bar{x}) = \text{POP}(Q)$
 $\bar{y} = \text{NEXT}(\sigma.f(\bar{x})))$
if $\bar{y} \neq$ None:
 $\mathcal{O} = \mathcal{O} \cup \bar{y}$; $\mathcal{S} = \mathcal{S} \cup \sigma.out((\bar{x}, \bar{y}))$
 $\Sigma_n = \{\sigma'(\bar{Y}' \mid \bar{x}') \mid \sigma' \in \Sigma, \bar{x}' \in \mathcal{O}^{m_{\sigma'}}, \sigma'.inp(\bar{x}') \subseteq \mathcal{S}\}$
PUSH($Q, \Sigma_n \setminus (Q \cup D)$); PUSH($Q, \{\sigma(\bar{Y} \mid \bar{x})\}$)
else
 $D = D \cup \{\sigma(\bar{Y} \mid \bar{x})\}$

In practice, many S-PLAN calls report infeasibility immediately because they have infinite admissible heuristic values. We also can avoid immediately replanning if \mathcal{O} and \mathcal{S} have not changed from the last call. We prove the incremental algorithm is complete in the supplementary material.

Theorem 4. *The incremental algorithm is complete.*

Focused Planner The focused planner is particularly aimed at domains for which it is expensive to draw an object from a stream; this occurs when the stream elements are certified to satisfy geometric properties such as being collision-free or having appropriate inverse kinematics relationships, for example. To focus the generation of objects on the most relevant parts of the space, we allow the planner to use "dummy" abstract objects as long as it plans to generate concrete values for them. These concrete values will be generated in the next iteration and will, hopefully, contribute to finding a solution with all ground objects.

As before, we transform the STRIPStream problem into a sequence of PDDL problems, but this time we augment the planning domain with abstract objects, two new fluents, and a new set of action schemas.

Let $\{\gamma_1, ..., \gamma_{\theta}\}$ be a set of *abstract* objects which are not assumed to satisfy any static predicates in the initial state where θ is a positive integer parameter. We introduce the fluent predicate *Concrete*, which is initially false for any object γ_i but true for all actual ground objects; so for all $o \in \mathcal{O}$, we add *Concrete*(o) to s_{init} . The planner can "cause" an abstract object γ_i to satisfy *Concrete*(γ_i) by generating it using a special stream action, as described below. We define procedure TFORM-OPS that transforms each operator scheme $a(x_1, ..., x_n) \in \mathcal{A}$ by adding preconditions *Concrete*(x_i) for i = 1, ..., n to ensure that the parameters for *a* are grounded before its application during the search.

To manage the balance in which streams are called, for each stream schema σ , we introduce a new predicate $Blocked_{\sigma}$; when applied to arguments (X_1, \ldots, X_n) , it will temporarily prevent the use of stream $\sigma(Y_1, \ldots, Y_m | X_1, \ldots, X_n)$. Additionally, we add any new objects and static atoms first to sets \mathcal{O}_t and \mathcal{S}_t temporarily before adding them to \mathcal{O} and \mathcal{S} to ensure any necessary existing streams are called. Alternatively, we can immediately add directly to \mathcal{O} and \mathcal{S}_t and still preserve completeness. Let the procedure TFORM-STREAMS that converts each stream schema into an operator schema σ , of the form

$$STREAMACTION_{\sigma}(X_1, ..., X_m, Y_1, ..., Y_n):$$

$$stat = \emptyset$$

$$pre = \sigma.inp \cup \{Concrete(X_i) \mid i = 1, ..., m\} \cup \{\neg Blocked_{\sigma}(X_1, ..., X_m)\}$$

$$eff = \sigma.out \cup \{Concrete(Y_i) \mid i = 1, ..., n\}$$

It allows the planner to explicitly plan to generate a tuple of concrete objects from stream $\sigma(Y_1, ..., Y_m \mid x_1, ..., x_n)$ as long as the x_i have been made concrete and the stream instance is not blocked.

The procedure FOCUSED, shown below, implements the focused approach to planning. It takes the same inputs as the incremental version, but with the maximum number of abstract variables θ specified, rather than K. It also maintains sets \mathcal{O} of concrete objects and \mathcal{S} of fluent and static atoms true in the initial state. In each iteration of the main loop, a STRIPS planning instance is constructed: the initial state is augmented with the set of static atoms indicating which streams are blocked and fluents asserting that the objects in \mathcal{O} are concrete; the set of axiom schemas is transformed as described above and augmented with the stream operator schemas, and the set of objects is augmented with the abstract objects. If a plan is obtained and it contains only action instances, then it will have only concrete objects, and it can be returned directly. If the plan contains abstract objects,

it also contains stream actions, and ADD-OBJECTS is called to generate an appropriate set of new objects. If no plan is obtained, and if no streams are currently blocked as well as no new objects or initial atoms have been produced since the last reset, then the problem is proved to be infeasible. Otherwise, the problem is reset by unblocking all streams and adding \mathcal{O}_t and \mathcal{S}_t to \mathcal{O} and \mathcal{S} , in order to allow a new plan with abstract objects to be generated.

 $\begin{aligned} & \text{FOCUSED}(((\mathcal{P}_s, \mathcal{P}_f, \mathcal{C}_0, \mathcal{A}, \mathcal{X}, \Sigma), O_0, s_0, s_*), \text{S-PLAN}, \theta) : \\ & \mathcal{O} = \mathcal{C}_0 \cup O_0; \ \mathcal{S} = s_0; \ \mathcal{O}_t = \mathcal{S}_t = \beta_t = \beta_p = \emptyset \\ & \bar{\mathcal{A}} = \text{TFORM-OPS}(\mathcal{A}); \ \bar{\Sigma} = \text{TFORM-STREAMS}(\Sigma) \\ & \text{while True:} \\ & \pi = \text{S-PLAN}(\mathcal{P}_s \cup \mathcal{P}_f, \bar{\mathcal{A}} \cup \mathcal{X} \cup \bar{\Sigma}, \mathcal{O} \cup \{\gamma_1, ..., \gamma_\theta\}, \\ & \mathcal{S} \cup \beta_t \cup \beta_p \cup \{Concrete(o \in \mathcal{O})\}, s_*) \\ & \text{if } \pi \neq \text{None:} \\ & \text{if } \forall a \in \pi: a \text{ is instance of an element of } \bar{\mathcal{A}}: \text{ return } \pi \\ & \mathcal{O}_t, \mathcal{S}_t, \beta_t, \beta_p = \text{ADD-OBJECTS}(\pi, \mathcal{O}_t, \mathcal{S}_t, \beta_t, \beta_p, \bar{\Sigma}) \\ & \text{else} \\ & \text{if } \mathcal{O}_t = \mathcal{S}_t = \beta_t = \emptyset: \text{ return None } / \text{Infeasible} \\ & \mathcal{O} = \mathcal{O} \cup \mathcal{O}_t; \mathcal{S} = \mathcal{S} \cup \mathcal{S}_t \\ & \mathcal{O}_t = \mathcal{S}_t = \beta_t = \emptyset / \text{Enable all objects & streams} \end{aligned}$

Given a plan π that contains abstract objects, we must process it from beginning to end, to generate a collection of new objects with appropriate conditional relationships. Procedure ADD-OBJECTS Initializes an empty binding environment and then loops through the instances a of stream actions in π . For each stream operation instance, we substitute concrete objects in for abstract objects, in the input parameters, dictated by the bindings bd, and then draw a new tuple of objects from that conditional stream. If there is no such tuple of objects, the stream is exhausted and it is permanently removed from future consideration by adding the fluent $Blocked_{\sigma}(\bar{o}_x)$ to the set β_p . Otherwise, the new objects are added to \mathcal{O}_t and appropriate new static atoms to \mathcal{S}_t . This stream is temporarily blocked by adding fluent $Blocked_{\sigma}(\bar{o}_x)$ to the set β_t , and the bindings for abstract objects are recorded.

 $\begin{aligned} \text{ADD-OBJECTS}(\pi, \mathcal{O}_t, \mathcal{S}_t, \beta_t, \beta_p, \bar{\Sigma}) : \\ bd &= \{ \} \text{ // Empty dictionary} \\ \text{for } \sigma(\bar{y} \mid \bar{x}) \in \{a \mid a \in \pi \text{ and } a \text{ is instance of element of } \bar{\Sigma} \} : \\ \bar{o}_x &= apply-bindings(bd, (x_1, ..., x_m)) \\ \bar{o}_y &= \text{NEXT}(\sigma.f(\bar{o}_x)) \\ \text{if } \bar{o}_y &= \text{None:} \\ \beta_p &= \beta_p \cup \{Blocked_\sigma(\bar{o}_x)\} \text{ // Permanent} \\ \text{else} \\ & \mathcal{O}_t &= \mathcal{O}_t \cup \bar{o}_y; \mathcal{S}_t = \mathcal{S}_t \cup \sigma.\text{out}((\bar{o}_x, \bar{o}_y)) \\ \beta_t &= \beta_t \cup \{Blocked_\sigma(\bar{o}_x)\} \text{ // Temporary} \\ \text{for } i \in [1..m] : bd[y_i] = o_{y,i} \end{aligned}$

The focused algorithm is similar to the lazy shortest path algorithm for motion planning in that it determines which streams to call, or analogously edges to evaluate, by repeatedly solving optimistic problems (Bohlin and Kavraki 2000; Dellin and Srinivasa 2016). The stream actions can be given meta-costs that reflect the time overhead to draw elements from the stream. A cost-sensitive planner will avoid returning plans that require drawing elements from expensive or unnecessary streams. In practice, we can combine the behaviors of incremental and focused algorithms to eagerly call inexpensive streams and lazily call expensive streams. This can also be seen as automatically applying a stream action before calling S-PLAN. We prove the focused algorithm is complete in the supplementary material.

Theorem 5. *The focused algorithm is complete.*

Example discrete domain

Although the specification language is domain independent, our primary motivating examples for the application of STRIPStream are pick-and-place problems in infinite domains. We start by specifying an infinite discrete pick-andplace domain as shown in figure 1. We purposefully describe the domain in a way that will generalize well to continuous and high-dimensional versions of fundamentally the same problem. The objects in this domain include a finite set of blocks (that can be picked up and placed), an infinite set of poses (locations in the world) indexed by the positive integers, and an infinite set of robot configurations (settings of the robot's physical degrees of freedom) also indexed by the positive integers. The static predicates in this domain include simple static types (IsConf, IsPose, IsBlock) and typical fluents (HandEmpty, Holding, AtPose, AtConfig). In addition, atoms of the form IsKin(P,Q) describe a static relationship between an object pose P and a robot configuration Q: in this simple domain, the atom is true if and only if P = Q. Finally, fluents of the form Safe(b', B, P)are true in the circumstance that: if object B were placed at pose P, it would not collide with object b' at its current pose. Because the set of blocks B is known statically in advance, we explicitly include all the Safe conditions. These predicate definitions enable the following operator schemas definitions:

 $MOVE(Q_1, Q_2)$:

 $\begin{aligned} & \textbf{stat} = \{ IsConf(Q_1), IsConf(Q_2) \} \\ & \textbf{pre} = \{ AtConf(Q_1) \} \\ & \textbf{eff} = \{ AtConf(Q_2), \neg AtConf(Q_1) \} \end{aligned}$

 $\operatorname{Pick}(B, P, Q)$:

 $\begin{aligned} & \textbf{stat} = \{ IsBlock(B), IsPose(P), IsConf(Q), IsKin(P, Q) \} \\ & \textbf{pre} = \{ AtPose(B, P), HandEmpty(), AtConfig(Q) \} \\ & \textbf{eff} = \{ Holding(B), \neg AtPose(B, P), \neg HandEmpty() \} \end{aligned}$

PLACE(B, P, Q):

 $\begin{aligned} & \mathsf{stat} = \{ IsBlock(B), IsPose(P), IsConf(Q), IsKin(P, Q) \} \\ & \mathsf{pre} = \{ Holding(B), AtConfig(Q) \} \cup \{ Safe(b' \in \mathcal{B}, B, P) \} \\ & \mathsf{eff} = \{ AtPose(B, P), HandEmpty(), \neg Holding(B) \} \end{aligned}$

We introduce the following axioms, in order to provide a compact definition of the Safe predicate. We need two slightly different definitions to handle the cases where the block B_1 is placed at a pose, and where it is in the robot's hand.

 $\begin{aligned} & \mathsf{SAFEAXIOM}(B_1, P_1, B_2, P_2) \text{:} \\ & \mathsf{stat} = \{ IsBlock(B_1), IsPose(P_1), IsBlock(B_2), \\ & IsPose(P_2), IsCollisionFree(B_1, P_1, B_2, P_2) \} \\ & \mathsf{pre} = \{ AtPose(B_1, P_1) \} \\ & \mathsf{eff} = \{ Safe(B_1, B_2, P_2) \} \end{aligned}$

 $\begin{aligned} & \mathsf{SAFEAXIOMH}(B_1, B_2, P_2):\\ & \mathsf{stat} = \{ IsBlock(B_1), IsBlock(B_2), IsPose(P_2) \}\\ & \mathsf{pre} = \{ Holding(B_1) \}\\ & \mathsf{eff} = \{ Safe(B_1, B_2, P_2) \} \end{aligned}$

Discrete stream specification Next, we provide stream definitions. The simplest stream is an unconditional generator of poses, which are represented as objects POSE(i) and satisfy the static predicate *IsPose*.

Pose-U(P | ()):
gen = lambda() :
$$\langle (POSE(i)) \text{ for } i = 0, 1, 2... \rangle$$

inp = \emptyset
out = { $IsPose(P)$ }

The conditional stream CFREE-T is a test, calling the underlying function $COLLIDE(B_1, P_1, B_2, P_2)$; the stream is empty if block B_1 at pose P_1 collides with block B_2 at pose P_2 , and contains the single element () if it does not collide. It is used to certify that the tuple (B_1, P_1, B_2, P_2) statically satisfies the *IsCollisionFree* predicate.

$$\begin{aligned} & \mathsf{CFREE-T}(() \mid B_1, P_1, B_2, P_2):\\ & \mathbf{gen} = \mathsf{lambda}(B_1, P_1, B_2, P_2):\\ & \langle () \text{ if not } \mathsf{COLLIDE}(B_1, P_1, B_2, P_2) \rangle\\ & \mathbf{inp} = \{ IsBlock(B_1), IsPose(P_1), IsBlock(B_2), IsPose(P_2) \}\\ & \mathbf{out} = \{ IsCollisionFree(B_1, P_1, B_2, P_2) \} \end{aligned}$$

When we have a static relation on more than one variable, such as *IsKin*, we have to make modeling choices when defining streams that certify it.

We will consider three formulations of streams that certify *IsKin* and compare them in terms of their effectiveness in a simple countable pick-and-place problem requiring the robot gripper to pick block A at a distant initial pose $p_0 >> 1$, shown in Figure 1.

KIN-U specifies an unconditional stream on block poses and robot configurations; it has no difficulty certifying the *IsKin* relation between the two output variables, but it has no good way of producing configurations that are appropriate for poses that are mentioned in the initial state or goal.

 $KIN-U(P, Q \mid ()):$ $gen = lambda() : \langle (POSE(i), CONF(i)) \text{ for } i = 1, 2, ... \rangle$ $inp = \emptyset$ $out = \{IsPose(P), IsConf(Q), IsKin(P, Q)\}$

KIN-T specifies a test stream that can be used, together with the POSE-U stream and an analogous stream for generic configurations to produce certified kinematic pairs P, Q. This is an encoding of a "generate-and-test" strategy, which may be highly inefficient, relying on luck that the pose generator and the configuration generator will independently produce values that have the appropriate relationship.

 $KIN-T(() \mid P,Q):$

 $gen = lambda(P, Q) : \langle () \text{ if } Q = INVERSE-KIN(P) \rangle$ inp = {IsPose(P), IsConf(Q)} out = {IsKin(P, Q)}

Finally, KIN-C specifies a conditional stream, which takes a pose P as input and generates a stream of configurations (in this very simple case, containing a single element) certified to satisfy the *IsKin* relation. It relies on an underlying function INVERSE-KIN(p) to produce an appropriate robot configuration given a block pose.

 $KIN-C(Q \mid P):$ $gen = lambda(P) : \langle (INVERSE-KIN(P)) \rangle$ $inp = \{IsPose(P)\}$ $out = \{IsConf(Q), IsIK(P,Q)\}$

In our example domain, both KIN-U and KIN-T require the enumeration of poses and configurations (p_i, q_i) from $i = 0, 1, ..., p_0$ before certifying $IsIK(p_*, q_*)$, allowing STRIPS to make a plan include the operator PICK (A, p_*, q_*) . Moreover, KIN-T will test all pairs of configurations and poses. In contrast, KIN-C can produce q directly from p_0 without enumerating any other poses or configurations. The conditional formulation is advantageous because it produces a paired inverse kinematics configuration quickly and without substantially expanding the size of the problem.

Figure 2 validates this intuition though an experiment comparing these stream specifications. The initial pose of the object p_0 is chosen from 1, 100, 1000. All trials use the incremental algorithm with K = 1. The table shows the runtime (t), number of search iterations (i), and number of generator calls (c). As predicted, the KIN-U and KIN-T streams require many more calls than KIN-C as p_0 increases and lead to substantially longer runtimes for a very simple problem.

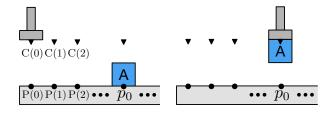


Figure 1: The initial state and goal state in an infinite, discrete pick-and-place problem requiring picking block A.

Continuous domains

The STRIPStream approach can be applied directly in continuous domains. In this case, the streams will have to generate samples from sets of continuous dimensions, and the way that samples are generated may have a significant impact on the efficiency and completeness of the approach with respect to the domain problem. (Note that the STRIPStream planing algorithms are complete with respect to the streams of enumerated values they are given, but if these value streams are not, in some sense, complete with respect to the underlying problem domain, then the resulting combined system may not be complete with respect to the original problem.) Samplers that produce a *dense* sequence (LaValle 2006) are good candidates for stream generation.

Continuous stream specification With some minor modifications, we can extend our discrete pick-and-place domain to a bounded interval [0, L] of the real line. Poses and configurations are now continuous objects $p, q \in [0, L]$ from an uncountably infinite domain. The stream POSE-U now has a generator that samples [0, L] uniformly at random.

While in the discrete case the choice of streams just affected the size of the problem, in the continuous case, the

| p_0 | KIN-U | | | | Kin- | KIN-C | | | |
|-------|-------|-----|-----|----|------|-------|----|---|---|
| | t | i | с | t | i | c | t | i | с |
| 1 | .1 | 3 | 2 | .2 | 6 | 9 | .1 | 3 | 2 |
| 100 | 29 | 102 | 101 | 71 | 303 | 10360 | .1 | 3 | 2 |
| 1000 | - | 180 | 179 | - | 381 | 16383 | .1 | 3 | 2 |

Figure 2: Countable pick-and-place KIN stream representation experiment with a timeout of 120 seconds.

| δ | KIN-U | | | | KIN-C | | | | |
|------|-------|-----|-----|-----|-------|-------|----|---|---|
| | t | i | с | t | i | с | t | i | с |
| 1.5 | - | 191 | 190 | 3.1 | 75 | 745 | .1 | 2 | 1 |
| 1.01 | - | 181 | 180 | - | 297 | 18768 | .1 | 2 | 1 |

Figure 3: Continuous pick-and-place KIN stream representation experiment with a timeout of 120 seconds.

choice of streams can affect the feasibility of the problem. In the continuous simple pick-and-place domain, suppose that the blocks have width 1 and the gripper has width $\delta > 1$. A kinematics pair (p,q) is valid if and only if the gripper is entirely over the block, i.e., $p + 1/2 \le q + \delta/2$ and $p - 1/2 \ge q - \delta/2$. Consider the case where KIN-U and KIN-C are implemented using random samplers. KIN-U will almost certainly generate a sequence of infeasible STRIPS problems, because the probability that the point p_0 is produced from its generator is zero. For $\delta > 1$, the configuration stream has nonzero probability of generating a q that would constitute a valid kinematics pair with p as certified by KIN-T. But this probability can be made arbitrary small as $\delta \rightarrow 1$. Only the KIN-C strategy is robust to the choice of δ . Figure 3 shows the results of an experiment analogous to the one in figure 2, but which varies $\delta \in \{1.5, 1.01\}$ instead of varying p_0 . KIN-U was unable to solve either problem and KIN-T could not find a solution in under two minutes for $\delta = 1.01$. But once again, the conditional formulation using KIN-C performs equivalently for different values of δ .

Focused Algorithm Example The previous examples investigated the effect of different representational choices on the tractability and even feasibility of the resulting STRIPStream problem.

The example in figure 4 illustrates the behavior of the focused algorithm on continuous a pick-and-place problem with the goal condition that block A is at pose p_* . Because block A, when at p_* , collides with block B at its initial pose p'_0 , solving this problem requires moving block B out of the way to place block A. Suppose we use KIN-C to model the problem. We will omit MOVE actions for the sake of clarity, and use capital letters to denote abstract objects.

On the first iteration, the focused algorithm will produce the following plan (possibly ordered slightly differently):

$$\pi_{1} = (\text{Kin-C}(Q_{1} \mid p_{0}), \text{Pick}(A, p_{0}, Q_{1}), \text{Kin-C}(Q_{2} \mid p_{*}), \\ \text{CFree-T}(() \mid B, p'_{0}, A, p_{*}), \text{Place}(A, p_{*}, Q_{2}))$$

The generation of values proceeds as follows. KIN-C $(Q_1 | p_0)$ will produce $Q_1 \leftarrow q_1$.

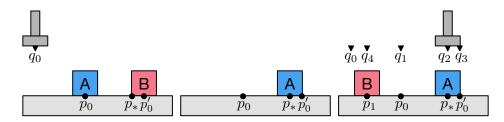


Figure 4: Initial state for countable pick-and-place problem requiring picking and placing block A, with a single obstacle.

KIN-C($Q_2 | p_*$) will produce $Q_2 \leftarrow q_2$. However, CFREE-T(() | B, p'_0, A, p_0) will produce the empty stream because p'_0 collides with p_* . Thus, the plan π_1 definitively cannot be completed. The algorithm adds q_1 and q_2 to the current PDDL problem and records the failure of CFREE-T(() | B, p'_0, A, p_0). On the next iteration, the focused algorithm will produce the following plan.

$$\pi_{2} = (\text{Kin-C}(Q_{1} \mid p'_{0}), \text{Pick}(B, p'_{0}, Q_{1}), \text{Pose-U}(P_{1} \mid ()), \\ \text{Kin-C}(Q_{2} \mid P_{1}), \text{CFree-T}(() \mid A, p_{0}, B, P_{1}), \text{Place}(B, P_{1}, Q_{2}), \\ \text{Pick}(A, p_{0}, q_{1}), \text{CFree-T}(() \mid B, P_{1}, A, p_{*}), \text{Place}(A, p_{*}, q_{2}))$$

The generation of values proceeds as follows. KIN-C($Q_1 \mid p'_0$) will produce $Q_1 \leftarrow q_3$. POSE-U($P_1 \mid ()$) will produce $P_1 \leftarrow p_1$. KIN-C $(Q_2 \mid p_1)$ will produce $Q_2 \leftarrow q_4$. Let's assume that $P_1 \leftarrow p_1$ is randomly sampled and turns out to not be in collision with p_* . If p_1 turned out to be in collision with p_* , the next iteration would first fail once, then repeat this process on the next iteration to generate a new P_1 . So, CFREE-T(() | A, p_1, B, p_0) will produce the stream $\langle () \rangle$ indicating that p_1 and p_0 are not in collision. Thus, all of the properties have been successfully satisfied, so the following plan is a solution. It is critical to note that, for example, had there been several other pose constants appearing in the initial state, focused would never have found inverse kinematic solutions for them: because the planner guides the sampling, only stream elements that play a direct role in a plausible plan are generated.

$$\pi_* = (\operatorname{PICK}(B, p'_0, q_3), \operatorname{PLACE}(B, p_1, q_4), \operatorname{PICK}(A, p_0, q_1), \\\operatorname{PLACE}(A, p_*, q_2))$$

Rocket Domain STRIPStream can be used to model a general class of systems that involve continuous variables and nonlinear predicates. Here we consider a 1D rocket that must deliver a satellite into orbit. We assume simplified nonlinear, continuous dynamics in which the rocket can generate a sequence of commands, each of which consists of the application of of a continuous bounded force f for a duration of time t. The mass of the rocket is constant and negligibly affected by the satellite. The rocket must deploy the satellite at a specified altitude h_* and at zero velocity, and then must land safely, again at zero velocity. Because the rocket must precisely reach a state with position $x = h_*$ and velocity of

v = 0, we must essentially solve a two-point boundary value problem to find controls F, Δt from another state x_1, v_1 . A solution may not exist if the required force or time is outside their limits or the trajectory causes the rocket to crash. Our simple planner can solve an example instance in less than a second, requiring three bursts to reach orbit.

The most interesting part of the formalization are the stream schemas:

- FORWARDBURST- $C(X_2, V_2, | X_1, V_1, F, T)$: given a previous state (X_1, V_1) and control (F, T), generate the resulting state (X_2, V_2) .
- BVBURST-C(F,T | X₁, V₁, X₂, V₂): Given two states (X₁, V₁) and (X₂, V₂), generate a control (F,T) that will move between them.

Given these streams and four straightforward operator schemas, we obtain the following plan:

```
takeoff
burst: x((0, 0)), a(20.0), t(1.0), x((10.7, 10.2))
burst: x((10.7, 10.2)), a(20.0), t(1.0), x((31.6,20.4))
burst: x((31.6, 20.4)), a(-1.509), t(1.804), x((50, 0))
deploy: x((50, 0)), p(50), satellite1
burst: x((50, 0)), a(-10.0), t(1.0), x((30.7, -19.8))
burst: x((30.7, -19.8)), a(16.185), t(3.101), x((0,0))
land
```

Realistic robot domain

Finally, we extend our continuous pick-and-place to the high-dimensional setting of a robot operating in householdlike environments. Poses of physical blocks are 6dimensional and robot configurations are 11-dimensional. We introduce two new object types: grasps and trajectories. Each block has a set of 6D relative grasp transforms at which it can be grasped by the robot. Trajectories are finite sequences of configuration waypoints which must be included in collision checking. The extended PICK action, CFREE-T test and KIN-C stream templates are:

 $\begin{aligned} & \operatorname{PICK}(B, P, G, Q, T): \\ & \operatorname{stat} = \{ IsBlock(B), ..., IsTraj(T), IsKin(P, G, Q, T) \} \\ & \operatorname{pre} = \{ AtPose(B, P), HandEmpty(), AtConfig(Q) \} \cup \\ & \{ Safe(b', B, G, T) \mid b' \in \mathcal{B} \} \\ & \operatorname{eff} = \{ Holding(B, G), \neg AtPose(B, P), \neg HandEmpty() \} \end{aligned}$

 $\begin{array}{l} \mathsf{CFREE-T}(() \mid B_1, P_1, B_2, G, T) \colon \\ \mathbf{gen} = \mathbf{lambda}(B_1, P_1, B_2, G, T) \colon \\ & \langle () \text{ if not } \mathsf{COLLIDE}(B_1, P_1, B_2, G, T) \rangle \\ & \mathbf{inp} = \{ IsBlock(B_1), ..., IsTraj(T) \} \\ & \mathbf{out} = \{ IsCollisionFree(B_1, P_1, B_2, G, T) \} \end{array}$

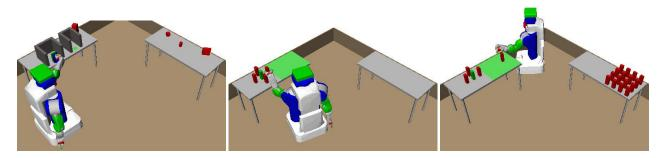


Figure 5: From left to right: problem 1, problem 2-0, and problem 2-16.

| Π | incremental, $K = 1$ | | | | incremental, $K = 100$ | | | | focused | | | |
|------|----------------------|----|----|------|------------------------|-----|---|-------|---------|----|---|-----|
| | % | t | i | с | % | t | i | с | % | t | i | c |
| 1 | 88 | 2 | 23 | 268 | 68 | 5 | 2 | 751 | 84 | 11 | 6 | 129 |
| 2-0 | 100 | 23 | 85 | 1757 | 100 | 9 | 3 | 2270 | 100 | 2 | 3 | 180 |
| 2-8 | 0 | - | - | - | 100 | 55 | 5 | 17217 | 100 | 7 | 3 | 352 |
| 2-16 | 0 | - | - | - | 100 | 112 | 6 | 36580 | 100 | 19 | 3 | 506 |

Figure 6: High-dimensional task and motion planning experiment results.

```
KIN-C(Q, T \mid P, G):
```

```
gen = lambda(P) : \langle (Q,T) | Q \sim INVERSE-KIN(PG^{-1}), 
T \sim MOTIONS(q_{rest}, Q) \rangleinp = \{IsPose(P), IsGrasp(G)\}out = \{IsKin(P, G, Q, T), IsConf(Q), IsTraj(T)\}
```

PICK adds grasp G and trajectory T as parameters and includes Safe(b', B, G, T) preconditions to verify that T while holding B at grasp G is safe with respect to each other block b'. Safe(b', B, G, T) is updated using SAFEAXIOM which has a $IsCollisionFree(B_1, P_1, B_2, G, T)$ static precondition. Here, a collision check for block B_1 at pose P_1 is performed for each configuration in T. Instead of simple blocks, physical objects in this domain are general unions of convex polygons. Although checking collisions here is more complication than in 1D, it can be treated in the same way, as an external function.

The KIN streams must first produce a grasp configuration Q that reaches manipulator transform PQ^{-1} using INVERSE-KIN. Additionally, they include a motion planner MOTIONS to generate legal trajectory values T from a constant rest configuration q_{rest} to the grasping configuration Q that do not collide with the fixed environment. In this domain, the procedures for collision checking and finding kinematic solutions are significantly more involved and computationally expensive than in the previous domains, but their underlying function is the same.

Experiments We applied the incremental and focused algorithms on four challenging pick-and-place problems to demonstrate that a general-purpose representation and algorithms can be used to achieve good performance in difficult problems. For both algorithms, test streams are always evaluated as soon as they are instantiated. We experimented on two domains shown in figure 5, which are similar to problems introduced by (Garrett *et al.* 2015). The first domain, in which problem 1 is defined, has goal conditions that the

green object be in the right bin and the blue object remain at its initial pose. This requires the robot to not only move and replace the blue block but also to place the green object in order to find a new grasp to insert it into the bin. The second domain, in which problems 2-0, 2-8, and 2-16 are defined, requires moving an object out of the way and placing the green object in the green region. For problem 2-n where $n \in \{0, 8, 16\}$ there are n other blocks on a separate table that serve as distractors.

The results compare the incremental algorithm where K = 1 and K = 100 with the focused algorithm. Table 6 shows the results of 25 trials, each with a timeout of 120 seconds. The success percentage (%), runtime (t), search iterations (i), and number of stream calls (c) are displayed. The incremental algorithms result in significantly more stream calls than the focused algorithm. In this domain, these calls can significantly increase the total runtime because each inverse kinematic and collision primitive itself is expensive. Additionally, the incremental algorithms are significantly affected by the increased number of distractors, making them unsuitable for complex real-world environments. The focused algorithm, however, is able to selectively choose which streams to call resulting in significantly better performance in these environments.

Conclusion The STRIPStream problem specification formalism can be used to describe a large class of planning problems in infinite domains and provides a clear and clean interface to problem-specific sampling methods in continuous domains. The incremental and, in particular, focused planning algorithms take advantage of the specification to provide efficient solutions to difficult problems.

References

- [Bajada *et al.* 2015] Josef Bajada, Maria Fox, and Derek Long. Temporal planning with semantic attachment of non-linear monotonic continuous behaviours. In *IJCAI*, 2015.
- [Bohlin and Kavraki 2000] Robert Bohlin and Lydia E Kavraki. Path planning using lazy PRM. In *IEEE International Conference on Robotics and Automation (ICRA)*, volume 1, pages 521–528. IEEE, 2000.
- [Bryce *et al.* 2015] Daniel Bryce, Sicun Gao, David J Musliner, and Robert P Goldman. SMT-based nonlinear PDDL+ planning. In *AAAI*, 2015.
- [Coles *et al.* 2013] Amanda Coles, Andrew Coles, Maria Fox, and Derek Long. A hybrid LP-RPG heuristic for modelling numeric resource flows in planning. *Journal of Artificial Intelligence Research (JAIR)*, 46(1):343–412, 2013.
- [Dellin and Srinivasa 2016] Christopher M Dellin and Siddhartha S Srinivasa. A unifying formalism for shortest path problems with expensive edge evaluations via lazy best-first search over paths with edge selectors. *International Conference on Automated Planning and Scheduling (ICAPS)*, 2016.
- [Dornhege *et al.* 2009] Christian Dornhege, Patrick Eyerich, Thomas Keller, Sebastian Trüg, Michael Brenner, and Bernhard Nebel. Semantic attachments for domain-independent planning systems. In *International Conference on Automated Planning and Scheduling (ICAPS)*, pages 114–121. AAAI Press, 2009.
- [Erdem *et al.* 2011] Esra Erdem, Kadir Haspalamutgil, Can Palaz, Volkan Patoglu, and Tansel Uras. Combining highlevel causal reasoning with low-level geometric reasoning and motion planning for robotic manipulation. In *IEEE International Conference on Robotics and Automation* (*ICRA*), 2011.
- [Garrett *et al.* 2015] Caelan Reed Garrett, Tomás Lozano-Pérez, and Leslie Pack Kaelbling. Backward-forward search for manipulation planning. In *IEEE/RSJ International Conference on Intelligent Robots and Systems (IROS)*, 2015.
- [Garrett *et al.* 2016] Caelan Reed Garrett, Tomas Lozano-Perez, and Leslie Pack Kaelbling. FFRob: Leveraging symbolic planning for efficient task and motion planning. *arXiv preprint arXiv:1608.01335*, 2016.
- [Gebser *et al.* 2008] Martin Gebser, Roland Kaminski, Benjamin Kaufmann, Max Ostrowski, Torsten Schaub, and Sven Thiele. Engineering an incremental ASP solver. In *ICLP*, 2008.
- [Helmert 2006] Malte Helmert. The fast downward planning system. *Journal of Artificial Intelligence Research (JAIR)*, 26:191–246, 2006.
- [Hoffmann and Nebel 2001] Jörg Hoffmann and Bernhard Nebel. The FF planning system: Fast plan generation through heuristic search. *Journal Artificial Intelligence Research (JAIR)*, 14:253–302, 2001.
- [Hoffmann and others 2003] Jörg Hoffmann et al. The Metric-FF planning system: Translating "ignoring delete lists" to numeric state variables. *J. Artif. Intell. Res.(JAIR)*, 20:291–341, 2003.

[Kaelbling and Lozano-Pérez 2011] Leslie Pack Kaelbling and Tomás Lozano-Pérez. Hierarchical planning in the now. In *IEEE International Conference on Robotics and Automation (ICRA)*, 2011.

[LaValle 2006] Steven M. LaValle. *Planning Algorithms*. Cambridge University Press, 2006.

[Srivastava *et al.* 2014] Siddharth Srivastava, Eugene Fang, Lorenzo Riano, Rohan Chitnis, Stuart Russell, and Pieter Abbeel. Combined task and motion planning through an extensible planner-independent interface layer. In *IEEE International Conference on Robotics and Automation (ICRA)*, 2014.

Proofs of Theorems

Theorem 6. The existence of a correct plan for a STRIPStream problem Π is undecidable.

Proof. We use a reduction from the halting problem. Given a Turning machine TM, we construct a STRIPStream problem Π_{TM} with a single operator HALT(X) with **stat** = $\{IsReachable(X)\}$, **pre** = \emptyset , and **eff** = $\{Reached(X)\}$ where IsReachable and Reached are a static and fluent predicate defined on TM's states. There is a single unconditional stream REACHABLE-U(X | ()) which enumerates the states of TM by simulating one step of TM upon each call. Let $s_0 = \emptyset$ and $s_* = \{Reached(a)\}$ where a is the accept state for TM. Π_{TM} has a solution if and only if TM halts. Thus, STRIPStream is undecidable.

Theorem 7. The existence of a correct plan for a STRIPStream problem Π is semi-decidable.

Proof. From the recursive enumeration of \mathcal{O}_{Π} we can obtain a recursive enumeration of finite planning problems (planning problem *i* is grounded using all objects enumerated up through element *i*). Plan existence in a finite universe is decidable. If a finite plan exists, it will exist for a finite planning problem. Thus, applying a finite decision procedure to the sequence of finite planning problems will eventually reach a planning problem for which a plan exists and find it, or run forever.

Theorem 8. The incremental algorithm is complete.

Proof. For a STRIPStream problem Π , the incremental algorithm constructs \mathcal{O} and \mathcal{S} in the same way as the enumeration procedure for \mathcal{O}_{Π} and \mathcal{S}_{Π} except that it calls NEXT in batches of K. Thus, for any finite subsets of \mathcal{O}_{Π} and \mathcal{S}_{Π} , after a finite number of iterations \mathcal{O} and \mathcal{S} will contain those subsets. S-PLAN is complete and therefore runs in finite time. On the first iteration where \mathcal{O} and \mathcal{S} contain the set of objects and static predicates used on some solution π_* , S-PLAN will produce a solution if not π_* .

Define a *non-redundant* plan to be any correct plan that does not admit a correct strict subplan. Define a focused planner episode be the set of planner iterations between when $\mathcal{O}_t = \mathcal{S}_t = \beta_t = \emptyset$ was last reset and is next reset.

Theorem 9. The focused algorithm is complete.

Proof. Consider any non-redundant solution π_* to a STRIPStream problem II. Let $\mathcal{O}_* \subseteq \mathcal{O}_{\Pi}$ and $\mathcal{S}_* \subseteq \mathcal{S}_{\Pi}$ be the set of objects and initial atoms used along π_* . There exists a finite partial ordered set of stream instance calls Σ_* which produces \mathcal{O}_* and \mathcal{S}_* . We will assume Σ_* is a minimal set which satisfies this contract.

At the start of an episode, when $\beta_t = \emptyset$, there exists a plan $\overline{\pi}_*$ for the intermediate STRIPS problem composed of π_* where any object $o \in (\mathcal{O}_* \setminus \mathcal{O})$ is replaced with some abstract object γ . Additionally, $\overline{\pi}_*$ contains a set of stream actions in Σ_* that produce each o as well as certify any static atoms within \mathcal{S}_* that involve it. Note that the same γ can be used for different o, so the planner is complete for any $\theta \ge 1$

as long as S-PLAN allows objects to be repeated in operator parameters.

Because \mathcal{O}_t and \mathcal{S}_t are withheld, there are a finite number of non-redundant plans that can be returned by S-PLAN during each episode. We will show that at least one stream instance call $\sigma_*(\bar{Y} \mid \bar{o}_x) \in \Sigma_*$ along $\bar{\pi}_*$ will be performed during each episode. On each iteration, STRIPS will identify a plan π . If π does not involve any abstract objects, it is a solution. Otherwise, ADD-OBJECTS will call each stream $\sigma(\bar{Y} \mid \bar{o}_x)$ associated with π and add $Blocked_{\sigma}(\bar{o}_x)$ to β_t , preventing π from being re-identified within this episode. Note that σ_* may called while processing π in the event where π overlaps with $\bar{\pi}_*$ because $\sigma(\bar{Y} \mid \bar{o}_x) \in \Sigma_*$. Otherwise, this process is repeated on the next iteration and either eventually a plan will overlap with $\bar{\pi}_*$ or $\bar{\pi}_*$ itself will be the only remaining non-redundant plan in which case S-PLAN must produce a π containing it.

Inductively applying this for all of Σ_* , focused will call each stream instance in Σ_* after at most $|\Sigma_*|$ episodes. At which point, π_* will exist and S-PLAN will be guaranteed to return some solution, if not π_* , on the next iteration.