# Wide low and VLM binary systems using VO tools

M. C. Gálvez-Ortiz,<sup>1,2\*</sup> E. Solano,<sup>3,4</sup> N. Lodieu, <sup>5,6</sup> and M. Aberasturi<sup>7</sup>

<sup>1</sup> Centro de Astrobiología (CSIC-INTA), Ctra. Ajalvir km 4, E-28850 Torrejón de Ardoz, Madrid, Spain.

<sup>2</sup> Centre for Astrophysics Research, Science and Technology Research Institute, University of Hertfordshire, Hatfield AL10 9AB, UK.

<sup>3</sup> Centro de Astrobiología (INTA-CSIC), Departamento de Astrofísica, P.O. Box 78, E-28691 Villanueva de la Cañada, Madrid, Spain.

<sup>4</sup> Spanish Virtual Observatory.

<sup>5</sup> Instituto de Astrofísica de Canarias (IAC), Calle Vía Láctea s/n, E-38200 La Laguna, Tenerife, Spain.

<sup>6</sup> Departamento de Astrofísica, Universidad de La Laguna (ULL), E-38205 La Laguna, Tenerife, Spain IAC.

<sup>7</sup> ESA-ESAC, SOC. P.O. Box 78, E-28691 Villanueva de la Cañada, Madrid, Spain.

Accepted 1988 December 15. Received 1988 December 14; in original form 1988 October 11

## ABSTRACT

The frequency of multiple systems and their properties are key constraints of stellar formation and evolution. Formation mechanisms of very low-mass (VLM) objects are still under considerable debate and an accurate assessment of their multiplicity and orbital properties are essential for constraining current theoretical models.

Taking advantage of the Virtual Observatory capabilities, we looked for comoving low and VLM binary (or multiple) systems using the Large Area Survey of the UKIDSS LAS DR10, SDSS DR9, and the 2MASS Catalogues. Other catalogues (WISE, GLIMPSE, SuperCosmos ...) were used to derive the physical parameters of the systems.

We report the identification of 36 low and VLM ( $\sim$ M0-L0 spectral types) candidates to binary/multiple system (separations between 200 and 92000 AU), whose physical association is confirmed through common proper motion, distance and low probability of chance alignment. This new system list notably increases the previous sampling in their mass-separation parameter space ( $\sim$ 100). We have also found 50 low-mass objects that we can classify as  $\sim$ L0-T2 according to their photometric information. Only one of these objects presents a common proper motion high-mass companion.

Although we could not constrain the age of the majority of the candidates, probably most of them are still bound except four that may be under disruption processes. We suggest that our sample could be divided in two populations: one tightly bound wide VLM systems that are expected to last more than 10 Gyr, and other formed by weak bound wide VLM systems that will dissipate within a few Gyrs.

**Key words:** Astronomical data bases: miscellaneous – Virtual Observatory tools – binaries: general – brown dwarfs

#### **1 INTRODUCTION**

Binary and multiple stars have long provided an empirical effective method of testing stellar formation and evolution theories.

Our understanding of formation and evolution processes in very low-mass stellar (VLM) and substellar objects is still not clear. Here we define VLM stars as fully convective stars with masses under 0.3  $M_{\odot}$  (which typically corresponds to spectral types M3-M4) and above the substellar limit (0.075  $M_{\odot}$ ; Martín 2000). Ultracool dwarfs (UCDs) refers to objects with spectral type of M7 or later corresponding to  $T_{eff} \leq 2500$  K, the spectra of which are dominated by molecular bands and dust (e.g. Knapp et al. 2004; Burgasser, Burrows & Kirkpatrick 2006).

Whether these cool objects form in a similar manner to higher mass stars or require additional or different processes is currently under debate (e.g., Burgasser et al. 2007; Luhman et al. 2007; Whitworth et al. 2007; Luhman 2012; Chabrier et al. 2014). Since multiplicity properties such as binary fraction, period and mass-ratio distribution or separation, provide important constraints on star formation and dynamical evolution (Burgasser et al. 2007; Goodwin & Whitworth 2007), it is of considerable interest to deter-

<sup>\*</sup> E-mail:mcz@cab.inta-csic.es

mine whether the properties of VLM binaries differ from those of more massive stars (see, for instance, Duquennoy & Mayor 1991 and Fischer & Marcy 1992).

Many works have estimated binary fraction and the mass-ratio distribution. Burgasser et al. (2007) presented an extensive review on the multiplicity of VLM objects, reporting important differences between them and the more massive stars. In particular, VLM objects show a lower multiplicity ratio, 20-25% (Kraus & Hillenbrand 2012), compared to  $\approx 80\%$  for B stars (Kouwenhoven et al. 2005),  $\approx 65\%$  for G stars (Duquennoy & Mayor 1991) and  $\approx 40\%$  for M2-M5 dwarfs (Fischer & Marcy 1992), and the mass-ratio distribution strongly peaks at unity whereas it is more evenly distributed for more massive stars. Also, the separation between components is significantly smaller for VLM objects. Typical separation is  $\sim 4$  AU (e.g. Close et al. 2003; Burgasser et al. 2007; Kraus & Hillenbrand 2012), from statistical samples with separation over 3 AU due to the resolving power of imaging programmes. If works with samples with separation under 3 AU are included the total binary fractions for VLM stars and brown dwarfs (BDs) could range between 2-50% (Bardalez Gagliuffi et al. 2014). These differences can be due either to a continuous formation massdependent trend or to differences in the formation mechanism of the VLM objects.

Wide (> 100 AU) binary companions are relatively common for high-mass stars. Raghavan et al. (2010) found that ~25% of solar-type stars have a companion with separations wider than 100 AU and ~11% wider than 1000 AU. Tokovinin & Lépine (2012) estimates that at least 4.4% of the solar-type stars have a companion at more than 2000 AU. Nevertheless, different projects dedicated to find wide VLM binaries concluded that they are rare. Allen (2007), via statistical investigation utilizing a Bayesian algorithm, found that only 2.3% of VLM objects have a companion in the 40-1000 AU range. Burgasser et al. (2009) estimated a fraction of VLM wide multiples in the field of no more than 1%-2%. For a recent review on stellar multiplicity, see Duchêne & Kraus (2013).

Searches for VLM companions to M dwarfs at large separations (> 100 AU) remain incomplete. The discovery of VLM binaries with separations of thousands AU (e.g., Artigau et al. 2007, Caballero 2007a, b, Radigan et al. 2009) point to the existence of a population of such ultra-wide systems. Dhital et al. (2010), presented the Sloan Low-mass Wide Pairs of Kinematically Equivalent Stars (SLoWPoKES) catalogue with 1342 very-wide (projected separation over 500 AU) low-mass (at least one mid-K to mid-M dwarf component) common proper motion pairs identified from astrometry, photometry, and proper motions in the Sloan Digital Sky Survey (SDSS). They found that the wide binary frequency was at least of 1.1% in the spectral types of the catalogue with many pairs so weakly bound ( $\approx 10^{33}$ J for the weakest) that overcome the limits of previous empirical limits (Close et al. 2003; Burgasser et al. 2007). The catalogue also presents a bimodality in binary separation (as marked by previous works, e.g. Kouwenhoven et al. 2010), suggesting the presence of two populations, one "old" and tightly bound, with binding energies of formation to survive the age of the Galaxy and other "young" weakly bound systems, recently formed and that will not survive more than 1-2 Gyr. Janson et al. (2012) presented the results of an extensive high-resolution imaging survey of M-dwarf multiplicity, where they found a multiplicity fraction of  $27\pm3\%$  for M-dwarfs within the AstraLux detection range of 0.08"-6", semimajor axes in 3-227 AU range at a median distance of 30 pc. They concluded that their results indicate a common formation mechanism between stars and BDs. Also, Baron et al. (2015) reported the discovery of 14 VLM binary systems formed by mid-M to mid-L dwarf companions with separations of 250-7500 AU.

Despite the relevant contribution of the mentioned works in the field of VLM wide binaries, the number of known pairs formed by mid to late M (or cooler) dwarfs is still small.

A compilation from the articles previously reported gives  $\sim 100$  wide systems formed by M or later components and  $\sim 40$  with components with M5 or later spectral types. During the writing of this paper, Dhital et al. (2015) present the second part of SLoWPoKES, that contains a significant number of binaries at the late-M spectral types. They identified 944 sdM + sdM binary candidates and 141 in which both components are VLMs, although spectroscopic data are needed to confirm them.

Recently also higher order multiplicity has also been explored as key to constrain the star formation processes. Faherty et al. (2010) found that the frequency of tight resolved binaries in wide systems (> 100 AU) that contains an UCD (> M6) is at least twice (50%) the frequency for wide isolated field UCDs (10-20%). They obtained values of 3:5 and 1:4 ratios of triples and quadruples to binaries respectively, in comparison with 1:4 and 1:26 ratios from Reid & Hawley (2005) M dwarfs sample. Law et al. (2010) studying a sample of 36 extremely wide (600-6500 AU) M1-M5 dwarf binaries obtained a bias-corrected, high-order-multiple fraction of 45%, with a quadruple incidence inferior to 5%. The authors reported an increase in the high-order multiple fraction for the widest targets, reaching 21% for systems with separations up to 2000 AU and 77% for systems with separations over 4000 AU. Also, Allen et al. (2012) estimated a wide tertiary fraction of 19.5% from a multi-epoch search for wide (> 200 AU) low-mass tertiary companions of a volumelimited sample of 118 known spectroscopic binaries within 30 pc of the Sun.

These wide binaries, with large separations and low binding energies, have a strong impact on the proposed formation theories. In particular, it challenges the ejection model (Reipurth & Clarke 2001; Bate & Bonnell 2005) since such fragile systems are not expected to survive the ejection process from their birth environments. They also raise some concerns on the disc fragmentation scenario (Padoan & Nordlund 2002) as such wide systems would require the existence of discs of unreasonable mass and size. The photoevaporation mechanism (Whitworth & Zinnecker 2004), on the other hand, demands the presence of nearby massive young stars, and therefore cannot be a universal mechanism for VLM multiple formation (Burgasser et al. 2007). Also the massive stars would probably disrupt the wide VLM multiple system.

Kouwenhoven et al. (2010) and (2011) remarked that wide binary systems, with separations larger that 1000 AU, could not have been formed as primordial binaries in star clusters since their orbital separation would be comparable to the size of a typical embedded cluster. They proposed, based on N-body simulations, that these binary systems were formed during the star cluster dissolution process, since escaping stars would have very similar velocities, easing the formation of wide systems. Based on the relatively high percentage of binaries found (up to 30 %) they also predicted a high frequency of triple and quadruple systems.

The discovery of wide binaries in large regions of the sky typically requires managing huge volumes of data coming from different astronomical archives and services which, once discovered and gathered, need to be cross-matched and filtered following a number of photometric and kinematic criteria. The drawbacks associated with this type of analysis can be overcome if the work is done in the framework of the Virtual Observatory (VO<sup>1</sup>), an international initiative whose main goal is to guarantee an easy access and analysis to the astronomical data distributed worldwide.

Making use of VO tools, we searched for wide binaries exploring the limits in distance and binding energy. We have discovered new 36 low-mass and VLM multiple systems, with averaged projected separation between  $\sim 200$ and  $\sim 92000$  AU, using the Two Micron All Sky Survey (2MASS) Point Source Catalogue (PSC; Skrutskie et al. 2006), the Sloan Digital Sky Survey (SDSS) Data Release 9 (DR9) Photoprimary Catalogue (Adelman-McCarthy et al. 2009), the Large Area Survey of the United Kingdom Infrared Telescope Infrared Deep Sky Survey Data Release 10 (UKIDSS LAS DR10; Lawrence et al. 2007), the Wide-field Infrared Survey Explorer (WISE; Wright et al. 2010), and The Galactic Legacy Infrared Mid-Plane Survey Extraordinaire ( $GLIMPSE^2$ ) data bases. Also, we have found 50 low-mass objects with  $\sim$ L0-T2 photometric spectral types. Only one of these objects presents a common proper motion high-mass companion, inside our research limits. The methodology is outlined in Section 2, while Section 3 describes the proper motions. Sections 4 and 5 present the analysis of general properties of the new systems and of the L dwarfs respectively. Section 6 presents the search of highmass companions. Section 7 presents the discussion of results and the summary and conclusions are given in Section 8.

## 2 SEARCH METHODOLOGY

We searched for common proper motion objects with colours consistent with spectral types later than M0, using STILTS<sup>3</sup> to build a workflow consisting of the following steps:

• Cross-matching: We performed a cross-match between the 2MASS and the SDSS DR9 Catalogues in the whole area of the sky covered by SDSS ( $\approx$ 14555 squares degrees). We used the command *tskymatch2* with the option *best*. This makes a crossmatch of two tables based on the proximity of sky positions. The best pairs were selected in a way which treats the two tables symmetrically. Any input row which appears in one result pair was disqualified from appearing in any other result pair, so each row from both input tables appears in at most one row in the result. We used a matching radius of 10 " to ensure that objects with high proper motion are not left out and, at the same time, keep the management of false alarms tractable. Considering the maximum possible time difference between 2MASS and SDSS observations (12 years, 1997-2009), a separation of 10 " implies that we are able to find all objects with proper motions less than 0.8 "/yr. Faherty et al. (2009), in their kinematic study of late-type dwarfs, concluded that only  $\approx 10\%$  of M dwarf have proper motions higher than 0.8 "/yr, which confirms the high level of completeness of our criterion. Only the pair 2MASS-SDSS with the minimum separation was considered. We also checked that this pair coincides with the closest SDSS-2MASS pair. Finally, given the poorer 2MASS spatial resolution compared to SDSS, we required that each 2MASS source matched a unique SDSS source within 6 ".

Using similar criteria, we also required the presence of a UKIDSS LAS (DR10) counterpart at less than 20 " from the 2MASS source fulfilling a *ppErrbit* quality flag smaller than 256 and class star parameter *mergedClass*=-2, -1. In those sky regions not covered by UKIDSS, AllWISE<sup>4</sup> was used instead. To ensure a real displacement of the source between the 2MASS and UKIDSS (*WISE*) images we required a separation 2MASS-UKIDSS (2MASS-*WISE*) larger than 0.7 " (the 90 percentile in separation using all objects in the image is typically  $\approx 0.6$  ").

• Filtering: The sources obtained from the cross-match were filtered using the following criteria:

 Xfig=0, Afig=0, to avoid sources flagged in 2MASS as minor planets or contaminated from nearby extended sources.

 $- J \leq 17$ , to get rid of too faint objects which typically have associated large photometric uncertainties.

-  $\text{Qflg}(J) \neq$  "U", to discard sources with upper limits in the J band.

• Photometric cuts: we kept objects fulfilling the following colour criteria:

- Objects with M spectral type (West et al. 2011): ( $0.48 \leq (r-i) \leq 2.90$ ) ||( $0.27 \leq (i-z) \leq 1.89$ ) & r < 22.2 & i < 21.3 & z < 20.5

– Objects with L-T spectral types (Schmidt et al. 2010):

 $(z - J) \ge 2.0 \& z < 20.5 \& ((i - z) \ge 1.7 || i > 21.3) \& ((i - J) \ge 3.1 || i > 21.3)$ 

• Proper motion cuts: we required that the sign of the proper motion calculated using 2MASS-UKIDSS (2MASS-*WISE* in those regions not covered by UKIDSS) both in RA and DEC was the same of the proper motion derived using 2MASS-SDSS. This check in the two components allowed us to discard a significant number of false companions having a proper motion with a similar modulus but moving in different direction in the space.

We selected objects fulfilling the above criteria and differing < 30% in each component of the proper motion  $(\mu_{\alpha} * \cos_{\delta}, \mu_{\delta})$  (see Sect. 3) and < 20% in distance (see Sect. 4). Although the common proper motion criterion may look rather conservative compared to other criteria found in the literature (typically  $\Delta \mu/\mu < \sim 0.2$ : see, for instance, Dupuy

<sup>4</sup> http://cdsarc.u-strasbg.fr/viz-bin/Cat?II/328

<sup>&</sup>lt;sup>1</sup> http://www.ivoa.net

<sup>&</sup>lt;sup>2</sup> http://www.astro.wisc.edu/glimpse

<sup>&</sup>lt;sup>3</sup> http://www.star.bris.ac.uk/~mbt/stilts/

& Liu 2012), we note that the great majority of the common proper motion pairs given in Tables 1 and 2 fulfill this relation and even ~40% have  $\Delta \mu/\mu < 0.1$ . We also imposed a condition on separations, rejecting system with angular separation smaller than 1 " and larger than 100,000 AU. Finally, the remaining candidates were visually inspected to eliminate artifacts and spurious matches. The search of companions was performed in steps, where the sky was divided first in one square degree fields in which all the criteria were applied and with the final output of total candidates. We therefore have not kept the intermediate numbers, objects per field, although it will give a rough estimation that the search was performed around ~ 100,000 objects in all sky covered by SDSS.

This way we ended up with 39 candidate pairs and three objects candidates to form a triple system (Table 1) in the area common between 2MASS (PSC), SDSS (DR9) and UKIDSS LAS (DR10). The 40 systems are form by components with  $\sim$ M0-L0 photometric spectral types. Six of these candidates were previously identified in the Washington Double Star Catalog (WDS; Manson et al. 2001) and one in the recently released SLoWPoKES-II. All of them were removed from our list. In those regions not covered by UKIDSS we identified six candidates to binary/multiple systems in the area in common between the 2MASS, SDSS, and WISE. One remaining candidate was found as byproduct using 2MASS, WISE and GLIMPSE positions. These seven systems have components with ~M0.5-L0 photometric spectral types. One of them is candidate to a triple system (Table 2). From this list, four objects previously identified in the WDS catalogue were also removed. No candidate to binary/multiple system were found with spectral types later than L0. As part of our analysis we also identified 50 new L-T candidates according to our photometric cuts, with no low-mass proper motion companion inside the settled constraints (Table A1).

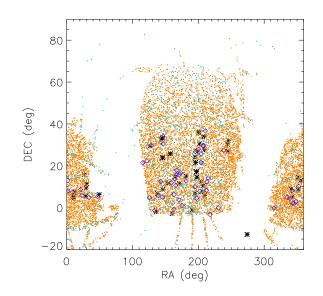
Finally, we ended up with 36 pair/multiple identified as potential common proper motion objects. Additional eleven pairs were previously reported in SLoWPoKES II (1) and in the WDS catalogue (10). We kept them in our list to improve their physical parameters. In particular, spectral types were calculated for seven of them for the first time. None of our 36 systems were found in Slowpokes I, Faherty et al. (2009; 2010), Caballero (2009), Radigan et al. (2009), Zhao et al. (2011), Luhman et al. (2012), Mužić et al. (2012), Deacon et al. (2014) or Baron et al. (2015).

Figure 1 displays the spatial distribution of our candidate list compared to SLoWPoKES.

#### 3 COMMON PAIRS

#### 3.1 Proper motions

Proper motions were calculated from the differences in position between the 2MASS, SDSS and UKIDSS epochs for a list of targets that we call group A and between the 2MASS, SDSS and WISE for a list that we call group B. Whenever possible, other catalogues (the first and the second Palomar Observatory Sky Survey (POSS-I and POSS-II), GLIMPSE, etc) were used to add new epochs and improve the calculated values. The proper motion of each component was calcu-



**Figure 1.** Spatial distribution of the binary (black asterisks) and L dwarf (dark blue diamonds) candidates compared to that of SLoWPoKES binaries (orange small crosses) and SLoWPoKES VLM binaries (light blue small crosses).

lated in the standard way by single least squares fit to all the available positions.

The positions for each system component in 2MASS, SDSS and UKIDSS/WISE catalogues are given in Tables 1 and 2. Final proper motions are given in last two columns of the Tables, in  $[\mu_{\alpha} * \cos_{\delta}, \mu_{\delta}]$  format for proper motion components in column 8 and total proper motion in column 9 with the error from the fit rounded to the nearest whole number in parenthesis, both in mas  $yr^{-1}$ . Figure 2 shows a comparison between our determination of proper motion and that of some literature sources. We see how good agreement is reached in all cases with 2MASS and UKIDSS measurements although some dispersion is found with the SuperCosmos Sky Survey (Hambly et al. 2001a, 2001b, 2001c) and Position and Proper Motion Extended-L catalogue (PPMXL; Roeser et al. 2010) measurements. The values we obtained for the SLoWPoKES II and WDS objects are in agreement with the correspondent catalogue results, except for 2MASS J13104398+1434338 / 2MASS J13104431+1434326 pair for which no proper motion is given in the WDS catalogue. The highest proper motions found in our list of objects is  $\approx 0.4$ "/yr.

As our nearest pair is at  $\sim 26$  pc (Table 4), we assume that the error produced by parallax in the proper motion measurements is negligible.

#### 3.2 Astrometric confirmation

To further assess the reliability of the proper motions of the binary systems, we measured the variation of the angular separation,  $\rho$ , and orientation or parallactic angle,  $\theta$ , defined as  $\theta = atan(\delta(RA)/\delta(DEC))$ , between the components of each pair. Five epochs (POSS-I, POSS-II, 2MASS, SDSS, UKIDSS) or a span of ~50 years were available for 31 pairs, four epochs (POSS-II, 2MASS, SDSS, UKIDSS) or about 20 years of time base-line for 6 pairs and three epochs (2MASS, S)

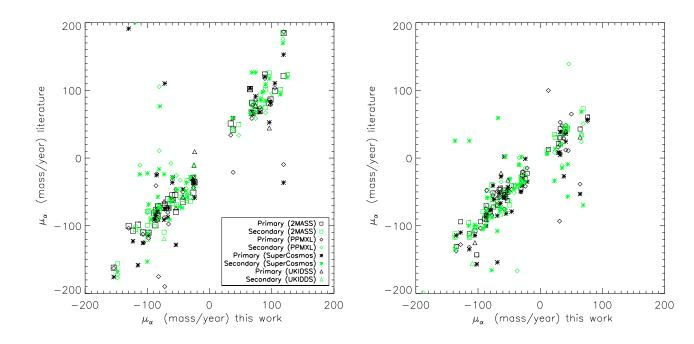


Figure 2. Comparison of proper motion measurements with literature sources. Primaries and secondaries are in black and green character, respectively.

SDSS, UKIDSS) or a coverage of ~10 years for 3 pairs. Note that the 36 systems are formed by 34 binaries and 2 triples, what gives a total of 40 pairs considering the components of the two triples in pairs. If the pairs are real common proper motion objects,  $\rho$  and  $\theta$  should remain constant within the errors. To check this, we compared the mean value of  $\rho$  and  $\theta$  with the values that these parameters should have if the second component of the system was a fixed, background star. We assumed common proper motion provided that the difference in  $\rho$  and  $\theta$  is higher than  $3\sigma$  for time baselines of 50 years,  $2\sigma$  for epochs separated 20 years and  $1\sigma$  for baselines of 10 years. All systems fulfilled these criteria.

#### 3.3 Chance alignments

The probability of random alignment is the probability that, for chance, in a search like ours, we find physically unrelated stars having the same proper motion and distance within our uncertainties. The probability is calculated by multiplying the probability of finding two stars with the same proper motion by the probability of finding two stars at the same distance.

We looked for PPMXL sources with the same proper motion within the assumed uncertainties (difference of less than 30% in both components) in a cone of 10' radius (slightly larger than the largest separation between components) centred in every candidate system. We found that the probability of a single star having a common proper motion occurring by chance is ~ 0.15%.

In a second step, we used the space density of M dwarfs ( $\approx 5.4 \times 10^{-2} \text{ pc}^{-3}$ , from Caballero et al. 2008 and reference therein), to estimate the likelihood of a close proximity in space by chance. Taking into account the distances and the separations of our system, we calculated a volume for each target. The probability of sharing by chance the same vol-

© 201 RAS, MNRAS 000, 1-22

ume of space, calculated as density\*volume or, equivalently, assuming Poisson statistics ( $P = 1 - e^{-\rho*V}$ ; e.g. McElwain & Burgasser 2006), ranges from  $10^{-1}$  to  $10^{-6}$ .

The combination of these two factors indicates that the probability of a single star having a chance alignment in space and motion at the level of our uncertainties ranges from  $10^{-3}$  to  $10^{-9}$ . To get the chance alignment probability for the sample we need to sum the individual probabilities  $(1.2 \times 10^{-3})$ , and then multiply by the number of objects searched for companions (100,000 aprox.) divided by the number of objects found (96). We obtain that there might be between 1 and 2 chance alignment in our sample of 47 systems. This indicates that the majority of our candidates form physical pairs. However, we note that the wider the binary, more likely to be chance alignments because the probability of chance alignment goes up with separation.

## 4 PROPERTIES OF THE NEW SYSTEMS

#### 4.1 Kinematics

True space velocities are better indicators of an object's kinematics than apparent angular motions. But we only have measurements of radial velocity for two candidates, 2MASS J13570535+3403459 and 2MASS J09332493+3232033, with values of 64.2 and -12.9 km<sup>-1</sup> respectively (errors between 5-10 km<sup>-1</sup>) from West et al. (2008). They calculated the Galactic space-velocity components (U, V, W) using photometric distance values of 179 and 180 pc (quite similar to the ones obtained here), obtaining (-32.5, -5.0, 54.0) and (8.4, 1.9, -5.4). The (U, V, W) coordinates of 2MASS J13570535+3403459 lay in the region of young disc population defined by Eggen (1984a,b, 1989), in the Ursa Major group area (500 Myr; King et al. 2003). For 2MASS

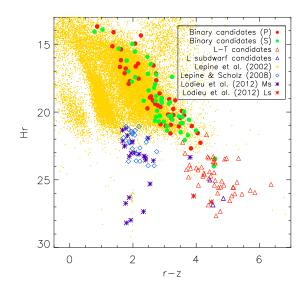


Figure 3. Reduced proper motion diagram. Small orange crosses represent all sources in Lépine et al. (2002) with counterpart in the SDSS DR7 data base (99% complete for stars with proper motions 0.5" yr<sup>-1</sup> <  $\mu$  <2.0"yr<sup>-1</sup> down to R=19), blue open diamonds are known late M subdwarfs from Lépine & Scholz (2008), purple and red asterisks are M and L subdwarfs from Lodieu et at. (2012) respectively. Filled dots are our candidates to binary/multiple systems, red for primaries and green for secondaries, red triangles are the L-T candidates and blue triangles represent three L subdwarfs candidates.

J09332493+3232033, (U, V) coordinates lay also in the young disc area, but W component is situated in the field. The W component is always affected by larger dispersion, so the target may still belong to the young disc area. West et al. (2008) calculated vertical distance from the Galactic plane of 146.2 and 188.0 pc that correspond to the thin disc (e.g. Pauli et al. 2006).

For the rest of the candidates, we just made the kinematic study using reduced proper motions. Since subdwarfs are old and tend to exhibit halo or thick disc kinematics (Gizis 1997), the reduced proper motion diagram represents a useful tool to separate dwarfs from subdwarfs and white dwarfs objects (Jones 1972, Evans 1992, Salim & Gould 2002, Lépine & Shara 2005; Burgasser et al. 2007, Lodieu et al. 2012). We have used the diagram of reduced proper motion in r magnitude versus (r - z) SDSS colour as in Lodieu et al. (2012). From this diagram, Figure 3, we can confirm that individual components of the systems are consistent with solar-type dwarfs of the disc population.

#### 4.2 Properties from photometry

## 4.2.1 Distances

Photometric distances were calculated using the colourabsolute magnitude relations given in Bochanski et al. (2010; Table 4) for M0-M9 dwarfs. We used the  $M_r - (r - z)$  relationship whenever possible and  $M_r - (r - i)$  or  $M_r - (i - z)$ otherwise. The associated uncertainties are  $\sigma M = 0.394$  mag, 0.403 and 0.481 mag (Bochanski et al. 2010; Table 4) which translate into errors of ~20% in distances. Since the pair 2MASS J18163409-1246310 and 2MASS J18163485-1246421 do not have an SDSS counterpart, we used the  $M_J$ -spectral type relation in Hawley et al. (2002) to estimate their distances. The error in distance associated with this calibration is not larger than 25%. The calculated values are given in column 7 of Tables 3 and 4.

## 4.2.2 Establishing these objects are dwarfs

We used Lépine & Gaidos (2011) photometric criterion to separate M dwarfs from giants and verify the dwarf nature obtained from kinematics:

$$M_V > 2.2(V - J) - 2.0\tag{1}$$

where V magnitude was calculated for our objects using the following transformation between the SDSS and Johnson photometric systems<sup>5</sup>.

$$V = g - 0.5784(g - r) - 0.0038 \tag{2}$$

All our M spectral type candidates fulfilled the dwarf condition. Since 2MASS J18163409-1246310 and 2MASS J18163485-1246421 do not have SDSS colours, we used the equations (9)-(13) of Lépine & Gaidos (2011) instead to confirm their dwarf nature.

## 4.2.3 Effective temperatures, surface gravities and masses.

Effective temperatures and surface gravities were computed using VOSA<sup>6</sup> (Bayo et al. 2008), assuming solar metallicity (as expected from dwarfs in the thin disc). VOSA is a VO tool designed to determine physical parameters from comparison of observed photometry gathering from different services (2MASS, SDSS, UKIDSS, WISE,...) with different collections of theoretical models. In particular, we used the BT-Settl models (Allard, Homeier & Freytag 2011, 2012) and the two methods of comparison with models that VOSA offers, namely, a  $\chi^2$  minimization, that returns the overall best-fitting model and a Bayes analysis giving information on the marginalized probability distribution of the individual parameters in the fit. In all cases, the  $T_{eff}$  obtained with the best  $\chi^2$  fit has a normalized probability larger than 0.8. This was the condition we imposed to consider the derived effective temperature reliable.

We limited the range of log g in the VOSA fitting to log g=4.5-6.5, to include the typical values for M dwarfs with ages of 0.1-10 Gyr (Jones et al. 1996) plus 0.5 dex of error. VOSA also provides mass estimations, using BT-Settl models (Allard et al. 2011, 2012). An average uncertainty of  $\approx 0.015 M_{\odot}$  was assumed.

We also calculated masses from the Mr, Mi and Mz absolute magnitudes given in Table 5 of Kraus & Hillenbrand (2007). They adopted effective temperatures from models of Luhman (1999) for spectral types >M0 and then combined these Teff values with the 500 Myr isochrones of Baraffe et al. (1998) to estimate stellar masses. Since 2MASS J18163409-1246310 and 2MASS J18163485-1246421 lack SDSS colours, we used the relation from J magnitude. Since theoretical

<sup>&</sup>lt;sup>5</sup> https://www.sdss3.org/dr8/algorithms/sdssUBVRITransform.php
<sup>6</sup> http://svo2.cab.inta-csic.es/theory/vosa/

models can underpredict masses (e.g., Hillenbrand & White 2004; López-Morales 2007), they increased the masses of M1 stars by 5%, M2 stars by 10%, and later type stars by 20%, getting mass values more consistent with the observations. See Kraus & Hillenbrand (2007) for further details. VOSA masses are in average 0.06  $M_{\odot}$  smaller than masses from Kraus & Hilenbrand (2007). In following calculations, we used the masses derived from Kraus & Hilenbrand (2007) calibration when VOSA values were not available.

The calculated  $T_{eff}$ , log g and masses are given in Tables 3 and 4. An example of VOSA fitting is plotted in Figure 4.

The masses calculated for five components in four of our systems are in the 0.06-0.07  $M_{\odot}$  range, what marks the substellar limit. BDs are substellar objects, that do not have enough mass for hydrogen burning, and burn deuterium instead. With masses under 0.06-0.07  $M_{\odot}$ , they can not achieve the temperature needed to destroy lithium (Rebolo et al. 1996; Chabrier & Baraffe 2000; Basri et al. 2000). Lithium is so preserved independently of the objects age unlike VLM stars. But young VLM stars that still have not deleted their lithium content may be mistaken with BDs. By knowing the age of the object and if they present lithium or not, a BD can be discriminated from a young VLM object. Therefore, without age or lithium information, we have to consider that some of the five candidates may be BDs.

## 4.2.4 Spectral types

To infer the spectral types, we used the relation between (r-z) colour index and spectral type given in Table 2 of West et al. (2011). Since 2MASS J18163409-1246310 and 2MASS J18163485-1246421 do not have SDSS colours, we used (J-Ks) relation instead, and calculate the distances from the spectral type derived (see Sect 4.2.1).

Two candidates have spectral classification from literature, 2MASS J13570535+3403459 and 2MASS J09332493+3232033, both classified as M6 by West et al. (2008) using the HAMMER stellar spectral-typing facility (Covey et al. 2007) on their SDSS spectra. These values are in agreement with our photometric spectral types (M7 and M6.5, respectively).

The spectral types from SLoWPoKES for 2MASS J01463861+1545371 / 2MASS J01463893+1545360 (M4+M4) and from WDS for 2MASS J13104398+1434338 / 2MASS J13104431+1434326 (M7+M8) and 2MASS J22492429+0517137 / 2MASS J22492577+0516592 (M4+M6) are in agreement with our classification. The spectral type in WDS for 2MASS J18163409-1246310 / 2MASS J18163485-1246421 is given as +K:, while we obtained M2+M4.5.

Spectral types are given in column 2 of Tables 3 and 4. They were used to identify the primary components of the systems, defined as those with the earliest spectral type.

#### 4.3 Properties from spectroscopy

To complement the photometric analysis of our candidates we got spectra for some candidates and searched for available spectroscopic information in public archives.

#### 4.3.1 Observations

For the pair 2MASS J18163409-1246310 and 2MASS J18163485-1246421, we got in service mode a LIRIS (Longslit Intermediate Resolution Infrared Spectrograph; Manchado et al. 1998) J band spectra, at the 4.2 m William Herschel Telescope (WHT), in La Palma Observatory. The spectra were obtained on July 11th 2011 with a clear sky and a seeing of 1.5", and were reduced in the standard way (sky subtraction, flat-field division, extraction of the spectra and wavelength calibration) with IRAF<sup>7</sup>. The spectra have a wavelength coverage of 1.17-1.30  $\mu$ m with a resolving power  $\lambda/(\Delta\lambda) \approx 2000$ . The signal to noise is ~70 and ~40 for each component at 1.2  $\mu$ m. We could not make a flux calibration of the data. The spectra, normalized to unity, are displayed on left side of Figure 5.

We also obtained optical spectra for both components with the TWIN spectrograph mounted on the Calar Alto 3.5 m telescope on 26 August 2012 in service mode. Weather conditions were photometric and transparency was excellent with a seeing of 1 arcsec. The TWIN spectrograph is equipped with a  $2048 \times 800$  pixel CCD detector. We used the T11 low-resolution grating with a slit of 1 arcsec in the red arm, covering the 5500–11000 Å wavelength range with a resolution of 1000 Å. We installed the T13 grating in the blue arm to cover the 3500–5500 Å range although it offers limited use for this particular study. We took one exposure of 600 sec. Both components were placed on the slit. We reduced these optical spectra in a standard manner, using IRAF. We subtracted the bias and divided by the normalized internal flat taken just after sunset. Then, we extracted optimally the one-dimensional spectrum of each component in both systems. We calibrated our spectra in wavelength with the Helium-Argon lamps taken before sunset to an accuracy better than 0.1 Å. Finally, we calibrated the extracted spectrum of each component with a spectrophotometric standard (HZ44; Oke 1990) observed for this programme. The flux calibration is only valid up to  $\sim 9000$  Å, where flux is well characterized. The spectra, normalized at 7500 Å, are displayed on right side of Figure 5.

In parallel to this, we looked for additional spectroscopic information available in public archives. Only five spectra were found, all of them in the SDSS data base<sup>8</sup>: 2MASS J09332493+3232033, 2MASS J09425716+2351200, 2MASS J13090058+1709066, 2MASS J13092549+1714584 and 2MASS J13570535+3403459. The spectra have a wavelength coverage of 3800-9200 Å with a resolving power  $\lambda/(\Delta\lambda) \approx 1800$ . The spectroscopic data are automatically reduced by the SDSS pipeline software. The spectra, normalized at 7500 Å, are displayed in Figure 6.

## 4.3.2 Spectral types

In the TWIN optical spectra we estimate spectral types by using the PC3 index as defined in Martín et al. (1999). We obtained spectral types M4-5/M5

<sup>&</sup>lt;sup>7</sup> IRAF is distributed by the National Optical Observatory, which is operated by the Association of Universities for Research in Astronomy, Inc., under contract with the National Science Foundation.

<sup>&</sup>lt;sup>8</sup> http://skyserver.sdss.org/dr10/en/tools/search/SQS.aspx

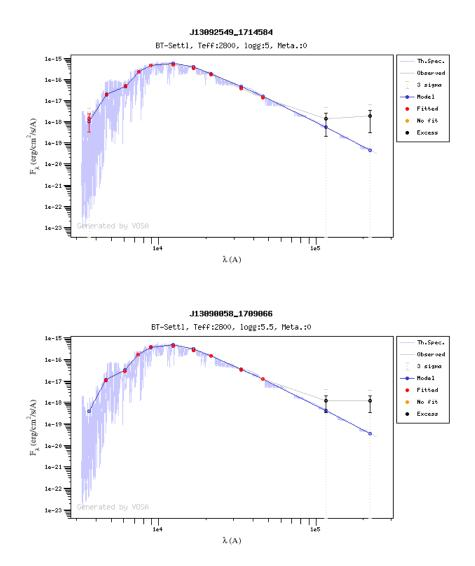


Figure 4. SED fitting plot generated by VOSA for one of the binary systems. Temperature, log g and metallicity of the best fit model are given. Blue line and dots represent theoretical spectra and photometry, respectively while red dots, joined by a grey line, represent observed photometry (SDSS, 2MASS, UKIDSS and WISE). Orange dots are photometric points that were not included in the fitting process. See Sect. 4.2.3 for details.

for 2MASS J18163409-1246310/2MASS J18163485-1246421. While 2MASS J18163409-1246310 shows slightly later spectral type from PC3 than from photometry, 2MASS J18163485-1246421 is in good agreement (see Table 4).

For LIRIS data, we could not make a flux calibration, therefore in order to get a spectral classification, we measured the EW of K I doublets (1.168 $\mu$ m, 1.177 $\mu$ m and 1.243 $\mu$ m, 1254 $\mu$ m), Na I line (1.268 $\mu$ m), Al I doublet (1.311 $\mu$ m, 1.314 $\mu$ m) and Fe I line (1.189 $\mu$ m) when possible and compared them with Mclean et al. (2003, 2007) EW diagrams and tables. 2MASS J18163485-1246421 has a noisy spectrum, but we could measure some EWs. This comparison only allows us to determine that both components are earlier than M6 spectral type, which is consistent with the spectral types obtained from the TWIN spectra.

For the SDSS data, the SDSS pipeline uses HAMMER (Covey et al. 2007) to assign spectral types by measuring

a suite of spectral indices and performing a least-squares minimization of the residuals between the indices of the target and those measured from spectral type standards. The typical spectral type error is  $\sim 0.5-1.0$  subtypes.

The spectroscopic spectral types are provided in Tables 3 and 4. We can see how they are compatible, within the uncertainties, with the information found by the photometric colours and the temperatures estimated by SED fitting.

## 4.3.3 Activity

Figure 6 presents the SDSS spectra (left) with a zoom in  $H\alpha$  region (right), that can be seen clearly in emission for most of them.

We measured  $EW(H\alpha)$  in the SDSS spectra, finding values of 8.2 (6.63±0.0.49 by West et al. 2008),

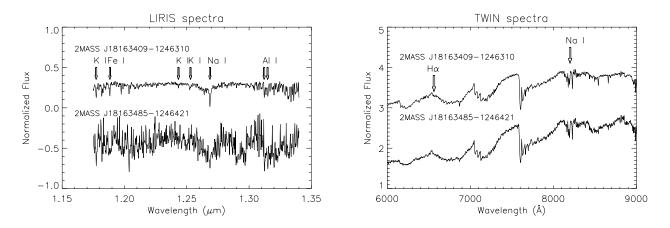


Figure 5. Observed spectra of the pair 2MASS J18163409-1246310 and 2MASS J18163485-1246421. Left: LIRIS IR spectra (normalized to unity and shifted for clarity). Right: TWIN optical spectra (normalized at 7500 Å and shifted for clarity). Some photospheric lines (see Sect. 4.3) are marked in the figure.

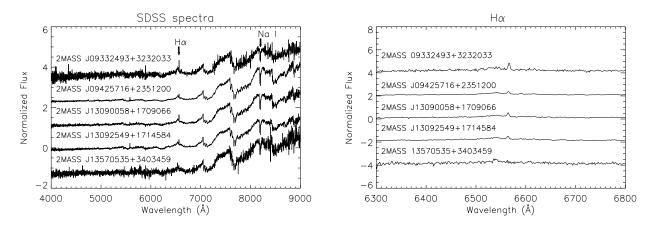


Figure 6. SDSS optical spectra (normalized at 7500 Å and shifted for clarity) of 2MASS J09332493+3232033, 2MASS J09425716+2351200, 2MASS J13090058+1709066, 2MASS J13092549+1714584 and 2MASS J13570535+3403459. H $\alpha$  is seen in emission in all except for 2MASS J13570535+3403459 (zoom in the right side). Na I doublet ( $\lambda\lambda$  8183, 8199 Å) is also marked.

5.5, 4.7, 4.3 Å for 2MASS J09332493+3232033, 2MASS J09425716+2351200, 2MASS J13090058+1709066, and 2MASS J13092549+1714584 respectively, and no emission for 2MASS J13570535+3403459, although the line appears to be filled-up (West et al. 2008 give a value of  $EW(\text{H}\alpha)$ =-0.46±0.71). Taking into account the empirical upper limit boundary of chromospheric activity derived by Barrado y Navascués & Martín (2003), our  $EW(\text{H}\alpha)$  measurements are under the dividing line between chromospheric activity and disc accretion (see e.g. Valdivielso et al. 2009; Aberasturi et al. 2014).

Since TWIN spectra have low resolution, we could not measure  $EW(H\alpha)$  for 2MASS J18163409-1246310 and 2MASS J18163485-1246421.

## 4.3.4 Ages

Following Table 2 in West et al. (2008), M5-M7 spectral type objects present activity lifetimes of about 7-8 Gyr. Since that is an ample range, to further constrain ages of the objects where we could measure a value of  $EW(H\alpha)$  (2MASS J09332493+3232033, 2MASS J09425716+2351200, 2MASS

J13090058+1709066, and 2MASS J13092549+1714584), we compare these values and the respective spectral types with the samples in Shkolnik et al. (2009) and Gálvez-Ortiz et al. (2014). A rough estimation associates the target activity level with an age of  $\approx$  100-600 Myr. In the case of 2MASS J09332493+3232033 we also have some kinematics from West et al. (2008) that may indicate an older age. The only case in which we have the spectra of both components with  $EW(\text{H}\alpha)$  are for the 2MASS J13090058+1709066 / 2MASS J13092549+1714584 pair. They show similar range age, 400-600 Myr, what may confirm they formed at the same time, but 2MASS J13090058+1709066 is classified as M7.5 and therefore the activity-age relation is in the limit of applicability.

In the case of 2MASS J18163409-1246310 / 2MASS J18163485-1246421, the lack of H $\alpha$  emission may indicate an old age, although Martín et al. (2010) showed that for an object with a spectral class between M6 and L4 its detection is not required to be classified as young.

We also studied the Na I doublet ( $\lambda$  8183, 8195 Å) for all spectra and K I doublets (1.168 $\mu$ m, 1.177 $\mu$ m and 1.243 $\mu$ m, 1.254 $\mu$ m) for 2MASS J18163409-1246310 /

2MASS J18163485-1246421 pair. Schlieder et al. (2012) presented a study of the Na I doublet EWs in giants, old dwarfs, young dwarfs, and candidate members of the  $\beta$  Pic moving group using medium resolution spectra. They concluded that the Na I doublet can be used as an age indicator for objects with spectral types later than M4 and younger than 100 Myr, where metallicity has an important role. Other similar studies used the sodium diagnostic to discriminate objects up to 200 Myr (e.g Barrado y Navascués 2006, Gálvez-Ortiz et al. 2014). We measured the Na I pseudoequivalent widths, EW = 5.6/7.0/6.8/5.8/7.2/6.2/7.2 Å, for 2MASS J18163409-1246310, 2MASS J18163485-1246421, 2MASS J09425716+2351200, 2MASS J13092549+1714584, 2MASS J13090058+1709066, 2MASS J09332493+3232033 and 2MASS J13570535+3403459, suggesting ages older than  ${\sim}200$  Myrs (Martín et al. 2004, see Table 2 and Figure 4 therein; Schlieder et al. 2012; Gálvez-Ortiz et al. 2014, Table 10). Differences in metallicity and measurements in different resolution spectra, lack of homogeneity, etc, should be taken into account when assessing the results of these comparisons. In the 2MASS J18163409-1246310 / 2MASS J18163485-1246421 pair, the K I lines seem to be weaker than expected for an object with the spectral type estimated using photometry. This could be an indicator of low gravity (and, therefore, youngness). Nevertheless this result must be taken with caution based on the low S/N of the spectrum and the discrepancies found between the spectroscopic and photometric spectral types.

Further spectral characterization where age estimation could be derived for each system component could state if a pair has formed at the same epoch and therefore enlight the formation processes of these wide low-mass systems.

#### 4.4 Orbital period

Because of projection effects, the real separation between components is expected to be, on average, 1.4 times larger (Couteau 1960). But in our case, we decided to take just the average of the measured projected separation (column 9 of Tables 3 and 4), and the masses found with VOSA (column 5 of Tables 3 and 4) to estimate an orbital period for each system. If VOSA mass was not available we used the mass derived from Kraus & Hillenbrand (2007; column 6 of Tables 3 and 4). The orbital periods range from  $\sim 3x10^3$ to  $\sim 5x10^7$  years for our candidates. Therefore, none of our candidates will have measurable orbital motions and hence will have common proper motion on the sky.

## 4.5 Binding Energy

Low mass and VLM wide binary systems are expected to have very low (absolute values of) gravitational potential (binding) energies,  $U_g = -GM_1M_2/r$  (with  $M_1$  and  $M_2$  the masses of each component and r the distance between them). We have calculated the binding energies for our systems using the value of masses obtained by VOSA, and the projected physical separation (instead of the true separation) and compare them with those of other low and VLM, wide separation binaries from the literature (see the last column of Tables 3 and 4 and right-hand panel of Figure 10). We consider a physically bound system when binding energy is over  $10^{33}$  J (Dhital et al. 2010). Nine of the system show energies under this limit though. We discuss if these candidates are bound or not in Sect.7.

## 5 NEWLY IDENTIFIED L-T OBJECTS

In addition to the 47 very low-mass systems, we identified 50 isolated objects fulfilling the L-T photometric cuts described in Sect. 2 and not previously reported in the literature. We measured some characteristics of these objects and included them here for future studies.

Proper motions of these targets were measured in a similar way to that described in Sect. 3. but this time using only 2MASS and SDSS epochs (Table A1, columns 7, 8). We used the position of the candidates in other catalogues (UKIDSS, WISE) to confirm the modulus and sign of each component of the proper motion to keep them as candidates.

Spectral types and distances were determined using the (i-z) and (i-J) relations with spectral type and absolute magnitude given in Schmidt et al. (2010, Table 3 and eq. 1, 2). Averaged values of spectral types and distances obtained with each colour are given in columns 8 and 11 of Table A1.

Effective temperatures and surface gravities were computed using VOSA in the same way as we did for M dwarfs (Sect. 4.2.3).

Three of the targets, 2MASS J105804+133947, 2MASS J113052+163801 and 2MASS 13084263+0432441 may correspond to low metallicity Ls, or L subdwarfs. L subdwarfs are fully convective objects representing the low mass end of the Population II objects. They retain the original chemistry of the early Galaxy and, therefore, are good tracers of the Galactic halo formation and evolution. We have marked the three targets in Table A1 with proper motion over than 150 mas  $yr^{-1}$  whose (J - K) and (z - J) colours follow the criteria of Lodieu et al. (2010) for the selection of this type of objects and also lay in the appropriate area of the (i - J) vs (J-K) diagram of Zhang et al. (2017). Moreover, although the reduced proper motion diagram (Figure 3) seems to not discriminate between dwarfs and subdwarfs in the L spectral type region, the three targets lay close to other L subwarfs identified in the literature.

We observed two of these L subdwarf candidates (2MASS J105804+133947 and 2MASS J113052+163801) with the Optical System for Imaging and low Resolution Integrated Spectroscopy (OSIRIS; Cepa et al. 2000) instrument on the 10.4 m Gran Telescopio de Canarias (GTC) on 10 June 2015 in service mode as part of a filler programme (programme number GTC38\_15A; PI Lodieu). We obtained a single on-source spectrum of 1800 sec for each candidate with the grism R500R and a slit of 1 arcsec to cover the 5000–10000 Å range. Bias, flat-field, and arc lamps were observed during the afternoon preceding the observations as part of the GTC standard calibration plan. We reduced the data under the IRAF environment (Tody 1986, 1993). We removed the median-combined bias, divided by the normalized median-combined dome flat before extracting optimally the spectrum and calibrating it in wavelength with an rms better than 0.35 Å. We found that 2MASS J113052+163801 is probably a  $\sim$ M9 type dwarf whereas 2MASS J105804+133947 looks like an early-L dwarf with some features indicating metallicity less than

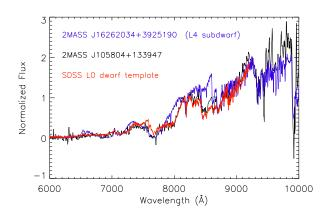


Figure 7. Comparison of 2MASS J105804+133947 spectrum with a L0 dwarf template from SDSS and a known subdwarf 2MASS J16262034+3925190 (Burgasser 2004).

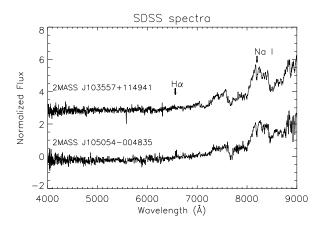


Figure 8. SDSS optical spectra, normalized at 7500 Å smoothed and shifted for clarity, of 2MASS J103557+114941 and 2MASS J105054-004835. Both are classified as L1.5. H $\alpha$  and Na I doublet region are also marked.

solar. Figure 7 presents a comparison of the optical spectrum of 2MASS J105804+133947 to SDSS templates of solar and low-metallicity concluding that it is most likely a  $dL/sdL1\pm1.0$ . Further analysis is therefore needed to confirm or not its subdwarf nature.

In the same way as for M dwarfs, we searched for available spectroscopic information in public archives. We found that two of the targets, 2MASS J10355745+1149420 and 2MASS J10505470-0048352, have a SDSS spectrum (see Figure 8). Both spectra are classified by the SDSS pipeline software as L dwarf, in agreement with our classification (see Table A1).

#### 6 HIGHER-MASS COMPANIONS

Very low-mass objects in multiple systems with higher-mass stars are very interesting objects as their physical parameters can be accurately constrained via their primaries and, therefore, can be used for testing theoretical models of atmospheres and interiors. Also, low-mass wide binaries with

 $\bigodot$  201 RAS, MNRAS  $\mathbf{000},\,1\text{--}22$ 

a high-mass companion will have strongest binding energy and, therefore, more probability to survive with time.

We searched for higher-mass companions to the system candidates using Tycho-2, PPMXL and UCAC4 (Fourth U.S. Naval Observatory CCD Astrograph Catalogue; Zacharias et al. 2013) catalogues. We looked for objects whose proper motions and distances differ by less than  $3\sigma$  from the average values of our pairs. Separations translating into binding energies below  $10^{33}$  J were discarded. For the search in PPMXL and UCAC4, we also add the condition J(2MASS) < 15.5.

With these criteria, we identified in PPMXL six objects as potential third components to five systems. Searches in Tycho-2 and UCAC4 did not return new candidates. VOSA was utilized to obtain their temperatures. We considered the masses from Gray (1992) and Kaltenegger & Traub (2009) for the spectral types in the A0V-K7V and M0-M9 ranges, respectively. We used Table 3 of Covey et al. (2007) to derive absolute *J*-band magnitudes and calculate distances and separations. Targets and their properties are displayed in Table 5, marked as blue dots in Figure 10 and discussed in next section.

For the other binaries, we assume that, under our search conditions, they are not members of higher multiplicity systems. Apart from the possibility of fainter or/and wider companion, it is also possible that some of our objects are unresolved binaries themselves, formed by low-mass companions of similar spectral type, and therefore with a total higher mass, making binding energies even higher than those calculated in Section 4.5.

We proceeded in a similar way and looked for possible bright companions to L-T dwarfs included in Table A1. Only one high-mass object, PPMXL 4077732287929300487, was identified as possible primary. The new system characteristics are displayed in Table 6, where we assume 0.075  $M_{\odot}$  for the L dwarf in the binding energy calculations. The system is marked as a green dot in Figure 10 and discussed in next section.

#### 7 DISCUSSION

The combination of the catalogues that we used in the search allows us to be 95% complete up to r=22.2, i=21.3 and z=20.5 (SDSS completeness) and J=15.8 (from 2MASS). The maximum distance at which an object will be included in the search is ~75-700 pc for M dwarfs and ~10-65 pc for L-T dwarfs. Given the angular separation limits of our search algorithm, we do expect to be overlooking genuine wide binaries with very large angular separations. Since we take these limits in order to keep a relative binding energy that guarantees real linkage of the components, we expect the percentage of binaries that we may miss is small. We have not attempted to account for incompleteness or bias, therefore the following discussion does not present conclusions about the population as a whole, but a comparison of our sample characteristics to the literature findings.

It is well known that the binary frequency decreases with primary mass, i.e. spectral type (see e.g. Aberasturi et al. 2014; Figure 9). Therefore the distribution of primaries (defined as the component with the earliest spectral type), should show a smooth decrement towards later spec-

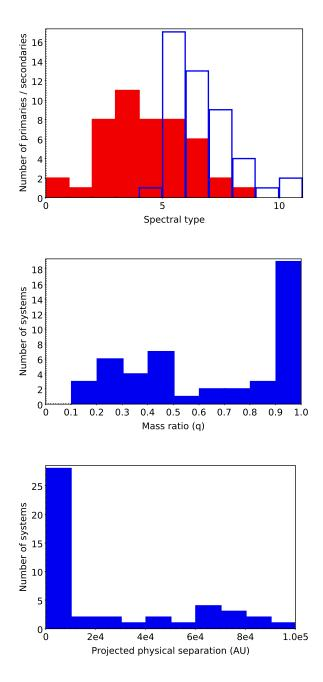


Figure 9. Top panel: spectral distribution of primaries (red) and secondaries (blue) of the objects included in Tables 1 and 2. Spectral types M0-L0 are represented by 0-10. Middle panel: mass-ratio distribution for the sample. Bottom panel: projected physical separation distribution for the sample. The sample has not been corrected for incompleteness.

tral types with a peak around M3-M4 (e.g. Farihi et al. 2005; Reid et al. 2007; Stelzer et al. 2013, and references therein). We plot in Figure 9 (top panel), the distribution of primaries (red) and secondaries (blue) for our sample. They follow the expected trend.

The mass-ratio and semimajor axis distributions for binary components provide key information about the formation mechanism of the systems. The mass ratios of binaries among Sun-like stars are distributed quite uniformly, while for BDs a preferentially nearly equal in mass distribution is present (e.g., Burgasser et al. 2007; Raghavan et al. 2010; Bate 2012). For our small sample, we find a rather uniform distribution (Figure 9 middle panel). The peak in the 0.9-1.0 interval may reflect the presence of VLM/BD binary systems among our candidates. Also, as expected from VLM systems, the projected physical separation distribution peaks at small values (<  $10^4$  AU, Figure 9 bottom panel), with a maximum between 500-1000 AU. The shape of this histogram, showing an increasing trend after ~ 30000 AU, may indicate chance alignment contamination at larger separations. In any case the evolution of the multiplicity parameters with mass and its impact on the formation mechanisms of stars and BDs requires a statistically significant and unbiased sample and it is beyond the scope of this paper.

We plot in left-hand panel of Figure 10, a massseparation diagram of our candidates, including previously known VLM binaries and some higher mass binaries, while in the right-hand panel, binding energy versus mass is plotted. From the 47 systems, 15 present separations in the 100-1000 AU range, 13 in 1000-10000 AU and 22 over 10000 AU. There are nine pairs with binding energies under the  $10^{33}$  J limit.

Are these systems bound? how could they survive disruption? for how long are they going to be bound? According to Close et al. (1990) "the physical limit to the maximum separation [that] a candidate system could possibly have is the separation at which the differential Galactic force exceeds the gravitational binding force of the system". To study the systems stability, we used and compared different literature sources.

Following the Weinberg et al. (1987) work, Reid et al. (2001) and Burgasser et al. (2003) quantified different empirical relations between the maximum separation limit for VLM binaries in the field and their total mass. The lines representing these limits are plotted also in Figure 10 lefthand panel. As can be seen in the figure, Burgasser et al. (2003) is only applicable to a small number of targets in our sample (The relation is only valid for systems with  $M_{tot} < 0.2 M_{\odot}$ ), none in the stability area, and only four are inside the stability limits marked by Reid et al. (2001). We should remark that Reid and Burgasser relations are empirical and based in samples with none or few such wide binaries, a number that increased after these works, implying maybe that they are out of date and probably too restrictive.

More recently, Dhital et al. (2010), applied Close et al. (2007) Galactic disc mass density and other updated parameters to Weinberg et al. (1987) equations. They applied the resultant equation (Dhital et al. 2010; eq.18) to describe statistically the widest binary that is surviving at a given age. In Figure 10 letf panel, we overplot the lifetime "isochrones" suggested by Dhital et al. (2010) for dissipation times of 1, 2, and 10 Gyr. Twenty seven of the 51 pairs of the sample are situated over the 10 Gyr limit, eight are situated between the 2 and 10 Gyr isochrones, 12 between the 1 and 2 Gyr isochrones and four pairs are under the 1 Gyr isochrone limit.

Do these results mean that the pairs that do not accomplish the stability criteria are in the process of disruption or already separated? The answer is complicated, since for example, the age of the system would be needed. Dhital et al. (2010) find a *bimodality* in the separation of VLM binaries. They argued that the finding was real and not due to any contamination or bias in the sample, and it is also predicted in recent N-body simulations (e.g. Jiang & Tremaine 2009; Kouwenhoven et al. 2010). They suggested that this bimodality reveals two distinct populations of wide binaries, possibly representing systems that form and/or dissipate through differing mechanisms (see references therein for details). Following this suggestion, we find also the possible division of our sample in two population: one tightly bound wide systems that are expected to last more than 10 Gyr, and other formed by weak bound wide systems that will dissipate within a few Gyrs.

An estimation of the system ages is, therefore, needed to finally assess if they are actually bound or already disrupted.

Other issue to discuss is the minimum binding energy that should be expected. We established a limit of  $10^{33}$  J in our initial conditions to consider a common proper motion pair as candidate. But this restriction has been based in the typical minimum values obtained from other systems in the literature like Dhital et al. (2010). Final results give nine pairs slightly under this limit, 0.2-0.9 x  $10^{33}$  J. We decided to keep them since the error in masses could easily situate them in higher energies and take into account the existence of objects such as SE 70 + S Ori 68 pair found by Caballero et al. (2006) with 0.2 x  $10^{33}$  J binding energy.

All candidate systems fulfill the same conditions of distance and proper motion (and low probability of chance alignment). Without accurate age determination, we can not state if some of them are already under disruption processes. Therefore, although contamination is expected for the widest systems in our sample, we keep them in the list of potential wide multiple systems because our main goal is to explore the most extreme regions.

Five systems may have a high-mass companion, with spectral types  $\approx$ G7-K9. One of these systems may be a quadruple formed by two M dwarfs and two K stars, 2MASS J09335192+3237270 (M2.0), 2MASS J09332493+3232033 (M6.5), PPMXL 4233992647964279227 (K6) and PPMXL 4234014784472339948 (TYC 2497-1059-1; K0). For 2MASS J09332493 + 3232033 we estimated an age of < 600 Myr, through  $EW(H\alpha)$  measurement, although W component of Galactic velocity (West et al. 2008) may indicate an older age (Sect. 4.3.4). Therefore, if the objects are gravitationally linked as seems for the binding energy values, the rest of the components would have the same age. In the left-hand panel of Figure 10, the M-M system lay over the 2 Gyr isochrone while their pairing with the K components are between the 2 and 10 Gyr lifetime isochrones for dissipation times which indicates that, according to our age estimation, the system is still physically bound.

Also, in the system formed by the 2MASS J02014517+1124244 (M2.5), 2MASS J02020000+1115202 (M5.0) pair and the PPMXL 2102675187759530038 (G7), both the M-M pair and their pairing with the G object are laying on the 1 Gyr lifetime isochrone in Figure 10. Since we have no information about the age of the system, we can not confirm if their components are still bound or not.

The other pairs with tertiaries are M-M-K triples. 2MASS J11243764+1137085 / 2MASS J11242609+1139504 / PPMXL 4137926243272078734 masses and separation provide with survival times between 2 and 10 Gyrs. 2MASS J13475983+3343241 / 2MASS J13480028+3341587 lays

over the 10 Gyr isochrone while its pairing with the PP-MXL 4551655942546822025 is well over the 10 Gyr limit. 2MASS J13572013+0550251 / 2MASS J13565606+0552499 lays over the 2 Gyr isochrone and its pairing with PPMXL 4398878071445995714 is situated between the 2 and 10 Gyrs. These three systems are therefore probably still bound.

We also have the case of the L2.0 dwarf 2MASS J09320299+1231027 and the F8 PPMXL 4077732287929300487 pair. With a separation of ~130450 AU and a binding energy of  $1.2 \ge 10^{33}$  J, it lays over the 2 Gyr lifetime isochrone in Figure 10. We have no information about the possible age of the targets so it might already be a dissipated pair.

## 8 SUMMARY AND CONCLUSIONS

Taking advantage of VO tools, we could identify 36 new low and VLM systems (M0.5-L0 spectral types) with separations in the  $\approx 200$  - 92000 AU range. We also provided distances and masses of eleven pairs previously marked as binaries in the literature, giving spectral classification for seven of them for the first time and improving the classification for one of them using photometry and spectroscopy.

In the mass-separation parameter space covered by our objects (separations over 200 AU and total system masses under 1  $M_{\odot}$ ) we have increased by 34% the number of systems previously known (Tables A2 and A3). The systems recently found by Dhital et al. (2015) were not taken into account as they require further confirmation.

From the total 47 systems, we have seven pairs formed by two low-mass objects, nine pairs formed by two VLM objects, 29 pairs formed by one low-mass and one VLM object and for the two triples, one is formed by three VLM objects and the other by one low-mass and two VLM objects. Common proper motions and distances, with negligible probability of change alignment, agree with the candidates forming a bounded pair.

Spectral types of each component were calculated using several methods. They cover the M0-L0 range, with  $\approx 35$ of the total 95 components in M6-M8 range. This corresponds to the transition between low-mass stars and what is called ultracool dwarfs (UCDs), characterized by a dramatic change in the spectra due to the onset of dusty condensation (Jones & Tsuji 1998).

The 2MASS J13090058+1709066 2MASS JJ13092549+1714584 pair masses are 0.07  $M_{\odot}$  for both components. The spectra analysis in Sect. 4.3.4. allowed to estimate an age in the 400-600 Myr range, what would imply a possible BD nature of both components of the system. High enough resolution spectra to determine the presence or not of lithium in their atmospheres would help to resolve the problem of its stellar or substellar nature. A confirmed binary composed by two BDs at wide separation would provide key information and serve as test-bed for their formation and evolution theories. There are three other objects with masses in the 0.06-0.07  $\,\mathrm{M_{\odot}}$  range for which, without age or lithium information, is not possible to conclude about their nature.

Distances were estimated by using different relations in the literature showing a good agreement between compo-

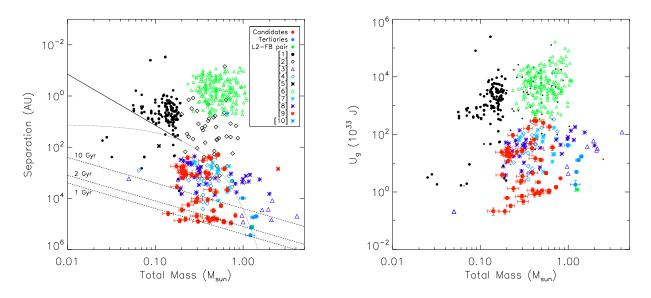


Figure 10. Separation and binding energy vs. total system mass. Known binary systems from the literature are marked with different symbols and our candidates to M-M, M-M with a higher mass companion and the only pair found for an L dwarf, are plotted with filled circles in red, blue and green respectively. In the left-hand panel we also overplot the empirical limit for stability stated by Reid et al. (2001) (dotted line) and by Burgasser et al. (2003) (solid line). We also overplot the lifetime isochrones suggested by Dhital et al. (2010) with data of Close et al. (2007) and Weinberg et al. (1987) equations for dissipation times of 1, 2, and 10 Gyr (dashed lines). Figure legend: [1]: VML archive, Burgasser et al. (2007) and Siegler et al. (2005), [2]: Fischer & Marcy (1992) and Reid & Gizis (1997), [3]: Caballero et al. (2006) & Caballero (2007, 2009), [4]: Luhman et al. (2009, 2012), Dhital et al. (2010) & Mužić et al. (2012), [5]: Burningham et al. (2010), [6]: Janson et al. (2012), [7]: Deacon et al. (2014), [8]: Faherty et al. (2010) & Baron et al. (2015), [9]: HIP 78530 AB, Lafrenière et al. (2011), [10]: Ross 458 AB, Goldman et al. (2010).

nents of each system. We calculated masses with theoretical isochrones and evolutionary models.

Although previously reported as possible binary in WDS catalogue, we could analysed in more detail the photometric properties of the 2MASS J18163409-1246310 / 2MASS J18163485-1246421 pair. Through spectroscopy we were able to obtain a reliable spectral classification for both components and measured spectral characteristics that helped to constrain the age of this pair.

We also identified 50 objects that we can photometrically classify as  $\approx$ L0-T2 spectral type and that do not present low-mass proper motion companions according to our requirements. Three of them show proper motion and photometric characteristics compatible with being low metal L subdwarfs. Two of them were spectroscopically followed-up. One was dismissed and the other one was tentatively classified as a dL/sdL11.0, with further analysis needed to confirm its subdwarf nature. This is a very interesting result given the scarce number (36) of these objects known so far.

A high-mass companion search gave us six potential companions to five of the M-M pairs and one to an L dwarf. These systems are excellent benchmarks to determine M dwarf characteristics. Many authors are actually searching for binaries consisting of an F-, G- or K-type dwarfs and an M dwarf, since high-mass companion can provide information of physical parameters (e.g. abundances) that are much more difficult and inaccurate to measure on the secondary. In future work we will follow this research line to further characterize the components of the systems with high-mass companions.

The percentage of higher-order multiple system in the

sample is rather small. We only found two multiple systems formed only by low and very low-mass components. One with components with M6.0, M7.5 and M8.5 spectral types, and other with components with spectral types M0.5, M7.0 and M8.5. With high-mass component we found five possible multiple systems, formed all of them by two Ms and a tertiary of F, K spectral types. One of them could also be a quadruple, formed by two Ms and two Ks.

Although the sample is small, we find that it follows a rather uniform distribution in mass-ratio, with and average value of 0.6 and a peak in the 0.9-1.0 interval. The semimajor axis distribution presents a peak at  $> 10^4$  AU (with a maximum between 500-1000 AU).

We find that half of the sample may correspond to tightly bound wide systems that are expected to last more than 10 Gyr, and the other half to systems formed by weakly bound wide systems that will dissipate within a few Gyrs. Although we could not constrain the age of most of the candidates, probably most of them are still bound except four (2MASS J02014517+1124244 / 2MASS J02020000+1115202, 2MASS J09102559+0648533 / 2MASS J09105025+0648111, 2MASS J16183619+3005336 / 2MASS J16184068+2958293 and 2MASS J13092549+1714584 / 2MASS J13090058+1709066) formed by low-mass components whose lifetimes are  $\sim$  1 Gyr and so maybe already under disruption processes.

The discovery of these low-mass, wide (up to 92000 AU) binary systems is a strong evidence that such systems are not as rare as was thought. The parameter space analysed here has been poorly explored before with the exception of very few papers (see references quoted throughout in this work). Gathering an statistically significant number of wide, low and VLM systems is fundamental in order to better understand their formation and evolution processes, updating and constraining the actual theories. New, more accurate and deeper surveys are necessary to provide a realistic estimation of the population of this type of objects. Dhital et al. (2015) catalogue can provide with a good list, and soon we will have the detailed astrometrical and 3D kinematical picture of the Galaxy made by Gaia<sup>9</sup>, that will firmly confirm or refute the true binary nature of our candidate systems.

The VO has proved to be an excellent research methodology. In particular, it allowed an efficient management of the queries to the different catalogues and archives used in this work as well as to determine physical parameters ( $T_{eff}$ and log g) through VO-tools like VOSA.

## ACKNOWLEDGMENTS

M.C. Gálvez-Ortiz acknowledges the financial support of a JAE-Doc CSIC fellowship co-funded with the European Social Fund under the programme Junta para la Ampliación de Estudios and the support of the Spanish Ministry of Economy and Competitiveness (MINECO) through the project AYA2011-30147-C03-03 and AYA2014-54348-C3-2-R. This publication makes use of VOSA, developed under the Spanish Virtual Observatory project supported from the Spanish ministry of Education and Competitiveness (MINECO) through grant AYA2014-55216. N. L. was funded by the Ramón y Cajal fellowship number 08-303-01-02 and his research partially funded by the Spanish ministry of Education and Competitiveness (MINECO) under programmes AYA2010-19136 and AYA2015-69350-C3-2-P.

This work used observations made with LIRIS on William Herschel Telescope operated on the island of La Palma by The Isaac Newton Group of Telescopes (ING), and with OSIRIS at the Gran Telescopio Canarias (GTC) programme number GTC38\_15A, both in the Spanish Observatorio del Roque de los Muchachos of the Instituto de Astrofísica de Canarias.

Also based on observations collected at the Centro Astronómico Hispano Alemán (CAHA) at Calar Alto, operated jointly by the Max-Planck Institut für Astronomie and the Instituto de Astrofísica de Andalucía (CSIC)

#### REFERENCES

- Aberasturi M., Caballero J.A., Montesinos B., Gálvez-Ortiz M.C., Solano E., Martín E. L., 2014, AJ, 148, 36 Adelman-McCarthy J. K. et al., 2009, Cat, 2294, 0A
- Allard F., Homeier D., Freytag B., 2011, ASPC, 448, 91
- Allard F., Homeier D., Freytag B., 2012, RSPTA, 370, 2765 Allen P. R., 2007, ApJ, 668, 492
- Allen P. R., Burgasser A. J., Faherty J. K., Kirkpatrick J. D., 2012, AJ, 144, 62
- Artigau E., Lafrenière D., Doyon R., Albert L., Nadeau D., Robert J., 2007, ApJ, 659L, 49

<sup>9</sup> http://www.esa.int/Our\_Activities/Space\_Science/Gaia

- Basri G., Mohanty S., Allard F., Hauschildt P. H., Delfosse X., Martín E. L., Forveille T., Goldman B., 2000, ApJ, 538, 363
- Baraffe I., Chabrier G., Allard F., Hauschildt P. H., 1998, A&A, 337, 403
- Bardalez Gagliuffi D. C. et al., 2014, ApJ, 794, 143
- Barrado y Navascués D., Martín E. L., 2003, AJ, 126, 2997
- Barrado y Navascués D., 2006, A&A, 459, 511
- Bate M. R., Bonnell I. A., 2005, MNRAS, 356, 1201
- Bate M. R., 2012, MNRAS, 419, 3115
- Bayo A., Rodrigo C., Barrado y Navascués D., Solano E., Gutiérrez R., Morales-Calderón M., Allard F., 2008, A&A, 492, 277
- Baron F. et al., 2015, ApJ, 802, 37
- Bochanski J. J., Hawley S. L., Covey K. R., West A. A., Reid I. N., Golimowski D. A., Ivezič Ž., 2010, AJ, 139, 2679
- Burgasser A. J., Kirkpatrick J. D., Reid I. N., Brown M. E., Miskey Ch. L., Gizis J. E. , 2003, ApJ, 586, 512
- Burgasser A. J., 2004, ApJ, 614L, 73
- Burgasser A. J., Burrows A., Kirkpatrick J. D., 2006, ApJ, 639, 1095
- Burgasser A. J., Reid I. N., Siegler N., Close L., Allen P., Lowrance P., Gizis J., 2007, prpl.conf, 427
- Burgasser A. J., Dhital S., West A. A., 2009, AJ, 138, 1563
- Burningham B. et al., 2009, MNRAS, 395, 1237
- Burningham B. et al., 2010, MNRAS, 404, 1952
- Caballero J. A., Martín E. L., Dobbie P. D., Barrado y Navascués D., 2006, A&A, 460,635
- Caballero J. A., 2007a, A&A, 462, L61
- Caballero J. A., 2007b, ApJ, 667, 520
- Caballero J. A., Burgasser A. J., Klement R., 2008, A&A, 488, 181
- Caballero J. A., 2009, A&A, 507, 251
- Cepa J., Aguiar M., Escalera V. G., et al. 2000, in Society of Photo-Optical Instrumentation Engineers (SPIE) Conference Series, Vol. 4008, Society of Photo-Optical Instrumentation Engineers (SPIE) Conference Series, ed. M. Iye & A. F. Moorwood, 623-631
- Chabrier G., Baraffe I., 2000, ARA&A, 38, 337
- Chabrier G., Johansen A., Janson M., Rafikov R., 2014, prpl.conf, 619
- Close L. M., Richer H. B., Crabtree D. R., 1990, AJ, 100, 1968
- Close L. M., Siegler N., Freed M., Biller B., 2003, ApJ, 587, 407
- Close L. M. et al., 2007, ApJ, 660, 1492
- Couteau P., 1960, Journal des Observateurs, 43, 41
- Covey K. R. et al., 2007, AJ, 134, 2398
- Deacon N.R. et al. 2014, ApJ, 792, 119
- Dhital S., West A. A., Stassun K. G., Bochanski J. J., 2010, AJ, 139, 2566
- Dhital S., West A. A., Stassun K. G., Schluns K. J., Massey A. P., 2015, AJ, 150, 57
- Duchêne G., Kraus A., 2013, ARA&A, 51, 269
- Duquennoy A., Mayor M., 1991, A&A, 248, 485
- Dupuy T. J., Liu M. C., 2012, ApJS, 201, 19
- Eggen O. J., 1984a, AJ 89, 1358
- Eggen O. J., 1984b, ApJS, 55, 597
- Eggen O. J., 1989, PASP 101, 366
- Evans N. W., 1992, MNRAS, 258, 587

## 16 M. C. Gálvez-Ortiz et al.

#### Table 1. Candidate position data for group A. 2MASS, SDSS and UKIDSS.

2MASS	RA_2MASS (deg)	DEC_2MASS (deg)	RA_SDSS (deg)	DEC_SDSS (deg)	RA_UKIDSS (deg)	DEC_UKIDSS (deg)	[pmRA,pmDEC] (mas yr <sup>-1</sup> )	pm (mas yr <sup>-1</sup> )
00384499 + 0519003 00391056 + 0525351	9.687477 9.794026	5.316770 5.426419	9.687615 9.794192	5.316649 5.426348	9.687654 9.794221	5.316653 5.426313	$\begin{bmatrix} 81 & (1), -66 & (2) \end{bmatrix} \\ \begin{bmatrix} 90 & (2), -49 & (2) \end{bmatrix}$	105 103
$\begin{array}{c} 00421358 {+} 0431185 \\ 00421418 {+} 0431200 \end{array}$	10.556616 10.559096	4.521807 4.522232	10.556453 10.558930	$\begin{array}{c} 4.521728 \\ 4.522152 \end{array}$	10.556358 10.558835	4.521738 4.522159	[-87 (23), -29 (7)] [-89 (23), -31 (6)]	93 94
$\begin{array}{c} 00513590 {+} 0735192^{*} \\ 00513688 {+} 0735177 \end{array}$	$\frac{12.899596}{12.903701}$	7.588668 7.588265	$\frac{12.899483}{12.903593}$	7.588589 7.588175	$\frac{12.899426}{12.903535}$	7.588535 7.588117	$\begin{bmatrix} -43 & (4), -55 & (0.4) \end{bmatrix} \\ \begin{bmatrix} -37 & (5), -57 & (0.1) \end{bmatrix}$	70 68
$01463861 {+} 1545371^+ \\ 01463893 {+} 1545360$	26.660903 26.662245	15.760323 15.760003	26.661022 26.662362	15.760063 15.759737	26.661050 26.662384	15.760038 15.759711	$\begin{array}{c} 38 \ (1), \ -87 \ (7)] \\ [37 \ (0.3), \ -89 \ (7)] \end{array}$	95 97
$\begin{array}{c} 01554912 {+} 0527334 \\ 01560037 {+} 0528494 \end{array}$	28.954707 29.001552	5.459282 5.480414	28.954912 29.001712	5.458952 5.480140	28.954993 29.001782	5.458881 5.480101	[65 (7), -102 (13)] [68 (8), -114 (8)]	121 133
$\substack{01554912+0527334\\01560053+0528562}$	28.954707 29.002213	5.459282 5.482295	28.954912 29.002381	5.458952 5.481999	28.954993 29.002438	5.458881 5.481966	$\begin{matrix} [65 \ (7), \ -102 \ (13)] \\ [74 \ (2), \ -137 \ (2)] \end{matrix}$	121 156
$\substack{01560037+0528494\\01560053+0528562}$	29.001552 29.002213	5.480414 5.482295	29.001712 29.002381	5.480140 5.481999	29.001782 29.002438	5.480101 5.481966	$\begin{bmatrix} 68 & (8), -114 & (8) \end{bmatrix} \\ \begin{bmatrix} 74 & (2), -137 & (2) \end{bmatrix}$	133 156
$\begin{array}{c} 01575409 {+} 0923371^{*} \\ 01575468 {+} 0923422 \end{array}$	29.475390 29.477859	9.393665 9.395068	29.475688 29.478163	9.393642 9.395026	29.475735 29.478210	9.393582 9.394972	$\begin{bmatrix} 89 & (2), -24 & (16) \end{bmatrix} \\ \begin{bmatrix} 96 & (2), -30 & (13) \end{bmatrix}$	92 101
$\substack{02014517+1124244\\02020000+1115202}$	30.438228 30.500025	$\frac{11.406787}{11.255633}$	30.438407 30.500192	$\frac{11.406635}{11.255512}$	30.438435 30.500249	$\frac{11.406639}{11.255519}$	$\begin{bmatrix} 74 & (1), -52 & (1) \\ [86 & (3), -42 & (1) \end{bmatrix}$	91 96
$\begin{array}{c} 03165635{+}0617027^{*} \\ 03165886{+}0618086 \end{array}$	49.234794 49.245277	6.284084 6.302416	49.235055 49.245533	$6.283981 \\ 6.302317$	$\begin{array}{c} 49.235256 \\ 49.245740 \end{array}$	6.283850 6.302179	$\begin{bmatrix} 119 & (2), -128 & (5) \end{bmatrix} \\ \begin{bmatrix} 118 & (0.3), -115 & (2) \end{bmatrix}$	$\begin{array}{c} 175\\ 164 \end{array}$
$08255151 + 2925220^{*}$ 08255269 + 2925169	126.464651 126.469569	29.422785 29.421366	$\frac{126.464625}{126.469563}$	29.422749 29.421331	$\frac{126.464542}{126.469484}$	29.422597 29.421178	$\begin{bmatrix} -25 & (1), -87 & (2) \end{bmatrix} \\ \begin{bmatrix} -25 & (4), -85 & (2) \end{bmatrix}$	91 89
09045044-0158572 09045115-0159297	136.210193 136.213158	-1.982583 -1.991594	$\frac{136.210118}{136.213105}$	-1.982526 -1.991520	136.209978 136.212964	-1.982465 -1.991452	[-70 (4), 76 (5)] [-73 (5), 69 (15)]	103 100
09102559 + 0648533 09105025 + 0648111	$\frac{137.606655}{137.709387}$	6.814812 6.803089	137.606631 137.709378	6.814739 6.802990	137.606591 137.709324	6.814623 6.802893	$\begin{bmatrix} -24 & (1), \ -105 & (7) \end{bmatrix} \\ \begin{bmatrix} -26 & (8), \ -109 & (9) \end{bmatrix}$	107 113
09332493+3232033 09335192+3237270	$143.353891 \\ 143.466368$	32.534275 32.624184	143.353733 143.466186	32.534163 32.624113	$\begin{array}{c} 143.353651 \\ 143.466069 \end{array}$	32.534156 32.624054	$\begin{bmatrix} -67 & (5), -41 & (16) \end{bmatrix} \\ \begin{bmatrix} -83 & (1), -44 & (0.5) \end{bmatrix}$	79 94
09442260 + 0842235 09442313 + 0842231	$\frac{146.094169}{146.096405}$	8.706537 8.706420	$\frac{146.094171}{146.096413}$	8.706479 8.706367	$\frac{146.094379}{146.096618}$	8.706393 8.706278	[119 (2), -86 (2)] [125 (3), -85 (1)]	147 152
$\substack{10132882+1136041\\10132950+1135558}$	153.370110 153.372924	$\frac{11.601140}{11.598843}$	153.370019 153.372840	$\frac{11.601044}{11.598747}$	153.369914 153.372734	11.600973 11.598678	[-85 (3), -69 (5)] [-81 (3), -65 (4)]	109 104
10402749-0248092 10402763-0248063	160.114557 160.115158	-2.802568 -2.801773	160.114504 160.115128	-2.802573 -2.801785	160.114337 160.114953	-2.802749 -2.801964	[-60 (9), -56 (3)] [-59 (3), -58 (1)]	82 83
$\substack{11002544+1445240\\11002578+1445299}$	165.106036 165.107429	$\frac{14.756691}{14.758311}$	165.105892 165.107289	$\frac{14.756624}{14.758234}$	$\frac{165.105814}{165.107217}$	$\frac{14.756529}{14.758137}$	$\begin{bmatrix} -64 & (2), -85 & (5) \end{bmatrix} \\ \begin{bmatrix} -67 & (2), -76 & (3) \end{bmatrix}$	105 101
$\substack{11242609+1139504\\11243764+1137085}$	171.108715 171.156848	11.664010 11.619028	171.108723 171.156953	11.663971 11.618929	171.108969 171.157071	$\frac{11.663845}{11.618884}$	$\begin{bmatrix} 82 & (4), -77 & (2) \end{bmatrix} \\ \begin{bmatrix} 96 & (30), -63 & (6) \end{bmatrix}$	112 114
$\substack{12043718+1505286\\12050629+1508193}$	181.154927 181.276223	15.091279 15.138718	181.154804 181.276089	15.091178 15.138597	$\frac{181.154646}{181.275988}$	15.091013 15.138506	$\begin{bmatrix} -66 & (4), -75 & (1) \end{bmatrix} \\ \begin{bmatrix} -94 & (0.5), -86 & (1) \end{bmatrix}$	100 128
12432885-0105208 12433001-0105152	190.870227 190.875080	-1.089120 -1.087576	190.869961 190.874845	-1.089238 -1.087703	190.869881 190.874763	-1.089241 -1.087705	[-99 (8), -37 (6)] [-107 (2), -31 (3)]	106 111

- Faherty J. K., Burgasser A. J., Cruz K. L., Shara M. M., Walter F. M., Gelino C. R., 2009, AJ, 137, 1
- Faherty J. K., Burgasser A. J., West A. A., Bochanski J. J., Cruz K. L., Shara M. M., Walter F. M., 2010, AJ, 139, 176
- Farihi J., Becklin E. E., Zuckerman B., 2005, ApJS, 161, 394
- Fischer D. A., Marcy G. W., 1992, A. J., 396, 178
- Gálvez-Ortiz M. C. et al., 2014, MNRAS, 439, 3890
- Gizis J. E., 1997, AJ, 113, 806

- Gizis J. E., Monet D. G., Reid I. N., Kirkpatrick J. D., Burgasser A. J., 2000, MNRAS, 311, 385
- Goldman B., Marsat S., Henning T., Clemens C., J. Greiner J., 2010, MNRAS, 405, 1140
- Goodwin S. P., Whitworth A., 2007, A&A, 466, 943
- Gray D. F., 1992, oasp.book.G, The observation and analysis of stellar photospheres (Cambridge : Cambridge Univ. Press), 368
- Hambly N. C. et al., 2001a, MNRAS, 326, 1279
- Hambly N. C., Irwin M. J., MacGillivray H. T., 2001b,

Table 1. Cont.

2MASS	RA_2MASS (deg)	DEC_2MASS (deg)	RA_SDSS (deg)	DEC_SDSS (deg)	RA_UKIDSS (deg)	$DEC_UKIDSS$ (deg)	[pmRA, pmDEC] $(mas yr^{-1})$	$_{(\rm mas~yr^{-1})}^{\rm pm}$
$\begin{array}{c} 12593776 {+} 0651204^{*} \\ 12593933 {+} 0651255 \end{array}$	194.907371 194.913892	6.855669 6.857086	194.907001 194.913513	6.855464 6.856873	194.906650 194.913155	6.855262 6.856681	[-372 (24), -218 (12)] [-372 (13), -225 (9)]	431 434
$\substack{12594856+2412318\\13002787+2412195}$	194.952345 195.116132	24.208853 24.205439	$\begin{array}{c} 194.952236 \\ 195.116004 \end{array}$	$24.208815 \\ 24.205378$	194.952109 195.115911	24.208791 24.205360	[-86 (4), -28 (2)] [-83 (1), -30 (2)]	91 89
$\substack{13133339+2642534\\13133381+2642533}$	198.389158 198.390890	26.714849 26.714827	198.389012 198.390766	26.714887 26.714857	198.388942 198.390700	26.714966 26.714933	[-72 (15), 41 (11)] [-62 (11), 38 (9)]	83 72
$\begin{array}{c} 13213074 {+} 3538472 \\ 13213079 {+} 3538516 \end{array}$	200.378084 200.378323	35.646454 35.647667	200.377977 200.378236	35.646372 35.647591	200.377839 200.378078	35.646380 35.647604	[-83 (13), -24 (14)] [-83 (13), -21 (14)]	86 85
13252369 + 3555344 13253949 + 3604076	201.348721 201.414576	35.926247 36.068779	201.348529 201.414368	35.926342 36.068838	201.348286 201.414160	35.926386 36.068907	[-119 (1), 44 (1)] [-130 (3), 38 (0.4)]	127 135
$\substack{13261177+3026260\\13261214+3026235}$	201.549077 201.550617	30.440556 30.439877	201.548889 201.550429	30.440601 30.439888	201.548669 201.550207	30.440698 30.439987	$\begin{bmatrix} -123 & (1), & 32 & (3) \end{bmatrix} \\ \begin{bmatrix} -112 & (3), & 35 & (5) \end{bmatrix}$	127 117
13371237+1232212 13373414+1229314	204.301547 204.392287	$\frac{12.539231}{12.492077}$	204.301378 204.392122	$\frac{12.539181}{12.492042}$	204.301332 204.392081	$\begin{array}{c} 12.539125 \\ 12.491976 \end{array}$	[-89 (3), -46 (2)] [-98 (4), -78 (4)]	100 126
$\substack{13471881+0746120\\13471892+0746006}$	206.828387 206.828842	7.770011 7.766850	206.828280 206.828751	7.770051 7.766906	206.827927 206.828398	7.770095 7.766948	[-154 (2), 32 (2)] [-148 (1), 23 (4)]	$157 \\ 149$
$13475983 + 3343241 \\13480028 + 3341587$	206.999317 207.001208	33.723373 33.699646	206.999467 207.001383	33.723156 33.699479	206.999667 207.001618	33.722933 33.699302	[98 (3), -135 (2)] [114 (3), -105 (2)]	$167 \\ 155$
$\substack{13490345+1029167\\13490709+1030240}$	207.264378 207.279556	10.487984 10.506668	207.264335 207.279508	$\begin{array}{c} 10.487902 \\ 10.506615 \end{array}$	207.264231 207.279419	10.487844 10.506513	[-68 (12) , -71 (11)] [-72 (2), -80 (2)]	98 107
$\substack{13570417+2737490\\13571335+2738194}$	209.267416 209.305662	27.630281 27.638729	209.267544 209.305761	27.630161 27.638622	209.267576 209.305817	27.630020 27.638445	$\begin{bmatrix} 34 & (3), -96 & (1) \end{bmatrix} \\ \begin{bmatrix} 47 & (13), -103 & (5) \end{bmatrix}$	102 113
$\substack{13570535+3403459\\13570929+3403319}$	209.272296 209.288749	34.062771 34.058872	209.272196 209.288578	34.062776 34.058909	209.272032 209.288432	34.062807 34.058910	[-82 (13), 13 (6)] [-81 (1), 11 (5)]	84 82
$\substack{13565606+0552499\\13572013+0550251}$	209.233619 209.333897	5.880534 5.840330	209.233458 209.333773	5.880416 5.840233	209.233464 209.333700	5.880393 5.840204	$\begin{bmatrix} -47 & (4), \ -63 & (3) \end{bmatrix} \\ \begin{bmatrix} -73 & (2), \ -58 & (4) \end{bmatrix}$	78 94
$\substack{16183619+3005336\\16184068+2958293}$	244.650797 244.669529	30.092670 29.974827	244.650696 244.669449	30.092727 29.974896	244.650623 244.669312	30.092792 29.974954	$\begin{bmatrix} -27 & (1), \ 41 & (7) \end{bmatrix} \\ \begin{bmatrix} -31 & (4), \ 44 & (3) \end{bmatrix}$	49 54
$\substack{16211986+2653207\\16212591+2649353}$	245.332766 245.357968	26.889111 26.826477	245.332698 245.357886	26.889148 26.826511	245.332553 245.357677	26.889213 26.826558	[-54 (2), 64 (10)] [-73 (10), 66 (15)]	84 98
$\substack{16234190+3200293\\16241587+3155100}$	245.924619 246.066141	32.008152 31.919455	245.924567 246.066076	32.008189 31.919487	245.924493 246.065998	32.008230 31.919527	$\begin{bmatrix} -27 & (2), 29 & (2) \\ [-36 & (3), 33 & (2) \end{bmatrix}$	40 49
$\substack{22445443+0856474\\22445848+0901564}$	341.226828 341.243695	8.946525 9.032349	341.226618 341.243533	8.946404 9.032174	341.226578 341.243495	8.946368 9.032175	$\begin{bmatrix} -115 \ (11), \ -53 \ (9) \end{bmatrix} \\ \begin{bmatrix} -100 \ (9), \ -49 \ (2) \end{bmatrix}$	127 111
$\substack{22492429+0517137^{*}\\22492577+0516592}$	342.351209 342.357384	5.287160 5.283135	342.351456 342.357634	5.287242 5.283218	342.351458 342.357639	5.287250 5.283225	$\begin{matrix} [105 \ (1), \ 35 \ (0.05)] \\ [90 \ (1), \ 41 \ (0.5)] \end{matrix}$	111 99
23253016 + 1434198 23253026 + 1434102	351.375679 351.376106	14.572188 14.569505	351.375636 351.376034	$\frac{14.572115}{14.569457}$	351.375524 351.375948	$\frac{14.571939}{14.569287}$	[-55 (2), -90 (1)] [-38 (2), -92 (6)]	106 100
23280466 + 0821168 23283688 + 0822011	352.019434 352.153692	8.354683 8.366992	352.019330 352.153608	8.354569 8.366903	352.019292 352.153535	8.354507 8.366825	[-60 (10), -69 (6)] [-44 (1), -69 (0.5)]	92 82
23433880+1304223 23435793+1256309	355.911670 355.991385	13.072880 12.941942	355.911867 355.991603	13.072947 12.941997	355.911894 355.991618	13.072978 12.942041	$\begin{bmatrix} 69 & (2), & 31 & (5) \end{bmatrix} \\ \begin{bmatrix} 66 & (0.1), & 24 & (10) \end{bmatrix}$	76 71

\* previously found in WDS catalogue.

<sup>+</sup> previously found in SLoWPoKES II.

MNRAS, 326, 1295

- Hambly N. C., Davenhall A. C., Irwin M. J., MacGillivray H. T., 2001c, MNRAS, 326, 1315
- Hawley S. L., Gizis J. E., Reid I. N., 1996, AJ, 112, 2799
- Hawley S. L. et al., 2002, AJ, 123, 3409
- Hillenbrand L., White R., 2004, ApJ, 604, 741  $\,$
- Høg E. et al., 2000, A&A, 355, L27
- Janson M., Hormuth F., Bergfors C., Brandner W., Hippler

S., Daemgen S., Kudryavtseva N., Schmalzl E., Schnupp C., Henning T., 2012, ApJ, 754, 44

- Jiang Y., Tremaine S., 2009, MNRAS, 401, 977
- Jones E. M., 1972, ApJ, 177, 245
- Jones H. R. A., Longmore A. J., Allard F., Hauschildt P. H., 1996, MNRAS, 280, 77
- Jones H. R. A., Tsuji K., 1998, Brown Dwars and Extrasolar Planets ASP conference series, Vol 134, pg 423

Table 2. Candidate position data for group B. 2MASS, SDSS and WISE.

2MASS	RA_2MASS (deg)	DEC_2MASS (deg)	RA_SDSS (deg)	DEC_SDSS (deg)	RA_WISE (deg)	DEC_WISE (deg)	[pmRA,pmDEC] (mas yr <sup>-1</sup> )	pm (mas yr <sup>-1</sup> )
09411179+3315130* 09411195+3315060	145.299135 145.299803	$+33.253632 \\ +33.251675$	145.299562 145.300237	$+33.253221 \\ +33.251249$	145.300147 145.300833	$+33.252506 \\ +33.250586$	$\begin{bmatrix} 280 & (10), -384 & (9) \end{bmatrix} \\ \begin{bmatrix} 270 & (12), -367 & (5) \end{bmatrix}$	$475 \\ 456$
$\begin{array}{c} 09425716{+}2351200 \\ 09430114{+}2349173 \end{array}$	145.738183 145.754765	+23.855574 +23.821478	145.737895 145.754459	+23.855128 +23.820927	$145.737601$ _1	$+23.854804$ _1	[-148 (13), -220 (3)] [-132 (1), -258 (1)]	266 290
09425716+2351200 09430132+2349222	145.738183 145.755539	+23.855574 +23.822838	145.737895 145.755267	+23.855128 +23.822411	145.737601 145.754933	+23.854804 +23.822075	[-148 (13), -220 (3)] [-135 (12), -204 (23)]	266 244
09430114 + 2349173 09430132 + 2349222	145.754765 145.755539	+23.821478 +23.822838	145.754459 145.755267	+23.820927 +23.822411	_1 145.754933	$^{_1}_{+23.822075}$	[-132 (1), -258 (1)] [-135 (12), -204 (23)]	290 244
$\begin{array}{c} 10294440 {+} 2545374 \\ 10294567 {+} 2546050 \end{array}$	$\frac{157.435032}{157.440331}$	+25.760401 +25.768072	$\frac{157.435232}{157.440522}$	+25.760251 +25.767925	157.435376 157.440665	+25.760146 +25.767836	[96 (5), -78 (2)] [100 (7), -78 (4)]	124 127
$\substack{13034509+2134235^{*}\\13034574+2134210}$	$\frac{195.937905}{195.940608}$	+21.573198 +21.572527	$\frac{195.937654}{195.940352}$	+21.573042 +21.572377	195.937332 195.940034	+21.572885 +21.572201	$\begin{bmatrix} -205 & (20), -97 & (1) \end{bmatrix} \\ \begin{bmatrix} -208 & (21), -113 & (7) \end{bmatrix}$	227 237
$\substack{13090058+1709066\\13092549+1714584}$	$\frac{197.252421}{197.356217}$	+17.151836 +17.249577	$\frac{197.252184}{197.355927}$	+17.151897 +17.249660	$\begin{array}{c} 197.252010 \\ 197.355776 \end{array}$	$+17.151946 \\+17.249696$	$\begin{bmatrix} -94 & (10), \ 46 & (7) \end{bmatrix} \\ \begin{bmatrix} -106 & (9), \ 45 & (6) \end{bmatrix}$	$\frac{104}{115}$
13104398+1434338* 13104431+1434326	$\frac{197.683291}{197.684646}$	+14.576062 +14.575738	$\frac{197.683245}{197.684587}$	+14.576131 +14.575803	$\frac{197.683074}{197.684390}$	+14.576244 +14.575869	[-81 (8), 66 (2)] [-82 (8), 50 (2)]	104 96
18163409-1246310* 18163485-1246421	274.142048 274.145216	-12.775305 -12.778377	$\frac{274.141560^2}{274.144738^2}$	$-12.775722^{2}$ $-12.778816^{2}$	274.141358 274.144515	$-12.775900 \\ -12.778945$	[-199 (11), -194 (10)] [-193 (11), -188 (10)]	278 269

\* previously found in WDS catalogue.

<sup>1</sup> Not seen in WISE.

 $^2$  GLIPMSE data base coordinates.

Kaltenegger L., Traub W.A, 2009, AJ, 698, 519

- King J. R., Villarreal A. R., Soderblom D. R., Gulliver A. F., Adelman S. J., 2003, AJ, 125, 1980
- Knapp G. R. et al., 2004, AJ, 127, 3553
- Kouwenhoven M. B. N., Brown A. G. A., Zinnecker H., Kaper L., Portegies Z. S. F., 2005, A&A 430, 137
- Kouwenhoven M. B. N., Goodwin S. P., Parker R. J., Davies M. B., Malmberg D., Kroupa P., 2010, MNRAS, 404, 1835
- Kouwenhoven M. B. N., Goodwin S. P., Davies M. B.,
- Parker R. J., Kroupa P., Malmberg D., 2011, ASPC, 451, 9
- Kraus A. L., Hillenbrand L. A., 2007, AJ, 134, 2340
- Kraus A. L., Hillenbrand L. A., 2012, ApJ, 757, 141
- Lafrenière D., Jayawardhana R., Janson M., Helling C., Witte S., Hauschildt P., 2011, ApJ, 730, 42
- Law N. M., Dhital S., Kraus A., Stassun, K. G., West A. A., 2010, ApJ, 720, 1727
- Lawrence A. et al., 2007, MNRAS, 379, 1599
- Lépine S., Shara M. M., Rich R. M., 2002, AJ, 124, 1190
- Lépine S., Shara M. M., 2005, AJ, 129, 1483
- Lépine S., Scholz R. D. 2008, ApJL, 681, L33
- Lépine S., Gaidos E., 2011, AJ, 142, 138
- Lodieu N., Zapatero-Osorio M. R., Martín E. L., Solano E., Aberasturi M., 2010, ApJ, 708, L107
- Lodieu N., Espinoza Contreras M., Zapatero Osorio M. R., Solano Marquez E., Aberasturi M., Martín E. L., 2012, A&A, 542A, 105
- López-Morales M., 2007, ApJ, 660, 732
- Luhman K. L., 1999, ApJ, 525, 466
- Luhman K. L., 2012, ARA&A, 50,65
- Luhman K. L., Joergens V., Lada C., Muzerolle J., Pascucci

I., White R., 2007, prpl.conf, 443

- Luhman K.L., Mamajek E.E., Allen P.R., Muench A.A., Finkbeiner D.P., 2009, ApJ, 691, 1265
- Luhman K. L. et al. 2012 ApJ, 760, 152
- McElwain M. W., Burgasser A. J., 2006, AJ, 132, 2074
- Mclean I. S., McGovern M. R., Burgasser A. J., Kirkpatrick J. D., Prato L., Kim S. S., 2003, ApJ, 596, 561
- Mclean I. S., Prato L., McGovern M. R., Burgasser A. J., Kirkpatrick J. D., Rice E., Kim S. S., 2007, ApJ, 658, 1217
- Manchado A. et al., 1998, in Fowler A. M., ed., Proc. SPIE Conf. Vol. 3354, Infrared Astronomical Instrumentation. SPIE, Bellingham, p. 448
- Mason B.D., Wycoff G.L., Hartkopf W.I., Douglass G.G., Worley C.E., 2001, AJ, 122, 3466
- Martín E. L., Delfosse X., Basri G., Goldman B., Forveille T., Zapatero-Osorio M. R., 1999, AJ, 118, 2466
- Martín E. L., 2000, Very Low-mass Stars and Brown Dwarfs, Edited by R. Rebolo and M. R. Zapatero-Osorio. Published by the Cambridge University Press, UK, 2000., p.119
- Martín E. L., Delfosse X., Guieu S., 2004, AJ, 127, 449
- Martín E. L. et al., 2010, A&A, 517A, 53
- Mužić K. et al., 2012, AJ, 144, 180
- Oke J. B., 1990, AJ, 99, 1621O
- Padoan P., Nordlund Å., 2002, ApJ, 576, 870
- Pauli E. M., Napiwotzki R., Heber U., Altmann M., Odenkirchen M., 2006, A&A, 447, 173
- Radigan J., Lafrenière D., Jayawardhana R., Doyon R., 2009, ApJ, 698, 405
- Raghavan D. et al., 2010, ApJS, 190, 1
- Rebolo R., Martín E. L., Basri G., Marcy G. W., Zapatero-

Table 3. Physical properties of newly identified low-mass component systems: group A. Components ordered by spectral type, asignating primary position to the earliest type of the componets.

Obj. Id. (2MASS)	Spt. $type^1$	$\begin{array}{c}{T_{eff}}^{2}\\ (\mathrm{K})\end{array}$	$\frac{\log g^2}{[\mathrm{cm \ s}^{-2}]}$	${ m Masses}^2$ ${ m (M_{\odot})}$	${ m Masses}^3$ ${ m (M}_{\odot})$	Distance (pc)	$\rho$ (arcsec)	Separation (AU)	${\stackrel{\rm U}{_{(10^{33} J)}}}$
00384499+0519003 00391056+0525351	M4.0 M6.5	3300 2900	5.5 5.0	0.20 0.09	$0.24 \\ 0.17$	$87.53_{\substack{+14\\91.05_{\substack{+15\\+15}}}^{-17}$	549.23	49042	-0.7
00421418+0431200 00421358+0431185	M6.5 M7.5	2900 2800	5.0 5.0	0.10 0.10	0.17 0.18	$90.79^{-18}_{+15}\\81.43^{-16}_{+13}$	9.03	778	-22.5
00513688+0735177 00513590+0735192	M5.0 M5.5	3000 3000	6.0 5.0	0.11 0.10	0.20 0.18	$71.78_{+12}^{-14} \\ 79.07_{+13}^{-16} $	14.72	1110	-17.6
01463893 + 1545360 01463861 + 1545371	M4.5 M5.0	3100 3100	$4.5 \\ 5.5$	0.11 0.12	0.20 0.18	$53.41^{-11}_{+9}$ $54.08^{-11}_{+9}$	4.79	257	-93.5
01560037 + 0528494 01554912 + 0527334	M7.5 M8.5	2800 2700	$5.5 \\ 4.5$	0.09	0.17 0.20	$77.99_{+13}^{-15} \\ 66.74_{+11}^{-13} \\$	184.31	13338	-2.4
01560053 + 0528562 01554912 + 0527334	M6.0 M8.5	2900 2700	$4.5 \\ 4.5$	0.08	$0.17 \\ 0.20$	$75.74_{+12}^{-15} \\ 66.74_{+11}^{-13} \\ +11$	184.31	13338	-2.2
01560053 + 0528562 01560037 + 0528494	M6.0 M7.5	2900 2800	$4.5 \\ 5.5$	$0.08 \\ 0.09$	$0.17 \\ 0.17$	$75.74^{-15}_{+12}$ $77.99^{-15}_{+13}$	7.17	551	-24.1
01575468 + 0923422 01575409 + 0923371	M5.5 M6.5	3000 2900	4.5 4.5	0.10 0.10	$0.17 \\ 0.17$	$96.77_{+16}^{-19} \\98.10_{+16}^{-19}$	10.12	986	-18.4
02014517+1124244 02020000+1115202	M2.5 M5.0	3300 3000	$4.5 \\ 5.0$	0.21 0.10	0.38 0.18	$130.66_{+22}^{-26}$ $142.20_{+23}^{-28}$	586.25	79984	-0.5
03165635 + 0617027 03165886 + 0618086	M7.0 M7.0	2800 2800	$5.0 \\ 5.0$	$0.09 \\ 0.09$	0.18 0.18	$46.58_{+8}^{-9} \\ 46.29_{+8}^{-9}$	75.91	3525	-3.9
08255269 + 2925169 08255151 + 2925220	M5.0 M5.5	3000 3000	$5.0 \\ 5.5$	0.10 0.11	0.18 0.17	$98.18^{-19}_{+16}\\96.14^{-19}_{+16}$	16.24	1578	-11.9
09045044-0158572 09045115-0159297	M3.0 M6.0	3500 3000	$6.0 \\ 5.0$	0.38 0.11	$0.36 \\ 0.17$	$168.64_{+28}^{-33}$ $161.99_{+27}^{-32}$	34.15	5645	-12.9
09102559+0648533 09105025+0648111	M5.0 M5.5	3100 3000	5.0 5.0	0.11 0.11	$0.19 \\ 0.17$	$183.15_{\substack{+30\\169.87}_{\substack{+28}}}^{-36}$	369.64	65247	-0.3
09335192+3237270 09332493+3232033	M2.0 M6.5 (M6 <sup>a</sup> )	3700 2900	6.0 5.0	$0.51 \\ 0.09$	$0.50 \\ 0.17$	$160.53_{\substack{+27\\+27\\185.38_{\substack{-37\\+31}}}$	470.30	81341	-1.0
09442313+0842231 09442260+0842235	M4.5 M6.0	3200 3000	$4.5 \\ 5.5$	$0.15 \\ 0.11$	$0.22 \\ 0.17$	$154.59^{-31}_{+26}\\143.81^{-29}_{+24}$	7.97	1188	-24.6
10132950+1135558 10132882+1136041	M3.5 M6.5	3100 2900	$4.5 \\ 5.5$	0.11 0.10	0.27 0.17	$59.09^{-12}_{+10}$ $63.67^{-13}_{+10}$	12.92	793	-23.9
10402749-0248092 10402763-0248063	M3.5 M5.5	3400 3000	6.0 6.0	0.27 0.10	$0.30 \\ 0.17$	$260.85_{+43}^{-52}$ $282.76_{+47}^{-56}$	3.59	975	-49.5
$11002544 + 1445240 \\ 11002578 + 1445299$	M4.5 M5.0	3100 3100	$5.5 \\ 6.0$	0.11 0.11	0.20 0.19	${}^{144.13_{+24}^{-29}}_{162.04_{+27}^{-32}}$	7.58	1161	-19.0
$\frac{11242609 + 1139504}{11243764 + 1137085}$	M0.5 M6.5	4000 3000	6.0 6.0	$0.70 \\ 0.11$	$0.66 \\ 0.17$	$181.49_{+30}^{-36}$ $215.87_{+36}^{-43}$	234.58	4660	-3.0
$12050629 + 1508193 \\ 12043718 + 1505286$	M3.0 M6.5	3500 2900	6.0 6.0	$0.35 \\ 0.10$	$0.33 \\ 0.17$	$148.61^{-29}_{+25}\\131.99^{-26}_{+22}$	454.84	63814	1.0
12433001-0105152 12432885-0105208	M3.0 M5.0	3400 3100	6.0 6.0	0.29 0.13	$0.35 \\ 0.18$	$262.19_{+43}^{-52}\\238.91_{-47}^{-47}\\+40$	18.33	4593	-14.5

<sup>1</sup> From photometry (Sect. 4.2.4).
 <sup>2</sup> From VOSA (Sect. 4.2.3).
 <sup>3</sup> From Kraus & Hilenbrand (2007) Table 5 colour-mass relations (Sect. 4.2.3).

<sup>*a*</sup> From spectroscopy. See Sect. 4.3.2.

Table 3. Cont.

Obj. Id. (2MASS)	Spt. $type^1$	$\frac{T_{eff}}{(\mathrm{K})}^2$	$\frac{\log g^2}{[\mathrm{cm \ s}^{-2}]}$	${ m Masses}^2$ ${ m (M_{\odot})}$	${ m Masses}^3$ ${ m (M_{\odot})}$	Distance (pc)	$\rho$ (arcsec)	Separation (AU)	${\stackrel{\rm U}{_{(10^{33} J)}}}$
$\begin{array}{c} 12593933 {+} 0651255 \\ 12593776 {+} 0651204 \end{array}$	M8.0 L0.0	2800 2700	$4.5 \\ 5.0$	-	$0.19 \\ 0.21$	${}^{44.56}_{+7}_{-9}_{48.45}_{+8}_{+8}$	23.86	1110	-66.5
13002787 + 2412195 12594856 + 2412318	M1.0 M5.0	3700 3100	$6.0 \\ 5.0$	0.60 0.13	$0.57 \\ 0.18$	$171.19_{+28}^{-34}$ $170.31_{+28}^{-34}$	537.93	91852	-1.5
13133381 + 2642533 13133339 + 2642534	M4.5 M7.5	3100 2800	$5.0 \\ 5.0$	0.11 0.10	0.20 0.19	$\begin{array}{r}102.31_{-10}^{-20}\\95.99_{-19}^{-19}\\95.99_{+16}^{-19}\end{array}$	5.57	552	-35.2
13213079+3538516 13213074+3538472	M3.5 M5.5	3400 3600	5.5 6.0	0.25	0.27 0.18	$57.13_{\substack{+9\\68.21_{\substack{-13\\+11}}}^{-11}$	4.42	277	-287.8
13252369 + 3555344 13253949 + 3604076	M2.5 M6.5	3500 2800	4.5 5.0	$0.40 \\ 0.07$	$0.43 \\ 0.17$	${}^{117.86_{+19}^{-23}}_{102.84_{+17}^{-20}}$	547.79	60450	-0.9
13261177+3026260 13261214+3026235	M4.5 M5.5	3100 3000	5.0 5.0	0.11 0.10	0.20 0.17	$226.69^{-45}_{+38}\\213.99^{-42}_{+35}$	5.37	1183	-17.2
13371237+1232212 13373414+1229314	M3.0 M5.0	3400 3100	6.0 6.0	0.28 0.13	0.32 0.18	$207.56_{+34}^{-41} \\ 224.05_{+37}^{-44}$	361.27	77964	-0.8
13471881+0746120 13471892+0746006	M5.5 M6.5	3000 2900	4.5 5.5	0.10 0.10	0.17 0.17	$87.08^{-17}_{\substack{+14\\83.37^{-16}_{\substack{+14}}}$	11.49	980	-18.6
13475983+3343241 13480028+3341587	M2.5 M5.5	3400 3000	5.5 5.0	0.29 0.10	$0.37 \\ 0.17$	$141.60^{-28}_{+23}\\127.61^{-25}_{+21}$	85.60	11523	-4.6
13490709+1030240 13490345+1029167	M2.5 M6.0	3600 3000	6.0 5.5	$0.45 \\ 0.11$	0.41 0.17	$212.82_{+35}^{-42}$ $233.42_{+39}^{-46}$	86.08	19207	-4.6
$\begin{array}{c} 13570417 {+} 2737490 \\ 13571335 {+} 2738194 \end{array}$	M4.0 M6.0	3200 2900	$5.0 \\ 5.0$	$0.15 \\ 0.09$	$0.25 \\ 0.17$	$133.59^{-26}_{+22}\\154.95^{-31}_{+26}$	125.71	18137	-1.3
13570929+3403319 13570535+3403459	M3.5 M7.0 (M6 <sup>a</sup> )	3300 2900	5.5 5.5	0.20 0.10	0.28 0.17	$213.91_{+35}^{-42}\\181.26_{+30}^{-36}$	51.04	10084	-3.5
$\begin{array}{c} 13572013 {+} 0550251 \\ 13565606 {+} 0552499 \end{array}$	M2.5 M5.5	3500 3000	5.5 5.5	$0.39 \\ 0.11$	$\begin{array}{c} 0.41 \\ 0.17 \end{array}$	${}^{164.68}_{+27}^{-33}_{+27}_{183.09}^{-36}_{+30}$	387.18	67326	-1.1
16183619+3005336 16184068+2958293	M6.5 M7.0	2900 2800	5.5 5.5	$0.10 \\ 0.09$	0.17 0.18	${}^{163.62 + 27}_{+ 27}_{187.56 + 37}_{+ 31}$	428.23	75195	-0.2
$\begin{array}{c} 16211986 {+} 2653207 \\ 16212591 {+} 2649353 \end{array}$	M5.0 M7.5	3000 2800	$5.0 \\ 5.0$	$\begin{array}{c} 0.10\\ 0.10\end{array}$	$\begin{array}{c} 0.18\\ 0.19\end{array}$	${}^{123.76_{\scriptstyle +20}^{\scriptstyle -25}}_{\scriptstyle +10}_{\scriptstyle +19}$	239.57	28622	-0.6
16234190+3200293 16241587+3155100	M2.0 M5.5	3600 3000	4.5 6.0	$\begin{array}{c} 0.50 \\ 0.11 \end{array}$	$\begin{array}{c} 0.48\\ 0.17\end{array}$	$166.39_{+28}^{-33}\\145.39_{+24}^{-29}$	537.39	83771	-1.1
22445848 + 0901564 22445443 + 0856474	M3.0 M5.5	3500 3000	$6.0 \\ 5.5$	$0.35 \\ 0.11$	$0.33 \\ 0.17$	$94.35_{\pm 11}^{-25} \\ 92.09_{\pm 15}^{-18}$	314.73	30148	-2.2
22492577+0516592 22492429+0517137	M3.5 M5.5	3500 3000	$6.0 \\ 5.0$	- 0.10	0.28 0.18	$52.86_{+7}^{-13}$ $61.52_{+10}^{-12}$	26.46	1545	-33.3
23253026+1434102 23253016+1434198	M6.5 M9.0	2900 2700	$5.5 \\ 5.0$	0.09	0.17 0.21	$133.00_{+26}^{-20}$ $122.13_{+20}^{-24}$	9.77	1220	-27.6
23283688+0822011 23280466+0821168	M5.0 M8.0	3000 2800	$5.0 \\ 5.5$	0.10	0.18 0.20	$97.24_{+16}^{-19}\\104.96_{+17}^{-21}$	480.24	48540	-0.7
23433880+1304223 23435793+1256309	M3.5 M8.0	3300 2800	5.5 5.5	0.20	$0.27 \\ 0.19$	$106.39_{\substack{+18\\107.67_{\substack{+22\\+18}}}^{-21}$	548.07	58713	-1.2

<sup>1</sup> From photometry (Sect. 4.2.4).
 <sup>2</sup> From VOSA (Sect. 4.2.3).
 <sup>3</sup> From Kraus & Hilenbrand (2007) Table 5 colour-mass relations (Sect. 4.2.3).
 <sup>a</sup> From spectroscopy. See Sect. 4.3.2.

Table 4. Physical properties of newly identified low-mass component systems: group B. Components ordered by spectral type, asignating primary position to the earliest type of the componets.

Obj. Id. (2MASS)	Spt. $type^1$	$\frac{{T_{eff}}^2}{{\rm (K)}}^2$	$\frac{\log g^2}{[\mathrm{cm \ s}^{-2}]}$	$\frac{\rm Masses^2}{\rm (M_{\odot})}$	${ m Masses}^3$ $({ m M}_{\odot})$	Distance (pc)	$\rho$ (arcsec)	Separation (AU)	${\stackrel{\rm U}{_{(10^{33} J)}}}$
09411195+3315060 09411179+3315130	M5.0 L0.0	3500 <sup>a</sup> 2500	$4.5 \\ 4.5$	- -	0.18 0.23	$30.10^{b}$ 35.52	7.44	244	-299.5
09430132+2349222 09425716+2351200	M0.5 M8.5 $(M7^{c})$	3800 2700	$6.0 \\ 4.5$	- -	$\begin{array}{c} 0.46 \\ 0.20 \end{array}$	$31.55 \\ 34.12$	133.39	4640	-35.0
$\substack{09430114+2349173\\09425716+2351200}$	M7.0 M8.5 $(M7^c)$	$\begin{array}{c} 2700 \\ 2700 \end{array}$	$5.5 \\ 4.5$	0.06	$0.14^d \\ 0.20$	$38.68^{e}$ 34.12	134.10	4715	-10.0
09430132+2349222 09430114+2349173	M0.5 M7.0	$3800 \\ 2700$	$6.0 \\ 5.5$	- 0.06	$0.46 \\ 0.14^d$	31.55 $38.68^{e}$	5.6	195	-249.8
$\begin{array}{c} 10294440 {+} 2545374 \\ 10294567 {+} 2546050 \end{array}$	M4.0 M6.5	3200 2800	$4.5 \\ 4.5$	$\begin{array}{c} 0.15 \\ 0.07 \end{array}$	$\begin{array}{c} 0.18\\ 0.17\end{array}$	26.77 29.82	33.56	950	-19.5
$\substack{13034509+2134235\\13034574+2134210}$	M6.0 M8.0	2900 2700	$4.5 \\ 5.5$	0.11 0.09	$0.17 \\ 0.19$	$61.59 \\ 58.99$	10.03	605	-28.9
$\substack{13092549+1714584\\13090058+1709066}$	M6.5 $(M6^c)$ M7.5 $(M7^c)$	2800 2800	$5.0 \\ 5.5$	$\begin{array}{c} 0.07 \\ 0.07 \end{array}$	$\begin{array}{c} 0.17\\ 0.18\end{array}$	74.39 81.00	513.26	39878	-0.22
$\substack{13104431+1434326\\13104398+1434338}$	M7.0 M7.5	2800 2800	$4.5 \\ 4.5$	- -	$\begin{array}{c} 0.17\\ 0.18\end{array}$	$65.68 \\ 67.32$	5.01	333	-162.2
18163409-1246310 18163485-1246421	$M2.0^{f}$ (M4-M6 <sup>c</sup> ) M4.5 <sup>f</sup> (M5-M6 <sup>c</sup> )	$3500 \\ 3100$	$5.0 \\ 5.5$	-	$0.45^{g}$ $0.16^{g}$	$42.27^h$ $45.79^h$	15.85	698	-182.1

<sup>1</sup> From photometry (Sect. 4.2.4).

<sup>2</sup> From VOSA (Sect. 4.2.3).

<sup>3</sup> From Kraus & Hilenbrand (2007) Table 5 colour-mass relations (Sect. 4.2.3).

 $^{a}$  No good fit of the SED was found, 3500-3600 K was the best but we take his value with caution, relying more in the temperature obtained by other methods.

<sup>b</sup> From  $M_r - (i - z)$  relation in Bochanski et al. (2010; Table 4), since the (r-z) colour is outside the allowed range for the Mr - (r - z) calibration. See Sect. 4.2.1.

 $^{c}$  From spectroscopy. See Sect. 4.3.2.

<sup>d</sup> From  $M_i$  and  $M_r$  since z value is not reliable.

<sup>e</sup> From  $M_r - (r - i)$  relation in Bochanski et al. (2010; Table 4), since z value is not reliable. See Sect. 4.2.1.

<sup>f</sup> From  $(H - K_s)$  colour (Sect. 4.2.4).

 $^g$  From  $M_J$  relations in Kraus & Hilenbrand (2007). See Sect. 4.2.3.

<sup>h</sup> From  $M_J$ -spectral type relation in Hawley et al. (2002) (Sect. 4.2.4).

Table 5. Physical properties of the identified higher mass tertiaries to the M-M systems

System Id. (2MASS)	PPMXL ID.	RA (deg)	DEC (deg)	$[pmRA, pmDEC] \\ (mas yr^{-1})$	Spt. Type	$T_{eff}$ (K)	$_{\rm M_{\odot}}^{\rm Masses}$	Distance (pc)	Separation (AU)	U (10 <sup>33</sup> J)
$\begin{array}{c} 02014517 {+} 1124244 \\ 02020000 {+} 1115202 \end{array}$	2102675187759530038	29.854309	11.281106	[65 (1.6), -32 (1.6)]	G7	5500	0.90	148.08	275725.81	1.8
09335192+3237270 09332493+3232033	4233992647964279227	143.245865	32.478501	[-61 (4.8),-38 (4.8)]	K6	4400	0.64	163.30	136476.81	5.0
09335192+3237270 09332493+3232033	4234014784472339948	143.566876	32.607488	[-51 (2.0),-49 (2.1)]	K0	5200	0.80	189.97	49867.50	17.0
$\begin{array}{c} 11242609 {+} 1139504 \\ 11243764 {+} 1137085 \end{array}$	4137926243272078734	171.108659	11.664022	[75 (5.3), -72 (5.3)]	K7	4300	0.61	156.89	50676.59	17.2
$\frac{13475983+3343241}{13480028+3341587}$	4551655942546822025	207.003151	33.742283	[78 (3.8),-135 (3.8)]	K9	3900	0.60	141.65	9775.82	42.2
$\begin{array}{c} 13572013 {+} 0550251 \\ 13565606 {+} 0552499 \end{array}$	4398878071445995714	209.242262	5.856395	[-37 (4.6),-40 (4.6)]	K0	5200	0.80	164.47	54876.92	12.9

Table 6. Physical properties of the new L-F system

Obj. Id.	[pmRA,pmDEC]/pm (mas yr <sup>-1</sup> )	Spt. type	$\begin{array}{c}{T_{eff}}^{1}\\ (\mathrm{K})\end{array}$	$\frac{\log g^1}{[\mathrm{cm \ s}^{-2}]}$	$_{\rm (M_{\odot})}^{\rm Masses}$	Distance (pc)	Separation (AU)	${\stackrel{\rm U}{_{(10^{33}J)}}}$
2MASS 09320299+1231027 PPMXL 4077732287929300487	[-125 (7.1), -113 (7.1)]/169 [-111 (1.0), -125 (0.6)]/167	$\begin{array}{c} \text{L2.0}^{a} \\ \text{F8.0}^{c} \end{array}$	2300.0 6100.0	5.5	$0.075^{b}$ $1.19^{c}$	40 52	130450	1.2

<sup>1</sup> From VOSA (Sect. 4.2.3).

<sup>a</sup> From photometry (Sect. 4.2.4).

- $^{b}$  Value state by default for an L dwarf. See Sect 6.
- <sup>c</sup> From temperature and spectral types in Gray (1992). See Sect 6.

Osorio M. R., 1996, ApJ, 469L, 53

- Reid I. N., Gizis J. E., 1997, AJ, 114, 1992
- Reid I. N., Gizis J. E., Kirkpatric J. D., Koerner D. W., 2001, AJ, 121, 489
- Reid I. N., Cruz K. L., Allen P. R., 2007, AJ, 133, 2825
- Reid I. N., Hawley S. L., 2005, New light on dark stars : red dwarfs, low-mass stars, brown dwarfs. Praxis Publishing Ltd, Chichester, UK
- Reid I. N., Walkowicz L. M., 2006, PASP, 118, 671
- Reipurth B., Clarke C., 2001, AJ, 122, 432
- Roeser S., Demleitner M., Schilbach E., 2010, AJ, 139, 2440
- Salim S., Gould A., 2002, ApJL, 575, L83
- Schlieder J. E., Lépine S., Rice E., Simon M., Fielding D., Tomasino R, 2012, AJ, 143, 114S
- Schmidt S. J., West A. A., Hawley S. L., Pineda S., 2010, AJ, 139, 1808
- Seifahrt A., Guenther E., Neuhiäuser R., 2005, A&A, 440, 967
- Shkolnik E., Liu M. C., Reid I. N., 2009, ApJ, 699, 649
- Siegler N., Close L. M., Cruz K. L., Mart'in E.L., Reid I. N., 2005, AJ, 621, 1023
- Skrutskie M. F. et al., 2006, AJ, 131, 1163
- Stelzer B., Marino A., Micela G., López-Santiago J., Liefke, 2013, MNRAS, 431, 2063
- Tody D., 1986, in Society of Photo-Optical Instrumentation Engineers (SPIE) Conference Series, Vol. 627, Society of Photo-Optical Instrumentation Engineers (SPIE) Conference Series, ed. D. L. Crawford, 733
- Tody D., 1993, in Astronomical Society of the Pacific Conference Series, Vol. 52, Astronomical Data Analysis Software and Systems II, ed. R. J. Hanisch, R. J. V. Brissenden, & J. Barnes, 173
- Tokovinin A., Lpine, S., 2012, AJ, 144, 102
- van Leeuwen, F. 2007, A&A, 474, 653
- Valdivielso L., et al., 2009, A&A, 497, 973
- Weinberg M. D., Shapiro S. L., Wasserman I., 1987, ApJ, 312, 367
- West A. A., Hawley S. L., Bochanski J. J., Covey K. R., Reid I. N., Dhital S., Hilton E. J., Masuda M., 2008, The Astronomical Journal, 135, 785
- West A. A. et al., 2011, AJ, 141, 97
- Whitworth A. P., Bate M. R., Nordlund Å., Reipurth B., Zinnecker H., 2007, prpl.conf,459
- Whitworth A. P., Zinnecker H., 2004, A&A, 427, 299
- Wilson J. C., Kirkpatrick J. D., Gizis J. E., Skrutskie M.
- F., Monet D. G., Houck J. R., 2001, AJ, 122, 1989
- Wright E. L., et al., 2010, AJ, 140, 1868
- Zacharias N., Finch C. T., Girard T. M., Henden A.,

Bartlett J. L., Monet D. G., Zacharias M. I., 2013, AJ, 145, 44Z

Zhang et al., 2017, MNRAS, 464, 3040

Zhao J. K., Oswalt T. D., Rudkin M., Zhao G., Chen Y. Q., 2011, AJ, 141, 107

This paper has been typeset from a  $T_{\rm E}X/$  LATEX file prepared by the author.

## APPENDIX A: TABLES

Table A1. L-T Candidates.

2MASS	RA_2MASS (deg)	DEC_2MASS (deg)	RA_SDSS (deg)	DEC_SDSS (deg)	2MASS_J (2MASS)	[pmRA,pmDEC] (mas yr <sup>-1</sup> )	pm (mas yr <sup>-1</sup> )	Spt. $type^1$	${T_{eff}}^2_{(\mathrm{K})}$	$\log g^2$ [cm s <sup>-2</sup> ]	Dist. (pc)
00062250 + 1300451	1.593781	13.012551	1.593775	13.012333	16.96	[-2, -69]	69	L2.0	1800	5.5	78
00081285 + 0806441	2.053555	8.11226	2.053566	8.111889	16.59	[8, -270]	270	L1.5	2000	4.5	70
00363231 + 0722108	9.134658	7.369681	9.134572	7.369572	16.55	[-61, -78]	99	L1.5	2500	4.5	72
01250319 + 0840499	21.263297	8.680554	21.263427	8.680479	16.47	[57, -33]	66	L2.0	1600	4.5	57
02151451 + 0453179	33.810475	4.888312	33.810537	4.887977	16.60	[27, -148]	151	L2.5	1500	5.0	65
03074939 + 0516533	46.955794	5.281497	46.955758	5.28135	16.76	[-30, -123]	127	L2.5	1500	5.0	57
07415323 + 2129056	115.471829	21.484909	115.471803	21.485079	16.64	[-18, 124]	125	L2.5	2300	4.5	75
08064841 + 2215456	121.701749	22.262667	121.701728	22.262519	16.99	[-22, -171]	172	$L1.0^{a}$	1700	4.5	$94^{a}$
08223562 + 0442042	125.64844	4.701173	125.648228	4.701246	16.75	[-372, 128]	393	L5.0	1800	5.0	33
08330964 + 2949094	128.290178	29.819294	128.29016	29.819006	16.34	[-11, -211]	211	L2.5	1600	5.0	49
08532128-0117039	133.33867	-1.284424	133.338385	-1.284338	16.69	[-125, 38]	130	L2.0	2400	4.5	68
09165461 + 0546086	139.227582	5.769081	139.227618	5.768987	16.24	[63, -166]	178	L2.0	1500	5.5	53
09320299 + 1231027	143.012464	12.517433	143.012209	12.517207	15.60	[-125, -113]	169	L2.0	2300	5.5	40
09412866 + 0504166	145.369443	5.071281	145.36924	5.071271	16.37	[-102, -5]	102	L1.5	2500	4.5	59
09443669 + 3356113	146.152891	33.936493	146.152801	33.936618	16.87	[-45, 76]	88	L2.5	2400	4.5	61
09461127 + 3027152	146.546992	30.454231	146.546882	30.454104	16.74	[-57, -76]	95	L2.0	2400	4.5	76
10355745 + 1149420	158.98938	11.828347	158.989305	11.828318	16.12	[-95, -37]	102	$L1.5^{b}$	2200	5.5	57
10505470-0048352	162.727918	-0.809791	162.727382	-0.809848	16.17	[-234, -25]	235	$L1.5^{b}$	2500	5.0	59
10520456 + 0617307	163.019035	6.291863	163.018792	6.291908	16.87	[-445, 83]	452	L3.5	2000	5.5	55
10580444 + 1339474 * *	164.518513	13.663172	164.517942	13.663039	16.43	[-332, -79]	341	L2.5	2400	5.5	49
11025112 + 1040469	165.713021	10.679718	165.712878	10.679678	16.34	[-166, -47]	172	L2.5	2500	4.5	57
11072127 + 1754418	166.838629	17.911617	166.838517	17.911491	16.76	[-52, -61]	80	L1.5	1800	5.5	72
11082937 + 1543012	167.122404	15.717017	167.122135	15.717025	16.69	[-125, 4]	125	$T0-T2^{c}$	1800	5.0	_ <sup>c</sup>
11220855 + 0343193	170.535636	3.722044	170.535561	3.722026	15.65	[-231, -56]	238	L3.0	2300	4.5	38
11243866 + 1542585	171.161099	15.716263	171.160612	15.716392	16.70	[-283, 78]	293	L2.0	2500	5.5	68
11305248 + 1638019 * *	172.718694	16.633886	172.718339	16.633741	16.46	[-199, -85]	216	L1.5	2500	5.0	70
11411784 + 0108184	175.324349	1.138468	175.324255	1.138331	16.27			L2.0	2400	5.5	56
12051260 + 1245381	181.30254	12.760606	181.302397	12.760703	16.39	[-96, 67]	117	L2.0	2400	4.5	56
12594167 + 1001380	194.923656	10.027239	194.923584	10.027265	16.82	[-130, 48]	138	L4.0	1700	5.0	54
13023109 + 2648294	195.629559	26.808191	195.629383	26.808316	16.79	[-99, 79]	127	L2.5	1800	5.5	62
$13084263 + 0432441^*$	197.177664	4.54559	197.177768	4.545449	16.07	[341, -463]	575	L1.5	2500	5.0	56
13211687 + 2755329	200.320319	27.925825	200.320568	27.925768	16.81	[157, -41]	162	L1.5	2200	5.5	89
13284086 + 0746280	202.170254	7.774453	202.169892	7.774319	16.10	[-209, -78]	223	L2.0	2400	4.5	51
13364870 + 2134050	204.20292	21.568056	204.202661	21.568029	16.88	[-147, -16]	148	L2.5	2200	5.5	67
13493145 + 2945533	207.38108	29.764826	207.381004	29.764848	15.77	[-58,19]	061	L2.0	1800.0	5.5	43
13510003 + 2925273	207.750126	29.424257	207.749752	29.424225	16.97	[-291, -28]	292	$T0-T2^{c}$	1200	4.5	- <sup>c</sup>
14025073 + 3639378	210.711385	36.660507	210.711031	36.660493	16.98	[-204, -10]	204	L2.5	2000	5.5	43
14092137 + 0818363	212.339044	8.310092	212.339011	8.309978	16.09	[-38, -133]	139	L1.5	1800	5.0	90
14120397 + 1216100	213.016546	12.269448	213.016283	12.269446	16.39	[-268, -2]	268	L4.0	1900	4.5	34
14193426 + 1413257	214.892778	14.223807	214.892742	14.223641	16.54	[-20, -95]	97	L1.5	2400	4.5	70
14313545-0313117	217.897746	-3.219942	217.897317	-3.219785	16.09	[-189, 69]	202	L5.0	1800	5.0	23
15210289-0008348	230.262079	-0.143	230.262281	-0.143074	16.66			L2.0	1800	4.5	70
15543602+2724487	238.650105	27.413544	238.650176	27.413418	16.19	[72, -145]	162	L4.0	1800	5.5	31
20595810-0012356	314.992101	-0.209907	314.992026	-0.210154	16.74	[-53, -175]	183	L2.5	1800	5.0	68
22195949+0451337	334.997876	4.859363	334.998038	4.859271	16.35	[70, -40]	81	L2.0	2400	5.5	59 20
22355244+0418563	338.968505	4.31564	338.967821	4.315269	15.37	[-301, -163]	342	L4.5	1800	5.5	
22525796+0209332	343.241504	2.159227 2.004042	343.241795 345.179428	2.158899 2.004025	16.61	[129, -145]	194 136	L1.5	2200 1700	4.5	69
23004298+0200145	345.179123 348.339288	2.004042 2.896458	345.179428 348.338946	2.004025 2.896158	16.40 16.80	[136, -8] [-152, -133]	136 202	L3.5 L2.0	2300	4.5	$53 \\ 67$
23132142+0253472 23292520+1009302	348.339288 352.355018	2.896458	348.338946 352.354921	2.896158	16.80	[-152, -133] [-42, -93]	102	L2.0 L2.0	2300	5.0 4.5	67 56
20202071000002	552.555018	10.100410	552.554521	10.106200	10.40	[=42, =33]	102	112.0	2300	4.0	00

<sup>1</sup> From photometry (Sect. 4.2.4).

<sup>2</sup> From VOSA (Sect. 4.2.3).

<sup>a</sup> From (i - J) colour-spectral type relation of Schmidt et al. (2010) only since (i - z) criterion is not fulfilled.

<sup>b</sup> Classified as L dwarf by SDSS pipeline.

<sup>c</sup> Since (i-z) and (i-J) criteria of Schmidt et al. (2010) are not fulfilled, the spectral type is calculated from the rest of the colours in Table 3 of Schmidt et al. (2010).

\* These objects may correspond to low metallicity Ls, or L subdwarfs, due to their proper motion and colours characteristics, see Sect. 5.

 $^{\ast\ast}$  Spectrum of the target is available and discussed in Sect. 5.

#### M. C. Gálvez-Ortiz et al. 24

Table A2. Wide low mass Binaries from the literature. Separations over 200 AU and total system masses under 1 M<sub>☉</sub>.

Name <sup>1</sup>	Separation (AU)	${}^{\mathrm{Masses}_{P}}_{(\mathrm{M}_{\bigodot})}$	${{}^{\mathrm{Masses}S}}^2_{\mathrm{(M_{\odot})}}$	$^{\rm U}_{(10^{33}~{\rm J})}$	References
2M1043+1706 AB	1020	0.21	0.08	-29	Baron et al. (2015)
LSPM J1021+3704 & 2M1021+3704	3000	0.21	0.07	-8.6	Baron et al. (2015)
LSPM J1236+3000 & 2M1236+3000 LSPM J1259+1001 & 2M1259+1001	1580 345	0.10	0.08 0.06	-8.9 -36.7	Baron et al. (2015) Baron et al. (2015)
LSPM J1239+1001 & 2M1239+1001 LSPM J1441+1856 & 2M1441+1856	4110	0.12	0.07	-3.0	Baron et al. $(2015)$
NLTT 182 & 2M0005+0626	400	0.16	0.08	-56.3	Baron et al. (2015)
NLTT 251 & 2M0006-0852	850	0.10	0.08	-16.6	Baron et al. (2015)
NLTT 687 & 2M0013-1816	7400	0.39	0.07	-6.5	Baron et al. (2015)
NLTT 2274 & 2M0041+1341	725	0.21	0.08	-40.8	Baron et al. (2015)
NLTT 20640 & 2M0858+2710	780	0.21	0.07	-33.1	Baron et al. (2015)
NLTT 26746 & 2M1115+1607	660 310	0.21 0.10	0.06	-33.6	Baron et al. (2015)
NLTT 29392 & 2M1202+4204 NLTT 30510 & 2M1222+3643	1635	0.10	0.07 0.07	-39.7 -28.6	Baron et al. (2015) Baron et al. (2015)
NLTT 36369 & 2M1408+3708	590	0.21	0.09	-56.4	Baron et al. (2015)
HIP 49046 AB	4720	0.60	0.09	-20.1	Deacon et al. (2014)
HIP 60501 AB	2100	0.60	0.14	-70.4	Deacon et al. (2014)
HIP 63506 AB	5640	0.60	0.06	-11.2	Deacon et al. (2014)
HIP 73169 AB	796	0.60	L2.5	-	Deacon et al. (2014)
HIP 78184 AB	3829	0.60	0.075	-20.6	Deacon et al. (2014)
LSPM J1336+2541 AB	8793	0.36	L4	-	Deacon et al. (2014)
LSPM J2153+1157 AB NLTT 730 AB	408 5070	0.36	0.09 L7.5	-139.8	Deacon et al. (2014) Deacon et al. (2014)
NLTT 8245 AB	562	0.20	0.09	-169.1	Deacon et al. $(2014)$ Deacon et al. $(2014)$
NLTT 18587 AB	12200	0.44	0.08	-5.1	Deacon et al. (2014)
NLTT 19109 AB	362	0.20	0.08	-77.8	Deacon et al. (2014)
NLTT 22073 AB	776	0.44	0.08	-79.8	Deacon et al. (2014)
NLTT 26746 AB	661	0.20	L4	-	Deacon et al. (2014)
NLTT 27966 AB	630	0.14	L4	-	Deacon et al. (2014)
NLTT 29395 AB	671	0.36	0.08	-75.5	Deacon et al. (2014)
NLTT 30510 AB	962 487	0.44	0.07	-56.3	Deacon et al. (2014)
NLTT 31450 AB NLTT 38489 AB	487 418	0.20 0.20	L6 0.075	-63.1	Deacon et al. (2014) Deacon et al. (2014)
NLTT 39312 AB	713	0.44	0.08	-86.9	Deacon et al. (2014)
NLTT 44368 AB	7760	0.36	L1.5	-	Deacon et al. (2014)
NLTT 52268 AB	549	0.36	0.075	-86.6	Deacon et al. (2014)
NLTT 55219 AB	432	0.44	L5.5	-	Deacon et al. (2014)
PMI 13410+0542 AB	484	0.49	L4	-	Deacon et al. (2014)
PMI 13518+4157 AB	613	0.40	L1.5	-	Deacon et al. (2014)
PMI 221181005 AB	8892 949	0.44	L1.5 L9	-	Deacon et al. (2014)
PMI 23492+3458 AB LHS 6176 & ULAS J095047.28+011734.3	949 1400	0.44 0.28	T8	-	Deacon et al. (2014) Luhman et al. (2012)
G259-20 & 2MASS J17430860+8526594	650	0.28	18 L5	-	Høg et al. $(2000)$ , Luhman et al. $(2012)$
LHS 3421 & 2MASS J18525777570814	1500	0.40	-	_	van Leeuwen (2007), Hawley et al. (2012) van Leeuwen (2007), Hawley et al. (1996), Luhman et al. (201
LSPM J2010+0632 & 2MASS J20103539+0634367	2100	0.28	0.08	-18.7	Luhman et al. (2012)
2MASS J05254550-7425263 & 2MASS J05253876-7426008	2020	0.46	0.07	-28.1	Mužić et al. (2012)
2MASS J13480721-1344321 & 2MASS J13480290-1344071	1400	0.18	0.04	-9.1	Mužić et al. (2012)
NLTT 2274 & SDSS J004154.54+134135.5	483	0.20	0.06	-43.7	Faherty et al. (2010)
G73-26 & SDSS J020735.60+135556.3	2774	0.44	L2	-	Faherty et al. (2010)
G121-42 & 2MASS J12003292+2048513	5916 2685	0.20	0.09 0.02	-5.3 -4.8	Faherty et al. (2010)
G204-39 & SDSS J175805.46+463311.9 LP 213-67 <sup>a</sup>	2685	0.36 0.10	0.02	-4.8	Faherty et al. (2010) Gizis et al (2000), Close et al. (2003), Faherty et al. (2010)
Wolf 940 & ULAS 2146	400	0.10	0.03	-138.1	Burningham et al. $(2009)$ , Faherty et al. $(2003)$ , Faherty et al. $(2010)$
LP 261-75 & 2MASS J09510549+3558021	450	0.22	0.02	-17.2	Reid & Walkowicz (2006), Faherty et al. (2010)
GI 618.1 AB	1090	0.67	0.06	-65.1	Wilson et al. (2001), Faherty et al. (2010)
G124-62 & DENIS-P J1441-0945	1496	0.21	0.07	-17.3	Seifahrt et al. (2005), Faherty et al. (2010)
2MASS J12583501+4013083 & 2MASS J12583798+4014017	6700	0.11	0.09	-26.1	Radigan et al. (2009), Faherty et al. (2010)
FU Tau AB	800	0.05	0.015	-1.6	Luhman et al. (2009)
2M012650 AB	5100	0.095	0.092	3.0	Caballero (2009), Artigau et al. (2007)
2M1258+40 AB	6700	0.105	0.091	2.5	Caballero (2009), Radigan et al. (2009)
AU Mic & AT Mic AB LEHPM 494 & DE 002142 (K1 AB)	46400 1800	$0.45 \\ 0.103$	0.52 0.079	-7.7 8.0	Caballero (2009) Caballero (2007a,b) & (2009)
LEAF M 494 & DE 002142 (K1 AB) LP 655-23 & 2M 0430-08 (K2 AB)	450	0.26	0.079	-87.7	Caballero $(2007b)$ & $(2009)$
SE70 & SOri68	1700	0.045	0.005	-0.2	Caballero et al. (2006)
DENIS J055146.0-443412.2 AB	220	0.085	0.079	-53.5	Burgasser et al. (2007)
2MASS J11011926-7732383 AB	242	0.05	0.025	-9.1	Siegler et al. (2005), Burgasser et al. (2007)
Gliese 150.1 AB	2400	0.57	0.46	-191.7	Fischer & Marcy (1992)
Gliese 277 AB	550	0.39	0.27	-335.9	Fischer & Marcy (1992)
Gliese 589 AB	240	0.25	0.11	-201.0	Fischer & Marcy (1992)
Gliese 644 AC Gliese 669 AB	1730 210	0.33	0.09 0.20	-30.1 -501.3	Fischer & Marcy (1992) Fischer & Marcy (1992)
Gliese 669 AB Gliese 720 AB	210 2075	$0.30 \\ 0.53$	0.20 0.22	-501.3 -98.6	Fischer & Marcy (1992) Fischer & Marcy (1992)
Gliese 720 AB Gliese 745 AB	1300	0.53	0.22	-98.6	Fischer & Marcy (1992) Fischer & Marcy (1992)
G11000 , 10 11D	1000	0.42	0.27	-108.2	Fischer & Marcy (1992) Fischer & Marcy (1992)

<sup>1</sup> As appeared in reference paper.
<sup>2</sup> For spectral types later than L0 without mass determination in the literature, no mass has been asigned.
<sup>a</sup> B component is a binary M8+L0. Its total mass is larger than primary M6.4 mass.

Name SLoWPoKES	Separation (AU)	Total Mass <sup>1</sup> ( $M_{\odot}$ )	$U^1$ (10 <sup>33</sup> J)
	( - )	( )	( · · · · ·
SLW0020-15	1324	0.69	-329.3
SLW0250+19	26411	0.35	-2.7
SLW1521+26	15772	0.39	-6.5
SLW1540+13	13983	0.35	-4.5
SLW0721+35	2714	0.35	-22.3
SLW0903+06	7330	0.35	-7.9
SLW0935+51	3564	0.75	-124.4
SLW1204+19	994	0.30	-32.9
SLW0236-01	16955	0.34	-43.9
SLW0903+53	3326	0.43	-44.9
SLW1318+47	3031	0.39	-28.8
SLW1410+01	1299	0.50	-171.9
SLW1542+50	6125	0.29	-4.3
SLW1027+49	1960	0.31	-22.9
SLW1116+05	2618	0.42	-45.5
SLW1146+43	1589	0.43	-99.9
SLW1259+47	902	0.39	-94.5
SLW1121+58	1362	0.32	-50.4
SLW0336-05	440	0.30	-93.3
SLW1417+13	1211	0.39	-68.7
SLW1242+24	1561	0.30	-23.6
SLW0820+56	510	0.39	-268.2
SLW0105+15	538	0.31	-107.6
SLW1259+19	1975	0.24	-10.5
SLW1840+42	870	0.21	-22.8

Table A3.	Wide low	mass	Binaries	from	the	literature	(cont.): SLoWPoKES I.	
-----------	----------	------	----------	------	-----	------------	-----------------------	--

 $^{1}$  Binding energies are calculated using estimated masses as a function of spectral type (Kraus & Hillenbrand 2007). When spectral type not available, it was assumed to be an equal-mass binary, Dhital et al. (2010).