A PHOTO-HADRONIC MODEL OF THE LARGE SCALE JET OF PKS 0637-752

MASAAKI KUSUNOSE¹

Department of Physics, School of Science and Technology, Kwansei Gakuin University, Gakuen 2-1, Sanda, Hyogo, 669-1337, Japan

Fumio Takahara²

Department of Earth and Space Science, Graduate School of Science, Osaka University, Machikaneyama 1-1, Toyonaka, Osaka 560-0043, Japan

¹kusunose@kwansei.ac.jp

²takahara.fumio@wine.plala.or.jp

ABSTRACT

Strong X-ray emission from large scale jets of radio loud quasars still remains an open problem. Models based on inverse Compton scattering off CMB photons by relativistically beamed jets have recently been ruled out, since Fermi LAT observations for 3C 273 and PKS 0637-752 give the upper limit far below the model prediction. Synchrotron emission from a separate electron population with multi-hundred TeV energies remains a possibility although its origin is not well known. We examine a photo-hadronic origin of such high energy electrons/positrons, assuming that protons are accelerated up to 10^{19} eV and produce electrons/positrons through Bethe-Heitler process and photopion production. These secondary electrons/positrons are injected at sufficiently high energies and produce X-rays and γ -rays by synchrotron radiation without conflicting with the *Fermi* LAT upper limits. We find that the resultant spectrum well reproduces the X-ray observations from PKS 0637-752, if the proton power is at least $10^{49} \,\mathrm{erg \, s^{-1}}$, which is highly super-Eddington. It is noted that the X-ray emission originates primarily from leptons through Bethe-Heitler process, while leptons from photo-pion origin lose energy directly through synchrotron emission of multi-TeV photons rather than cascading. To avoid the overproduction of the optical flux, optical emission is primarily due to synchrotron emission of secondary leptons rather than primary electrons, or a mild degree of beaming of the jet is needed, if it is owing to the primary electrons. Proton synchrotron luminosity is a few orders of magnitude smaller.

Keywords: quasars: general — quasars: individual (PKS 0637-752) — galaxies: jets — X-rays: theory — radiation mechanisms: nonthermal

1. INTRODUCTION

Chandra X-ray observatory has found strong X-ray emission from large scale jets of many radio loud quasars. Some of them, most notorious, PKS 0637-752 (Schwartz et al. 2000; Chartes et al. 2000) and 3C 273 (Sambruna et al. 2001; Marshall et al. 2001), are hard to explain by synchrotron radiation from a high energy extension of radio-optical emitting electrons, since the observed X-ray flux is far above the extension from radio-optical spectra and since the X-ray spectrum is harder than the optical one. The most conventional synchrotron self-Compton (SSC) model requires a very small magnetic field strength, which means a large departure from equi-partition between magnetic field and relativistic electrons with an enormous jet power. The latter has been regarded unlikely. It is then considered that inverse Compton (IC) scattering of cosmic microwave background (CMB) photons may explain the X-ray emission provided that the jet is relativistic and makes a small angle with the line of sight (Tavecchio et al. 2000; Celotti et al. 2001). Both SSC and IC/CMB models predict that high energy extension of the X-ray spectrum reaches GeV energy range which can be detected with *Fermi* LAT (Georganopoulos et al. 2006). Recently, *Fermi* LAT observations have been reported to put upper limits of the γ -ray flux for the jets of 3C 273 (Meyer & Georganopoulos 2014) and PKS 0637-752 (Meyer et al. 2015). They are an order of magnitude lower than the SSC and IC/CMB predictions so that these models are incompatible with observations.

KUSUNOSE & TAKAHARA

In this situation, several alternative models should be considered. Within the leptonic scenario, a separate population of electrons from those emitting radio-optical photons, extending up to around 100 TeV is considered. Those electrons emit X-ray photons by synchrotron radiation. The existence of such an electron population is rather ad-hoc although not impossible. Its origin is usually considered a separate particle acceleration process from that for the radio-optical emitting population. However, it is hard to imagine such an efficient acceleration mechanism, since the high energy end of radio-optical emitting electrons is determined by the balance of acceleration and radiative cooling. Actually, for PKS 0637-752, radio, optical, and X-ray emissions are spatially coincident and concentrated in a few bright knots, the size of which is an order of kpc, and the broadband spectra imply a break around 10^{12} - 10^{13} Hz which is naturally due to radiative cooling across the source.

Alternatively, relativistic hadrons may be responsible for the X-ray emission. Bhattacharyya & Gupta (2016) and earlier Aharonian (2002) considered proton synchrotron emission assuming magnetic field stronger than 10 mG and a large energy density of accelerated protons up to more than 10 PeV. Although they argued that the proton and Poynting powers are modest, it is due to their adopted time scale. They assumed that the confinement time is as long as 10^7 - 10^8 years, which is a few orders of magnitude longer than the light crossing time of 10^3 - 10^4 years. Since the jet does not involve a large inertia nor a large confining pressure, we regard that the relevant time scale should be similar to the latter. Then, the required proton and Poynting powers become an order of $L_p \approx 10^{50}$ erg s⁻¹ and $L_{Poy} \approx 10^{49}$ erg s⁻¹, respectively. At the same time, the energy density of relativistic electrons becomes about six orders of magnitude smaller than that of the Poynting power.

Relativistic protons also contribute to X-ray and γ -ray emission through the production of high energy electrons and positrons by Bethe-Heitler and photo-pion processes. The latter processes were considered before the *Chandra* era by Mannheim et al. (1991) for a possible mechanism of the X-ray emission from hot spots of radio galaxies. Aharonian (2002) also examined these processes for the knot A1 of 3C 273 and concluded that they are too inefficient. But, the efficiency of these processes depends on the size of the knot as well as the infrared photon spectrum. In fact, the energy density of mm and sub-mm radiation in Aharonian (2002) is smaller than our model presented below. The proton models have been discussed for more compact emission regions of blazars and Bethe-Heitler process can contribute to the same order, depending on the soft photon spectral shape (Petropoulou & Mastichiadis 2015). Thus, in this paper, we consider both Bethe-Heitler and photo-pion processes and examine if these processes can explain the X-ray emission from PKS 0762-752.

In Section 2 we make a rough estimate of physical quantities of the X-ray emitting large scale jet of PKS 0637-752, whose redshift is 0.651. In Section 3 we formulate the problem, and in Section 4 numerical results are presented. In Section 5 we draw conclusions.

2. ROUGH ESTIMATE

We first make a rough estimate of the physical quantities in order to capture the essence of the problem. For simplicity, we assume a single uniform sphere of radius $R = R_{\rm kpc}$ kpc for the emission region and ignore effects of relativistic beaming and redshift for the time being. Although the emission region is divided into a few knots in reality, we here treat a combined emission region.

Observed spectra at radio through optical frequencies suggest that the synchrotron emission from primary electrons has a peak at infrared band around 10^{12} Hz with a luminosity $L_{\rm syn}$ about 3×10^{44} erg s⁻¹. Thus, energy density of synchrotron photons $u_{\rm syn}$ is about

$$u_{\rm syn} = \frac{3L_{\rm syn}}{4\pi R^2 c} \approx 3 \times 10^{-10} R_{\rm kpc}^{-2} \,\,{\rm erg} \,\,{\rm cm}^{-3}.$$
 (1)

The number density of photons at radio frequencies may be approximated by

$$\nu n_{\nu} \approx 10^{6} \left(\frac{\nu}{10^{10} \,\mathrm{Hz}}\right)^{-0.75} R_{\mathrm{kpc}}^{-2} \,\mathrm{cm}^{-3}$$
(2)

and that at optical frequencies

$$\nu n_{\nu} \approx 10^2 \left(\frac{\nu}{10^{14} \,\mathrm{Hz}}\right)^{-1.25} R_{\mathrm{kpc}}^{-2} \,\mathrm{cm}^{-3}.$$
 (3)

For the magnetic field strength of $B = B_{mG}$ mG, the energy density of magnetic field is

$$u_{\rm mag} = 4 \times 10^{-8} B_{\rm mG}^2 \ \rm erg \ \rm cm^{-3}, \tag{4}$$

and the Poynting power is estimated as

$$L_{\rm Poy} = \pi R^2 u_{\rm mag} c \approx 4 \times 10^{46} B_{\rm mG}^2 R_{\rm kpc}^2 \ {\rm erg \ s}^{-1}.$$
 (5)

The Lorentz factor of electrons ranges from $\gamma_{e,\min} \approx 2 \times 10^3 B_{\rm mG}^{-0.5} (\nu_{\rm min}/10^{10} \,{\rm Hz})^{0.5}$ to $\gamma_{e,\max} \approx 10^6 B_{\rm mG}^{-0.5}$ with a broken power law spectrum. The power law index of electrons is tentatively taken as 2.5 at low energies and 3.5 at high energies in accordance with the above photon spectra. The peak luminosity of $3 \times 10^{44} \,{\rm erg \, s^{-1}}$ at $10^{12} \,{\rm Hz}$ is emitted by primary electrons with $\gamma_{\rm br} \sim 2 \times 10^4 B_{\rm mG}^{-0.5}$ below which the number spectrum is given by $n_e(\gamma_e) = K_e \gamma_e^{-2.5}$. On the other hand, $L_{\rm syn}$ is given by $\sim (4\pi R^3/3) c\sigma_{\rm T} u_{\rm mag} \gamma_{\rm br}^2 n_e(\gamma_{\rm br}) \gamma_{\rm br}$, where $\sigma_{\rm T}$ is the Thomson cross section. From these relations we write K_e in terms of $\gamma_{\rm br}$, R, and B. The electron energy density is now given by $u_e \sim 2m_e c^2 K_e \gamma_{\rm min}^{-0.5}$ and estimated as

$$u_e \approx 8 \times 10^{-10} B_{\rm mG}^{-1.5} R_{\rm kpc}^{-3} \left(\frac{\nu_{\rm min}}{10^{10} {\rm Hz}}\right)^{-0.25} {\rm erg \ cm^{-3}}.$$
 (6)

It may seem that SSC luminosity can be large, if the magnetic field strength is smaller than 0.1 mG for a typical source size of 1 kpc. However, in this case, most of the inverse Compton emission is produced in the MeV-GeV range. To reproduce the observed X-ray flux, magnetic field needs to be as small as 0.01 mG. In this case, the kinetic power of electrons given by

$$L_e = \frac{4\pi R^3 u_e}{3} \frac{c}{3R} \approx 3 \times 10^{44} B_{\rm mG}^{-1.5} R_{\rm kpc}^{-1} \left(\frac{\nu_{\rm min}}{10^{10} \rm Hz}\right)^{-0.25} \rm \ erg \ s^{-1}$$
(7)

would become very large, i.e., $L_e \sim 3 \times 10^{47}$ erg s⁻¹ for B = 0.01 mG and $\nu_{\rm min} = 10$ GHz. Here, we take the escape time of electrons as 3R/c. Historically, for this reason, the beamed IC/CMB model was proposed, but as noted in Section 1, this model is now regarded unlikely. The minimum power for explaining the radio-optical flux is realized at $B_{\rm mG} \approx 0.2$ for $R_{\rm kpc} = 1$ with $L_{\rm Poy} \approx L_e \approx 2 \times 10^{45}$ erg s⁻¹.

Theoretically, the break energy of the electron energy distribution, γ_b , is determined by the balance between synchrotron cooling and escape; if we equate the cooling time with escape time, we obtain

$$\gamma_b \approx 3 \times 10^3 B_{\rm mG}^{-2} R_{\rm kpc}^{-1}.$$
 (8)

If the break corresponds to the break of radio-optical spectrum at 10^{12} Hz, we obtain the field strength of around 0.2 mG for R = 1 kpc. These considerations lead to $B_{\rm mG} \approx 0.1 - 0.3$ as an appropriate choice.

The maximum possible Lorentz factor of electrons is estimated by equating the cooling time with the gyrotime and given by

$$\gamma_{e,\lim} \approx 10^9 B_{\rm mG}^{-1/2}.$$
(9)

Thus, in principle it is possible to obtain γ_e as large as 10^8 with which electrons emit synchrotron X-rays. However, since the observed X-ray spectrum is much flatter than the optical spectrum, such a high energy population should be separate from radio-optical emitting one and the acceleration mechanism should be very efficient and distinct. Alternatively, such electrons may be supplied from photo-hadronic processes. It should be noted that AGN jets are composed of protons and electrons/positrons and the inertia is likely to be dominated by protons (Uchiyama et al. 2005), while the existence of electron-positron pairs is also suggested by various analysis of observations. Proton acceleration may also naturally take place and in principle the maximum energy of protons can be as large as 10^{20} eV for 1 mG field and 1 kpc size.

Two photo-hadronic processes can provide secondary high energy electrons/positrons, i.e., photo-pion production process and Bethe-Heitler process. The former is through strong interaction with the cross section of about 3×10^{-28} cm² and the threshold energy of

$$\gamma_{p,\text{th}} \approx m_{\pi} c^2 \epsilon_{\text{soft}}^{-1} = 3 \times 10^{12} \left(\frac{\nu_{\text{soft}}}{10^{10} \text{Hz}}\right)^{-1},$$
(10)

where $\epsilon_{\text{soft}} = h\nu_{\text{soft}}$ is the energy of a target photon. Thus, for $\gamma_p = 10^{10}$, the energy of target photons should be larger than 3×10^{12} Hz with the number density about 10^5 cm⁻³ for $R_{\text{kpc}} = 1$. Thus, a proton interaction probability is around 0.1 for rectilinear propagation. Charged pions decay to produce electrons and positrons, while neutral pions decay into two γ -rays, which interact with soft photons to produce electron-positron pairs. About 5 % of the inelastic energy goes into electron/positrons. This is because pion mass is about 15 % of proton mass, so that about 15 % of proton energy goes to pions near the threshold. This energy is further distributed to 4 leptons almost equally, (e.g., Kelner & Aharonian 2008; Dermer & Menon 2009). Considering this, we estimate 0.5 % of the proton power can be used to produce electrons and positrons with the Lorentz factor of around 2.5×10^{11} , which subsequently radiate synchrotron radiation below the TeV energy region for B = 1 mG. While photons with energy higher than TeV is optically thick to photon-photon pair production, most synchrotron photons are emitted below TeV and pair cascade process does not much develop. Since these electrons/positrons rapidly cool to make the energy distribution of a power law with an index of -2, the resultant photon energy spectrum is a power law with an index of -0.5 and the

KUSUNOSE & TAKAHARA

X-ray luminosity is four orders of magnitudes smaller than the TeV luminosity. Thus, if we would explain the X-ray observations with this mechanism, the predicted GeV luminosity becomes around 3×10^{47} erg s⁻¹, which exceeds the *Fermi* LAT upper limit. Required proton power is uncomfortably large amounting to 3×10^{51} erg s⁻¹. Higher energy protons exacerbate the problem and lower energy protons have a negligibly small interaction probability.

Bethe-Heitler process has a larger cross section of 3×10^{-27} cm² and the lower threshold energy of

$$\gamma_{p,\text{th}} = m_e c^2 \epsilon_{\text{soft}}^{-1} = 3 \times 10^{10} \left(\frac{\nu_{\text{soft}}}{10^{10} \,\text{Hz}}\right)^{-1},\tag{11}$$

but with a lower efficiency of energy transfer to electrons and positrons. For $\gamma_p = 10^{10}$, target photon energy is larger than 3×10^{10} Hz with the number density 5×10^5 cm⁻³ for $R_{\rm kpc} = 1$, and on average a proton produces 5 electron-positron pairs before it escapes from the region. Taking the efficiency of 0.001, 0.5% of the proton power can be used to pair production, roughly the same order as the photo-pion production. In this case, however, the injection Lorentz factor of electrons and positrons is around $\gamma_e \sim \gamma_p = 10^{10}$ and the synchrotron frequency is peaked at 100MeV for B = 1 mG. Since the resultant synchrotron spectrum becomes a power law with an index of -0.5, the X-ray luminosity is about two orders of magnitudes lower than the 100 MeV luminosity. The required proton power is around 10^{49} erg s⁻¹, which is very large but not inconceivable considering the Poynting power is an order of 4×10^{46} erg s⁻¹. When the magnetic field strength is 0.1 mG, the required proton power is 3×10^{48} erg s⁻¹, because the beak frequency of synchrotron radiation by secondary leptons decreases as *B* decreases. The power of primary electrons becomes 10^{46} erg s⁻¹ while the Poynting power is 4×10^{44} erg s⁻¹. Thus we regard about B = 0.1 mG is a best guess. The proton power $\sim 10^{49}$ erg s⁻¹ estimated above is $\sim 120L_{\rm Edd}$, where $L_{\rm Edd}$ is the Eddington luminosity with the black hole mass $M_{\rm BH} = 6.5 \times 10^8 M_{\odot}$ (Liu et al. 2006). It is to be noted that $M_{\rm BH} = 7.8 \times 10^9 M_{\odot}$ has been reported by Gu et al. (2001). For this value of $M_{\rm BH}$, the proton power is $\sim 10L_{\rm Edd}$.

Somewhat lower energy protons also contribute to Bethe-Heitler process; although the interaction probability becomes lower, the injection Lorentz factor also becomes smaller, which makes the synchrotron peak lower. For example, for $\gamma_p = 10^9$, the target photon energy is above 3×10^{11} Hz with the number density of 10^5 cm⁻³, and the interaction probability of a proton becomes 1. Thus 0.1% of the proton power is available. The injection Lorentz factor of electrons/positrons is also 10^9 , which emit synchrotron radiation at 1 MeV for B = 1 mG or 0.1 MeV for B = 0.1 mG. So the proton power of 3×10^{48} erg s⁻¹ gives rise to the observed X-ray luminosity.

It is to be noted that for a larger $R_{\rm kpc}$ the interaction probability of protons becomes small and required proton power accordingly increases; a larger $R_{\rm kpc}$ is unfavorable for the photo-hadronic model. For these parameters, proton synchrotron luminosity is a few orders of magnitude smaller than the synchrotron luminosity of secondary pairs. Its peak is at 10¹⁹ Hz for $B = 0.1 \,\mathrm{mG}$.

Since the resultant emission spectra depend on details of the secondary electron/positron spectra and resultant radiative cooling, we numerically investigate such details in the next section. Based on the present investigation, in this paper, we concentrate on Bethe-Heitler process.

3. THE MODEL

We adopt a single zone model in which the size of the emission region of R around 1 kpc, magnetic field of B around 0.1 mG, and the proton spectrum is

$$n_p(\gamma_p) = K_p \gamma^{-p},\tag{12}$$

for $\gamma_{p,\min} \leq \gamma_p \leq \gamma_{p,\max}$. Canonically we take p = 2, $\gamma_{p,\min} = 1$, and $\gamma_{p,\max} = 10^{10}$. Since photo-hadronic processes work only for large values of γ_p , the value of $\gamma_{p,\min}$ does not affect the resultant spectrum but only affects the energy density of protons logarithmically. If proton energy distribution is concentrated in the range near $\gamma_{p,\max}$, the power requirement below will be relieved by an order of magnitude. Note that the estimates of the proton power and proton energy density given in the previous section are those for such a high energy population and an order of magnitude lower than those for $\gamma_{p,\min} = 1$. In contrast $\gamma_{p,\max}$ critically affects the results. The energy density of protons is

$$u_p = 10^{-3} K_p \ln(\gamma_{p,\text{max}}/\gamma_{p,\text{min}}) \text{ erg cm}^{-3}.$$
 (13)

The proton power is

$$L_p = \frac{4\pi R^3 u_p}{3} \frac{c}{3R} \approx 4 \times 10^{50} K_p \ln(\gamma_{p,\text{max}}/\gamma_{p,\text{min}}) R_{\text{kpc}}^2 \text{ erg s}^{-1},$$
(14)

where we take the escape time of 3R/c.

The target photon spectra of photo-pion and Bethe-Heitler processes are based on the observed radio to optical photons, taking into account of the cosmological redshift of 0.651. Primary electrons responsible for the radio-optical

The emission by high energy leptons produced by the hadronic processes is calculated for the lepton spectrum obtained by solving the kinetic equation given by

$$\frac{dn_e(\gamma_e)}{dt} = q_{\rm BH}(\gamma_e) + q_{\rm pp}(\gamma_e) - \frac{cn_e(\gamma_e)}{3R} - \frac{d}{d\gamma_e}[\dot{\gamma}_e n_e(\gamma_e)],\tag{15}$$

where $n_e(\gamma_e)$ is the lepton density per unit interval of γ_e . The lepton injection rate is denoted by $q_{\rm BH}(\gamma_e)$ for Bethe-Heitler process, which is calculated according to the formulation given by Kelner & Aharonian (2008), using a given proton spectrum with equation (12). Lepton production via photo-pion processes is denoted by $q_{\rm pp}(\gamma_e)$. However, we do not include this term in numerical calculations because the leptons produced by photo-pion processes do not contribute much to the X-ray emission. Here $\dot{\gamma}_e$ denotes radiative cooling through synchrotron radiation and inverse Compton scattering. We also set the lepton escape time to be 3R/c. Using the steady solution of equation (15), we calculate the emission spectra through synchrotron radiation and inverse Compton scattering.

4. RESULTS

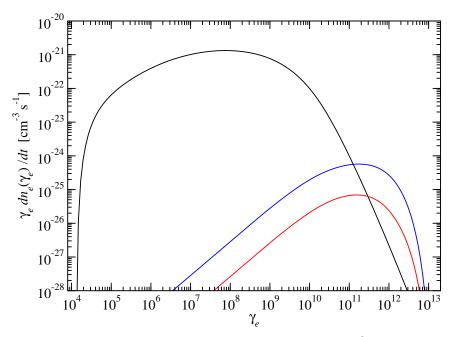


Figure 1. The production spectrum of electrons and positrons for p = 2 and $K_p = 1$ cm⁻³. The synchrotron radiation spectrum by primary electrons for R = 1 kpc and B = 0.1 mG (Fig. 3) is used as a target photon spectrum in lepton production. The black line shows the pair production rate by Bethe-Heitler process, the red and blue lines show the electron and positron production rates, respectively, by photo-pion process.

In Figure 1 we show the production spectrum of electrons and positrons through Bethe-Heitler and photo-pion processes for a photon field relevant to PKS 0637-752 jet for the fiducial case $R_{\rm kpc} = 1$ and $B_{\rm mG} = 0.1$ with p = 2 and $K_p = 1$ cm⁻³. The pair production rate is calculated based on Kelner & Aharonian (2008). The target photons are synchrotron radiation by primary electrons, the spectra of which are shown in Figure 3 for various parameters. Figure 1 and Table 1 below do not include pair production via the decay of neutral pions. The gamma-rays produced by the decay of neutral pions have energy comparable to the energy of electrons/positrons produced by charged pions. In collisions with soft photons the gamma-rays produce electron-positron pairs, and these pairs contribute mainly to TeV emission. As we described in Section 2, the production spectrum by Bethe-Heitler process has a rather broad number

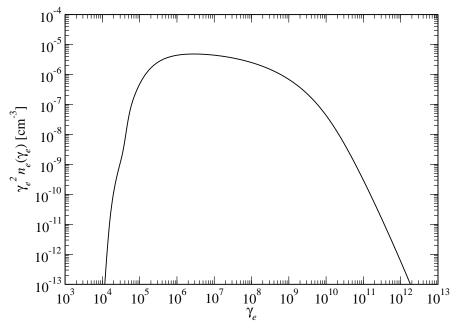


Figure 2. The lepton energy spectrum for R = 1 kpc, B = 0.1 mG, and p = 2. The spectrum is calculated by equation (15) for a steady state. The injection of leptons is by Bethe-Heitler process.

spectrum centered on $10^6 < \gamma_e < 10^{10}$, while those through photo-pion production have a peak at $\gamma_e \approx 10^{11} \cdot 10^{12}$. The energy injection rate for both processes concentrates on the high energy ends, with the Bethe-Heitler process being an order of magnitude larger than that for the photo-pion production. For $\gamma_e \gtrsim 10^{11.5}$, photo-pion processes dominate the Bethe-Heitler process. Leptons with $\gamma_e \gtrsim 10^{11.5}$ emit synchrotron radiation at $\nu \gtrsim 10^{25}$ Hz and do not contribute to X-ray emission that is our interest in this paper.

The resultant steady state electron/positron energy spectrum is shown in Figure 2 for $R_{\rm kpc} = 1$, $B_{\rm mG} = 0.1$, and p = 2. The value of K_p is taken as 8.8×10^{-3} cm⁻³ to reproduce the observed X-ray flux. The proton power amounts to 5×10^{49} erg s⁻¹. Although this seems to be too large, it can be reduced by an order of magnitude if $\gamma_{p,\min}$ is large enough or if the spectral index of protons is less than 2, i.e., when the energy of relativistic protons is concentrated in the high energy end. We tabulate in Table 1 the pair production rates for p = 2 and 1.8.

The resultant photon spectra are shown in Figure 3. As is seen, while an overall spectral shape is well reproduced, optical flux at 5×10^{14} Hz tends to be overproduced. At this frequency primary electrons and secondary pairs equally contribute and the resultant combined flux is a factor of two higher than the observed one. This is due to radiative cooling of secondary pairs and rather a general feature. For a range of the magnetic field strength this feature persists in the present model. Possible way out from this problem is discussed later. When the magnetic field becomes smaller, inverse Compton scattering of radio-optical synchrotron photons by primary electrons (SSC) becomes larger. If the magnetic field is as small as 20μ G, SSC can work as an X-ray emission mechanism. In this case, however, the electron power is as large as 3×10^{47} erg s⁻¹ with a large deviation from equi-partition. Furthermore, excessive production of optical photons by IC is inevitable. Thus, SSC model does not work.

The secondary pairs scatter the synchrotron photons emitted by the primary electrons. This IC component does not affect the emission below $\sim 10^{24}$ Hz but the peak in νF_{ν} appears in the TeV band. The IC component is not much affected by the magnetic field strength because the spectra of the (radio-optical) soft photons and the secondary pairs are fixed. It is to be noted that our model does not include the absorption of γ -rays by extragalactic background light. The TeV bump will be hard to be observed by CTA, because the expected flux is lower than the lower limit of CTA.

We also examined a smaller size of $R_{\rm kpc} = 0.1$ and applied to the knot WK8.9 as shown in Figure 4. When the magnetic field is $B_{\rm mG} = 0.3$, $K_p = 0.18$ cm⁻³ can reproduce the radio-optical and X-ray spectra, although overproduction of optical photons still persists. The proton power is around 10^{49} erg s⁻¹.

For a larger value of R, the required proton power increases; for example for $R_{\rm kpc} = 5$, $K_p = 10^{-3}$ cm⁻³ is needed amounting to $L_p = 10^{50}$ erg s⁻¹. Thus, as for the emission region size, a small radius is favored in the energetics of protons. These numerical results are consistent with a rather simple and optimistic estimate made in the previous section. The predicted photon spectra show a roll-over at 10 MeV-GeV range and are compatible with the reported

Table 1. Pair Production Rate for R = 1 kpc and B = 0.1 mG

	p	= 2	p = 1.8
	\dot{n}_{\pm}	q_{\pm}	\dot{n}_{\pm} q_{\pm}
	$({\rm cm}^{-3} {\rm ~s}^{-1})$	$({\rm erg} {\rm ~cm}^{-3} {\rm ~s}^{-1})$	$(cm^{-3} s^{-1})$ $(erg cm^{-3} s^{-1})$
	9.4×10^{-21}	4.0×10^{-18}	4.8×10^{-19} 3.2×10^{-16}
e^-	2.6×10^{-25}	5.4×10^{-20}	1.9×10^{-23} 3.9×10^{-18}
e^+	2.4×10^{-24}	5.5×10^{-19}	1.5×10^{-22} 4.0×10^{-17}

NOTE— \dot{n}_{\pm} : the electron/positron production rate per unit volume, q_{\pm} : the energy production rate per unit volume in electron/positron production. B-H: Bethe-Heitler pair production, e^- and e^+ : photo-pion processes. $K_p = 1$ cm⁻³, $\gamma_{p,\min} = 1$, and $\gamma_{p,\max} = 10^{10}$ are assumed. All the values in the table are proportional to K_p .

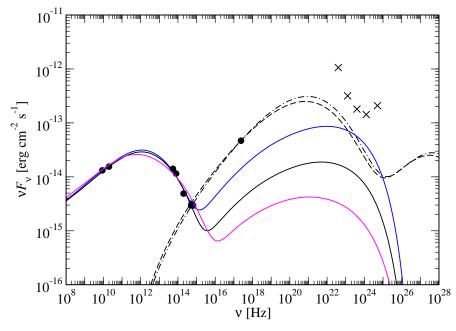


Figure 3. The emission spectrum of PKS 0637-0752. The black filled circles and crosses are data taken from Meyer et al. (2015) and the crosses show the *Fermi* upper limit. Models are calculated for R = 1 kpc. Solid lines are synchrotron radiation and SSC by primary electrons. The bumps above ~ 10^{15} - 10^{16} Hz of the solid lines are SSC components. The blue solid line is for B = 0.05 mG, the black solid line is for B = 0.1 mG, and the magenta solid line for B = 0.2 mG. Dashed and dot-dashed lines are emission by secondary pairs. The dashed line is for p = 2 and $K_p = 8.8 \times 10^{-3}$ cm⁻³ and the dot-dashed line is for p = 1.8 and $K_p = 1.3 \times 10^{-4}$ cm⁻³. These spectra (dashed and dot-dashed) are calculated with B = 0.1 mG. The bumps above ~ 10^{26} Hz are produced by inverse Compton scattering of radio-optical photons off the secondary pairs produced by the Bethe-Heitler process.

Fermi upper limits. Since the spectra are rather flat, the real problem is in the low energy end of the synchrotron emission. We mostly skipped the contribution from electrons/positrons of photo-pion origin. They contribute mostly in the TeV range with roughly similar luminosity to X-rays so that they do not affect the X-ray spectrum and the *Fermi* upper limit. When the maximum energy of protons is not so large, this component can be totally ignored.

Since the overproduction of optical flux is rather general, we consider the reduction of the emission from the primary electrons. In the above models we assumed the injection spectrum with the exponential cutoff. When we assume the power-law injection spectrum without the exponential cutoff, the optical emission is mainly from the secondary pairs. Our numerical result is shown in Figure 5. Such an abrupt super-exponential cutoff of primary electron energy distribution may not be unlikely, when the acceleration is limited by cooling (Kirk et al. 1998).

An alternative idea to reduce the overproduction of the optical flux is taking into account a mild relativistic beaming.

KUSUNOSE & TAKAHARA

In this case, the photo-hadronic rates become less frequent by a factor of $\delta^{3.75}$ due to the beaming effects for the same value of γ_p , where δ is the beaming factor. (The scaling of $\delta^{3.75}$ is obtained as follows. The observed frequency ν_{obs} and the frequency in the source ν_s are related by $\nu_{obs} = \delta \nu_s$. The photon density at ν_{obs} is given by $\nu_{obs} n_{\nu_{obs}} = \delta^3 \nu_s n_{\nu_s} = A \nu_{obs}^{-0.75} = A \delta^{-0.75} \nu_s^{-0.75}$, where A is a constant. Then $\nu_s n_{\nu_s} = A \delta^{-3.75} \nu_s^{-0.75}$ follows.) However, the source frame X-ray luminosity also decreases by a factor of δ^4 , so that the required proton power in the source frame does not much change, i.e., proportional to $\delta^{0.25}$. The required kinetic power of protons increases by a factor of δ^2 , if we set the bulk Lorentz factor Γ of the knot equal to δ . The results for $R_{\rm kpc} = 1$ and $B_{\rm mG} = 0.1$ are shown in Figure 6 for $\delta = 3$. As is seen, the overproduction of the optical flux can be avoided in this case as well. The appropriate value of $K_p = 10^{-2}$ cm⁻³ is similar to the non-beamed case, so that the required proton power becomes as high as 10^{51} erg s⁻¹, which seems to be unlikely. However, we note that milder value of δ may reproduce the observed spectra , if the uncertainty of the ultraviolet flux exists by a factor of 1.5 or so.

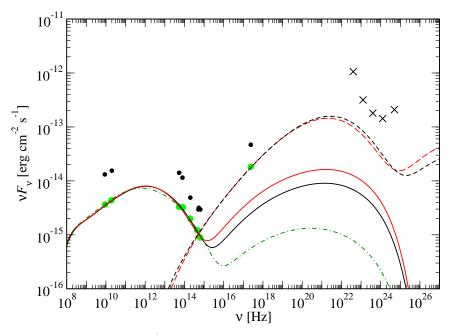


Figure 4. Emission spectrum of the knot WK8.9 (the data are shown by filled green circles taken from Meyer et al. (2015)). The size of the emission region is assumed to be 0.1 kpc. The red lines (solid and dashed) are for B = 0.3 mG, and the black lines (solid and dashed) are for B = 0.4 mG. For B = 1 mG, only synchrotron radiation and SSC by primary electrons is shown by the green dot-dashed line. To calculate the emission from pairs produced by Bethe-Heitler process, $K_p = 0.18$ and 0.2 cm^{-3} are assumed for B = 0.3 and 0.4 mG, respectively.

5. CONCLUSION

We examined the photo-hadronic model of the X-ray emission from large scale jets of radio loud quasars specifically PKS 0637-752 and have found that Bethe-Heitler process is effective for the high energy electron/positron injection. Electrons and positrons from photo-pion production mainly radiate multi-TeV photons by synchrotron radiation and do not much contribute to X-ray emission. For an appropriate choice of parameters such as R = 1 kpc and B = 0.1mG, the required proton power is an order of 10^{49} erg s⁻¹, which is ~ $120L_{\rm Edd}$ for $M_{\rm BH} = 6.5 \times 10^8 M_{\odot}$, when the energy density of protons is concentrated in the region of $\gamma_p = 10^9$ - 10^{10} . Cooling tail of these electrons and positrons radiate optical synchrotron emission, separate from the primary electrons. To avoid the overproduction of opticalultraviolet flux, either the energy distribution of the primary electrons has a super-exponential cutoff or a mild degree of the relativistic beaming effect ($\delta \sim 3$) appears. For the latter case, the required proton power tends to be large. The Poynting and primary electron powers remain moderate. Because the value of the beaming factor is not strongly constrained (e.g., Meyer et al. 2015), further work is needed to determine which mechanism is applicable to reduce the optical synchrotron emission.

Proton synchrotron radiation is a few orders of magnitude smaller than the photo-hadronic model prediction. Thus, photo-proton model is an alternative option to explain the strong X-ray emission from large scale jets.

The black hole mass of PKS0627-752 given by Liu et al. (2006) is $6.5 \times 10^8 M_{\odot}$. On the other hand, Gu et al. (2001)

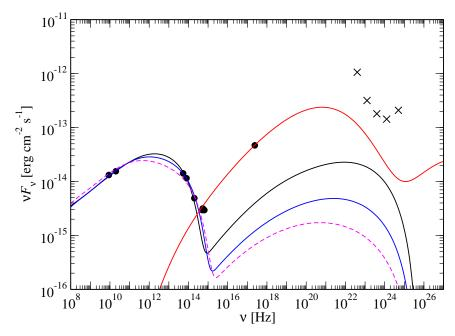


Figure 5. The injection of primary electrons without exponential cutoff is assumed for R = 1 kpc. The black line is for B = 0.1 mG, the blue line is for B = 0.2 mG, and the magenta line is for B = 0.3 mG. The red line is the emission from pairs produced by Bethe-Heitler pair production for B = 0.1 mG and $K_p = 8 \times 10^{-3}$ cm⁻³.

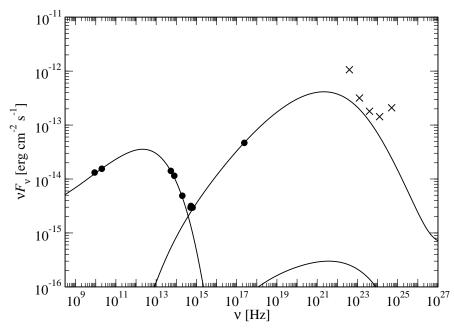


Figure 6. Beaming factor $\delta = 3$ is assumed for R = 1 kpc and B = 0.1 mG. To calculate X-ray emission, $K_p = 1.1 \times 10^{-2}$ cm⁻³ is assumed.

gives $7.8 \times 10^9 M_{\odot}$. The Eddington luminosity is $\sim 8.2 \times 10^{46}$ erg s⁻¹ and $\sim 9.8 \times 10^{47}$ erg s⁻¹ for $M_{\rm BH} = 6.5 \times 10^8 M_{\odot}$ and $7.8 \times 10^9 M_{\odot}$, respectively. Thus 10^{49} erg s⁻¹ is ~ 10 - 100 times larger than the Eddington luminosity. As for other AGNs, very luminous AGNs have been observed. For example, Ghisellini et al. (2009) showed that S5 0014+813 has $\nu L_{\nu} \sim 10^{48}$ erg s⁻¹ in the optical and this corresponds to $0.17L_{\rm Edd}$ for $M_{\rm BH} = 4 \times 10^{10} M_{\odot}$. Some authors, e.g., Sądowski & Narayan (2016), on the other hand, performed radiation magnetohydrodynamical simulation of super-Eddington mass accretion. In view of uncertainties of mass estimation and theoretical possibility of super-Eddington jet power, we believe our model is still viable, although the required proton power is very large.

Finally, our model predicts TeV emission by inverse Compton scattering of radio-optical photons off pairs produced by the Bethe-Heitler process. Emission by electrons/positrons produced by photo-pion processes will also contribute to TeV emission.

We are grateful to the referee for useful comments that improved the manuscript considerably.

REFERENCES

- Aharonian, F. A. 2002, MNRAS, 332, 215
- Bhattacharyya, W., & Gupta, N. 2016, ApJ, 817, 11
- Celotti, A., Ghisellini, G., & Chiaberge, M. 2001, MNRAS, 321, L3
- Chartas, G., Worrall, D. M., Birkinshaw, M., et al. 2000, ApJ, 542, 655
- Dermer, C. D., & Menon, G. 2009, High energy Radiation From Black Holes (Princeton, Princeton University Press)
- Georganopoulos, M., Perlman, E. S., Kazanas, D. & McEnery, J. 2006, ApJL, 653, L5
- Ghisellini, G., Foschini, L., Volonteri, M., et al. 2009, MNRAS, 399, L24
- Gu, M., Cao, X., & Jian, D. R. 2001, MNRAS, 327, 1111
- Kelner, S. R., & Aharonian, F. A. 2008, PhRvD, 78, 034013
- Kirk, J. G., Rieger, F. M., & Mastichiadis, A. 1998, A&A, 333, 452
- Liu, Y., Jian, D. R., & Gu, M. F. 2006, ApJ, 637, 669
- Mannheim, K., Krülls, W. M. & Biermann, P. L. 1991, A&A, 251, 723

- Marshall, H. L., Harris, D. E., Grimes, J. P., et al. 2001, ApJL, 549, L167
- Meyer, E. T., & Georganopoulos, M. 2014, ApJL, 780, L27
- Meyer, E. T., Georganopoulos, M., Sparks, W. B., et al. 2015, ApJ, 805, 154
- Petropoulou, M., & Mastichiadis, A. 2015, MNRAS, 447, 36
- Sądowski, A., & Narayan, R. 2016, MNRAS, 456, 3929
- Sambruna, R. M. Urry, C. M., Tavecchio, F., et al. 2001, ApJL, 549, L161
- Schwartz, D. A., Marshall, H. L., Lovell, J. E., et al. 2000, ApJL, 540, L69
- Tavecchio, F., Maraschi, L., Sambruna, R. M., & Urry, C. M. 2000, ApJL, 544, L23
- Uchiyama, Y., Urry, C. M., Van Duyne, J., et al. 2005, ApJL, $631,\,L113$