DYNAMICAL FRICTION AND THE EVOLUTION OF SUPERMASSIVE BLACK HOLE BINARIES: THE FINAL HUNDRED-PARSEC PROBLEM

FANI DOSOPOULOU AND FABIO ANTONINI

Center for Interdisciplinary Exploration and Research in Astrophysics (CIERA) and Department of Physics and Astrophysics, Northwestern University, Evanston, IL 60208

Draft version April 5, 2017

ABSTRACT

The supermassive black holes originally in the nuclei of two merging galaxies will form a binary in the remnant core. The early evolution of the massive binary is driven by dynamical friction before the binary becomes "hard" and eventually reaches coalescence through gravitational wave emission. We consider the dynamical friction evolution of massive binaries consisting of a secondary hole orbiting inside a stellar cusp dominated by a more massive central black hole. In our treatment we include the frictional force from stars moving faster than the inspiralling object which is neglected in the standard Chandrasekhar's treatment. We show that the binary eccentricity increases if the stellar cusp density profile rises less steeply than $\rho \propto r^{-2}$. In cusps shallower than $\rho \propto r^{-1}$ the frictional timescale can become very long due to the deficit of stars moving slower than the massive body. Although including the fast stars increases the decay rate, low mass-ratio binaries $(q \lesssim 10^{-3})$ in sufficiently massive galaxies have decay timescales longer than one Hubble time. During such minor mergers the secondary hole stalls on an eccentric orbit at a distance of order one tenth the influence radius of the primary hole (i.e., $\approx 10-100$ pc for massive ellipticals). We calculate the expected number of stalled satellites as a function of the host galaxy mass, and show that the brightest cluster galaxies should have $\gtrsim 1$ of such satellites orbiting within their cores. Our results could provide an explanation to a number of observations, which include multiple nuclei in core ellipticals, off-center AGNs and eccentric nuclear disks.

Subject headings: Galaxies: nuclei - Supermassive black holes - Stars: kinematics and dynamics

1. INTRODUCTION

A massive object moving through a cluster of lighter stars suffers a net deceleration along the direction of its motion known as dynamical friction. Dynamical friction can be understood as the drag induced on a test particle by the overdensity (i.e., the gravitational wake) that is raised behind it by the deflection of stars (Danby & Camm 1957; Kalnajs 1972; Mulder 1983; Weinberg 1986). Dynamical friction is one of the most fundamental processes in astrophysics and its understanding is arguably the most important contribution of Chandrasekhar to stellar dynamics (Chandrasekhar Dynamical friction plays a key role in the evolution of supermassive black hole (SMBH) binaries (e.g., Merritt 2006), galaxies (e.g., van den Bosch et al. 1999), star clusters (e.g., Alessandrini et al. 2014), binary star cores in the common envelope phase of evolution (e.g., Paczynski 1976), and protoplanet migration (e.g., Ostriker 1999).

Chandrasekhar describes dynamical friction as the systematic decelerating effect of the fluctuating field of force acting on a star in motion. By assuming that the unperturbed motion of the test body was linear and unaccelerated, and that the field-star distribution was infinite and homogeneous spatially and isotropic in velocity space, Chandrasekhar derived an explicit formula for the dynamical friction force (Chandrasekhar 1943)

$$\boldsymbol{F}_{df} = -4\pi G^2 \frac{\boldsymbol{v}}{v^3} (m + m_{\star}) \ln \Lambda \int_0^v dv_{\star} 4\pi f(v_{\star}) v_{\star}^2, \quad (1)$$

where m_{\star} denotes the mass of the field stars, m the mass of the test body, v its velocity, G the gravitational constant, $\ln \Lambda$ the Coulomb logarithm, and $f(v_{\star})$ the stellar velocity distribution function. Clearly, Equation (1) implies that only stars with velocity $v_{\star} < v$, i.e., that move slower than the test body, contribute to the decelerating force. Although Equation (1) has been shown to describe remarkably well a variety of systems (e.g., Spinnato et al. 2003; Baumgardt et al. 2006), deviations from the standard theory are also known to exist (e.g., Tremaine & Weinberg 1984; Read et al. 2006: Gualandris & Merritt 2008: Antonini & Merritt 2012: Arca-Sedda & Capuzzo-Dolcetta 2014: Petts et al. 2016). The motivation for the work described in this paper is the existence of physically interesting models of galactic nuclei in which Equation (1) leads to erroneous results because the usual simplifying assumptions that lead to neglect the contribution of stars with large velocities $(v_{\star} > v)$ appear to break down.

In this paper we present a comprehensive study of dynamical friction in the nuclei of galaxies containing a SMBH. We derive the dynamical friction coefficients which describe the orbit-averaged time evolution of the energy and angular momentum of a test star near a SMBH. We do this by using the proper field star velocity distribution (as opposed to, say, a Maxwellian), and including the contribution of the fast stars to the frictional force that was ignored in previous treatments of this problem. More specifically, analytical techniques and N-body simulations are used to test two predictions that the standard Chandrasekhar's treatment

FaniDosopoulou2012@u.northwestern.edu,fabio.antonini@northwestern.ed

makes about the evolution of a massive body moving near a SMBH. Assuming that the density of field stars follows $\rho(r) \sim r^{-\gamma}$, then Equation (1) predicts that (Antonini & Merritt 2012): (i) the dynamical friction force goes to zero as $\gamma \to 1/2$, (ii) the eccentricity is conserved for $\gamma = 3/2$, while dynamical friction tends to circularize orbits for $\gamma > 3/2$ and make them more eccentric for $\gamma < 3/2$. Compared to previous work (e.g. Antonini & Merritt 2012) we study the evolution of massive binaries in models with a wide range of density profiles and binary mass ratios and consider for the first time the effect of the friction from fast stars to the evolution of the binary eccentricity. Moreover, in our paper the binary evolution equations are first derived using a perturbation approach based on the varying conic method of Lagrange (e.g., Dosopoulou & Kalogera 2016a) and then orbit-averaged (e.g., Dosopoulou & Kalogera 2016b).

Predictions (i) and (ii) can be easily understood based on Equation (1), and noting that the distribution function which corresponds to an isotropic and spherical cluster of stars near a SMBH is $f(E) \propto |E|^{\gamma - 3/2} / \Gamma(\gamma - 1/2)$ [see also Equation (10) below], with E the orbital energy. The previous expression shows that as $\gamma \to 1/2$ all stars have zero energy with respect to the SMBH, i.e., the distribution function tends to a delta function which peaks at the local escape velocity. Under these conditions, Equation (1) implies that the dynamical friction force is zero, since there are no stars locally that move slower than the test star. Point (ii) is also easily shown to be true. For $\gamma = 3/2$, f(E) = const. Equation (1) in this case shows that the dynamical friction force is independent of radius and reduces to a linear deceleration drag $\mathbf{F}_{df} = -\text{const} \cdot \mathbf{v}$ along the orbit. This implies that the orbital eccentricity of a massive body will remain unchanged during its motion. For steeper profiles, because the phase-space density is higher than average at periapsis the additional drag there tends to circularize the orbit, while for shallower profiles the higher phasespace density at apoapsis tends to make the orbit more eccentric.

Our calculations show that the evolution of the test mass can be significantly affected by the frictional force produced by stars moving faster than its velocity. Adding this contribution leads to a timescale for inspiral that, for $1/2 \lesssim \gamma \lesssim 1$, can be up to one order of magnitude shorter than what predicted by Equation (1). The orbital eccentricity of the test mass is found to increase during the inspiral for all values of γ less than ≈ 2 ; for steeper profiles the eccentricity decreases but only mildly before the secondary SMBH reaches the center.

Finally, we consider the dynamical evolution of SMBH binaries, the formation of which is believed to be a generic product of galaxy mergers. We explore the dependence of the lifetime of a SMBH binary on its total mass, mass ratio, and on the density profile of the surrounding cusp. We calculate the expected number of stalled satellites as a function of the host galaxy SMBH mass and find that the inner cores of massive galaxies like M87 are likely hosts of stalled satellite SMBHs. The implications of our results are discussed in connection to a number of observations, which include off-center AGNs (Lena et al. 2014), binary AGNs (Rodriguez et al. 2006), double or multiple nuclei within core elliptical galaxies

(Bonfini & Graham 2016; Mazzalay et al. 2016) and eccentric nuclear disks (Lauer et al. 1996).

This paper is structured as follows. In Section 2 we introduce the general formalism we adopt to describe the orbital evolution of a massive binary moving inside a stellar cusp around a central SMBH, treating dynamical friction as a perturbation to the classic Kepler problem. In Section 3 we compare the theoretical predictions for the binary evolution with the results of N-body simulations. In Section 4 we describe the different phases involved in the evolution of a SMBH binary and calculate the lifetime of a SMBH binary in early-type galaxies. In Section 5 we calculate the expected average number of stalled satellites in luminous galaxies as a function of the host galaxy SMBH mass, commenting on possible connections to observations. In Section 6 we present our conclusions.

2. ANALYTICAL TREATMENT

A binary system can be exposed to various perturbations emerging from physical processes involved in the course of its evolution. Within the astrophysical context these processes are in principle dynamical processes in addition to the classic Newtonian gravity.

In stellar binaries these processes include tidal forces and tidal friction, relativistic corrections, gravitational-wave emission, magnetic braking, mass-loss and mass-transfer interactions as well as many-body forces. In massive binaries moving inside a stellar cusp, a fundamental perturbation is dynamical friction which is the deceleration drag experienced by the secondary massive body.

Due to the various perturbations, each body in the binary is no longer moving in the actual Keplerian ellipse it would if no perturbations existed, but its physical orbit is slowly changing with time. The time evolution of the orbital elements can be described using the *Varying-Conic method* advanced and completed by Lagrange. In this method the true physical orbit of the body is approximated by a family of evolving instantaneous ellipses that at each moment in time describe the ellipse the body would follow if the perturbation ceased instantaneously.

In what follows we describe the general formalism of this method and we then apply this formalism to the orbital evolution of an inspiraling object inside a stellar cusp treating dynamical friction as a perturbation to the binary orbit.

2.1. Varying-Conic method

The general reduced two-body problem where Newtonian gravity is the only force acting on the two bodies in the system is described by the equation

$$\ddot{\mathbf{r}} = -\frac{GM}{r^3}\mathbf{r} \tag{2}$$

where G is the gravitational constant, M is the total mass of the system and r is the relative position between the two bodies.

Any dynamical interaction between the two bodies introduces an extra force to the binary which acts as a perturbation to the classic two-problem. Under the effect of a perturbing force $\mathbf{F}(\mathbf{r},\dot{\mathbf{r}})$ the equation of motion

for the *perturbed* two-body problem can be written as

$$\ddot{\mathbf{r}} = -\frac{GM}{r^3}\mathbf{r} + \mathbf{F}(\mathbf{r}, \dot{\mathbf{r}}) \tag{3}$$

where the perturbing force $\mathbf{F}(\mathbf{r}, \dot{\mathbf{r}})$ depends in principle upon both the relative position \mathbf{r} and velocity $\mathbf{v} = \dot{\mathbf{r}}$.

Equation (3) can be solved assuming that at each instant of time, the true orbit can be approximated by an instantaneous ellipse which is changing over time through its now time-dependent orbital elements $C_i(t)$. Here $C_i = (a, e, i, \Omega, \omega, f)$ are namely the semi-major axis, eccentricity, inclination, longitude of the ascending node, argument of periapsis and true anomaly f. We also define $n = (GM/a^3)^{1/2}$ as the mean motion. At each moment of time these orbital elements describe the orbit the body would follow if perturbations were to cease instantaneously. We refer to these elements as osculating orbital elements. The time-evolution equations for the osculating orbital elements decomposed in the reference system $K_R(\hat{\mathbf{r}}, \hat{\tau}, \hat{\mathbf{n}})$, where the unit vector $\hat{\mathbf{r}}$ is along the relative position vector between the two bodies in the binary, become

$$\frac{da}{dt} = \frac{2}{n\sqrt{1 - e^2}} \left[F_r e \sin f + F_\tau (1 + e \cos f) \right] \tag{4}$$

$$\frac{de}{dt} = \frac{\sqrt{1 - e^2}}{na} \left[F_r \sin f + F_\tau \left(\cos f + \frac{e + \cos f}{1 + e \cos f} \right) \right] \tag{5}$$

$$\frac{di}{dt} = F_n \frac{\cos(f+\omega)\sqrt{1-e^2}}{na(1+e\cos f)} \tag{6}$$

$$\frac{d\Omega}{dt} = \frac{1}{na^2\sqrt{1-e^2}\sin i}F_n\frac{a(1-e^2)\sin(f+\omega)}{1+e\cos f}$$
(7)

$$\frac{d\omega}{dt} = \frac{\sqrt{1 - e^2}}{nae} \left(-F_r \cos f + F_\tau \sin f \frac{2 + e \cos f}{1 + e \cos f} \right) - \frac{\cos i}{na \sin i} F_n \frac{\sqrt{1 - e^2} \sin(f + \omega)}{1 + e \cos f} \tag{8}$$

$$\frac{df}{dt} = \frac{n(1 + e\cos f)^2}{(1 - e^2)^{3/2}} - \frac{d\omega}{dt} - \cos i\frac{d\Omega}{dt} . \tag{9}$$

Equations (4) and (5) indicate that for a perturbing force always vertical to the orbital plane, i.e., $F_r = F_\tau = 0$ the semi-major axis and the eccentricity do not change while Equations (6) and (7) show that the inclination i and the longitude of the ascending node Ω evolve only for a non-zero vertical to the orbital plane component of the perturbing force, i.e., $F_n \neq 0$. On the contrary, from Equation (8) we see that the periapsis is precessing for any non-zero perturbing force, i.e., $\mathbf{F} \neq 0$.

In the following section we apply the formalism described above to study the effect of dynamical friction on the orbital evolution of a test mass moving inside a cluster of stars around a central SMBH. In this case dynamical friction acts as a perturbing force on the evolution of the inspiraling object. We begin with a brief introduction to dynamical friction as described initially by Chandrasekhar (1943) and further studied by Antonini & Merritt (2012) in the case of a test mass moving inside a cluster of stars around a more massive central SMBH.

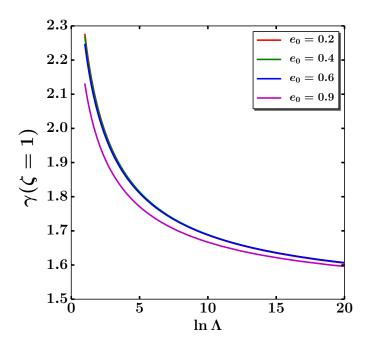


Fig. 1.— Value of γ for which $\zeta=1$ as a function of the Coulomb logarithm $\ln \Lambda$, and for different initial eccentricities e_0 . The eccentricity of the binary orbit increases with time for any $\gamma < \gamma(\zeta=1)$. Note that if only the slow stars are included, $\gamma(\zeta=1)=1.5$ for any value of $\ln \Lambda$ and e_0 .

2.2. Dynamical friction

In what follows we consider the evolution of a binary comprising a massive object moving near a SMBH of considerably larger mass and which sits at the center of a galaxy. Gravitational interaction with stars results in loss of energy and angular momentum by the massive object. We assume that the galaxy is spherically symmetric and isotropic and we describe it using a power-law stellar density profile of the form $\rho(r) = \rho_0 \left(r/r_0\right)^{-\gamma}$, where r_0 is a characteristic radius and γ is the slope of the density profile. In what follows we set $r_0 = r_{\rm infl}$, with $r_{\rm infl}$ the radius containing a mass in stars twice the mass of the central SMBH (M_{\bullet}) , i.e., the SMBH influence radius. Unless otherwise specified, in what follows we use units such that $M_{\bullet} = r_{\rm infl} = G = 1$.

Assuming that the gravitational potential Φ is dominated by the central SMBH and neglecting the effect of the surrounding stars we can write $\Phi \approx -GM_{\bullet}/r$. Eddington's formula then uniquely leads to the following distribution function of the field-star velocities (Merritt 2013)

$$f(v_{\star}) = \frac{\Gamma(\gamma+1)}{\Gamma(\gamma-\frac{1}{2})} \frac{1}{2^{\gamma}\pi^{3/2}v_c^{2\gamma}} \left(2v_c^2 - v_{\star}^2\right)^{\gamma-3/2}$$
(10)

where v_{\star} is the star velocity, $v_c = \sqrt{GM_{\bullet}/r}$ is the circular velocity and the normalization corresponds to unit total number.

The general formula for the dynamical friction force including also the contribution from stars moving faster than the massive body is

$$\boldsymbol{F}_{df} \approx -4\pi G^2 m \rho(r) \frac{\boldsymbol{v}}{v^3} \times \left\{ \ln \Lambda \int_0^v dv_{\star} 4\pi f(v_{\star}) v_{\star}^2 + \int_v^{v_{esc}} dv_{\star} 4\pi f(v_{\star}) v_{\star}^2 \left[\ln \left(\frac{v_{\star} + v}{v_{\star} - v} \right) - 2 \frac{v}{v_{\star}} \right] \right\}$$
(11)

where \boldsymbol{v} is the velocity of the massive body and m its mass. The quantity $\ln \Lambda$ is the Coulomb logarithm defined as

$$\ln \Lambda = \ln \left(\frac{b_{\text{max}}}{b_{\text{min}}} \right) \approx \ln \left(\frac{b_{\text{max}} v_c^2}{Gm} \right)$$
 (12)

where b_{max} and b_{min} are the maximum and minimum impact parameters respectively.

We can rewrite the dynamical friction force in a more compact form as

$$\mathbf{F}_{df} = \kappa(r) \left[\ln \Lambda \ \alpha(v) + \beta(v) + \delta(v) \right] \frac{\mathbf{v}}{v^3}$$
 (13)

$$\mathbf{F}_{df} = \epsilon(r, v) \frac{\mathbf{v}}{v^3} \tag{14}$$

where we defined

$$\kappa(r) = -4\pi G^2 \rho(r) m \tag{15}$$

$$\epsilon(r, v) = \kappa(r) \left[\ln \Lambda \ \alpha(v) + \beta(v) + \delta(v) \right] \tag{16}$$

$$\alpha(v) = 4\pi \int_0^v f(v_\star) v_\star^2 dv_\star \tag{17}$$

$$\beta(v) = 4\pi \int_{v}^{v_{\text{esc}}} f(v_{\star}) v_{\star}^{2} \left[\ln \left(\frac{v_{\star} + v}{v_{\star} - v} \right) \right] dv_{\star}$$
 (18)

$$\delta(v) = 4\pi v \int_{v}^{v_{\rm esc}} f(v_{\star})(-2v_{\star}) dv_{\star}. \tag{19}$$

The distribution function (10) can be rewritten as

$$f(v_{\star}) = \frac{\Gamma(\gamma + 1)}{\Gamma(\gamma - \frac{1}{2})} \frac{1}{2^{\gamma} \pi^{3/2} v_c^3} \left[2 - x^2 \right]^b$$
 (20)

where we defined $x = v_{\star}/v_c$ and $b = \gamma - 3/2$. Integrals (17) and (19) have an analytic form while integral (18) demands numerical manipulation. Using Equation (20) we can rewrite the above integrals in a dimensionless form as

$$\alpha(\xi) = \frac{\Gamma(\gamma + 1)}{\Gamma(\gamma - \frac{1}{2})} \frac{4}{3} \pi^{-1/2} 2^{b - \gamma} \xi^{3} \times_{2} F_{1} \left[\frac{3}{2}, -b, \frac{5}{2}, \xi^{2} \right]$$
(21)

$$\beta(\xi) = \frac{\Gamma(\gamma+1)}{\Gamma(\gamma-\frac{1}{2})} 4\pi^{-1/2} 2^{-\gamma}$$
 (22)

$$\times \int_{\xi}^{1.4} x^2 (2 - x^2)^b \ln\left(\frac{x + \xi}{x - \xi}\right) dx \tag{23}$$

$$\delta(\xi) = \frac{\Gamma(\gamma+1)}{\Gamma(\gamma-\frac{1}{2})} 8\pi^{-1/2} \frac{2^{-\gamma-1}}{b+1} \xi \tag{24}$$

$$\times \left[0.04^{b+1} - (2 - \xi^2)^{b+1}\right] \tag{25}$$

where $\xi = v/v_c$ and we made use of that fact that $v_{\rm esc}/v_c = \sqrt{2}$.

The orbital velocity and dynamical friction force (14) decomposed in the reference system $K_R(\hat{\mathbf{r}}, \hat{\tau}, \hat{\mathbf{n}})$ mentioned above can be written as

$$\mathbf{v} = v_r \hat{\mathbf{r}} + v_\tau \hat{\tau} + v_n \hat{\mathbf{z}} \tag{26}$$

$$\mathbf{F}_{df} = F_{df,r}\hat{\mathbf{r}} + F_{df,\tau}\hat{\boldsymbol{\tau}} + F_{df,n}\hat{\mathbf{z}} . \tag{27}$$

Substituting Equation (26) into Equation (14) we have $F_{df,r} = \epsilon(r,v) \frac{v_r}{v^3}$, $F_{df,\tau} = \epsilon(r,v) \frac{v_\tau}{v^3}$ and $F_{df,n} = v_n = 0$. Using the dynamical friction components derived

Using the dynamical friction components derived above and Equations (4) - (9) the osculating orbital element time-evolution equations of an inspiraling massive body due to dynamical friction are

$$\frac{da}{dt} = \frac{2\epsilon(r,v)}{n^3 a^2} \frac{(1-e^2)^{1/2}}{(1+e^2+2e\cos f)^{1/2}}$$
(28)

$$\frac{de}{dt} = \frac{2\epsilon(r,v)}{n^3 a^3} (1 - e^2)^{3/2} \frac{e + \cos f}{(1 + e^2 + 2e\cos f)^{3/2}}$$
(29)

$$\frac{di}{dt} = F_{df,n} \frac{\cos(f+\omega)\sqrt{1-e^2}}{na(1+e\cos f)} = 0$$
(30)

$$\frac{d\Omega}{dt} = \frac{1}{na^2\sqrt{1 - e^2}\sin i} F_{df,n} \frac{\cos(f + \omega)\sqrt{1 - e^2}}{na(1 + e\cos f)} = 0$$
(31)

$$\frac{d\omega}{dt} = \frac{2\epsilon(r,v)}{n^3a^3} \frac{(1-e^2)^{3/2}}{(1+e^2+2e\cos f)^{3/2}} \frac{\sin f}{e}$$
(32)

$$\frac{df}{dt} = \frac{n(1 + e\cos f)^2}{(1 - e^2)^{3/2}} - \frac{d\omega}{dt}.$$
 (33)

Equations (28) – (33) verify the aforementioned comment that in the absence of a vertical to the orbital plane component of the perturbing force, which is true in the case of dynamical friction ($F_{df,n} = 0$), the inclination i and the longitude of the ascending node Ω remain constant in the absence of other perturbing forces. Although according to Equation (32) dynamical friction can in principle induce a precession to the orbit, this precession has a negligible effect on the evolution of e and a.

2.3. Eccentricity evolution

We focus here on how dynamical friction affects the binary eccentricity. We begin by investigating qualitatively the expected eccentricity evolution using a simplified physical picture of the problem. This picture focuses on the eccentricity changes near periapsis and apoapsis. This analysis is useful to understand the link between the expected eccentricity evolution of the system and the physical origin of the dynamical friction force. The time-evolution of the eccentricity vector \mathbf{e} induced by a perturbing force \mathbf{F} (in our case $\mathbf{F} = \mathbf{F}_{df}$) is given by

$$\dot{\mathbf{e}} = \frac{1}{GM} \left(\mathbf{F}_{df} \times \mathbf{h} + \boldsymbol{v} \times \dot{\mathbf{h}} \right) \tag{34}$$

where $\mathbf{h} = \mathbf{r} \times \boldsymbol{v}$ is the angular momentum per unit reduced mass $\mu = M_{\bullet}m/(M_{\bullet} + m)$ and the dot indicates a derivative with respect to time. In the absence of other perturbing forces in the binary, the angular momentum changes are only due to dynamical friction.

The dynamical friction force given by Equation (11) is a decelerating drag-force (i.e., $\mathbf{F}_{df} = -g(v,r)\boldsymbol{v}$ where g(v,r) is a function of the massive body position and

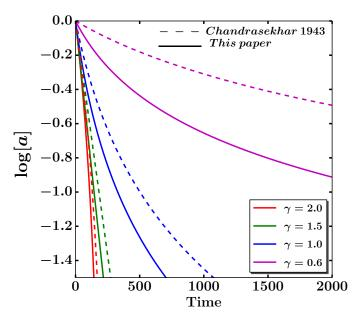


FIG. 2.— Secular evolution of the semi-major axis for a massive binary with $q=10^{-3}$ and for different slopes γ of the density profile. Dashed lines include only the slow stars contribution to dynamical friction (Chandrasekhar 1943) while solid lines include also the contribution from fast stars. In shallow stellar cusps with $\gamma<1$ the dynamical friction timescale becomes long and the orbital decay is slow. Adding the contribution from the fast stars increases the orbital decay rate. In this calculation we set $\ln\Lambda=6.0$ and $e_0=0.1$.

velocity) always acting in the opposite to the motion of the body direction. In addition, the time-evolution of the angular momentum vector is given by $\dot{\mathbf{h}} =$ $\mathbf{r} \times \mathbf{F}_{df} \Rightarrow \dot{\mathbf{h}} = -g(v,r)\mathbf{r} \times \mathbf{v}$. This leads to $\dot{\mathbf{e}} =$ $-2g(v,r)\left[v^2\mathbf{r}-(\boldsymbol{v}\cdot\mathbf{r})\ \boldsymbol{v}\right]$. The eccentricity vector **e** is defined as always pointing in the direction of periapsis. This indicates that the eccentricity rate induced at periapsis is $\dot{e}_p = \dot{\mathbf{e}} \cdot \hat{\mathbf{r}} < 0$ tending to decrease the eccentricity and circularize the orbit, while at apoapsis $\dot{e}_a = \dot{\mathbf{e}} \cdot \hat{\mathbf{r}} > 0$ tending to increase the eccentricity (note that $\mathbf{v} \cdot \mathbf{r} = 0$ at both periapsis and apoapsis). In addition, Equation (34) shows that for a massive body in an elliptical orbit the eccentricity decrease rate due to dynamical friction is maximized at periapsis (f = 0) while the eccentricity increase rate is maximized at apoapsis $(f = \pi)$. This implies that the eccentricity evolution depends on the relative time the massive body spends near periapsis and apoapsis along the orbit. Using this simplified picture we calculate below the expected eccentricity evolution of the binary orbit.

Equation (29) gives the instantaneous change of the eccentricity

$$\left(\frac{de}{dt}\right)_p = \frac{2(1-e^2)^{3/2}}{n^3 a^3} \frac{\epsilon_p}{(1+e)^2}$$
 (35)

$$\left(\frac{de}{dt}\right)_a = -\frac{2(1-e^2)^{3/2}}{n^3 a^3} \frac{\epsilon_a}{(1-e)^2},\tag{36}$$

with ϵ_p and ϵ_a the value of $\epsilon(r, v)$ calculated at periapsis and apoapsis respectively. The time spent by the massive body near periapsis $(\Delta \tau_p)$ or apoapsis $(\Delta \tau_a)$ are

proportional to

$$\Delta \tau_p \propto \frac{1}{v_p} \sim \sqrt{\frac{1-e}{1+e}}$$
 (37)

$$\Delta \tau_a \propto \frac{1}{v_a} \sim \sqrt{\frac{1+e}{1-e}}.$$
 (38)

The expected increase or decrease of the eccentricity can then be determined by the ratio

$$\zeta \equiv \frac{\Delta e_p}{\Delta e_a} = \frac{(de/dt)_p \, \Delta \tau_p}{(de/dt)_a \, \Delta \tau_a} \,, \tag{39}$$

where Δe_p and Δe_a are the induced eccentricity changes near periapsis and apoapsis respectively. If $|\zeta|=1$ the eccentricity remains constant, if $|\zeta|>1$ the contribution near periapsis dominates and the eccentricity decreases while if $|\zeta|<1$ the apoapsis contribution dominates and the eccentricity increases.

We note that Equations (35) and (36) reduce to analytic expressions if we take into account only stars moving slower than the massive body. Under this consideration we have $\beta(\xi) = \gamma(\xi) = 0$ and Equations (16) and (17) lead to

$$\epsilon_p \propto (1 - e)^{-\gamma} (1 + e)^{3/2} {}_{2}F_1^p$$
 (40)

$$\epsilon_a \propto (1+e)^{-\gamma} (1-e)^{3/2} {}_2F_1^a.$$
 (41)

Substituting Equations (40) and (41) into Equations (35) and (36) we have

$$\left(\frac{de}{dt}\right)_{p} \propto -\frac{(1-e)^{-\gamma}}{(1+e)^{1/2}} {}_{2}F_{1}^{p}$$
 (42)

$$\left(\frac{de}{dt}\right)_a \propto \frac{(1+e)^{-\gamma}}{(1-e)^{1/2}} {}_2F_1^a ,$$
 (43)

where the hyper-geometric function $_2F_1$ is always positive for all 0 < e < 1. The different sign in Equations (42) and (43) confirms the fact that dynamical friction tends to circularize the orbit at periapsis $(\dot{e}_p < 0)$ while at apoapsis tends to increase it $(\dot{e}_a > 0)$. Combining Equations (37), (38), (42) and (43) the ratio (39) is simplified to

$$|\zeta| = \left(\frac{1-e}{1+e}\right)^{3/2-\gamma} \frac{{}_{2}F_{1}^{p}}{{}_{2}F_{1}^{a}}.$$
 (44)

As expected, for $\gamma=3/2$ we find $|\zeta|=1$ and the eccentricity remains constant; for $\gamma>3/2$ the first term on the right-hand side of Equation (44) is >1 and $_2F_1^p>_2F_1^a$. In this case Equation (44) leads to $|\zeta|>1$. On the other hand, for $\gamma<3/2$ we have $_2F_1^p<_2F_1^a$ and $|\zeta|<1$. Figure 1 demonstrates the expected eccentricity evolu-

Figure 1 demonstrates the expected eccentricity evolution. When the contribution of fast stars is included, the critical value of γ below which the eccentricity increases is no longer 3/2 but \approx 2. This critical value of γ is found to depend slightly on the initial eccentricity while a smaller $\ln \Lambda$ increases the parameter space for which the binary eccentricity increases. The fact that the critical value of γ in this case is greater than 3/2 reflects the fact that the relative contribution of the fast stars is larger near apoapsis where the massive body is moving slower than the local circular velocity. This results in an enhanced drag force at apoapsis and higher eccentricities.

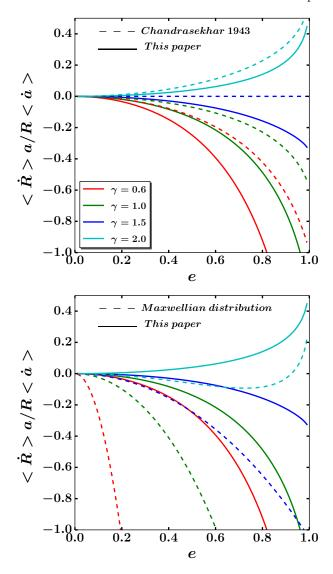


Fig. 3.— The average fractional change in the quantity $R=1-e^2$ by the time the massive body reaches the center as a function of the initial eccentricity. Solid lines include the contribution from the fast stars. The dashed lines in the upper panel include only the contribution from stars moving slower than the test mass (e.g., Figure 8.18 in Merritt (2013)), while in the lower panel they are obtained by using a Maxwellian stellar velocity distribution. The eccentricity always increases unless $\gamma \sim 2$, and it is always higher when including the fast stars. Assuming a Maxwellian velocity distribution appears to be a poor approximation for any value of γ .

2.4. Secular evolution

The orbital element time-evolution Equations (28) – (33) of a perturbed binary are in principle phase-dependent and undergo physical oscillations with the orbital period. For a perturbation with a long timescale compared to the orbital period these oscillations can be smoothed out adopting orbit-averaging techniques. The orbit-averaged orbital element time-evolution equations then describe the secular evolution of the system. In order to orbit-average a quantity along the orbit we need to know how the true anomaly is changing over time. This is described by Equation (9) which shows that apart from the unperturbed Keplerian evolution described by the first term on the right-hand side of this equation the

true anomaly can also evolve due to possible precessions and specifically the periapsis precession $\dot{\omega}$ and the longitude of the ascending node precession $\dot{\Omega}$. Given that due to dynamical friction we have $\dot{\omega} << 1$ and that $\dot{\Omega} = 0$, we can compute the secular evolution of the orbital elements neglecting the second term in Equation (9) and use

$$df = n \frac{(1 + e\cos f)^2}{(1 - e^2)^{3/2}} dt \tag{45}$$

when integrating Equations (28) and (29) over the orbit. In order to incorporate higher-order effects in the time-evolution equations we have to proceed one step further and include all the terms in Equation (9) when applying the orbit-averaging process. In this paper, we derive first-order secular time-evolution equations where the general orbit-averaging rule for the phase-dependent quantity (...) is defined by the integral

$$\langle (...) \rangle = \frac{(1 - e^2)^{3/2}}{2\pi} \int_0^{2\pi} (...) \frac{df}{(1 + e \cos f)^2} .$$
 (46)

Under these considerations, the secular time-evolution equations for the semi-major axis and the eccentricity of the massive body can be written as

$$\left\langle \frac{da}{dt} \right\rangle = \frac{2(1-e^2)^2}{\pi n^3 a^2} \int_0^{2\pi} \frac{(1+e\cos f)^{-2} \epsilon(r,v)}{(1+e^2+2e\cos f)^{1/2}} df \quad (47)$$

$$\left\langle \frac{de}{dt} \right\rangle = \frac{2(1-e^2)^3}{\pi n^3 a^3}$$

$$\times \int_0^{2\pi} \frac{(e+\cos f) \epsilon(r,v)}{(1+e^2+2e\cos f)^{3/2} (1+e\cos f)^2} df. \quad (48)$$

Making use of Equation (47) we plot in Figure 2 the secular semi-major axis evolution of an inspiraling body with mass ratio $q = m/M_{\bullet} = 10^{-3}$. We see that for $\gamma < 1$ the dynamical friction timescale becomes much longer, although the contribution to dynamical fiction from the fast stars always increases the orbital decay rate. We discuss the implications of the long dynamical friction timescale for SMBH binaries in early-type galaxies in Section 4 and 5 below.

The secular evolution of the binary eccentricity is described by Equation (48). Using this equation we plot in Figure 3 the average fractional change in the quantity $R = 1 - e^2$ in one orbital decay time, i.e., $|a/\dot{a}|$. We plot this change as a function of the initial eccentricity.

In the upper panel of Figure 3 we see that adding the fast stars contribution makes the eccentricity higher compared to the case where only the slow stars were taken into account. The results shown in Figure 3 clearly imply that the change in eccentricity can be of order unity if $\gamma < 1$.

In the lower panel of Figure 3 we compare the results of Equation (48) with the eccentricity change predicted assuming that the stellar velocities follow a Maxwellian distribution. As expected, the use of a Maxwellian velocity distribution is inadequate to describe the evolution of the binary. More specifically, adopting a Maxwellian distribution always leads to a shorter timescale for the eccentricity evolution compared to what we obtain by using the distribution function (10).

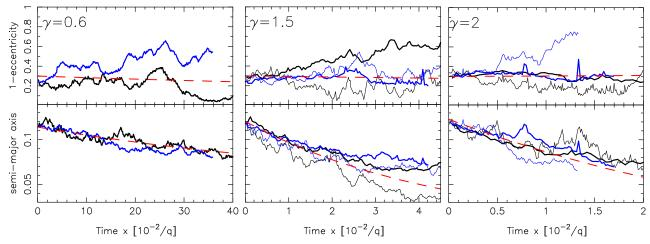


Fig. 4.— Evolution of semi-major axis and eccentricity of the massive binary in the N-body simulations. Results for $m_{\star} = (5 \times 10^{-6})$ and 1×10^{-5} are given by the black and blue line respectively. Line thickness increases with the mass ratio of the binary for which we considered the two values: $q = (2 \times 10^{-4}; 5 \times 10^{-5})$. Simulations shown good agreement with the theoretical prediction (dashed red lines), which was obtained from Equation (48) with $\ln \Lambda \approx \ln (1/10^{-4})$.

3. N-BODY TREATMENT

Chandrasekhar formulated his theory assuming an infinite and homogeneous field of stars and that the unperturbed field star trajectories are straight lines. Any of these assumptions represents a simplification of the real physical system; both the test and field particles for example move on ellipses, not straight lines, around the central SMBH. Thus, it is not clear whether Equations (47) and (48) can accurately describe the dynamical evolution of the massive binary due to dynamical friction. Antonini & Merritt (2012) showed that Chandrasekhar's theory reproduces remarkably well the real decay rate of a massive object into a shallow density profile model, however only when the contribution of the fast stars is included in evaluating the frictional drag. Whether the theory also reproduces the evolution of the binary eccentricity as well as the orbital decay for a range of density profile slopes remains to be shown. Here we use N-body simulations to investigate the evolution of a massive binary starting with various initial eccentricities and density profile models.

In order to validate Chandrasekhar's treatment in the systems we considered, the results of the simulations are compared to theoretical predictions based on Equations (47) and (48). In order to make such comparison, in this section we adopt $\ln \Lambda \approx \ln(M_{\bullet}/m)$ which gives values consistent with those found in former studies (Antonini & Merritt 2012; Spinnato et al. 2003) and can be derived analytically from Equation (12) if one identifies $b_{\rm max}$ with the local scale length determined by the density gradient $\rho/|\nabla \rho|$ (Just et al. 2011).

Before we discuss the results of our N-body integrations we introduce here two critical values of the binary separation which will turn out to be crucial for the correct interpretation of our models. Dynamical friction is expected to only affect the evolution of the massive binary until its separation reaches the semi-major axis of a "hard" binary 1 , which is often expressed as (Merritt

2013)

$$a_{\rm h} \approx 36 \frac{q}{(1+q)^2} \frac{M_{\bullet} + m}{3 \times 10^9 M_{\odot}} \left(\frac{\sigma}{300 \text{ km s}^{-1}} \right)^{-2} \text{pc} . (49)$$

with (Alexander 2005)

$$\sigma^2 = \frac{1}{1+\gamma} \frac{GM_{\bullet}}{r} \tag{50}$$

the stellar velocity dispersion of the primary galaxy. At $a_{\rm h}$ the evolution of the massive binary ceases to be driven by dynamical friction, and its semimajor axis shrinks as the two massive objects interact with stars and eject them from the nucleus via gravitational slingshots. Even before the binary reaches $a_{\rm h}$, our analytical treatment is expected to breakdown as the binary separation becomes smaller than the radius containing a mass equal to the mass of the inspiraling body

$$a_{\rm crit} \equiv r(M_m = m) = r_{\rm infl} \left(\frac{m}{2M_{\bullet}}\right)^{\frac{1}{3-\gamma}}$$
, (51)

with $M_m(r)$ the mass in stars within a sphere of radius r from the primary SMBH. At $a \lesssim a_{\rm crit}$ the analytical treatment breaks down as the star distribution in the cluster starts to be significantly affected by the motion of the massive intruder (e.g., Baumgardt et al. 2006; Matsubayashi et al. 2007).

3.1. Initial setup and numerical method

We generate equilibrium N-body models of stars around a SMBH adopting the truncated mass model

$$\rho(r) = \rho_0 \left(\frac{r}{r_{\text{infl}}}\right)^{-\gamma} \exp(-r/r_{\text{tr}}) . \tag{52}$$

Monte-Carlo initial positions and velocities were assigned to the N-body particles by numerically generating the distribution function corresponding to the isotropic equilibrium model of Equation (52), while at the same time taking into account the gravitational potential due to the central SMBH. A massive particle was placed in these

 $^{^{1}}$ Defined as a binary that ejects passing stars at typical velocities greater than the escape velocity from the nucleus.

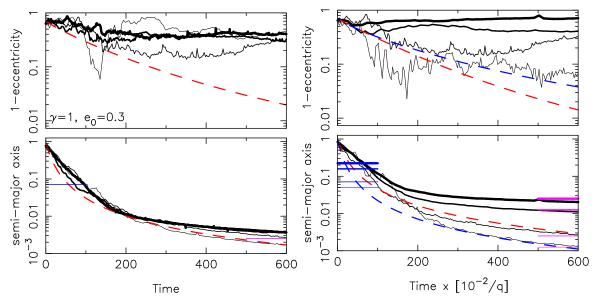


Fig. 5.— Left panel: Evolution of semi-major axis and eccentricity for binaries with $q = 10^{-2}$ and for $m_{\star} = (4 \times 10^{-4}, 2 \times 10^{-4}, 10^{-4}, 5 \times 10^{-5})$ in increasing thickness order. Right panel: time evolution in models with $m_{\star} = 2 \times 10^{-4}$ and for $q = (5 \times 10^{-3}, 10^{-2}, 5 \times 10^{-2}, 10^{-1})$ in increasing thickness order of the black solid lines. Dashed red curves show the theoretical prediction of Equation (48) with $\ln (1/10^{-1})$ while for the dashed blue curves we use $\ln (1/5 \times 10^{-3})$. Blue and purple thickmarks give the values of $a_{\rm crit}$ and $a_{\rm h}$ respectively. This figure shows that (i) the evolution above $a_{\rm crit}$ is not affected by the mass of the field particles, (ii) above $a_{\rm crit}$ dynamical friction leads towards higher eccentricities, and (iii) below $a_{\rm crit}$ the eccentricity remains approximately constant with time.

models with mass $m \gg m_{\star}$, with corresponding mass ratio $q \ll 1$ at an initial galactocentric distance $r \lesssim r_{\rm tr}$.

The initial conditions were evolved forward in time using the direct-summation code ϕ GRAPE (Harfst et al. 2007). This code uses a fourth-order Hermite integrator with a predictor-corrector scheme and hierarchical time steps. The performance and accuracy of the code depend both on the time-step parameter η and on the smoothing length ϵ . We set $\eta = 0.01$ and $\epsilon = 5 \times 10^{-4}$. With these choices, energy conservation was typically of order 0.1% over the entire length of the integration. The calculations were carried out in serial mode using graphics processing units combined with the SAPPORO library (Gaburov et al. 2009; Bédorf et al. 2015).

3.2. Results

Figure 4 shows the evolution of the semi-major axis and eccentricity of the massive binary in N-body models with $\gamma = (0.6, 1.5, 2)$, two values of binary mass ratio $q = (2 \times 10^{-4}, \ 5 \times 10^{-5})$, and two different values for the mass of the field particles $m_{\star} = (5 \times 10^{-6}, \ 1 \times 10^{-5})$. In all the models shown in Figure 4 we set $r_{\rm tr} = 0.2$, and place the secondary massive body at $r = r_{\rm tr}$ with a velocity half the circular value. With this choice of parameters, the initial values of semi-major axis and eccentricity are $a_0 \approx 0.1$ and $e_0 \approx 0.7$.

The resulting eccentricity and semi-major axis evolution in the simulations shown in Figure 4 are in good agreement with the theoretical predictions. In all cases, the semi-major axis evolves more rapidly than the eccentricity does. Indeed, we find no systematic change in the binary eccentricity over the simulated timescale for any value of γ . Although this behavior seems largely consistent with the predicted evolution, we also observe random-like variations of the orbital eccentricity. Such

fluctuations in e are due to hard scattering off surrounding stars which cause the angular momentum of the massive body to random walk with an amplitude that decreases with increasing mass ratio m/m_{\star} (e.g., Matsubayashi et al. 2007). We note that in a real galaxy the mass ratio between the secondary massive body and field stars could be much larger than in our simulations, so such an effect would be essentially absent.

Figure 5 and 6 show simulations where the orbit of the massive body was followed until a had shrunk by a factor of ≈ 100 below its intial value. In these additional simulations we increased the mass of the secondary body and field particles, and set $r_{\rm tr}=1$.

In the simulations shown in Figure 5 $a_0 \approx 1$ and $e_0 \approx 0.3$. We see from the left panels that the orbital evolution of the binary at $a \gtrsim a_{\rm h}$ is essentially independent on m_{\star} , or equivalently on the number of particles, N, used to represent the galaxy. At later times, $t \gtrsim 200$ or at $a \lesssim a_{\rm h}$, the binary hardening rate becomes significantly longer and shows a clear N-dependence, in the sense of slower hardening for larger N. In this phase the hardening of the binary requires a repopulation of the depleted orbits through collisional loss-cone repopulation which is an N-dependent process (e.g., Yu 2002).

The right panels of Figure 5 show the evolution of the massive binary in a set of integrations with the same value of N but for different values of q. From these plots we see that the dynamical friction timescale of a massive binary above $a_{\rm crit}$ scales approximately linearly with the mass of the secondary body (see also Figure 4). This is also expected given that the dynamical friction acceleration decreases proportionally with m, if we neglect the logarithmic dependence of the frictional drag on m through $\ln \Lambda$. As before, the massive binary orbit is observed to stall at $\approx a_{\rm h}$.

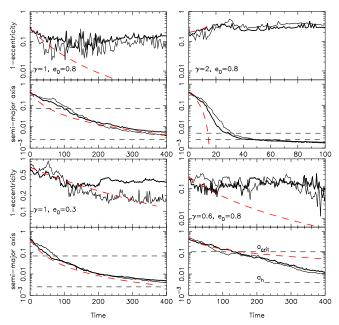


FIG. 6.— Evolution of massive binaries with $q=10^{-2}$ in models with $m_{\star}=10^{-4}$ (thin lines) and 2×10^{-4} (thick lines). Dashed red lines show the theoretical predictions based on Equation (48). Dashed black lines depict the values of $a_{\rm crit}$ and $a_{\rm h}$.

Figure 5 and 6 show that the evolution of the binary eccentricity can be divided in two distinct phases. At separations $a > a_{\rm crit}$ the eccentricity of the binary changes steadily with time: it increases for $\gamma = (0.6, 1)$ and decreases for $\gamma = 2$. In the second phase, at $a < a_{\rm crit}$, the eccentricity established at early times tends to persist, remaining approximately constant as the orbit keeps shrinking. Because $a_{\rm crit}$ increases with m [see Equation (51)], lighter inspiraling bodies have higher eccentricities by the time their orbit has shrunk to $a \approx a_{\rm h}$. This fact appears evident in the top right panel of Figure 5 where the general trend is clearly toward higher final eccentricities for smaller q.

3.3. Comparison to analytical predictions

As can be seen from Figures 4, 5 and 6 the evolution of e and a at $a>a_{\rm crit}$ in the N-body simulations show good agreement with the theoretical predictions. For the cases we considered the results of the N-body simulations confirm the expected qualitative result that for $\gamma \leq 1$ the eccentricity will increase during the inspiral while for $\gamma \geq 2$ the eccentricity will decrease. We conclude that the results of the N-body simulations support the correctness of the analytical treatment developed in Section 2 and consequently of Chandrasekhar's physical picture of dynamical friction.

Although the agreement with the theoretical prediction appears fairly good a difference is also apparent: both a and e evolve more slowly in the N-body simulations than predicted. This results in a small displacement towards the right of the corresponding analytical curves shown in the figures. The discrepancy is caused by the fact that in our analytical treatment the contribution of the stars to the gravitational potential is ignored. Consequently, the massive body moves slower relative to the N-body which leads to an artificially stronger frictional drag due

to the $\propto v^{-2}$ dependence that appears in Equation (11). This also explains why for smaller initial separations the agreement appears to improve – for smaller a_0 the contribution of the stars to the gravitational potential can be more safely neglected given that the potential is more strongly dominated by the primary SMBH.

We have shown that after the binary semi-major axis has decreased to $a_{\rm crit}$ the eccentricity remains approximately constant in time. Therefore the value of e at $a_{\rm crit}$ is also approximately the eccentricity the binary will have at the time it has decayed to $a_{\rm h}$. Below $a_{\rm h}$ the evolution becomes more uncertain. Scattering experiments typically suggest a slow but steady growth of eccentricity (Mikkola & Valtonen 1992).

The predicted eccentricity of the massive binary at $a_{\rm crit}$ is given in Figure 7 as a function of the binary mass-ratio, different initial values of the orbital eccentricity and for $\gamma=(0.6,\ 1)$. In this plot we compare the theoretically predicted results with the results from the N-body simulations which are shown as solid triangles, and that were obtained as the average value of e at radii $a< a_{\rm crit}$. The agreement with the analytical predictions is again good. We see that for low mass-ratio binaries and a moderate initial eccentricity, $e_0 \gtrsim 0.3$, the binary will reach $e \gtrsim 0.9$ by the time it has decayed to $a_{\rm crit}$. The results of this analysis indicate that due to dynamical friction the eccentricity of a comparatively low mass test body moving in the center of a massive galaxy will be high during the time it spends inside the sphere of influence of the central SMRH

The eccentricity evolution itself is especially important in the case of SMBH binaries since the energy losses due to gravitational wave emissions depend strongly on e. How much the binary must shrinks by stellar-dynamical processes before the gravitational wave emission takes over is very sensitive to the eccentricity of the binary. In what follows we apply the formalism developed in Section 2 and confirmed with N-body simulations to describe the evolution of SMBH binaries in early-type galaxies.

4. FORMATION OF SMBH BINARIES

In what follows, we discuss the implications of our results in relation to the dynamics of the SMBH binaries that are believed to form during the merger of galaxies.

The evolution of a SMBH binary can be divided into three phases: (i) the large scale orbital decay of the satellite galaxy from a distance of order the primary galaxy half-mass radius, or effective radius. This phase ends when the separation between the two SMBHs reaches the primary SMBH influence radius, $\sim r_{\rm infl}$; (ii) the inspiral of the satellite galaxy SMBH within the sphere of influence of the primary SMBH. In this phase the motion of the secondary SMBH is approximately Keplerian and the evolution of its orbit can be described by Equations (28)-(33); (iii) when the binary's binding energy reaches $\sim M_{\bullet}\sigma^2$ the two SMBHs form a "hard binary" at the center of the merger product. At this stage, stars that intersect the SMBH binary are ejected from the system. We anticipate here that the evolution at this stage is likely to be efficient, leading to the hardening of the binary and to its final coalescence on a timescale $\lesssim 1 \, \mathrm{Gyr}$.

In this section we give expressions to calculate the characteristic timescales associated with each of the three SMBH binary evolutionary stages, and discuss the con-

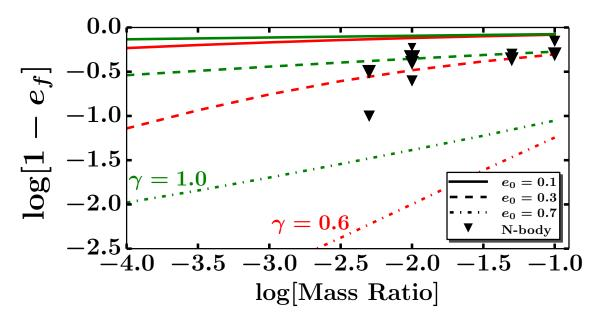


Fig. 7.— Eccentricity of the massive binary at the moment the inspiraling body reaches $a_{\rm crit}$ as a function of the binary mass ratio. Black triangles represent the results from the N-body simulations shown in Figure 5 where $\gamma = 1$, $e_0 = 0.3$ and $a_0 = 1$. The values of e from these simulations are averaged values at $a \le a_{\rm crit}$. Increasing marker size indicates larger number of particles, i.e., lower m_{\star} .

nection between dynamical friction and the formation of stalled SMBH satellites in luminous galaxies.

4.1. Large scale orbital decay

Modeling the main galaxy as a singular isothermal sphere, the timescale for a satellite SMBH of mass m to decay towards the center is (Binney & Tremaine 1987):

$$T_{\star}^{\text{bare}} = 17 \frac{6.6}{\ln \Lambda} \left(\frac{R_e}{10 \text{kpc}} \right)^2 \left(\frac{\sigma}{300 \text{km s}^{-1}} \right)$$
$$\left(\frac{10^8 M_{\odot}}{m} \right) \text{ Gyr}$$
(53)

where R_e is the effective radius of the main galaxy.

Some previous work made use of Equation (53) to describe the formation and evolution of SMBH binaries during galaxy mergers (e.g., McWilliams et al. 2014). However, Equation (53) can lead to a significant overestimate of the real dynamical friction timescale and to erroneous conclusions about the survival timescale of SMBH pairs at the scale of R_e . Equation (53) neglects the fact that the satellite SMBH is brought in during the course of a galaxy merger and it will retain some of its host galaxy's stars until late in the merger process. Considering the stellar mass bound to the inspiraling SMBH leads to a significantly shorter timescale for the formation of a bound pair.

By assuming a strict proportionality between the mass of the stellar bulge of the satellite galaxy, M_s , and the mass of its central SMBH $M_s = 10^3 m$ (Merritt & Ferrarese 2001), and replacing m with M_s in Equation (53) gives

$$T_{\star,1}^{\rm gx} = 0.06 \frac{2}{\ln \Lambda'} \left(\frac{R_e}{10 \text{kpc}} \right)^2 \left(\frac{\sigma}{300 \text{km s}^{-1}} \right)$$
$$\left(\frac{10^8 M_{\odot}}{m} \right) \text{ Gyr} , \quad (54)$$

where the argument of the Coulomb logarithm is taken to be $\Lambda' = 2^{3/2} \sigma / \sigma_s$ with σ_s the stellar velocity dispersion of the secondary galaxy.

Equation (54) does not consider that the satellite galaxy can be stripped of its stars due to the strong tidal field of the primary galaxy. Following Binney & Tremaine (1987) we assume that the satellite galaxy can also be modeled as a singular isothermal sphere, so that its mass is related to its velocity dispersion through the relation:

$$M_{\rm s}(r) \approx \frac{1}{2G} \alpha^2 \sigma_s^2 r_t \ .$$
 (55)

Setting the Hill radius $r_t = (GM_m r^2/4\sigma^2)^{1/3}$ with M_m the mass of the main galaxy and $\alpha = 2$ as appropriate for a sharp truncation, the dynamical friction timescale becomes:

$$T_{\star,2}^{\rm gx} = 0.15 \frac{2}{\ln \Lambda'} \left(\frac{R_e}{10 \text{kpc}} \right) \left(\frac{\sigma}{300 \text{km s}^{-1}} \right)^2$$
$$\left(\frac{100 \text{km s}^{-1}}{\sigma_s} \right)^3 \text{Gyr.} \quad (56)$$

A good approximation to the timescale for a secondary SMBH to decay from R_e to the influence radius of the primary SMBH, is

$$T_{\star} = \max(T_{\star 1}^{\text{gx}}, T_{\star 2}^{\text{gx}}) \ .$$
 (57)

4.2. Dynamical friction of a bound pair

As the secondary SMBH enters the sphere of influence of the primary, the SMBHs are bound to each other and the formulae given above, which are only strictly valid for a Maxwellian distribution of velocities and a self-gravitating cluster, can no longer apply. Nevertheless, most work in the past (e.g., Kelley et al. 2016) has neglected such complication and applied Equation (53) until a_h .

Although such simplification is reasonable for major mergers, we find that for $q \lesssim 0.1$ it necessarily leads to an erroneous evaluation of the binary evolution timescale as well as the evolution of its orbital eccentricity.

Using Equation (28) it can be shown that the characteristic dynamical friction timescale to decay from the primary SMBH influence radius, r_{infl} , to a much shorter separation $r = \chi r_{\text{infl}}$, is:

$$T_{\bullet}^{\text{bare}} = 1.5 \times 10^{7} \frac{\left[\ln \Lambda \alpha + \beta + \delta\right]^{-1}}{(3/2 - \gamma)(3 - \gamma)} \left(\chi^{\gamma - 3/2} - 1\right) (58)$$
$$\left(\frac{M_{\bullet}}{3 \times 10^{9} M_{\odot}}\right)^{1/2} \left(\frac{m}{10^{8} M_{\odot}}\right)^{-1} \left(\frac{r_{\text{infl}}}{300 \text{pc}}\right)^{3/2} \text{yr} .$$

The coefficients α , β and δ can be easily computed from Equation (17), (18) and (19), assuming a circular orbit, i.e., setting $\xi = 1$ in these equations as justified by the fact that the orbital decay timescale is not significantly affected by the binary orbital eccentricity.

Equation (58) does not consider that part of the host galaxy can remain bound to the secondary SMBH even inside $r_{\rm infl}$. Assuming as before that the satellite galaxy can be modeled as a singular isothermal sphere, then the timescale to decay from $r_{\rm infl}$, to a smaller radius $r = \chi r_{\rm infl}$, can be obtained by replacing m with $M_s(r)$, where now $r_t \approx (M_s/2M_{\bullet})^{1/3}r$. In this case, Equation (28) leads to

$$T_{\bullet}^{\text{gx}} = 1.2 \times 10^7 \frac{\left[\ln \Lambda' \alpha + \beta + \delta\right]^{-1}}{(3 - \gamma)^2} \left(\chi^{\gamma - 3} - 1\right) \quad (59)$$
$$\left(\frac{M_{\bullet}}{3 \times 10^9 M_{\odot}}\right) \left(\frac{100 \text{km s}^{-1}}{\sigma_s}\right)^3 \quad \text{yr.}$$

The decay timescale from the influence radius of the primary SMBH is then

$$T_{\bullet} = \min(T_{\bullet}^{\text{bare}}, T_{\bullet}^{\text{gx}}) \ . \tag{60}$$

Note that Equation (60) is strictly valid only until the secondary hole reaches $a_{\rm crit}$ (see Equation (51)). Below this radius, the central cusp starts to be significantly modified by the secondary SMBH (Baumgardt et al. 2006) and time-dependent galaxy models are required in order to describe the detail evolution of the binary orbit (Antonini & Merritt 2012). Here we ignore such complication and set $\chi = a_{\rm crit}/r_{\rm infl}$. Our choice is clearly conservative.

In order to quantify the error one would make by employing the standard Chandrasekhar's formula, we plot in Figure 8 the dynamical friction timescale from Equation (58) with $\beta = \delta = 0$ divided by T_{\bullet} . For $\gamma \lesssim 1$ the standard Chandrasekhar's theory can lead to significant deviations from our more accurate formulation. Neglecting the fast moving stars' contribution leads to an overestimate of the dynamical friction timescale that can be longer than T_{\bullet} by about one order of magnitude for $\gamma \approx 0.5$. In Figure 8 we also compare our estimate to that obtained by assuming that the velocity distribution of the field stars follows a Maxwellian distribution. This latter approximation underpredicts the decay timescale by about one order of magnitude for $\gamma \approx 0.5$. For $\ln \Lambda \gtrsim 6$ and/or $\gamma \gtrsim 1$ both approximations give a good estimate of the decay timescale, as the contribution

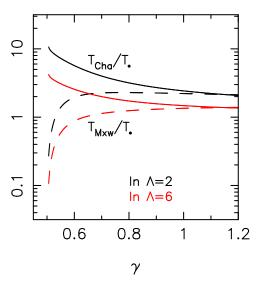


Fig. 8.— The solid lines give the dynamical friction timescale to reach $a_{\rm crit},\,T_{\rm Cha},$ derived from Equation (58) by setting $\beta=\delta=0$ and divided by our more accurate estimate $T_{\bullet}.$ The dashed lines are the dynamical friction timescale, $T_{\rm Mxw},$ computed using the Maxwellian approximation and divided by $T_{\bullet}.$ This calculation quantifies the error one would make by employing the standard Chandrasekhar's formula in which the contribution of the fast stars is neglected, or by assuming that the velocities of the field stars follow a Maxwellian distribution.

of the fast stars to the drag force is smaller in this case.

4.3. Hardening

The phase of binary evolution determined by dynamical friction comes to an end when the binary's semi-major axis reaches $\sim a_{\rm h}$. Gravitational encounters will continue supplying stars to the binary at a rate that depends on the host galaxy morphology.

Dry mergers between luminous galaxies result in triaxial remnants, which leads to an efficient hardening of the binary (Khan et al. 2011; Vasiliev et al. 2014). After a major merger a galaxy is likely to retain some degree of triaxiality or flattening during its subsequent evolution. The timescale to decay from $a_{\rm h}$ to coalescence is (Vasiliev et al. 2015)

$$T_{\rm h} \approx 1.2 \times 10^9 \left(\frac{r_{\rm infl}}{300 {\rm pc}}\right)^{\frac{10+4\psi}{5+\psi}} \left(\frac{M_{\bullet} + m}{3 \times 10^9 M_{\odot}}\right)^{\frac{-5-3\psi}{5+\psi}} (61)$$

$$\phi^{\frac{-4}{5+\psi}} \left(\frac{4q}{(1+q)^2}\right)^{\frac{3\psi-1}{5+\psi}} p(e) \text{ yr}$$
(62)

with

$$p(e) = (1 - e^2) \left[k + (1 - k)(1 - e^2)^4 \right], \qquad (63)$$

$$k = 0.6 + 0.1 \log \left([M_{\bullet} + m]/3 \times 10^9 M_{\odot} \right).$$

The parameters ϕ and ψ parameterize the evolving hardening rate with values estimated from Monte Carlo simulations. In what follows we adopt $\phi = 0.4$ and $\psi = 0.3$ which are the values derived by Vasiliev et al. (2015) for triaxial galaxies.

We describe how much the binary must shrink by stellar-dynamical processes before the GW emission

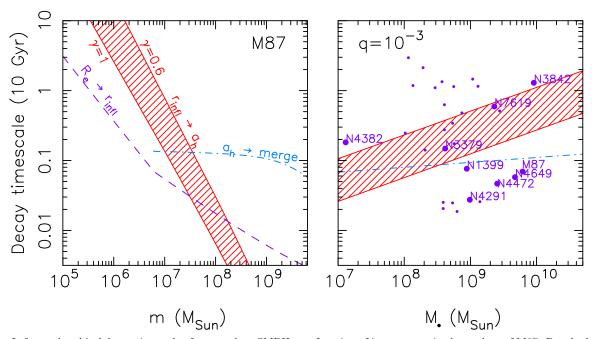


Fig. 9.— Left panel: orbital decay timescale of a secondary SMBH as a function of its mass, m, in the nucleus of M87. Purple-dashed line is from Equation (57) and gives the decay timescale from the effective radius of the galaxy, R_e , to the sphere of influence of the primary SMBH. Red-hatched region gives the timescale to decay from $r_{\rm infl}$ to $a_{\rm crit}$. This timescale was computed via Equation (60) setting $\gamma=1$ (left-red curve) and $\gamma=0.6$ (right-red curve) as representative values for the density profile slope of the inner core of M87. Blue-dot-dashed line is the hardening timescale to decay from a_h to coalescence computed using Equation (61), assuming triaxial geometry and a moderate eccentricity e=0.3. For $m \lesssim 10^8~M_{\odot}$ we find $T_{\bullet} > T_{\star}$. Right panel: orbital decay timescales as a function of M_{\bullet} for $q=10^{-3}$. Purple points give the dynamical friction timescale T_{\star} for the core-Sérsic galaxies in Dullo & Graham (2015). Larger points are systems with a direct SMBH mass measurement (Kormendy & Ho 2013). As before, red-hatched region gives the timescale to decay from $r_{\rm infl}$ to $a_{\rm crit}$ for $\gamma=0.6$ and $\gamma=1$. Blue-dot-dashed line is $T_{\rm h}$.

takes over using the ratio (Vasiliev et al. 2015):

$$\frac{a_{\rm h}}{a_{\rm GW}} \approx 55 \times \left(\frac{r_{\rm infl}}{30 {\rm pc}}\right)^{\frac{5}{10}} \left(\frac{M_{\bullet} + m}{10^8 M_{\odot}}\right)^{-\frac{5}{10}} \times f(e)^{\frac{1}{5}} \left(\frac{4q}{(1+q)^2}\right)^{\frac{4}{5}} \tag{64}$$

with

$$f(e) = \frac{(1-e)^{-\frac{7}{2}}}{1 + \frac{73}{24}e^2 + \frac{37}{96}e^4}$$
 (65)

and $a_{\rm GW}$ the separation at which gravitational wave radiation takes over. From Equation (64) one finds that $a_{\rm h} < a_{\rm GW}$ for $q \approx 10^{-3}$ and moderate eccentricities. Binaries with mass ratio lower than this value never enter the hardening phase. The quoted approximation formula therefore breaks down in this case because these systems are never in a properly stellar-dynamical hardening regime. These binaries transit directly from the dynamical friction phase to the phase where gravitational wave radiation leads to their rapid coalescence. Accordingly, in what follows we set $T_{\rm h}=0$ for $q\lesssim 10^{-3}$.

Equation (61) implies that stellar-dynamical interactions are able to drive the binary to coalescence on a timescale $\leq 1 \, \mathrm{Gyr}$ in any triaxial galaxy, and that the coalescence timescale weakly depends on the mass of the binary, and its mass ratio. Coalescence times also depend quite significantly on the binary eccentricity falling in the range from a few Gyr for almost circular binaries, to $\approx 10^8$ yr for very eccentric ones.

We note that Equation (61) was derived for major mergers, $q \gtrsim 0.1$. However, additional simulations performed using the Monte-Carlo code RAGA (Vasiliev 2015) showed that Equation (61) works remarkably well for all binaries with $q \gtrsim 10^{-2}$. At $q \approx 10^{-3}$ Equation (61) starts to break down, but even for $q = 10^{-3}$ it overestimates by only a factor of ≈ 3 the binary's coalescence timescale (E. Vasiliev; private communication). Hence, unless otherwise specified, in what follows we adopt Equation (61) in the full range of mass ratios $10^{-3} \le q \le 1$. The fact that T_h is only an order of magnitude estimate for the lowest mass ratio binaries we considered does not affect our calculations below, given that the total lifetime of these binaries is largely dominated by their dynamical friction timescale.

Finally, we note that the assumption of triaxiality in the field-star distribution made in Equation (61) is obviously inconsistent with the spherical density model used to compute the dynamical friction timescales above. However, galaxy mergers produce remnants with deviations from isotropy that are small both in velocity and configuration space (Vasiliev et al. 2015). Hence, we might expect our estimates of the dynamical friction timescales to give a reasonable approximation.

4.4. SMBH binary formation in early-type galaxies

Here we estimate the timescales associated with the three stages of binary evolution defined above for real galaxies and consider the possibility of "stalled" mergers in these systems, where a smaller satellite SMBH resides in the outer regions of the main host galaxy. We focus

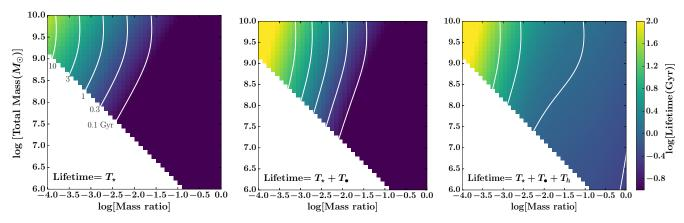


FIG. 10.— Lifetime of a SMBH binary (colorbar) as a function of its total mass and mass ratio. We set $\gamma=0.6$. Left panel shows the time for a SMBH binary to decay from $R_{\rm eff}$ to $r_{\rm inf}$, central panel to decay from $R_{\rm eff}$ to $a_{\rm crit}$, and right panel from $R_{\rm eff}$ until coalescence. The lifetime of a SMBH binary to the left of the solid white lines is above 10,3,1,0.3 and 0.1 Gyr respectively. The lifetime of SMBH binaries with a low mass ratio becomes significantly longer when we include in the calculation the timescale for dynamical friction inside $r_{\rm inf}$ which is often neglected in the literature.

on massive early type galaxies because (i) galaxy mergers are thought to play a crucial role in the late growth of these systems and, (ii) these galaxies are often observed to have extended density profile cores within the sphere of influence of the SMBH, which implies a long dynamical friction timescale. For these reasons, luminous early-type galaxies are likely hosts of stalled satellite SMBHs. On the other hand our results imply that in low mass ellipticals, SMBH binaries have a short timescale, i.e., shorter inspiral times, possibly in the decreasing or near constant eccentricity regime.

We start by considering the case of a widely studied massive galaxy such as M87, for which $M_{\bullet} \approx 6.15 \times 10^9 M_{\odot}$, $\sigma \approx 330 {\rm km~s^{-1}}$ (Kormendy & Ho 2013), $R_e \approx 9 {\rm kpc}$ (Lauer et al. 1995) and $r_{\rm infl} \approx 300 {\rm pc}$ (Marconi & Hunt 2003). Given these structural parameters, the calculation of the decay timescales can be simply performed by assuming that the secondary galaxy velocity dispersion is related to the mass of its central SMBH through the $M_{\bullet}-\sigma$ relation defined below in Equation (69) setting z=0 (Ferrarese & Merritt 2000; Gebhardt et al. 2000)

An additional parameter which needs to be defined is γ , the slope of the deprojected spatial density profile of stars within $r_{\rm infl}$. We adopt the two representative values $\gamma=0.6$ and 1, as motivated by the facts that the M87 density profile is observed to be nearly flat inside $r_{\rm infl}$ and values $\gamma\leq0.5$ are excluded by our assumption of kinematical isotropy.

The left panel of Figure 9 gives the orbital decay timescale as a function of the satellite SMBH mass inside M87 at the different stages of the evolution of the massive binary. The dynamical friction timescale to decay from the effective radius to the SMBH influence radius, T_{\star} , is shorter than $\approx 10^9 \mathrm{yr}$ for $m \gtrsim 5 \times 10^6$ implying that SMBH binaries are unlikely to stall near R_e . The hardening timescale to reach coalescence from the hard binary separation is quite short $\lesssim 10^9 \mathrm{yr}$, even for the moderate eccentricity we adopted e=0.3. The dynamical friction timescale to decay from r_{infl} to a_{h} can instead be extremely long. For $m \lesssim 10^8 M_{\odot}$, T_{\bullet} becomes longer than either T_{\star} or T_{h} , and it is longer than 10Gyr for

 $m \lesssim 10^6 M_{\odot} \ (m \lesssim 10^7 M_{\odot}) \text{ when } \gamma = 1 \ (\gamma = 0.6).$

In the right panel of Figure 9 we show the timescale of orbital decay T_{\star} for the sample of 31 core-Sérsic earlytype galaxies in Dullo & Graham (2015) (purple points). These systems are bright elliptical and lenticular galaxies with extended density profile cores. Dullo & Graham (2015) give the measured structural parameters of these galaxies, including R_e and σ , which we used to compute T_{\star} . This timescale is plotted as a function of the primary SMBH mass for $q=10^{-3}$. Larger symbols are systems for which a direct SMBH measurement is available in the literature (Kormendy & Ho 2013). The resulting T_{\star} is $\lesssim 10^9 \text{yr}$. The hardening timescale $T_{\rm h}$ (dotdashed line) also appears to be quite short $\leq 10^9 \text{yr}$, and, as expected, weakly dependent on the primary SMBH mass. Finally, the hatched red region gives T_{\bullet} which was computed through Equation (60) by setting (e.g., Merritt et al. 2009)

$$r_{\rm infl} \approx 35 \left(\frac{M_{\bullet}}{10^8 M_{\odot}}\right)^{0.56} \text{pc.}$$
 (66)

with M_{\bullet} given by Equation (69) at z=0.

The analysis shown in the right panel of Figure 9 confirms and generalizes our statement that the dynamical friction timescale inside the influence radius of a SMBH can become of the order the Hubble time in luminous spheroids. Not just in the core of M87 but for most galaxies in the sample we considered T_{\bullet} can be significantly larger then either T_{\star} or $T_{\rm h}$, and can become longer than the Hubble time even for relatively high mass ratio binaries. The overall trend indicating longer lifetimes for higher total mass galaxies results from the strong dependence of Equations (53), (54) and (56) on the galaxy effective-radius.

In Figure 10 we investigate further the dependence of the lifetime of a SMBH binary on its total mass and mass ratio. The total lifetime of a SMBH binary is given by $t_{\rm L} = T_\star + T_\bullet + T_{\rm h}$. We plot the lifetime of a massive black hole binary in the three different stages of the binary evolution as a function of the binary total mass and mass ratio. For the effective radius of the host galaxy

we use $R_{\rm e}=1.35\left(M_{\bullet}/10^8M_{\odot}\right)^{0.73}$ kpc where the mass dependence and normalization were obtained from the observed mass-radius relation of galaxies at redshift zero (Figure 7 in Forbes et al. (2008) for their sample of elliptical galaxies), and after expressing the galaxy mass as $M_{\rm m}=10^3M_{\bullet}$, assuming the latter relation holds at all redshifts.

Based on Figure 10 the amount of time the secondary SMBH spends to decay from the effective radius of the galaxy R_e to the influence radius of the central black hole is short, typically less than ~ 3 Gyr. Adding the time the binary spends in the dynamical friction phase until a_{crit} leads to significantly longer binary lifetimes. Figure 10 shows that including the dynamical friction timescale for high total mass and low mass ratio binaries expands the parameter space for long-lived binaries with lifetimes greater than ~ 3 Gyr, while there is a considerable amount of these binaries that have lifetimes greater than ~ 10 Gyr. This implies that binaries with high total mass and low mass ratio are expected to live long in the evolutionary stage between the SMBH influence radius and hardening radius of the binary. Based on Figure 7 we also expect that these binaries will have high eccentricities. The final phase in the evolution of a SMBH binary before coalescence is characterized by the hardening timescale which we add in the binary total lifetime in the right panel of Figure 10. The hardening timescale contributes mostly to the lifetime of high mass ratio binaries, being always shorter than $\approx 1 \text{Gyr}$.

5. STALLED SATELLITES IN MINOR MERGERS

In section 4 we studied the lifetime of a SMBH binary. We found that SMBH binaries with high total mass and low mass ratio are long-lived. These binaries are the product of minor galaxy mergers where a smaller galaxy is accreted by a giant galaxy. If the lifetime of a massive binary exceeds the time passed from its formation redshift to the present time the binary orbit stalls and the secondary SMBH becomes a *stalled satellite*. The number of stalled satellites over the Hubble time depends on the formation redshift of the binary and the rate at which galaxies in the relevant total mass and mass ratio range merge with each other.

The total galaxy merger rate is defined as the rate at which a galaxy with a primary SMBH of mass M_{\bullet} experiences mergers with other galaxies at a redshift z. The merger rate therefore depends on how the galaxy properties evolve with redshift. In order to model the evolution of mass, effective radius and velocity dispersion of a galaxy we follow below the redshift-dependent fitting formulae of Nipoti et al. (2012) for typical massive early-type galaxies

$$\mathcal{M}(z) = M_{\bullet}(1+z)^{-0.6} M_{\odot}$$
 (67)

$$\mathcal{R}_e(z) = 1.35 \left(\frac{M_{\bullet}}{10^8}\right)^{0.73} (1+z)^{-0.71} \,\text{kpc}$$
 (68)

$$\sigma(z) = 180 \left(\frac{M_{\bullet}}{10^8}\right)^{0.2} (1+z)^{0.056} \,\text{km/s}$$
 (69)

where now M_{\bullet} indicates the central SMBH mass at redshift z=0. In what follows unless otherwise specified we will use Equations (67)-(69) as our reference model.

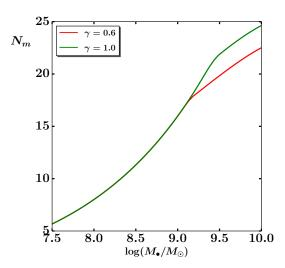


Fig. 11.— Average number of infalling satellites for 0 < z < 1 and as a function of the host galaxy SMBH mass for two different stellar cusp density profiles.

The differential merger rate of galaxies can be derived based on the differential fraction of galaxies with central SMBH mass M_{\bullet} at redshift z that are paired with a secondary galaxy having a mass ratio in the range q, q+dq, and the merger timescale for a galaxy pair with a given M_{\bullet} and q at a given z (e.g., Patton & Atfield 2008; Kitzbichler & White 2008; de Ravel et al. 2009; Bundy et al. 2009; Xu et al. 2012; López-Sanjuan et al. 2012). In this paper we use the pair fraction derived in Xu et al. (2012). The differential galaxy merger rate per unit mass ratio is then given by (Xu et al. 2012; Sesana 2013; Rasskazov & Merritt 2016)

$$\frac{dN_{\rm m}(z,q)}{dq\,dt} = 0.044 \frac{1}{q} \left(\frac{\mathcal{M}(z)}{10^{7.7} M_{\odot}}\right)^{0.3} \frac{(1+z)^{2.2}}{1+z/8} \text{Gyr}^{-1}$$
(70)

where $N_{\rm m}$ is the the number of mergers. In the work of Xu et al. (2012), Equation (70) refers to mergers in the data sample with maximum merger mass ratio $M_{\bullet}/m=2.5$. For the observed pair distribution as a function of the mass ratio q a good proxy is $\propto 1/q$ (e.g., Sesana 2013). Cosmological simulations in Rodriguez-Gomez et al. (2015) suggest that $\propto 1/q$ is also a good proxy for all mass ratios in the range $10^{-4} < q < 1$. More specifically, in Rodriguez-Gomez et al. (2015) $dN_m/dq_h \propto q_h^{-1.7}$, where q_h refers to the dark matter halo mass ratio. Following the work of Baes et al. (2003) and assuming a SMBH-halo mass relation $M_{\bullet} \propto M_h^{1.3}$ leads to $dN_m/dq \propto q^{-1.5}$ (i.e., between the linear scaling adopted here and a quadratic scaling).

We can calculate the expected average number of stalled satellite SMBHs, $N_{\rm s}$, for a galaxy with a central SMBH with mass M_{\bullet} , by integrating the differential merger rate (70) over the relevant range of redshift $0 < z < z_{\rm max}$ and mass ratio $q_{\rm min} < q < q_{\rm crit}$:

$$N_{\rm s}(M_{\bullet}) = \int_0^{z_{\rm max}} \int_{q_{\rm min}}^{q_{\rm crit}} \frac{dN_{\rm m}(z,q)}{dq \, dt} \frac{dt}{dz} dz dq \qquad (71)$$

where q_{crit} is the critical value of the mass ratio below which the lifetime of the massive binary exceeds the time

passed from its formation until today. This was computed as the solution to the equation

$$t_{\rm L}(q_{\rm crit}, z, \gamma) = 10 \,\text{Gyr} . \tag{72}$$

In this calculation we set $z_{\rm max}=1$ because at redshift lower than this ellipticals contain little gas and the SMBH of massive ellipticals grows primarily through minor mergers (e.g., Haehnelt & Kauffmann 2002). We consider secondary SMBHs with mass $\geq 10^6 M_{\odot}$, i.e., $q_{\rm min}=10^6 M_{\odot}/M_{\bullet}$, central SMBH masses within the range $7.5<\log(M_{\bullet})<10.0$, we use

$$\frac{dt}{dz} = \frac{1}{H_0(1+z)\sqrt{\Omega_{\rm M}(1+z)^3 + \Omega_{\Lambda}}}$$
 (73)

and assume a flat cosmology with W-MAP seven-years values for the cosmological parameters $H_0 = 70.3 \text{ (km/s)/Mpc}, \Omega_{\Lambda} = 0.729 \text{ and } \Omega_{\mathrm{M}} = 0.1338 \text{ (Komatsu et al. 2011)}.$ To give a sense of the merger inspiral efficiency we plot in Figure 11 the average number of infalling satellites for 0 < z < 1 and as a function of the host galaxy SMBH mass setting $q_{\mathrm{crit}} = 1$ in Equation (71). Note that the difference $(N_m - N_s)$ is the number of BH binaries that have reached coalescence.

In Figure 12 we plot N_s as a function of the host galaxy SMBH mass M_{\bullet} for $\gamma=0.6$ and $\gamma=1.0$. The galaxy properties are related to the mass of the SMBH through Equations (67)-(69), while we explore the effect of a steeper redshift-dependence in the galaxy properties using a different model from Nipoti et al. (2012). We find that the expected number of stalled satellites increases with the galaxy mass while adopting a different model for the redshift evolution of the galaxy properties does not affect significantly the number of the stalled holes.

We do the same calculation using the observed galaxy properties for the group of elliptical galaxies in Dullo & Graham (2015) and used the redshift dependence from Equations (67)-(68). For the galaxies for which we do not have a measurement of their SMBH mass we infer this using the $M_{\bullet} - \sigma$ relation (69) with z = 0. We also plot the expected number of stalled satellites based on the results of the cosmological simulation ILLUSTRIS taken from Kelley et al. (2016). More specifically, for different values of redshift in the range 0 < z < 1 and for the two density profiles in Figure 12 we computed the value of $q_{\rm crit}$. Using Figure 12 in Kelley et al. (2016) we calculated the number of stalled satellites we expect for a given total mass binary counting the number of mergers in the range $q < q_{\rm crit}$. Figure 2 in Kelley et al. (2016) gives the total number of mergers in the simulation for a given total binary mass. Adding the number of stalled satellites in the various redshift ranges and dividing by the total number of mergers for a given total binary mass leads to an estimate for the average number of stalled satellites expected from the results in ILLUSTRIS. Based on Figure 12 the three different treatments seem to agree pretty well with each other. For massive galaxies we expect a few stalled satellites within their inner cores.

The question on what spatial scale the satellites stall remains still unanswered. For this purpose, we computed the number of black holes that stall when setting $t_{\rm L}=T_{\star}$. With this choice, for the galaxies in our sample with $10^8 M_{\odot} \lesssim M_{\bullet} \lesssim 10^9 M_{\odot}$, i.e., N6876, N4073 and N4696,

the number of stalled satellites was roughly unchanged, demonstrating that in these specific galaxies the satellites are expected to reside at $\sim R_e$. For SMBH masses larger than this, however, setting $t_{\rm L}=T_{\star}$ gave a much smaller number of stalled binaries in most galaxies we considered. We conclude that for the assumed model of hard binary inspiral in a triaxial potential, nearly all the SMBHs in the most massive systems we considered stall at radii $r_{\rm h} \lesssim r \lesssim r_{\rm infl}$.

To address more precisely where the stalling might occur we plot in Figure 13 the time evolution of the semimajor axis of a secondary SMBH for two mass ratios $q = (10^{-3}, 10^{-4})$ and for $\gamma = 0.6$. The figure shows that the orbital decay significantly slows down at $\approx 0.1r_{\rm infl}$, which for a typical giant elliptical galaxy corresponds to galactocentric distances of tens of parsecs.

5.1. Observational evidence

The observational evidence of small-orbit SMBH binaries is still scarce. Electromagnetic tracers of post-merger galaxy cores are hard to identify. This makes difficult the study of the post-merger dynamics of binary SMBH systems; pairs of SMBHs are usually observed during the early stages in their dynamical evolution when still at \sim kpc separations. Although observing SMBH binaries at parsec scales is challenging since they cannot be spatially resolved in optical and X-ray, more work in detecting SMBH binaries at subkiloparsec scales ($\lesssim 100~\rm pc)$ is needed since discovering such systems and obtaining a census of their population properties would serve as a test of galaxy evolution models and would provide valuable constraints for stellar and gas dynamical models for the decay of the binary orbit.

If accretion is triggered along the course of the merger, direct evidence of SMBH binaries comes from the presence of active galactic nuclei (AGNs). Accretion by SMBHs can give origin to a rich phenomenology, that goes from dual to binary and off-set AGNs, in the radioloud or quite mode, according to their dynamics, habitat and merger type. Specifically, if only one SMBH is accreting it will be visible as an off-center AGN accreting from a small disk. If both binary components of the SMBH binary accrete then a dual or double AGN might be observed.

In this work we are interested in mergers that occur in gas-poor environments where collision processes are at play. Core galaxies are promising systems in which to search for SMBH binaries since they have experienced a number of minor mergers during their lifetime and are minimally affected by extinction. For example, a number of displaced SMBHs has been observed as off-set AGNs in host elliptical galaxies (e.g., Lena et al. 2014). A characteristic example is the galaxy M87 (NGC 4486) which has a measured 7.7 ± 0.3 pc projected displacement of the photocenter relative to the AGN (Batcheldor et al. 2010; Janowiecki et al. 2010). As a fraction of the rather large core radius $r_{\rm c}$, the weighted mean displacement is only $\approx 0.01r_{\rm c}$. The expected observed displacement Δr of the primary SMBH is defined as $\Delta r = q R/(1+q)$ for $q = 10^{-4}$ and $q = 10^{-3}$ with R the orbital separation between the two SMBHs. Based on Figure 13 the secondary SMBHs are expected to stall at a distance $a_{\rm stall} \approx 0.1 r_{\rm infl}$. At this radius we have $\Delta r \approx q \, a_{\rm stall}/(1+q)$ which

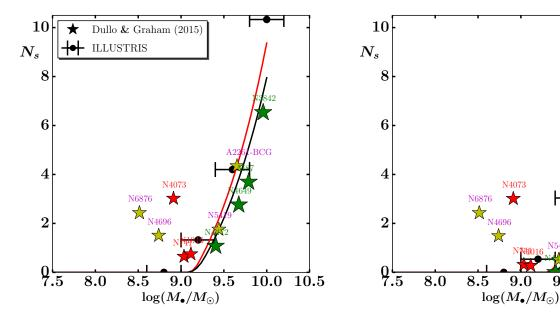


Fig. 12.— Expected average number of stalled satellites as a function of the host galaxy SMBH mass for $\gamma=0.6$ (left panel) and $\gamma=1.0$ (right panel). Solid red and black lines are calculated based on integral (71). For the red line we used Equations (67)-(69) while for the black line we used, keeping the same normalization, the steepest redshift-dependence model in Nipoti et al. (2012). Filled stars refer to the group of elliptical galaxies in Dullo & Graham (2015). Galaxies with a measured primary SMBH mass are depicted as green stars, while galaxies with a SMBH mass inferred from the $M_{\bullet}-\sigma$ relation are shown as red stars. Black points are derived using the results of the ILLUSTRIS simulation (Kelley et al. 2016). The average number of stalled satellites increases similarly with the galaxy mass in all three different treatments. The yellow stars refer to galaxies with observed double and multiple nuclei. Data for A2261-BCG, NGC 4696, NGC 5419 and NGC 6876 were taken from Postman et al. (2012), Arnalte Mur et al. (2006), Mazzalay et al. (2016) and Lauer et al. (2002); Dullo & Graham (2012) respectively.

gives $\Delta r/r_{\rm infl} \sim 10^{-4}~(q=10^{-3})$ and $\Delta r/r_{\rm infl} \sim 10^{-5}~(q=10^{-4})$. These values are small and not consistent with the observed off-center displacements mentioned in Lena et al. (2014) which are of order $\sim 10^{-1}-10^{-2}$ for the massive elliptical galaxies shown in Figure 13 following the sample of Lena et al. (2014). However, if we assume that the secondary SMBH is accreting, rather than the primary, then the predicted offsets, in this case the galactocentric distance of the satellite SMBH, appear to be consistent at least with those observed in NGC 4278 and NGC 5846.

Although difficult to be spatially resolved in optical and X-ray, giant ellipticals often host strong radio sources. For example, a pair of AGNs within the elliptical host galaxy 0402+379 and with a projected separation 7.2 pc has recently been discovered (Rodriguez et al. 2006, 2009; Burke-Spolaor 2011). This is the closest binary SMBH yet discovered within a core elliptical and may be the tip of the iceberg of SMBH binaries with parsec scale separations. Binary AGNs within host core ellipticals at subkiloparsec separations like the one in Rodriguez et al. (2006) could be explained as stalled holes in a slowly evolving orbit inside low-density cores.

Early observations have suggested the presence of double nuclei in core elliptical galaxies with the second nucleus at off-center subkiloparsec separations. A characteristic example is the double nucleus of the core elliptical galaxy NGC 5419 with the second nucleus at an off-center separation ~ 70 pc (Mazzalay et al. 2016). The projected separation between the two nuclei is smaller than the estimated SMBH influence radius ($r_{\rm infl}\approx 100$ pc) and much smaller than the core radius ($r_{\rm c}\approx 500$

pc). The same appears to be true in the case of NGC 4696 which has a secondary nucleus at ~ 30 pc from the center (Laine et al. 2003), which is slightly smaller than the estimated SMBH influence radius ($r_{\rm infl}\approx 40$ pc) and much smaller than the core radius ($r_{\rm c}\approx 250$ pc). These features in NGC 4696 have been interpreted as evidence of a recent minor merger with a gas-rich galaxy (Sparks et al. 1989; Farage et al. 2010). Similar is the case of NGC 6876 which has a double nucleus at ~ 30 pc from the center (Lauer et al. 2002; Dullo & Graham 2012). This is slightly smaller than the estimated SMBH influence radius ($r_{\rm infl}\approx 40$ pc) and much smaller than the galaxy inner core radius ($r_{\rm c}\approx 119$ pc).

9.5

10.0

10.5

More recent observations suggest the presence of multiple nuclei located (in projection) within the core elliptical galaxy A2261-BCG (Bonfini & Graham 2016). The estimated mass of the core and the central SMBH in A2261-BCG is $M_{\rm core} \sim M_{\bullet} \sim 2 \times 10^{10}$. This implies that if a SMBH is present at the center of this galaxy, then such nuclei are residing well inside its influence radius.

The double/multiple nuclei considered above have galactocentric separations that are below $r_{\rm infl}$ but well above the separation at which the binary can be considered a "hard" binary. We conclude that the equilibrium and stability of such double/multiple nuclei could be understood in terms of the long dynamical friction timescale within the influence radius of the host galaxy SMBH predicted by our models.

We conclude by noting that the stalled satellites predicted by our models are likely to be on highly eccentric orbits (See Section 2). The highly eccentric orbit of the satellite can also have interesting observational consequences. As the satellite is disrupted it will form

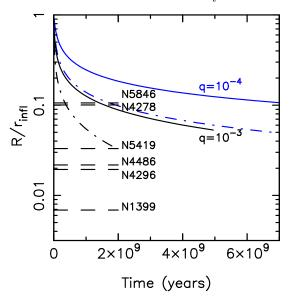


Fig. 13.— Evolution of orbital radius for $\gamma=0.6$ (solid lines) and $\gamma=1$ (dot-dashed lines) and a binary of mass-ratio $q=10^{-4}$ (black lines) and $q=10^{-3}$ (blue lines). Dashed horizontal lines give the value of the observed off-center displacement reported by Lena et al. (2014). The satellite galaxies stall at $\approx 0.1r_{\rm infl}$. Stalled binaries could produce "displacements" comparable to those observed in NGC 4278 and NGC 5846, if the secondary SMBH is accreting. Note that the time has been normalized such that $M_{\bullet}=5\times 10^9 M_{\odot}$ and $r_{\rm infl}=500\rm pc$, but it can be rescaled to any of the galaxies we considered using $t\to t\times (r_{\rm infl}/500\rm pc)^{3/2}(M_{\bullet}/5\times 10^9 M_{\odot})^{-1/2}$.

an eccentric disk-like structure around the nucleus of the primary galaxy. A characteristic example could be the nucleus of the low-luminosity elliptical galaxy NGC 4486B (companion to M87). NGC 4486B is unusual for a galaxy of its luminosity in having a well-resolved core. Two brightness peaks are observed in the core separated by ≈ 12 pc (Lauer et al. 1996). Neither peak is coincident with the galaxy photocenter, which falls between them. This double peak structure has been interpreted as evidence for an eccentric-disk of stars where the peaks would be the ansae of the disk orbiting a SMBH. The disk might be related to the disruption of a star cluster on an eccentric orbit by the tidal field of the primary SMBH; its eccentric nature would naturally result by the dynamical friction process in the flat density core. For example, taking $M_{\bullet} = 2 \times 10^8 M_{\odot}$ (Lauer et al. 1996), an inspiraling star cluster with total mass $m = 10^6 M_{\odot}$ will reach the center in $\approx 0.2 - 0.5$ Gyr starting from r_{infl} . If we assume a reasonable value for the cluster core radius of ≈ 2 pc then the cluster will be disrupted by the SMBH tidal field when it reaches a separation of ≈ 10 pc from the center. This distance appears to be consistent with the observed offsets of the two nuclear brightness peaks in NGC 4486B.

6. CONCLUSIONS

In this paper we study the orbital evolution of a massive binary which consists of a massive object moving near a SMBH of considerably larger mass and which sits

at the center of a galaxy. The main physical mechanism that drives the evolution of the binary is dynamical friction.

The main results of this paper are summarized below:

- 1) We study the orbital evolution of the massive body treating dynamical friction as a perturbation to the classic two-body problem. Unlike previous treatments we take into account the contribution to dynamical friction from stars moving faster than the massive body. Assuming that the density profile of field stars follows $\rho \propto r^{-\gamma}$, we find that the binary secular eccentricity always increases unless $\gamma \gtrsim 2$. Specifically, low mass-ratio binaries with a moderate initial eccentricity, $e_0 \gtrsim 0.3$, attain $e \gtrsim 0.9$ by the time they reach the hardening phase. Although the contribution from fast stars increases the orbital decay rate, for cusps shallower than $\rho \propto r^{-1}$ the dynamical friction timescale becomes very long.
- 2) We run N-body simulations with different resolutions and for various slopes of the stellar cusp density profile and mass of the secondary body. We confirm the expected theoretical prediction that for shallow density profile cusps the eccentricity increases while for $\gamma \gtrsim 2$ the eccentricity decreases during the inspiral.
- 3) We apply our treatment of dynamical friction to study the evolution of SMBH binaries formed in early-type galaxies. We treat independently the different phases involved in the evolution of the binary, compute the decay timescale that describes the dynamical friction phase and calculate the lifetime of a SMBH binary as a function of its total mass and mass ratio. We find that low mass ratio binaries, $q \lesssim 10^{-3}$, formed in massive elliptical galaxies ($\gamma < 1$) have a lifetime greater than a Hubble time. This results in stalled satellite SMBHs on eccentric orbits at a galactocentric distance of order one tenth the influence radius of the primary black hole.
- 4) We calculate the expected number of stalled satellites as a function of the host galaxy SMBH mass. We find that the number increases with the galaxy mass and that the brightest cluster galaxies should have a few of such satellites. We discuss our results in connection to displaced active galactic nuclei, double and multiple nuclei often observed in core elliptical galaxies and eccentric nuclear stellar disks.

ACKNOWLEDGEMENTS

We want to thank our colleague Eugene Vasiliev who provided insight and expertise that greatly assisted the research. We are thankful to the referee for his/her comments and suggestions that helped to improve the manuscript during its revising stages.

Alessandrini, E., Lanzoni, B., Miocchi, P., Ciotti, L., & Ferraro, F. R. 2014, ApJ, 795, 169
Arnalte Mur, P., Ellis, S. C., & Colless, M. 2006, PASA, 23, 33
Arca-Sedda, M., & Capuzzo-Dolcetta, R. 2014, ApJ, 785, 51
Alexander, T. 2005, Phys. Rep., 419, 65
Baes, M., Buyle, P., Hau, G. K. T., & Dejonghe, H. 2003,
MNRAS, 341, L44

Baes, M., Buyle, P., Hau, G. K. T., & Dejonghe, H. 2003, MNRAS, 341, L44
Baumgardt, H., Gualandris, A., & Portegies Zwart, S. 2006, MNRAS, 372, 174
Batcheldor, D., Robinson, A., Axon, D. J., Perlman, E. S., & Merritt, D. 2010, ApJ, 717, L6
Bédorf, J., Gaburov, E., & Portegies Zwart, S. 2015, Computational Astrophysics and Cosmology, 2, 8
Binney, J., & Tremaine, S. 1987, Princeton, NJ, Princeton University Press, 1987, 747 p.,
Bundy, K., Fukugita, M., Ellis, R. S., et al. 2009, ApJ, 697, 1369
Burke-Spolaor, S. 2011, MNRAS, 410, 2113
Bonfini, P., & Graham, A. W. 2016, ApJ, 829, 81
Chandrasekhar, S. 1943, ApJ, 97, 255
Danby, J. J. A., & Camm, G. L. 1957, MNRAS, 117, 50
de Ravel, L., Le Fèvre, O., Tresse, L., et al. 2009, A&A, 498, 379
Dullo, B. T., & Graham, A. W. 2012, ApJ, 755, 163
Dullo, B. T., & Graham, A. W. 2015, ApJ, 798, 55
Drory, N., & Alvarez, M. 2008, Panoramic Views of Galaxy Formation and Evolution, 399, 260
Dosopoulou, F., & Kalogera, V. 2016a, ApJ, 825, 70
Dosopoulou, F., & Kalogera, V. 2016b, ApJ, 825, 71
Farage, C. L., McGregor, P. J., Dopita, M. A., & Bicknell, G. V. 2010, ApJ, 724, 267
Ferrarese, Laura, & Merritt, David 2000, ApJ, 539, L9
Eorbes, D. A. Lasky, P. Graham, A. W. & Spitler, L. 2008

Ferrarese, Laura, & Merritt, David 2000, ApJ, 539, L9
 Forbes, D. A., Lasky, P., Graham, A. W., & Spitler, L. 2008, MNRAS, 389, 1924
 Gaburov, E., Harfst, S., & Portegies Zwart, S. 2009, New Active press.

Astronomy, 14, 630
Gebhardt, K., Bender, R., Bower, G., et al. 2000, ApJ, 539, L13
Gualandris, A., & Merritt, D. 2008, ApJ, 678, 780-797
Haehnelt, M. G., & Kauffmann, G. 2002, MNRAS, 336, L61 Harfst, S., Gualandris, A., Merritt, D., et al. 2007, New

Astronomy, 12, 357 Janowiecki, S., Mihos, J. C., Harding, P., et al. 2010, ApJ, 715,

972
Just, A., Khan, F. M., Berczik, P., Ernst, A., & Spurzem, R.
2011, MNRAS, 411, 653
Kalnajs, A. J., 1972, in IAU Colloquium No. 10, Gravitational
N-body problems, ed. M. Lecar (Dordrecht:Reidel), p. 13
Khan, F. M., Just, A., & Merritt, D. 2011, ApJ, 732, 89
Kelley, L. Z., Blecha, L., & Hernquist, L. 2016, arXiv:1606.01900
Kitzbichler, M. G., & White, S. D. M. 2008, MNRAS, 391, 1489
Kormendy, J., & Ho, L. C. 2013, ARA&A, 51, 511
King, I. R., & Minkowski, R. 1972, External Galaxies and
Ouasi-Stellar Objects 44, 87

Quasi-Stellar Objects, 44, 87

Komatsu, E., Smith, K. M., Dunkley, J., et al. 2011, ApJS, 192,

Lauer, T. R., Ajhar, E. A., Byun, Y.-I., et al. 1995, AJ, 110, 2622 Lauer, T. R., Tremaine, S., Ajhar, E. A., et al. 1996, ApJ, 471,

Lauer, T. R., Gebhardt, K., Richstone, D., et al. 2002, AJ, 124, 1975

Lena, D., Robinson, A., Marconi, A., et al. 2014, ApJ, 795, 146
Laine, S., van der Marel, R. P., Lauer, T. R., et al. 2003, AJ, 125, 478

López-Sanjuan, C., Le Fèvre, O., Ilbert, O., et al. 2012, A&A, 548, A7

Marconi, A., & Hunt, L. K. 2003, ApJ, 589, L21 Mazzalay, X., Thomas, J., Saglia, R. P., et al. 2016, MNRAS, 462, 2847

Matsubayashi, T., Makino, J., & Ebisuzaki, T. 2007, ApJ, 656,

McWilliams, S. T., Ostriker, J. P., & Pretorius, F. 2014, ApJ,

789, 156
Merritt, D., & Ferrarese, L. 2001, MNRAS, 320, L30
Merritt, D. 2006, ApJ, 648, 976
Merritt, D., Schnittman, J. D., & Komossa, S. 2009, ApJ, 699,

Merritt, D. 2013, Dynamics and Evolution of Galactic Nuclei, by David Merritt. ISBN: ¡ISBN¿9780691158600¡/ISBN¿. 544 pp. — 6 x 9 — 5 halftones. 136 line illus. Princeton: Princeton pp. — 6 x 9 — 5 name University Press, 2013,

Mulder W. A. 1983, A&A, 117, 9 Mikkola, S., & Valtonen, M. J. 1992, MNRAS, 259, 115 Nipoti, C., Treu, T., Leauthaud, A., et al. 2012, MNRAS, 422, 1714

Ostriker, E. C. 1999, ApJ, 513, 252 Patton, D. R., & Atfield, J. E. 2008, ApJ, 685, 235-246 Paczynski, B. 1976, Structure and Evolution of Close Binary Systems, 73, 75

Petts, J. A., Read, J. I., & Gualandris, A. 2016, MNRAS, 463, 858 Postman, M., Lauer, T. R., Donahue, M., et al. 2012, ApJ, 756,

159

Rasskazov, A., & Merritt, D. 2016, arXiv:1606.07484 Read, J. I., Goerdt, T., Moore, B., et al. 2006, MNRAS, 373, 1451 Rodriguez, C., Taylor, G. B., Zavala, R. T., et al. 2006, ApJ, 646,

Rodriguez, C., Taylor, G. B., Zavala, R. T., Pihlström, Y. M., & Peck, A. B. 2009, ApJ, 697, 37 Rodriguez-Gomez, V., Genel, S., Vogelsberger, M., et al. 2015,

MNRAS, 449, 49 Sesana, A. 2013, MNRAS, 433, L1 Sparks, W. B., Macchetto, F., & Golombek, D. 1989, ApJ, 345,

 Spinnato, P. F., Fellhauer, M., & Portegies Zwart, S. F. 2003, MNRAS, 344, 22
 Tremaine, S., & Weinberg, M. D. 1984, MNRAS, 209, 729
 van den Bosch, F. C., Lewis, G. F., Lake, G., & Stadel, J. 1999, ApJ, 515, 50

Vasiliev, E., Antonini, F., & Merritt, D. 2014, ApJ, 785, 163 Vasiliev, E., Antonini, F., & Merritt, D. 2015, ApJ, 810, 49 Vasiliev, E. 2015, MNRAS, 446, 3150

Valtaoja, E., Teräsranta, H., Tornikoski, M., et al. 2000, ApJ, 531, 744

Weinberg, M. D. 1986, ApJ, 300, 93 Xu, C. K., Zhao, Y., Scoville, N., et al. 2012, ApJ, 747, 85 Yu, Q. 2002, MNRAS, 331, 935