Activation cross sections of proton and deuteron induced nuclear reactions on holmium and erbium, related to the production of ¹⁶¹Er and ¹⁶⁰Er medical isotopes

F. Tárkányi^a, F. Ditrói^{a,*}, S. Takács^a, A. Hermanne^b, M. Baba^d

^aInstitute for Nuclear Research, Hungarian Academy of Sciences (ATOMKI), Debrecen, Hungary ^bCyclotron Laboratory, Vrije Universiteit Brussel (VUB), Brussels, Belgium ^cInstitute of Physics and Power Engineering (IPPE), Obninsk, Russia ^dCyclotron Radioisotope Center (CYRIC), Tohoku University, Sendai, Japan

Abstract

Experimental excitation functions for long-lived products in proton induced reactions were measured with the activation method in the 37-65 MeV energy range on natural holmium. Stacked foil irradiation technique and high resolution gamma spectrometry were used in order to measure cross-section data for the production of ¹⁶¹Er, ¹⁶⁰Er and ^{159,157}Dy. For comparison of the production routes of medically related ¹⁶¹Er and ¹⁶⁰Er radioisotopes new experimental cross section data were deduced for the ¹⁶²Er(p,x)^{161,160}Er and ¹⁶²Er(d,x)^{161,160}Er reactions by re-evaluating gamma-ray spectra from earlier measurements. No earlier data were found in the literature for these reactions. The experimental data are compared with results of TALYS theoretical code reported in TENDL-2015.

Keywords: Holmium and erbium target, proton and deuteron irradiation, ^{161,160}Er radioisotopes, ^{157,159}Dy radioisotopes

1. Introduction

In connection with research projects on activation cross-sections for different applications, we are performing a systematic experimental study of proton and deuteron induced activation cross-sections on different targets. Today, this study involves several hundreds of reactions taking place on the stable isotopes of more than 50 elements. We made first systematic study of proton and deuteron induced reactions on lanthanides, resulting in among others, isotope production data for ¹⁷⁷Lu, ¹⁶⁹Yb, ¹⁶⁷Tm, ¹⁷¹Er, ¹⁶⁵Er, ¹⁶⁰Er, ¹⁶⁶Ho, ¹⁶¹Ho, ¹⁶⁶Dy, ¹⁵⁹Dy, ¹⁵⁷Dy, ¹⁴⁹Tb, ¹⁵²Tb, ¹⁵⁵Tb, ¹⁶¹Tb, ¹⁵³Gd, ¹⁴⁰Nd, ¹⁴⁹Pm, ¹⁴⁷Pm, ¹³⁹Pr, ¹⁵³Sm, ¹⁴⁵Sm, ¹⁴³Pr, ¹⁴²Pr, ¹⁴¹Ce, ¹³⁹Ce, ^{137m}Ce and ¹³⁴Ce/¹³⁴La. Concerning nuclear reactions on monoisotopic ¹⁶⁵Ho we performed experiments on alpha particle induced reactions (Tárkányi et al., 2010), on deuteron induced activation data (Tárkányi et al., 2014, 2008a). Earlier we investigated the activation cross sections of proton induced reactions on holmium up to 36 MeV (Tárkányi

et al., 2008c) in connection with the production of medically related ¹⁶⁵Er (Beyer et al., 2004). In the present study we have extended the energy range up to 65 MeV in connection with the investigation of the production routes of medically related ¹⁶¹Er(¹⁶¹Ho) (Tárkányi et al., 2013) and ¹⁶⁰Er (Rosch, 2007). The production of ¹⁶¹Er has importance for indirect production of ¹⁶¹Ho $(T_{1/2} = 2.48 \text{ h}, \text{ electrons: } 32 \text{ keV})$ therapeutic radioisotope. The ¹⁶⁰Er ($T_{1/2} = 28.58$ h, electrons: 6.5 keV) was also suggested a candidate for internal radiotherapy (see (Rosch, 2007). During the evaluation of the production routes of ¹⁶⁰Er we found unpublished data for production of these radioisotopes by nat Er(p,x) and ^{nat}Er(d,x) reactions. The results for other reaction products of nat Er(p,x) and nat Er(d,x) reactions have already been published (Tárkányi et al., 2007b, 2008c).

2. Experimental

The irradiation of holmium samples was performed in 2014 at the LLN Cyclone110 cyclotron (Louvain la Neuve, Belgium) with 65 MeV protons, for 1 h at 35 nA beam intensity. The stack contained 19 sets of 10

^{*}Corresponding author: ditroi@atomki.hu

Preprint submitted to Applied Radiation and Isotopes 115(2016)262

μm Al, 116 μm In, 99.2 μm Al, 8.41 μm V, 99.2 μm Al, $26.2 \,\mu\text{m}$ Ho and $99.2 \,\mu\text{m}$ Al foils. The Al foils served as monitors and for catching of possible recoiled isotopes. The median proton energy in the last Ho foil in the stack was calculated as 36 MeV (Andersen and Ziegler, 1977). The stacks were mounted in a Faraday cup like target holder equipped with a long collimator. The activity of all produced radionuclides, both in the target material, and in the Al-backings/degraders/monitor foils were measured without chemical separation by using HPGe detector based spectrometers. The measurements started at nearly EOB + 10 h due to high dose rate of the irradiated targets and the transport time from LLN to VUB premises (Vrije Universiteit Brussel, Brussels, Belgium), hence only longer-lived activation products could be identified. Due to the multi-target irradiation, the large number of different target foils and the limited detector capacity, optimization of gamma-spectra measurements for all products was practically impossible. The data evaluation was performed in a standard way. Direct and cumulative cross-sections, depending on the contributing processes, were calculated from the activity measurements by using standard activation and decay formulas. The nuclear decay data used are collected in the Table 1 and were taken from (NuDat, 2014). The reaction Q-values were determined by using the NNDC Q-value calculator (Pritychenko and Sonzogni, 2003). The number of incident particles and the energy scale, initially derived from direct current measurement and accelerator settings, were corrected (Tárkányi et al., 1991) from the re-measured cross-sections over the whole energy range of the $^{nat}Al(p,x)^{22,24}Na$ monitor reactions compared with the recommended data from IAEA-TECDOC-1211 (Tárkányi et al., 2001). The uncertainties of the cross section values was estimated by the standard technique according to the recommendations of the ISO guide (International-Bureauof-Weights-and-Measures, 1993). The uncertainty of the energy scale was estimated by taking into account the energy uncertainty of the primary beam, the possible variation in the target thickness and the effect of beam straggling and cross checked through the re-measured excitation function of monitor reaction. The experimental and data evaluation of the *nat*Er(p,x) reaction are described in detail in (Tárkányi et al., 2008c) and are summarized here. The irradiations were done in 2006 at an external beam of CYRIC AVF 110 (Sendai, Japan) cyclotron at 70 MeV, for 1h at 58 nA beam intensity. The stack contained 13 stacked sets of Er (25 μ m), Co (50 μ m), Al (10 μ m), In (50 μ m) and Al (100 μ m) foils. The covered energy range for erbium was 69.5-59.4 MeV. The radioactivity of each sample and monitor foil was

measured by HPGe γ -spectrometers. The investigation of activation cross sections of ^{nat}Er(d,x) were done at the external beam lines of the cyclotrons of the VUB (E_d = 21 MeV) and of CYRIC (E_d = 40 MeV). The radioactivity of each sample and monitor foil was measured nondestructively by HPGe γ -spectrometers. The covered energy range was 40 -16 MeV. Commercial (Goodfellow) high purity Er foils (25 and 32 μ m) were stacked together with Ti (12 and 31 μ m) and Al (100 μ m) monitor foils. The spectrum measurements and the data evaluation were similar to described above. More details can be found in (Tárkányi et al., 2007a, 2008c). The used decay data and the reaction Q-values are also collected in Table 1.

3. Experimental results, excitation functions

For the experiments on Ho targets most of the activation products are short-lived compared to the rather long cooling time that had to be respected. Therefore, only excitation functions of a few longer-lived ($T_{1/2}$ > 3 h) could be measured. We have tried to deduce crosssections for production of the medically relevant ¹⁶⁵Er though the emitted X-rays (already investigated earlier, see (Tárkányi et al., 2008b), but similar X-rays are emitted from the longer-lived ¹⁶⁰Er, induced because of the higher energy irradiation in this experiment. Separation of the signals from the two isotopes is in principle possible but only with high uncertainties. It should also be mentioned, that from point of view of practical production the cross-section data at high energy for ¹⁶⁵Ho(p,n)¹⁶⁵Er are not so important, as the maximum of this reaction is below 20 MeV. The numerical values of the recently measured cross-sections of the investigated reactions are collected in Table 2. The excitation functions are shown in Figs. 1-4The cross sections are compared with the theoretical data available in the TENDL-2014 and TENDL-2015 on-line libraries (Koning et al., 2015, 2014) based on TALYS 1.6 code (Koning and Rochman, 2012).

3.1. The ${}^{165}Ho(p,5n){}^{161}Er$; ${}^{162}Er(p,x){}^{161}Er$ and ${}^{162}Er(d,x){}^{161}Er$ reactions

No cross section data have been reported earlier for production of the ¹⁶¹Er ($T_{1/2}$ = 3.21 h) (Fig. 1) produced by these reactions. The experimental threshold for the ¹⁶⁵Ho(p,5n) reaction is in good agreement with the calculated one (Fig. 1). Some energy shift can be observed with the predictions in TENDL-2015 for this reaction. According to Fig. 1 by bombarding ^{nat}Er up to 25 MeV proton energy and 35 MeV deuteron energy

Isotope I $^{\pi}$ T _{1/2}	Decay %		Contributing reactions ¹⁶⁵ Ho(p,x)	Q-value (keV) ¹⁶⁵ Ho(p,x)	Contributing reac- tions ^{nat} Er(p,x)	Q-value (keV) nat Er(p,x)	Contributing reac- tions ^{nat} Er(d,x)	Q-value (keV) ^{nat} Er(d,x)
161 _{Er} 3/2 ⁻ 3.21 h	EC: 100	211.15 592.6 826.6 931.7	(p,5n)	-32763.25	162 Er(p.pn) 164 Er(p.p3n) 166 Er(p.p5n) 167 Er(p.p6n) 168 Er(p.p7n) 170 Er(p.p9n) 161 Tm decay	-9204.23 -24955.25 -40081.87 -46518.34 -54289.66 -67550.67 -13288.2		
160 _{Er} 0 ⁺ 28.58 h	ε:100	160g Ho γ-lines 645.40 646.3 2 728.18 2 879.383 962.317 966.171	(p,6n)	-39973.0	162 Er(p,p2n) 164 Er(p,p4n) 166 Er(p,p6n) 167 Er(p,p7n) 168 Er(p,p8n) 160 Tm decay	-16411.6 -32162.6 -47289.3 -53725.7 -61497.0 -22956.2	162 Er(d,p3n) 164 Er(d,p5n) 166 Er(d,p7n) 167 Er(d,p8n) 168 Er(d,p9n) 160 Tm decay	-18636.2 -34387.2 -49513.8 -55950.3 -63721.6 -25180.7
157 _{Dy} 3/2 ⁻ 8.14 h	ε:100	326.336 (93)	(p,2p7n) 157 Ho decay	-59262.85 -62638.3				
159 _{Dy} 3/2 ⁻ 144.4 d	ε:100	58.0	(p,2p5n) ¹⁵⁹ Ho decay	-43377.58 -45997.53				

Table 1: Decay data of the produced radioisotopes and contributing production reactions (NuDat, 2014; Pritychenko and Sonzogni, 2003)

When complex particles are emitted instead of individual protons and neutrons the Q-values have to be decreased by the respective binding energies of the compound particles: np-d: +2.2 MeV; 2np-t: +8.48 MeV; n2p-³He: +7.72 MeV; 2np-re: +2.30 MeV

nuclear reactions only on ¹⁶²Er contribute to the production of ¹⁶¹Er. Therefore, from so called elemental cross sections isotopic cross section can be deduced. The values in TENDL-2015 are in acceptable agreement with the experimental data in the case of deuteron reactions on erbium, but cannot predict the neither the trend nor the values in the case of proton induced reactions. The comparison with the TENDL calculations for other bombarding particles and with the previous deuteron induced experimental data shows that the proton induced production route is a good alternative in the case of high energy proton accelerators, but at lower energy deuterons accelerators the deuteron route is preferable.

3.2. The ${}^{165}Ho(p,6n){}^{160}Er$, ${}^{nat}Er(p,x){}^{160}Er$ and ${}^{nat}Er(d,x){}^{160}Er$ reactions

The amount of ¹⁶⁰Er produced in the proton experiment was determined through the ¹⁶⁰Er(28.58 h) \rightarrow ^{160m}Ho(5.02 h) \rightarrow ³160gHo(25.6 min) decay chain. The ¹⁶⁰Er (28.58 h) radioisotope decays for 100 % by EC to the metastable state of ¹⁶⁰Ho (5.02 h, E_x = 59.983 keV). The quantification through the 59 keV gammaline was impossible due to the overlapping X-ray lines. The ^{160m}Ho isomeric state decays with IT: 73 % to the ground state of ¹⁶⁰Ho (25.6 min). The decay of the ¹⁶⁰Ho ground state is followed by strong high energy gamma-lines, which were used for determination of cross sections of ¹⁶⁰Er, by using spectra measured after the complete decay of directly produced ^{160m}Ho and ^{160g}Ho. The measured excitation functions are shown in Fig. 2, in comparison with the other production routes

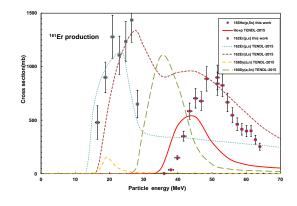


Figure 1: Measured excitation function of the 165 Ho(p,5n) 161 Er reaction in comparison with the theory, and with other production routes (TENDL-2015) 161 Er and with our previous experimental results on 162 Er(d,x)

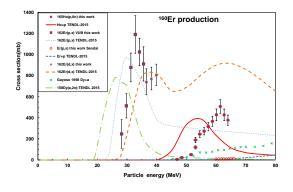


Figure 2: Excitation function of the 165 Ho(p,6n) 160 Er reaction in comparison with the theory and with other production routes of 160 Er

and with the results of the theoretical model code calculations. From Fig. 2 it is seen that the TENDL-2015 curve cannot describe again the excitation function for the proton induced reaction on holmium, at least it contains a large energy shift. The TENDL-2015 approach for 162 Er+p also contains an energy shift while the deuteron induced reaction on the same is predicted with acceptable agreement. In this case the deuteron induced reactions seem to be more preferable again, while the proton reaction on holmium is only recommended at high energy proton accelerators.

3.3. The ${}^{165}Ho(p,2p7n){}^{159}Dy$ reaction

The ¹⁵⁹Dy ($T_{1/2} = 144.4$ d) was identified through its low energy gamma-line (58 keV) with poor statistics. The cumulative cross section includes the decay of the ¹⁵⁹Ho parent ($T_{1/2} = 33.05$ min) (Fig. 3). There was no previous literature data found for this reaction. The TENDL-2015 curve cannot reproduce the trend of the experimental data, gives acceptable approximation only up to 50 MeV.

3.4. The ${}^{165}Ho(p,2p7n){}^{157}Dy$ reaction

In the investigated energy range the ¹⁵⁷Dy ($T_{1/2} = 8.14$ h) is produced directly and through the decay of ¹⁵⁷Ho ($T_{1/2} = 12.6$ min). The experimental and theoretical cross sections are shown in Fig. 4. There was no previous literature data found for this reaction. The TENDL-2015 curve cannot reproduce the trend of the experimental data again, gives acceptable approximation only up to 60 MeV.

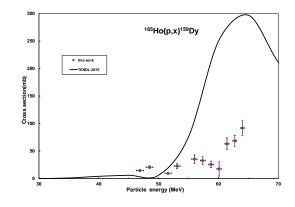


Figure 3: Excitation function of the $^{165}\mathrm{Ho}(\mathrm{p,x})^{159}\mathrm{Dy}$ reaction in comparison with the theory

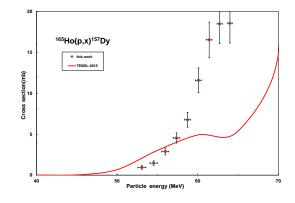


Figure 4: Excitation function of the 165 Ho(p,x) 157 Dy reaction in comparison with the theory

Table 2: Experimental cross sections for the ¹⁶⁵Ho(p,5n)¹⁶¹Er, ¹⁶⁵Ho(p,6n)¹⁶⁰Er and ¹⁶⁵Ho(p,x)¹⁵⁷Dy reactions

Proton ergy E ±∆E MeV	en-	mb	ction $\sigma \pm \Delta \sigma$						
		¹⁶¹ Er		¹⁶⁰ Er		¹⁵⁹ Dy		¹⁵⁷ Dy	
36.0	0.8	2.5	0.3						
38.0	0.8	36.3	4.7						
39.9	0.7	148.9	19.3						
41.7	0.7	350.5	45.4						
43.5	0.7	584.9	75.4						
45.2	0.6	704.5	90.9						
46.9	0.6	678.6	87.5	4.6	0.6	14.5	1.9		
48.5	0.6	886.6	114.3	22.2	2.9	20.7	2.8		
51.6	0.5	899.0	116.0	119.3	15.5				
51.6	0.5	841.3	108.5	50.8	6.7	9.6	1.3		
53.1	0.5	825.3	106.5	189.5	24.5	22.7	4.4	0.9	0.2
54.5	0.5	667.3	86.1	244.9	31.7			1.5	0.3
56.0	0.4	546.4	70.6	272.7	35.3	35.3	7.7	2.9	0.4
57.4	0.4	462.0	59.7	316.5	40.9	32.7	6.9	4.5	0.6
58.7	0.4	415.3	53.7	366.6	47.4	25.6	6.0	6.8	0.9
60.1	0.4	398.4	51.5	428.4	55.3	17.6	13.1	11.6	1.5
61.4	0.3	400.7	51.8	507.5	65.5	63.1	10.8	16.5	2.2
62.7	0.3	318.0	41.2	428.3	55.3	68.6	9.9	18.5	2.4
64.0	0.3	252.9	32.8	377.4	48.7	91.8	13.2	18.5	2.4

4. Comparison of the production routes of ¹⁶¹Ho and ¹⁶⁰Er.

4.1. ¹⁶¹Ho

¹⁶¹Ho ($T_{1/2} = 2.48$ h) can be produced directly and indirectly through decay. The direct production routes have already been investigated and reviewed by us (Tárkányi et al., 2013), where:

- irradiation of ¹⁵⁹Tb by α or ³He-particles relying on the ¹⁵⁹Tb(α ,2n)¹⁶¹Ho and ¹⁵⁹Tb(³He,n)¹⁶¹Ho reactions, and
- irradiation of dysprosium targets using protons via the ¹⁶¹Dy(p,n) and ¹⁶²Dy(p,2n) reactions or using deuterons via ¹⁶⁰Dy(d,n) and ¹⁶¹Dy(d,2n) reactions were discussed.

When using the 159 Tb(α ,2n), 162 Dy(p,2n) or ¹⁶¹Dy(d,2n) processes, also emission of only one neutron can take place, resulting in simultaneous production of ¹⁶²Ho, which is a radionuclide impurity. This radionuclide has a short half-life ground state 162g Ho (T_{1/2} = 15 min) and a longer-lived isomeric state $(T_{1/2} = 67.0 \text{ min})$. From the point of view of ¹⁶¹Ho production, the contamination with the longer-lived excited state is important shortly after EOB, but will be reduced by proper cooling time. The decay through internal transition of ^{162m}Ho is followed only by low energy, low intensity γ -ray emission, but the 38 % electron capture decay results in strong, high energy γ -lines. . From the excitation functions of the above mentioned reactions the following conclusions can be drawn:

- The production yields for the 162 Dy(p,2n) is the highest followed by the 161 Dy(d,2n), 159 Tb(α ,2n) and 161 Dy(p,n) processes.
- No 162m Ho impurity is produced when using of 159 Tb(³He,n), 161 Dy(p,n) and the 160 Dy(d,n) reactions. Among them the 161 Dy(p,n) reaction has the highest cross-section (σ_{max} 260 mb) followed by the 160 Dy(d,n) reaction(σ_{max} 60 mb) and the less productive 159 Tb(³He,n) (σ_{max} 1 mb).
- The element Tb is monoisotopic, relatively cheap and recovery is practically not necessary. We should add to this review the role of another important radionuclide impurity namely the ^{160m}Ho. By one more neutron evaporation in the above mentioned reactions the ¹⁶⁰Ho can be directly produced. The ^{160m}Ho (T_{1/2} = 5.02 h, 2⁻, IT 73 %) \rightarrow ^{160g}Ho (T_{1/2} = 25.6 min) decay chain results in high energy γ -rays.

The second route is indirect: production through the decay of ¹⁶¹Er. The disadvantage of the indirect production that the half-life of the ¹⁶¹Er ($T_{1/2} = 3.21$ h) is relatively short, which limits the irradiation time to be fully exploited as a generator. The production routes of ¹⁶¹Er at accelerators include proton and deuteron induced reaction on holmium and erbium, ³He- and α -particle induced reactions on dysprosium. The comparison of the excitation functions of these production routes is shown in Fig. 1. Except for the ¹⁶⁵Ho+p route all other reactions require highly enriched targets. As the abundances of ¹⁶²Er (0.14 %), ¹⁵⁸Dy (0.06 %), ¹⁶⁰Dy (2.34 %) are very low the highly enriched targets are expensive and target recovery has to be developed and used.

Particle ergy E±∆E MeV	en-	Cross se mb	ection $\sigma \pm \Delta \sigma$	Γ		
¹⁶² Er+	р	161		160		
		¹⁶¹ Er		¹⁶⁰ Er		
16.5	0.6	0.7	0.2			
18.8	0.5	1.3	0.2			
20.9	0.5	1.8	0.3			
22.9	0.4	1.6	0.3			
24.8	0.4	1.7	0.3			
26.5	0.4	2.0	0.3			
28.2	0.4	0.9	0.2	247.1	135.4	
29.8	0.3	1.1	0.2	514.0	115.4	
31.3	0.3	0.5	0.2	878.2	136.8	
32.8	0.3	1.5	0.3	1191.3	178.7	
34.2	0.3	2.3	0.4	1025.4	130.7	
35.6	0.3	5.3	0.7	911.6	162.2	
nat Er+p	Sendai					
60.0	0.5			7.7	0.9	
60.8	0.5			8.3	0.9	
61.7	0.5			8.6	1.0	
62.6	0.5			8.8	1.0	
63.4	0.4			8.2	0.9	
64.3	0.4			9.2	1.0	
65.1	0.4			9.9	1.1	
65.9	0.4			10.9	1.2	
¹⁶² Er+e	d					
36.5	0.3			742.6	122.0	
38.2	0.3			773.2	107.9	
39.9	0.3			808.3	101.4	

Table 3: Experimental cross sections for the 162 Er(p,x) 161 Er, 162, nat Er(p,x) 160 Er and 162 Er(d,x) 160 Er reactions

From other side the ¹⁶⁵Ho(p,n) reaction requires a high energy accelerator as the practical threshold is over 35 MeV. For the indirect routes the ¹⁶²Ho radionuclide impurity does not exist. But simultaneous production of longer-lived ¹⁶⁰Er results in high energy gamma-lines through the ¹⁶⁰Er (T_{1/2} = 28.58 h) \rightarrow ^{160m}Ho(T_{1/2} = 5.02 h) \rightarrow ^{160g}Ho (T_{1/2} = 25.6 min) decay chain.

4.2. ¹⁶⁰Er

For 160 Er (T_{1/2} = 28.6 h) the most important production routes are shown in Fig. 2. The 162 Er(p,x) and 162 Er(d,x) reactions have high cross sections, but the abundance of the 162 Er is very low (0.14 %). When using low enrichment or natural erbium targets irradiated with deuterons the radionuclide impurities arise from ¹⁶¹Er ($T_{1/2} = 3.24$ h), ¹⁶³Er ($T_{1/2} = 75$ min), ¹⁶⁵Er ($T_{1/2} = 10.3$ h), ¹⁶⁹Er ($T_{1/2} = 9.4$ d) and ¹⁷¹Er ($T_{1/2} = 7.52$ h) are formed. Except the ¹⁶⁹Er isotope all contaminants have shorter half-life than ¹⁶⁰Er, i. e. their amount can be minimized by proper cooling time. The presence of ¹⁶⁵Er and ¹⁶⁹Er in some cases does not disturb very much being therapeutic isotope and has no high energy gammas. Of course in case of erbium targets the product is carrier added. No carrier added ¹⁶⁰Er can be produced via the 165 Ho(p,6n) reaction at high energy accelerators and alpha induced reactions on dysprosium: ¹⁵⁸Dy(α ,2n) or ^{*nat*}Dy(α ,xn). In case of ¹⁵⁸Dy(α ,2n) there are no long-lived Er by-products. nat Dy target can also be used, because the yield is relatively high and the half-life of the simultaneously produced disturbing

¹⁶¹Er is significantly shorter ($T_{1/2} = 3.28$ h). The other byproduct, the ¹⁶⁵Er ($T_{1/2} = 10.3$ h) has no gamma lines and it is also therapeutic radioisotope.

5. Summary

The principal aim of this work was an investigation of the production possibility of the radiotherapy related ¹⁶¹Ho and ¹⁶⁰Er. We present experimental cross-sections for 165 Ho(p,5n) 161 Er, 165 Ho(p,5n) 160 Er, 165 Ho(p,x) 159 Dy 165 Ho(p,x) 157 Dy for the first time up to 65 MeV, ${}^{nat}Er(p,x)^{161}Er$ up to 36 MeV, ${}^{nat}Er(p,x)^{160}Er$ up to 70 MeV and $^{nat}Er(d,x)^{160,161}Er$ up to 40 MeV incident particle energies respectively. The TENDL-2015 theoretical data has problems with the prediction the shape of the excitation functions, which can be explained by the general weakness of the code by multiple particle emission and complex particle emission. The energy shifts in Fig. 1 cannot be explained in such a way. The comparison of the different production routes shows that for production of ¹⁶¹Ho of high radionuclide purity the 161 Dy(p,n), 162 Dy(p,2n) and 161 Dy(d,2n) reactions give the highest production yields. The ^{162m}Ho radionuclide impurity level of the last two reactions however is significant. No enriched target material is necessary in case of 159 Tb(α ,2n) (Tb is monoisotopic) but it requires accelerators having medium energy alpha particles. The ¹⁵⁹Tb(³He,n) and ¹⁶⁰Dy(d,n) reactions have very low cross sections. In case of ¹⁶⁰Er the ¹⁵⁸Dy(α ,2n) has higher specific activity and radionuclide purity. In case of 165 Ho(p,6n) the yield is higher, natural target can be used but the specific activity will be lower due to the simultaneous production of the stable 162,164 Er isotopes.

6. Acknowledgements

This work was done in collaboration of the Institute for Nuclear Research (Debrecen), VUB Brussels and Tohoku University (Sendai). The authors acknowledge the support of the respective institutions in providing the beam time and experimental facilities.

References

- Andersen, H. H., Ziegler, J. F., 1977. Hydrogen stopping powers and ranges in all elements. The stopping and ranges of ions in matter, Volume 3. The Stopping and ranges of ions in matter. Pergamon Press, New York.
- Beyer, G. J., Zeisler, S. K., Becker, D. W., 2004. The auger-electron emitter er-165: excitation function of the ho-165(p, n)er-165 process. Radiochimica Acta 92 (4-6), 219–222.
- International-Bureau-of-Weights-and-Measures, 1993. Guide to the expression of uncertainty in measurement, 1st Edition. International Organization for Standardization, GenĂ"ve, Switzerland.
- Koning, A. J., Rochman, D., 2012. Modern nuclear data evaluation with the talys code system. Nuclear Data Sheets 113, 2841.
- Koning, A. J., Rochman, D., Kopecky, J., Sublet, J. C., Bauge, E., Hilaire, S., Romain, P., Morillon, B., Duarte, H., van der Marck, S., Pomp, S., Sjostrand, H., Forrest, R., Henriksson, H., Cabellos, O., S., G., Leppanen, J., Leeb, H., Plompen, A., Mills, R., 2015. Tendl-2015: Talys-based evaluated nuclear data library.
- Koning, A. J., Rochman, D., van der Marck, S., Kopecky, J., Sublet, J. C., Pomp, S., Sjostrand, H., Forrest, R., Bauge, E., Henriksson, H., Cabellos, O., Goriely, S., Leppanen, J., Leeb, H., Plompen, A., Mills, R., 2014. Tendl-2014: Talys-based evaluated nuclear data library.
- NuDat, 2014. Nudat2 database (2.6).
- Pritychenko, B., Sonzogni, A., 2003. Q-value calculator.
- Rosch, F., 2007. Radiolanthanides in endoradiotherapy: an overview. Radiochimica Acta 95 (6), 303–311.
- Tárkányi, F., Ditrói, F., Hermanne, A., Takács, S., Ignatyuk, A. V., 2013. Investigation of production routes for the 161ho augerelectron emitting radiolanthanide, a candidate for therapy. Journal of Radioanalytical and Nuclear Chemistry 298, 277–286.
- Tárkányi, F., Ditrói, F., Takács, S., Csikai, J., Hermanne, A., Ignatyuk, A. V., 2014. Activation cross-sections of long lived products of deuteron induced nuclear reactions on dysprosium up to 50 mev. Applied Radiation and Isotopes 83, 18–24.
- Tárkányi, F., Hermanne, A., Király, B., Takács, S., Ditrói, F., Baba, M., Ohtsuki, T., Kovalev, S. F., Ignatyuk, A. V., 2007a. Study of activation cross-sections of deuteron induced reactions on erbium: Production of radioisotopes for practical applications. Nuclear Instruments & Methods in Physics Research Section B-Beam Interactions with Materials and Atoms 259 (2), 829–835.
- Tárkányi, F., Hermanne, A., Király, B., Takács, S., Ignatyuk, A. V., 2010. Study of excitation functions of alpha-particle induced nuclear reactions on holmium for tm-167 production. Applied Radiation and Isotopes 68 (3), 404–411.
- Tárkányi, F., Hermanne, A., Takács, S., Ditrói, F., Király, B., Baba, M., Ohtsuki, T., Kovalev, S. F., Ignatyuk, A. V., 2007b. Study of activation cross sections of deuteron-induced reactions on erbium

for applications. Journal of Labelled Compounds & Radiopharmaceuticals 50 (5-6), 487–488.

- Tárkányi, F., Hermanne, A., Takács, S., Ditrói, F., Király, B., Kovalev, S. F., Ignatyuk, A. V., 2008a. Experimental study of the ho-165(d, 2n) and ho-165(d, p) nuclear reactions up to 20 mev for production of the therapeutic radioisotopes er-165 and ho-166g. Nuclear Instruments & Methods in Physics Research Section B-Beam Interactions with Materials and Atoms 266 (16), 3529–3534.
- Tárkányi, F., Hermanne, A., Takács, S., Ditrói, F., Király, B., Kovalev, S. F., Ignatyuk, A. V., 2008b. Experimental study of the ho-165(p,n) nuclear reaction for production of the therapeutic radioisotope er-165. Nuclear Instruments & Methods in Physics Research Section B-Beam Interactions with Materials and Atoms 266 (15), 3346–3352.
- Tárkányi, F., Szelecsényi, F., Takács, S., 1991. Determination of effective bombarding energies and fluxes using improved stacked-foil technique. Acta Radiologica, Supplementum 376, 72.
- Tárkányi, F., Takács, S., Gul, K., Hermanne, A., Mustafa, M. G., Nortier, M., Oblozinsky, P., Qaim, S. M., Scholten, B., Shubin, Y. N., Youxiang, Z., 2001. Beam monitor reactions (chapter 4). charged particle cross-section database for medical radioisotope production: diagnostic radioisotopes and monitor reactions. Tech. rep., IAEA.
- Tárkányi, F., Takács, S., Hermanne, A., Ditrói, F., Király, B., Baba, M., Ohtsuki, T., Kovalev, S. F., Ignatyuk, A. V., 2008c. Study of activation cross sections of proton induced reactions on erbium for practical applications. Nuclear Instruments & Methods in Physics Research Section B-Beam Interactions with Materials and Atoms 266 (22), 4872–4876.