The LPM effect in sequential bremsstrahlung: 4-gluon vertices

Peter Arnold,¹ Han-Chih Chang,¹ and Shahin Iqbal² ¹Department of Physics, University of Virginia, Charlottesville, Virginia 22904-4714, USA

²National Centre for Physics, Quaid-i-Azam University Campus, Islamabad, 45320 Pakistan

(Dated: October 28, 2021)

Abstract

The splitting processes of bremsstrahlung and pair production in a medium are coherent over large distances in the very high energy limit, which leads to a suppression known as the Landau-Pomeranchuk-Migdal (LPM) effect. In this paper, we continue study of the case when the coherence lengths of two consecutive splitting processes overlap (which is important for understanding corrections to standard treatments of the LPM effect in QCD), avoiding soft-gluon approximations. In particular, this paper completes the calculation of the rate for real double gluon bremsstrahlung from an initial gluon with various simplifying assumptions (thick media; \hat{q} approximation; and large N_c) by now including processes involving 4-gluon vertices.

Contents

I. Introduction and ResultA. What we compute (and what we do not)B. Preview of ResultsC. Outline and Referencing	3 3 5 6
II. The $4\bar{y}\bar{x}$ diagram A. Starting point B. Color routings C. Helicity Sums D. Harmonic Oscillator Approximation	8 8 11 13 14
III. The Other Diagrams A. The $\bar{y}\bar{x}4$ diagram B. The $\bar{y}4\bar{x}$ diagram C. The $4\bar{4}$ diagram	16 16 17 18
IV. Summary of FormulaA. Diagrams with one 4-gluon vertexB. Diagrams with two 4-gluon vertices	20 20 21
V. Conclusion	22
Acknowledgments	22
A. More details on some formulas	22
B. The 4-gluon matrix element 1. $\langle C_{34}, C_{12} \delta H \rangle$ 2. $\langle B \delta H B' \rangle$	23 23 26
C. Relating $\bar{y}\bar{x}4$ to $4\bar{y}\bar{x}$	27
 D. Summary of Crossed and Sequential Formulas 1. Crossed Diagrams 2. 4-particle frequencies and normal modes 3. Sequential Diagrams 	29 29 31 31
E. Approximate analytic formula fitted to result	33
References	34

I. INTRODUCTION AND RESULT

When passing through matter, high energy particles lose energy by showering, via the splitting processes of hard bremsstrahlung and pair production. At very high energy, the quantum mechanical duration of each splitting process, known as the formation time, exceeds the mean free time for collisions with the medium, leading to a significant reduction in the splitting rate known as the Landau-Pomeranchuk-Migdal (LPM) effect [1, 2]. A long-standing problem in field theory has been to understand how to implement this effect in cases where the formation times of two consecutive splittings overlap.

Let x and y be the longitudinal momentum fractions of two consecutive bremsstrahlung gauge bosons. In the limit $y \ll x \ll 1$, the problem of overlapping formation times has been analyzed at leading logarithm order in refs. [3–5] in the context of energy loss of high-momentum partons traversing a QCD medium (such as a quark-gluon plasma). We subsequently developed and implemented field theory formalism needed for the more general case where x and y are arbitrary [6–8]. In this paper, we finally complete the calculation of the effect of overlapping formation times on the differential rate $d\Gamma/dx dy$ for double bremsstrahlung from an initial high-energy gluon (with various simplifying assumptions detailed below). The missing element, presented in this paper, is the inclusion of processes involving the 4-gluon vertex.

A. What we compute (and what we do not)

The preceding work [6–8] computed all of the interference contributions involving only 3-gluon vertices, which are presented by the diagrams of figs. 1 and 2, which we respectively refer to as "crossed" and "sequential" diagrams. The upper (blue) part of each diagram depicts a contribution to the amplitude and the lower (red) part depicts a contribution to the tribution to the tribution to the tribution to the tribution are shown; their (many) interactions with the medium are implicit. (See ref. [6] for more details.)

In this paper, we will evaluate the remaining contributions, which are the diagrams involving 4-point gluon vertices, shown in figs. 3 and 4. (We will see later, by a symmetry argument, that the $\bar{y}4\bar{x}$ contribution in fig. 3 vanishes.) Once we find the correct normalization of the 4-gluon vertex in our formalism, the evaluation of these diagrams will be a relatively straightforward application of techniques developed in previous papers [6, 7].

As discussed in the preceding work [6, 7], it is possible to set up the formalism in a quite general way that would require both highly non-trivial numerics and a non-trivial treatment of color dynamics to implement, but one can proceed much further analytically by making a few additional approximations. Though the methods we discuss in this paper can be applied more generally, we will follow refs. [6, 7] when it comes to explicit calculations, by making the following approximations.

- We will assume that the medium is static, uniform and infinite (which in physical terms means approximately uniform over the formation time and corresponding formation length).
- We take the large- $N_{\rm c}$ limit of QCD to simplify the color dynamics.

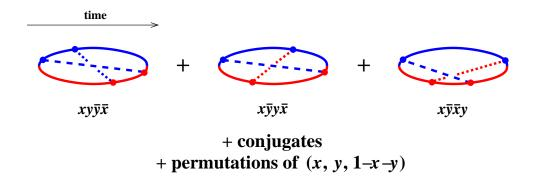


FIG. 1: The subset of interference contributions to double splitting previously evaluated in ref. [6], the "crossed" diagrams, depicted as amplitudes (blue) sewn together with conjugate amplitudes (red). The dashed lines are colored according to whether they were first emitted in the amplitude or conjugate amplitude. To simplify the drawing, all particles, including bremsstrahlung gluons, are indicated by straight or curved lines. The long-dashed and short-dashed lines are the daughters with momentum fractions x and y respectively. The naming of the diagrams indicates the time order in which emissions occur in the amplitude and conjugate amplitude. For instance, $x\bar{y}y\bar{x}$ means first (i) x emission in the amplitude, then (ii) y emission in the conjugate amplitude, then (iii) y emission in the amplitude, and then (iv) x emission in the conjugate amplitude.

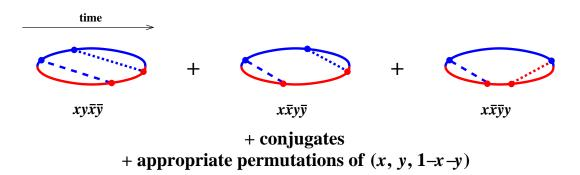


FIG. 2: The interference contributions evaluated in ref. [7]: the "sequential" diagrams.

• We make the multiple-scattering approximation to interactions with the medium, appropriate for very high energies and also known as the harmonic oscillator or \hat{q} approximation.

In this paper, we focus on completing the calculation of the rate for producing two *real* bremsstrahlung gluons $(g \to ggg)$. We defer to another time the related calculation of the change in the *single*-bremsstrahlung rate due to virtual corrections. (In the special limiting case $y \ll x \ll 1$, the sum of these real and virtual processes has been worked out in the context of leading parton average energy loss in refs. [3–5] and is related to anomalous scaling of the effective medium parameter \hat{q} with energy.)

Finally, as discussed in ref. [7], the double bremsstrahlung rate $d\Gamma/dx \, dy$ by itself includes processes where two single-bremsstrahlung processes are separated by times large compared to their corresponding formation times. In the idealization of an infinite, uniform medium, this causes $d\Gamma/dx \, dy$ to be formally infinite. But what we actually want to know is the

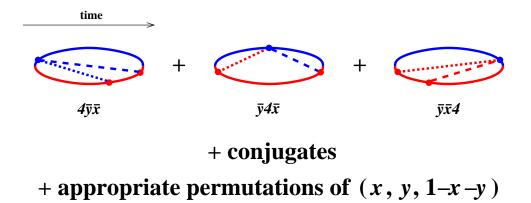
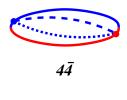


FIG. 3: The interference contributions involving a single 4-gluon vertex. The naming conventions are the same as described in the caption of fig. 1 with the addition that "4" indicates a 4-gluon vertex where x and y are emitted simultaneously.



+ conjugate

FIG. 4: The interference contribution involving two 4-gluon vertices.

correction to double bremsstrahlung due to overlapping formation times,

$$\Delta \frac{d\Gamma}{dx \, dy} \equiv \frac{d\Gamma}{dx \, dy} - \left[\frac{d\Gamma}{dx \, dy}\right]_{\rm IMC},\tag{1.1}$$

where $[d\Gamma/dx \, dy]_{\rm IMC}$ represents the idealized in-medium "Monte Carlo" result one would obtain based only on the rates for single-bremsstrahlung processes. See the introduction of ref. [7] for a detailed explanation. The correction $\Delta d\Gamma/dx \, dy$ is finite and only depends on time separations that are \leq formation times. The subtraction (1.1) is an issue relevant only to the the sequential diagram contributions of fig. 2; we will not need to worry about it when evaluating the 4-gluon vertex diagrams of figs. 3 and 4. The subtraction will be relevant only for presenting complete, final results for the double bremsstrahlung rate, which combine all the contributions of figs. 1–4.

B. Preview of Results

Numerical results for the total $\Delta d\Gamma/dx dy$ are shown in fig. 5, which includes all contributions from figs. 1–4. In ref. [7], it was shown that the contribution from crossed and sequential diagrams (figs. 1 and 2) scale as $1/xy^{3/2}$ for $y \ll x \ll 1$, and for this reason it

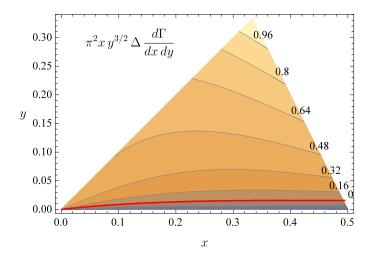


FIG. 5: Result for $\pi^2 x y^{3/2} \Delta d\Gamma/dx dy$ in units of $C_{\rm A}^2 \alpha_{\rm s}^2 \sqrt{\hat{q}_{\rm A}/E}$ [which is equivalent to saying the result for $\Delta d\Gamma/dx dy$ in units of (1.2)]. Since all three final state particles are gluons and so are identical particles, we only show results for the region $y < x < z \equiv 1-x-y$. (All other orderings are related by permutation.) The red line shows where the result vanishes, dividing the sub-region of positive corrections from the sub-region of negative corrections. At the apex $(x=y=\frac{1}{3})$ of the triangular region, $\pi^2 x y^{3/2} \Delta d\Gamma/dx dy = 1.12 C_{\rm A}^2 \alpha_{\rm s}^2 \sqrt{\hat{q}_{\rm A}/E}$.

has been convenient to show the result in fig. 5 in units of

$$\frac{C_{\rm A}^2 \alpha_{\rm s}^2}{\pi^2 x y^{3/2}} \sqrt{\frac{\hat{q}_{\rm A}}{E}}.$$
(1.2)

In comparison to the similar plot in ref. [7], not much has changed: the inclusion of the 4-gluon vertex contributions of figs. 3 and 4 in this paper have had only a small effect on the total. We show the contributions of figs. 3 and 4 individually in figs. 6 and 7. The first of these is numerically negligible compared to the total of fig. 5. (We do not know any qualitative explanation for why it should be so small.¹) The second (fig. 7) is only a very modest contribution to the total.

None of the new, 4-gluon vertex contributions to $\Delta d\Gamma/dx dy$ grow as quickly as (1.2) for $y \ll x \ll 1$. We find that they instead scale as $1/y^{1/2}$ in this limit.

C. Outline and Referencing

In the next section, we show how to calculate the $4\bar{y}\bar{x}$ interference diagram of fig. 3, which will be our canonical example in this paper. Section III then explains how to obtain all of the other diagrams involving 4-gluon vertices. A summary of final formulas is given in

¹ Some readers may wonder if (i) this contribution vanishes for some unidentified reason and (ii) the small numbers are just artifacts of imprecise numerical calculations. However, we have checked that fig. 5 does not change when we steadily increase the precision of our calculations (including the working precision of intermediate calculations).

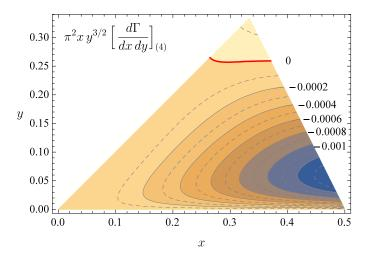


FIG. 6: As fig. 5 but only showing the contribution from the diagrams of fig. 3, which are the diagrams with a single 4-gluon vertex. At the apex, $\pi^2 x y^{3/2} [d\Gamma/dx \, dy]_{(4)} = 0.00012 C_A^2 \alpha_s^2 \sqrt{\hat{q}_A/E}$.

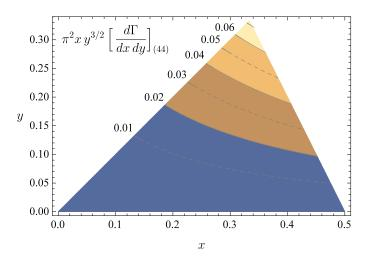


FIG. 7: As fig. 5 but only showing the contribution from the diagrams of fig. 4, which are the diagrams with two 4-gluon vertices. At the apex, $\pi^2 x y^{3/2} [d\Gamma/dx \, dy]_{(44)} = 0.072 C_A^2 \alpha_s^2 \sqrt{\hat{q}_A/E}$.

section IV, and we offer our brief conclusion in section V. Along the way, some details and cross-checks are relegated to appendices. In particular, for the sake of completeness, we have collected in Appendix D the formulas for crossed and sequential diagrams from refs. [6–8], so that this paper contains, in one place, all the formulas necessary for implementing the complete calculation of $\Delta d\Gamma/dx dy$. Also, the integral formula we will derive for $\Delta d\Gamma/dx dy$ is a complicated expression that is painstaking to implement. In Appendix E, we provide, as an alternative, a relatively simple analytic formula that has been fitted to approximate fig. 5 very well.

In this paper, we will occasionally (in footnotes and appendices) use the author acronym AI as shorthand for Arnold and Iqbal [6] so that, for example, we may write "AI (5.2)" to refer to eq. (5.2) of ref. [6].

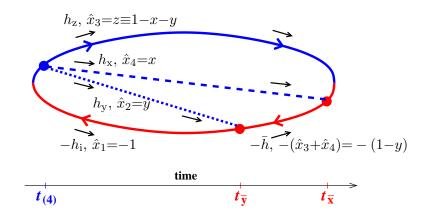


FIG. 8: Labeling conventions for helicities h_i and longitudinal momenta x_i for the $4\bar{y}\bar{x}$ interference diagram.

II. THE $4\bar{y}\bar{x}$ DIAGRAM

A. Starting point

We start with the $4\bar{y}\bar{x}$ diagram shown in fig. 8. In the notation of ref. [6], this is

$$\begin{bmatrix}
\frac{dI}{dx\,dy}
\end{bmatrix}_{4\bar{y}\bar{x}} = \left(\frac{E}{2\pi}\right)^2 \int_{t_{(4)} < t_{\bar{y}} < t_{\bar{x}}} \sum_{\text{pol.}} \langle |i\,\overline{\delta H}| \boldsymbol{B}^{\bar{x}} \rangle \langle \boldsymbol{B}^{\bar{x}}, t_{\bar{x}} | \boldsymbol{B}^{\bar{y}}, t_{\bar{y}} \rangle \langle \boldsymbol{B}^{\bar{y}} | i\,\overline{\delta H} | \boldsymbol{C}_{34}^{\bar{y}}, \boldsymbol{C}_{12}^{\bar{y}} \rangle \\
\times \langle \boldsymbol{C}_{34}^{\bar{y}}, \boldsymbol{C}_{12}^{\bar{y}}, t_{\bar{y}} | \boldsymbol{C}_{34}^{(4)}, \boldsymbol{C}_{12}^{(4)}, t_{(4)} \rangle \langle \boldsymbol{C}_{34}^{(4)}, \boldsymbol{C}_{12}^{(4)} | - i\,\delta H | \rangle. \quad (2.1)$$

 $\langle \mathbf{C}_{34}^{\bar{\mathbf{y}}}, \mathbf{C}_{12}^{\bar{\mathbf{y}}}, t_{\bar{\mathbf{y}}} | \mathbf{C}_{34}^{(4)}, \mathbf{C}_{12}^{(4)}, t_{(4)} \rangle$ and $\langle \mathbf{B}^{\bar{\mathbf{x}}}, t_{\bar{\mathbf{x}}} | \mathbf{B}^{\bar{\mathbf{y}}}, t_{\bar{\mathbf{y}}} \rangle$ represent, respectively, the (i) 4-particle evolution of the initial time interval $t_{(4)} < t < t_{\bar{\mathbf{y}}}$ in the figure, and (ii) 3-particle evolution of the system in the final interval $t_{\bar{\mathbf{y}}} < t < t_{\bar{\mathbf{x}}}$. Because of the symmetries of the problem, these have been reduced to effective (i) 2-particle and (ii) 1-particle problems in non-Hermitian two-dimensional quantum mechanics, described by effective transverse coordinates (i) ($\mathbf{C}_{34}, \mathbf{C}_{12}$) and (ii) \mathbf{B} . δH represents the piece of the fundamental QCD Hamiltonian associated with the splitting vertices for the high-energy particles (as opposed to the interactions of those high-energy particle with the medium, or the interaction of the medium with itself). So $\langle \mathbf{C}_{34}^{(4)}, \mathbf{C}_{12}^{(4)} | \delta H | \rangle$ represents the matrix element for the 4-gluon splitting vertex in fig. 8, appropriately normalized according to the normalization conventions for the states $|\mathbf{C}_{34}^{(4)}, \mathbf{C}_{12}^{(4)} \rangle$ and $|\rangle$ given in ref. [6].

Above, $C_{ij} \equiv (\mathbf{b}_i - \mathbf{b}_j)/(x_i + x_j)$ where the \mathbf{b}_i are the various transverse positions of the individual particles and x_i are their longitudinal momentum fractions (defined as negative for particles in the conjugate amplitude). $\mathbf{B} \equiv \mathbf{B}_{12} = \mathbf{B}_{23} = \mathbf{B}_{31}$ is defined similarly for the case of three particles.

The appropriately normalized results for the 3-gluon vertices were found in ref. [6]:²

$$\langle \boldsymbol{B}|\delta H|\rangle = -\frac{igT_{i\to jk}^{\text{color}}}{2E^{3/2}}\,\boldsymbol{\mathcal{P}}_{i\to jk}\cdot\boldsymbol{\nabla}\delta^{(2)}(\boldsymbol{B})$$
(2.2)

 2 AI (4.13–15)

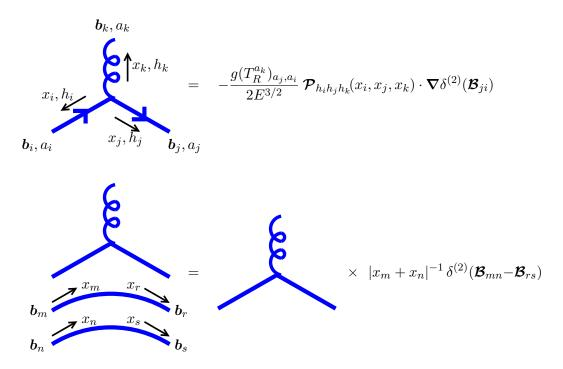


FIG. 9: The diagrammatic rules for splittings linking (via either $-i \,\delta H$ or $+i \,\delta H$) the state $|\rangle$ to $|\mathbf{B}\rangle$ (top rule) or $|\mathbf{B}\rangle$ to $|\mathbf{C}_{34}, \mathbf{C}_{12}\rangle$ or permutation thereof (bottom rule). $\mathbf{\mathcal{B}}_{uv} \equiv (\mathbf{b}_u - \mathbf{b}_v)/(x_u + x_v)$ and may refer, in different contexts, to \pm the 3-particle \mathbf{B} , or one of the 4-particle \mathbf{C}_{uv} , or to some mixture. However, note that $\mathbf{\mathcal{B}}_{ji} = \mathbf{\mathcal{B}}_{kj} = \mathbf{\mathcal{B}}_{ik}$ in the top rule, which can be used to always write expressions in terms of 3-particle \mathbf{B} and/or 4-particle \mathbf{C}_{ij} 's. The blue arrows on the particle line indicate color flow of color representation R. (In the case of R=A, appropriate to $g \rightarrow gg$ splitting, the direction of the color flow does not matter.) \mathbf{b}_l , a_l , x_l , and h_l indicate the transverse position, color index, longitudinal momentum, and helicity of each particle. The black arrows give the convention for the flow of x_l and h_l in the statement of the rule, and these values should be negated if they are instead defined by flow in the opposite direction. In the bottom rule, color and helicity indices and their contractions are not explicitly shown for the spectators because they are trivially contracted. Conservation of longitudinal momentum means $x_i + x_j + x_k = 0$ (top) and additionally $x_m = x_r$ and $x_n = x_s$ (bottom).

and

$$\langle \boldsymbol{C}_{41}, \boldsymbol{C}_{23} | \delta H | \boldsymbol{B} \rangle = -\frac{igT_{i \to jk}^{\text{color}}}{2E^{3/2}} \, \boldsymbol{\mathcal{P}}_{i \to jk} \cdot \boldsymbol{\nabla} \delta^{(2)}(\boldsymbol{C}_{23}) \, |\hat{x}_4 + \hat{x}_1|^{-1} \, \delta^{(2)}(\boldsymbol{C}_{41} - \boldsymbol{B}), \tag{2.3}$$

where T^{color} are color generators and the $\mathcal{P}_{i \to jk}$ are proportional to square roots of helicitydependent, vacuum Dokshitzer-Gribov-Lipatov-Altarelli-Parisi (DGLAP) splitting functions. These were translated into the more general diagrammatic rules of fig. 9, which apply to $\langle \boldsymbol{B} | -i \, \delta H | \rangle$, $\langle \boldsymbol{C}_{ij}, \boldsymbol{C}_{kl} | -i \, \delta H | \boldsymbol{B} \rangle$, $\langle | -i \, \delta H | \boldsymbol{B} \rangle$ and $\langle \boldsymbol{B} | -i \, \delta H | \boldsymbol{C}_{ij}, \boldsymbol{C}_{kl} \rangle$, as well as similar matrix elements $\langle \cdots | +i \, \overline{\delta H} | \cdots \rangle$ relevant to evolution in the conjugate amplitude. [The bar over $\overline{\delta H}$ here and in formulas like (2.1) is just a notation for emphasizing that δH is operating on particles in the conjugate amplitude in those cases.]

In appendix B, we apply the same methodology to evaluating the 4-gluon vertex we need

$$\begin{split} \mathbf{b}_{l}, a_{l} & h_{l} & \mathbf{b}_{k}, a_{k} \\ h_{i} & \mathbf{b}_{k}, a_{k} \\ h_{i} & \mathbf{b}_{k}, a_{i} \\ h_{i} & \mathbf{b}_{j}, a_{j} \end{split} = \\ \begin{split} \mp ig^{2} \Big[f^{a_{i}a_{j}e} f^{a_{k}a_{l}e} (\delta_{h_{i}, -h_{k}} \delta_{h_{l}, -h_{j}} - \delta_{h_{i}, -h_{l}} \delta_{h_{j}, -h_{k}}) \\ & + f^{a_{i}a_{k}e} f^{a_{j}a_{l}e} (\delta_{h_{i}, -h_{j}} \delta_{h_{k}, -h_{l}} - \delta_{h_{i}, -h_{l}} \delta_{h_{j}, -h_{k}}) \\ & + f^{a_{i}a_{l}e} f^{a_{j}a_{k}e} (\delta_{h_{i}, -h_{j}} \delta_{h_{k}, -h_{l}} - \delta_{h_{i}, -h_{k}} \delta_{h_{l}, -h_{j}}) \Big] \\ \times (2E)^{-2} |x_{i}x_{j}x_{k}x_{l}|^{-1/2} |x_{k} + x_{l}|^{-1} \delta^{(2)}(\mathcal{B}_{ij}) \delta^{(2)}(\mathcal{B}_{kl}) \end{split}$$

FIG. 10: The diagrammatic rule for a 4-gluon vertex without additional spectators (e.g. as in the $4\bar{y}\bar{x}, \bar{y}\bar{x}4$ and $4\bar{4}$ diagrams of figs. 3 and 4 but not the $\bar{y}4\bar{x}$ diagram). The rule is symmetric under permutations of the four gluon lines, though this is not obvious from the way it is written. The upper and lower signs of \mp apply when the 4-gluon interaction is in the amplitude and conjugate amplitude, respectively.

above and find

$$\langle \boldsymbol{C}_{34}, \boldsymbol{C}_{12} | \delta H | \rangle = g^{2} \Big[f^{a_{1}a_{2}e} f^{a_{3}a_{4}e} (\delta_{h_{1},-h_{3}} \delta_{h_{4},-h_{2}} - \delta_{h_{1},-h_{4}} \delta_{h_{2},-h_{3}}) \\ + f^{a_{1}a_{3}e} f^{a_{2}a_{4}e} (\delta_{h_{1},-h_{2}} \delta_{h_{3},-h_{4}} - \delta_{h_{1},-h_{4}} \delta_{h_{2},-h_{3}}) \\ + f^{a_{1}a_{4}e} f^{a_{2}a_{3}e} (\delta_{h_{1},-h_{2}} \delta_{h_{3},-h_{4}} - \delta_{h_{1},-h_{3}} \delta_{h_{4},-h_{2}}) \Big] \\ \times (2E)^{-2} |x_{1}x_{2}x_{3}x_{4}|^{-1/2} |x_{3} + x_{4}|^{-1} \delta^{(2)} (\boldsymbol{C}_{12}) \delta^{(2)} (\boldsymbol{C}_{34}), \qquad (2.4)$$

where a_i and h_i are the color index and helicity \pm associated with particle *i*. The first few lines of (2.4) can be recognized as having the structure of the usual relativistic Feynman rule for a 4-gluon vertex; the last line has the normalization factors appropriate for the way we normalize the transverse position variables C_{ij} and the state $|C_{34}, C_{12}\rangle$ [6]. The two delta functions in the last line, $\delta^{(2)}(C_{12}) \delta^{(2)}(C_{34}) \propto \delta^{(2)}(\mathbf{b}_1 - \mathbf{b}_2) \delta^{(2)}(\mathbf{b}_3 - \mathbf{b}_4)$, enforce that the four particles all be in the same place $(\mathbf{b}_1 = \mathbf{b}_2 = \mathbf{b}_3 = \mathbf{b}_4)$ at the time of the 4-point interaction. (Generically, two δ -functions may seem insufficient to enforce this, but in our problem the positions \mathbf{b}_i are already implicitly constrained by the additional condition $x_1\mathbf{b}_1 + x_2\mathbf{b}_2 + x_3\mathbf{b}_3 + x_4\mathbf{b}_4 = 0$ with $x_1 + x_2 + x_3 + x_4 = 0$. See section III of ref. [6].)

A diagrammatic version of (2.4) is given in fig. 10. Like the top graph of fig. 9, this particular rule only applies when there are no other particle lines present at that time. So, it can be used for $4\bar{y}\bar{x}$ and $\bar{y}\bar{x}4$ in fig. 3 but not for $\bar{y}4\bar{x}$. The 4-point vertex requires different normalization factors in the latter case, which we give in Appendix B 2, but that detail is unimportant because $\bar{y}4\bar{x}$ turns out to vanish.

The sign \mp in fig. 10 simply reflects the fact that in the amplitude the vertex corresponds to matrix elements of $-i \,\delta H$ whereas in the conjugate amplitude it corresponds to matrix elements of $+i \,\delta H$ (which we denote as $+i \,\overline{\delta H}$).³

³ Readers may wonder why there is not a similar explicit \mp sign in the 3-gluon vertex rule of fig. 9. The reason is because that sign is already there, hidden in the formulation of the rule. As mentioned in the caption of fig. 9, $\mathcal{B}_{uv} \equiv (\mathbf{b}_u - \mathbf{b}_v)/(x_u + x_v)$. However, our convention for momentum fractions x_i is that they are negative for particles in the conjugate amplitude. So, if going from consideration of the rule

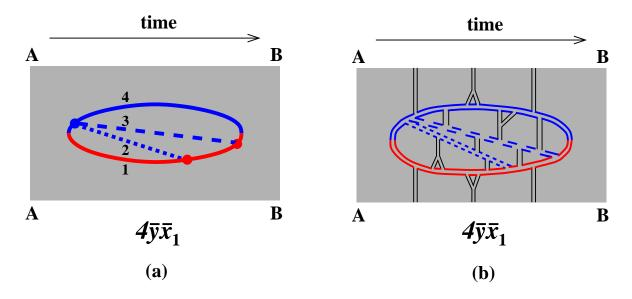


FIG. 11: One of the two distinct large- N_c color routings of the $4\bar{y}\bar{x}$ interference diagram drawn on a cylinder (similar to fig. 23 of ref. [7], and following the general convention of refs. [6, 7] for discussing time-ordered large- N_c planar diagrams). The top edge AB of the shaded region is to be identified with the bottom edge AB. (b) explicitly shows the corresponding color flow for an example of medium background field correlations (black) that gives a planar diagram (and so leading-order in $1/N_c$). In our notation, this interference contribution could be referred to as either $4\bar{y}\bar{x}_1$ or $4\bar{y}\bar{z}_2$.

B. Color routings

The diagram for $4\bar{y}\bar{x}$ shown in fig. 8 is technically symmetric under the permutation $x \leftrightarrow z$, where $z \equiv 1-x-y$. However, in this paper we will work in the large- N_c limit in order to simplify the color dynamics of 4-particle evolution. In this limit, there are two distinct color routings of the $4\bar{y}\bar{x}$ diagram which are not individually $y \leftrightarrow z$ symmetric, just like the situation for the $xy\bar{x}\bar{y}$ diagram discussed in ref. [7]. We show these two large- N_c color routings in figs. 11 and 12, which we will refer to as $4\bar{y}\bar{x}_1$ and $4\bar{y}\bar{x}_2$ respectively. Note that the two routings are related by $x \leftrightarrow z$, and so we could also call them $4\bar{y}\bar{z}_2$ and $4\bar{y}\bar{z}_1$ respectively.

Like the situation for the $xy\bar{x}\bar{y}$ diagram discussed in ref. [7], the distinguishing difference between the calculation of the two color routings is the assignment of the longitudinal momentum fractions x_i for the 4-particle part of the evolution, which occurs here for $t_{(4)} < t < t_{\bar{y}}$. Going around the cylinder depicted in fig. 11, the first routing $4\bar{y}\bar{x}_1$ has

$$(x_1, x_2, x_3, x_4) = (-1, y, x, 1 - x - y),$$
(2.5)

whereas the second routing $4\bar{y}\bar{x}_2$ of fig. 12 has

$$(x_1, x_2, x_3, x_4) = (-1, y, 1 - x - y, x) \equiv (\hat{x}_1, \hat{x}_2, \hat{x}_3, \hat{x}_4).$$
(2.6)

applied to splitting of particles in the amplitude to the same rule applied to splitting of particles in the conjugate amplitude, the value of the \mathcal{B}_{ji} will automatically negate. Since $\nabla \delta^{(2)}(\mathcal{B}_{ji})$ is an odd function of \mathcal{B}_{ji} , this automatically takes care of the sign difference between $-i \,\delta H$ and $+i \,\overline{\delta H}$.

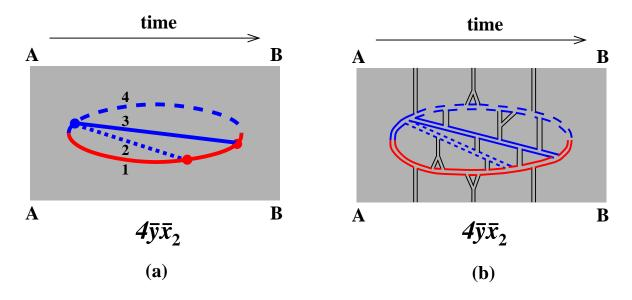


FIG. 12: As fig. 11 but showing the other distinct color routing of $4\bar{y}\bar{x}$. In our notation, this interference contribution could be referred to as either $4\bar{y}\bar{x}_2$ or $4\bar{y}\bar{z}_1$.

Note that the ordering of the x_i does not matter until we take the large- N_c limit and decide that the 4-particle propagator $\langle C_{34}^{\bar{y}}, C_{12}^{\bar{y}}, t_{\bar{y}} | C_{34}^{(4)}, C_{12}^{(4)}, t_{(4)} \rangle$ will henceforth represent only a single color routing. That is why the x_i assignment of fig. 8, *before* we discussed large- N_c , could represent the entire contribution of $4\bar{y}\bar{x}$, but in our convention after we implement the large- N_c limit for discussion of the 4-particle propagator, the same assignment (2.6) now represents only a single color routing (fig. 12).

We will focus on the second routing (2.6) just because the assignment $x_i = \hat{x}_i$ is identical to the one used for the canonical diagram analyzed in ref. [6]. We can obtain the other routing via $x \leftrightarrow z$:

$$\left[\frac{dI}{dx\,dy}\right]_{4\bar{y}\bar{x}}^{\text{total}} = \left[\frac{dI}{dx\,dy}\right]_{4\bar{y}\bar{x}_2} + [x\leftrightarrow z]. \tag{2.7}$$

The details of extracting what pieces of the color and helicity factors given by fig. 10 correspond to which of the two large- N_c color routings are a bit untidy. One can either (i) figure out how to split up the factors in fig. 10 or else (ii) switch to large- N_c Feynman rules. Here we'll take the first option, as we found it the least confusing way to keep track of overall normalization factors.

If we label the gluon lines as (i, x, y, z) for the initial, x, y, and z bosons, then the color and helicity factors given by fig. 10 for the 4-point vertex are

$$f^{a_{i}a_{x}e} f^{a_{y}a_{z}e} (\delta_{h_{i},h_{y}} \delta_{h_{z},-h_{x}} - \delta_{h_{i},h_{z}} \delta_{h_{x},-h_{y}})
 + f^{a_{i}a_{y}e} f^{a_{x}a_{z}e} (\delta_{h_{i},h_{x}} \delta_{h_{y},-h_{z}} - \delta_{h_{i},h_{z}} \delta_{h_{x},-h_{y}})
 + f^{a_{i}a_{z}e} f^{a_{x}a_{y}e} (\delta_{h_{i},h_{x}} \delta_{h_{y},-h_{z}} - \delta_{h_{i},h_{y}} \delta_{h_{z},-h_{x}}).$$
(2.8)

The large- N_c routing $4\bar{y}\bar{x}_2$ of fig. 12 corresponds to the first term above plus half of the second term,

$$f^{a_{i}a_{x}e}f^{a_{y}a_{z}e}(\delta_{h_{i},h_{y}}\delta_{h_{z},-h_{x}}-\delta_{h_{i},h_{z}}\delta_{h_{x},-h_{y}})$$

+ $\frac{1}{2}f^{a_{i}a_{y}e}f^{a_{x}a_{z}e}(\delta_{h_{i},h_{x}}\delta_{h_{y},-h_{z}}-\delta_{h_{i},h_{z}}\delta_{h_{x},-h_{y}}),$ (2.9)

while the rest of (2.8) corresponds to the routing of fig. 11. The advantage of the large- N_c limit is that it then allows us to do a naive color contraction of the vertices in fig. 11a and 12a for each routing.⁴ In fig. 12a, (2.9) is contracted with adjoint color factors

$$(T_{\rm A}^{a_{\rm y}})_{a_{\rm i}\bar{a}}(T_{\rm A}^{a_{\rm x}})_{\bar{a}a_{\rm z}} = -f^{a_{\rm y}a_{\rm i}\bar{a}}f^{a_{\rm x}\bar{a}a_{\rm z}}$$
(2.10)

associated with the two 3-point vertices and averaged over initial color a_i , giving

$$-\frac{1}{2}C_{\mathcal{A}}^2(\delta_{h_{i},h_{x}}\delta_{h_{y},-h_{z}}+\delta_{h_{i},h_{y}}\delta_{h_{z},-h_{x}}-2\delta_{h_{i},h_{z}}\delta_{h_{x},-h_{y}})$$
(2.11)

overall.

Using the rules for 3-gluon vertices, the general expression (2.1) then becomes

$$\begin{bmatrix} \frac{dI}{dx \, dy} \end{bmatrix}_{4\bar{y}\bar{x}_{2}} = -\left(\frac{E}{2\pi}\right)^{2} \int_{t_{(4)} < t_{\bar{y}} < t_{\bar{x}}} \sum_{h_{x},h_{y},h_{z},\bar{h}} \int_{\boldsymbol{B}^{\bar{y}}} \\ \times \frac{i}{2} C_{A}^{2} g^{4} (\delta_{h_{i},h_{x}} \delta_{h_{y},-h_{z}} + \delta_{h_{i},h_{y}} \delta_{h_{z},-h_{x}} - 2\delta_{h_{i},h_{z}} \delta_{h_{x},-h_{y}}) \\ \times \frac{1}{2} E^{-3/2} \boldsymbol{\mathcal{P}}_{-h_{z},\bar{h},-h_{x}} (-\hat{x}_{3},\hat{x}_{3} + \hat{x}_{4},-\hat{x}_{4}) \cdot \boldsymbol{\nabla}_{\boldsymbol{B}^{\bar{x}}} \langle \boldsymbol{B}^{\bar{x}}, t_{\bar{x}} | \boldsymbol{B}^{\bar{y}}, t_{\bar{y}} \rangle \Big|_{\boldsymbol{B}^{\bar{x}}=0} \\ \times \frac{1}{2} E^{-3/2} |\hat{x}_{3} + \hat{x}_{4}|^{-1} \boldsymbol{\mathcal{P}}_{-\bar{h},h_{i},-h_{y}} (\hat{x}_{1} + \hat{x}_{2},-\hat{x}_{1},-\hat{x}_{2}) \cdot \boldsymbol{\nabla}_{\boldsymbol{C}_{12}^{\bar{y}}} \\ \langle \boldsymbol{C}_{34}^{\bar{y}}, \boldsymbol{C}_{12}^{\bar{y}}, t_{\bar{y}} | \boldsymbol{C}_{34}^{(4)}, \boldsymbol{C}_{12}^{(4)}, t_{(4)} \rangle \Big|_{\boldsymbol{C}_{12}^{\bar{y}}=0=\boldsymbol{C}_{34}^{(4)}=\boldsymbol{C}_{12}^{(4)}; \ \boldsymbol{C}_{34}^{\bar{y}}=\boldsymbol{B}^{\bar{y}}} \\ \times (2E)^{-2} |\hat{x}_{1}\hat{x}_{2}\hat{x}_{3}\hat{x}_{4}|^{-1/2} |\hat{x}_{3} + \hat{x}_{4}|^{-1}.$$

$$(2.12)$$

for the routing $4\bar{y}\bar{x}_2$. (See appendix A for details on the overall sign.)

C. Helicity Sums

For the helicity sums, we need

$$\sum_{h_{x},h_{y},h_{z},\bar{h}} \mathcal{P}^{\bar{n}}_{-h_{z},\bar{h},-h_{x}} \left(-(1-x-y), 1-y, -x \right) \mathcal{P}^{\bar{m}}_{-\bar{h},h_{i},-h_{y}} \left(-(1-y), 1, -y \right) \\ \times \left(\delta_{h_{i},h_{x}} \delta_{h_{y},-h_{z}} + \delta_{h_{i},h_{y}} \delta_{h_{z},-h_{x}} - 2\delta_{h_{i},h_{z}} \delta_{h_{x},-h_{y}} \right) |\hat{x}_{1} \hat{x}_{2} \hat{x}_{3} \hat{x}_{4}|^{-1/2}$$
(2.13)

which is equivalent to

$$\sum_{h_{x},h_{y},h_{z}} \left[\sum_{\bar{h}} \mathcal{P}_{\bar{h} \to h_{z},h_{x}}^{\bar{n}} \left(1 - y \to 1 - x - y, x \right) \mathcal{P}_{h_{i} \to \bar{h},h_{y}}^{\bar{m}} \left(1 \to 1 - y, y \right) \right]^{*} \times \left(\delta_{h_{i},h_{x}} \delta_{h_{y},-h_{z}} + \delta_{h_{i},h_{y}} \delta_{h_{z},-h_{x}} - 2\delta_{h_{i},h_{z}} \delta_{h_{x},-h_{y}} \right) |\hat{x}_{1} \hat{x}_{2} \hat{x}_{3} \hat{x}_{4}|^{-1/2}.$$
(2.14)

Note that we have found it convenient to include the $|\hat{x}_1\hat{x}_2\hat{x}_3\hat{x}_4|^{-1/2}$ factor from (2.12) here.

⁴ A similar use of naive color contractions in large N_c was made in the analysis of ref. [6] to get eq. (4.16) of that reference. The various factors of N_c associated with each additional loop caused by an interaction with the medium in figs. 11b and 12b are accounted for in the value of the medium parameter \hat{q} .

By transverse parity invariance, we may average over the initial helicity. By transverse rotational invariance, the initial helicity average of (2.14) must be of the form

$$\zeta(x,y)\,\delta^{\bar{n}\bar{m}}\tag{2.15}$$

for some function $\zeta(x, y)$. Taking the formulas for the splitting functions \mathcal{P} from ref. [6],⁵ we find

$$\zeta = \frac{2x^2 - z^2 - (1 - y)^4 + 2y^2 z^2 - x^2 y^2}{x^2 y^2 z^2 (1 - y)^3},$$
(2.16)

where $z \equiv 1-x-y$. Replacing (2.13) by (2.15) in (2.12) gives

$$\left[\frac{dI}{dx\,dy}\right]_{4\bar{y}\bar{x}_{2}} = -i\frac{C_{A}^{2}\alpha_{s}^{2}}{8E^{3}}\frac{\zeta}{|\hat{x}_{3}+\hat{x}_{4}|^{2}}\int_{t_{(4)}< t_{\bar{y}}< t_{\bar{x}}}\int_{B^{\bar{y}}}\boldsymbol{\nabla}_{B^{\bar{x}}}\langle B^{\bar{x}}, t_{\bar{x}}|B^{\bar{y}}, t_{\bar{y}}\rangle\Big|_{B^{\bar{x}}=0}
\cdot \boldsymbol{\nabla}_{\boldsymbol{C}_{12}^{\bar{y}}}\langle \boldsymbol{C}_{34}^{\bar{y}}, \boldsymbol{C}_{12}^{\bar{y}}, t_{\bar{y}}|\boldsymbol{C}_{34}^{(4)}, \boldsymbol{C}_{12}^{(4)}, t_{(4)}\rangle\Big|_{\boldsymbol{C}_{12}^{\bar{y}}=0=\boldsymbol{C}_{34}^{(4)}=\boldsymbol{C}_{12}^{(4)}; \ \boldsymbol{C}_{34}^{\bar{y}}=B^{\bar{y}}}.$$
(2.17)

D. Harmonic Oscillator Approximation

Now take the harmonic oscillator approximation. As reviewed in ref. [6], for 3-particle evolution this corresponds to treating $\langle \boldsymbol{B}, t | \boldsymbol{B}', t' \rangle$ as evolution of a two-dimensional harmonic oscillator with a certain effective mass M and complex natural frequency Ω . In the case of the final 3-particle evolution $t_{\bar{y}} < t < t_{\bar{x}}$ in figs. 8 and 12, these are [6]⁶

$$M_{\rm f} = \hat{x}_3 \hat{x}_4 (\hat{x}_3 + \hat{x}_4) E = x(1-y)(1-x-y)E$$
(2.18a)

and

$$\Omega_{\rm f} = \sqrt{-\frac{i\hat{q}_{\rm A}}{2E} \left(-\frac{1}{\hat{x}_3 + \hat{x}_4} + \frac{1}{\hat{x}_4} + \frac{1}{\hat{x}_3}\right)} = \sqrt{-\frac{i\hat{q}_{\rm A}}{2E} \left(-\frac{1}{1-y} + \frac{1}{x} + \frac{1}{1-x-y}\right)}.$$
 (2.18b)

Using a harmonic oscillator propagator gives⁷

$$\int_{t_{\bar{y}}}^{+\infty} dt_{\bar{x}} \, \boldsymbol{\nabla}_{\boldsymbol{B}^{\bar{x}}} \langle \boldsymbol{B}^{\bar{x}}, t_{\bar{x}} | \boldsymbol{B}^{\bar{y}}, t_{\bar{y}} \rangle \bigg|_{\boldsymbol{B}^{\bar{x}}=0} = -\frac{iM_{\mathrm{f}}\boldsymbol{B}^{\bar{y}}}{\pi (B^{\bar{y}})^2} \, \exp\left(-\frac{1}{2}|M_{\mathrm{f}}|\Omega_{\mathrm{f}}(B^{\bar{y}})^2\right), \tag{2.19}$$

which recasts (2.17) as

$$\begin{bmatrix} \frac{d\Gamma}{dx\,dy} \end{bmatrix}_{4\bar{y}\bar{x}_{2}} = -\frac{C_{A}^{2}\alpha_{s}^{2}M_{f}}{8\pi E^{3}} \frac{\zeta}{|\hat{x}_{3} + \hat{x}_{4}|^{2}} \int_{0}^{\infty} d(\Delta t) \int_{B^{\bar{y}}} \exp\left(-\frac{1}{2}|M_{f}|\Omega_{f}(B^{\bar{y}})^{2}\right) \\
\times \frac{B^{\bar{y}}}{(B^{\bar{y}})^{2}} \cdot \boldsymbol{\nabla}_{\boldsymbol{C}_{12}^{\bar{y}}} \langle \boldsymbol{C}_{34}^{\bar{y}}, \boldsymbol{C}_{12}^{\bar{y}}, \Delta t | \boldsymbol{C}_{34}^{(4)}, \boldsymbol{C}_{12}^{(4)}, 0 \rangle \Big|_{\boldsymbol{C}_{12}^{\bar{y}} = 0 = \boldsymbol{C}_{34}^{(4)} = \boldsymbol{C}_{12}^{(4)}; \ \boldsymbol{C}_{34}^{\bar{y}} = B^{\bar{y}}, \quad (2.20)$$

 5 AI (4.35)

 $^{^{6}}$ AI (5.4)

 $^{^{7}}$ AI (5.9b)

where $\Delta t \equiv t_{\bar{y}} - t_{(4)}$. We now treat the 4-particle propagator $\langle C_{34}^{\bar{y}}, C_{12}^{\bar{y}}, \Delta t | C_{34}^{(4)}, C_{12}^{(4)}, 0 \rangle$ just as in section V.C of ref. [6], except that here we have chosen to use the same basis (C_{34}, C_{12}) in both the bra and the ket. The propagator is given by

$$\exp\left(-\frac{1}{2}|M_{\rm f}|\Omega_{\rm f}(C_{34}^{\bar{\rm y}})^{2}\right) \langle C_{34}^{\bar{\rm y}}, C_{12}^{\bar{\rm y}}, \Delta t | C_{34}^{(4)}, C_{12}^{(4)}, 0 \rangle = (2\pi i)^{-2} (-x_{1}x_{2}x_{3}x_{4})|x_{3}+x_{4}|^{2}E^{2}\Omega_{+}\Omega_{-}\csc(\Omega_{+}\Delta t)\csc(\Omega_{-}\Delta t) \times \exp\left[-\frac{1}{2} \begin{pmatrix} C_{34}^{(4)} \\ C_{12}^{(4)} \end{pmatrix}^{\top} \begin{pmatrix} X_{(4)} & Y_{(4)} \\ Y_{(4)} & Z_{(4)} \end{pmatrix} \begin{pmatrix} C_{34}^{(4)} \\ C_{12}^{(4)} \end{pmatrix} - \frac{1}{2} \begin{pmatrix} C_{34}^{\bar{\rm y}} \\ C_{12}^{\bar{\rm y}} \end{pmatrix}^{\top} \begin{pmatrix} X_{\bar{\rm y}} & Y_{\bar{\rm y}} \\ Y_{\bar{\rm y}} & Z_{\bar{\rm y}} \end{pmatrix} \begin{pmatrix} C_{34}^{\bar{\rm y}} \\ C_{12}^{\bar{\rm y}} \end{pmatrix} + \begin{pmatrix} C_{34}^{(4)} \\ C_{12}^{(4)} \end{pmatrix}^{\top} \begin{pmatrix} X_{(4)\bar{\rm y}} & Y_{(4)\bar{\rm y}} \\ \overline{Y}_{(4)\bar{\rm y}} & Z_{(4)\bar{\rm y}} \end{pmatrix} \begin{pmatrix} C_{34}^{\bar{\rm y}} \\ C_{12}^{\bar{\rm y}} \end{pmatrix} \right],$$

$$(2.21)$$

where we have included on the left-hand side of (2.21) the additional factor $\exp\left(-\frac{1}{2}|M_{\rm f}|\Omega_{\rm f}(B^{\bar{\rm y}})^2\right) = \exp\left(-\frac{1}{2}|M_{\rm f}|\Omega_{\rm f}(C_{34}^{\bar{\rm y}})^2\right)$ from (2.20) because that makes the definitions of the symbols X, Y, and Z more convenient for later use. Those symbols are then given by

$$\begin{pmatrix} X_{(4)} & Y_{(4)} \\ Y_{(4)} & Z_{(4)} \end{pmatrix} \equiv -ia_{(4)}^{-1\top} \underline{\Omega} \cot(\underline{\Omega} \Delta t) a_{(4)}^{-1}, \qquad (2.22a)$$

$$\begin{pmatrix} X_{\bar{y}} & Y_{\bar{y}} \\ Y_{\bar{y}} & Z_{\bar{y}} \end{pmatrix} \equiv \begin{pmatrix} |M_{\rm f}|\Omega_{\rm f} & 0 \\ 0 & 0 \end{pmatrix} - ia_{\bar{y}}^{-1\top} \underline{\Omega} \cot(\underline{\Omega} \,\Delta t) \, a_{\bar{y}}^{-1}, \tag{2.22b}$$

$$\begin{pmatrix} X_{(4)\bar{y}} & Y_{(4)\bar{y}} \\ \overline{Y}_{(4)\bar{y}} & Z_{(4)\bar{y}} \end{pmatrix} \equiv -ia_{(4)}^{-1\top}\underline{\Omega}\csc(\underline{\Omega}\,\Delta t)\,a_{\bar{y}}^{-1},$$
(2.22c)

where (given our choice of basis at the 4-point vertex)

$$a_{(4)} = a_{\bar{y}} = \begin{pmatrix} C_{34}^+ & C_{34}^- \\ C_{12}^+ & C_{12}^- \end{pmatrix}.$$
 (2.23)

Above, $\underline{\Omega} \equiv \begin{pmatrix} \Omega_+ \\ \Omega_- \end{pmatrix}$. Formulas from [6] for the two 4-particle evolution frequencies Ω_{\pm} and the corresponding normal modes $(C_{34}^{\pm}, C_{12}^{\pm})$ are collected in Appendix D 2.

Using (2.21) in (2.20) gives

$$\left[\frac{d\Gamma}{dx \, dy} \right]_{4\bar{y}\bar{x}_2} = \frac{C_{\rm A}^2 \alpha_{\rm s}^2 M_{\rm f}}{8\pi E^3} \frac{\zeta}{|\hat{x}_3 + \hat{x}_4|^2} \int_0^\infty d(\Delta t) \int_{B^{\bar{y}}} (2\pi i)^{-2} (-\hat{x}_1 \hat{x}_2 \hat{x}_3 \hat{x}_4) |\hat{x}_3 + \hat{x}_4|^2 E^2 \\ \times \Omega_+ \Omega_- \csc(\Omega_+ \Delta t) \csc(\Omega_- \Delta t) Y_{\bar{y}} \exp\left(-\frac{1}{2} X_{\bar{y}} (B^{\bar{y}})^2\right).$$
(2.24)

The Gaussian $B^{\bar{y}}$ integral is straightforward, yielding

$$\left[\frac{d\Gamma}{dx\,dy}\right]_{4\bar{y}\bar{x}_2} = -\frac{C_{\rm A}^2 \alpha_{\rm s}^2 M_{\rm f}}{16\pi^2 E} \left(-\hat{x}_1 \hat{x}_2 \hat{x}_3 \hat{x}_4\right) \zeta \int_0^\infty d(\Delta t) \,\Omega_+ \Omega_- \csc(\Omega_+ \,\Delta t) \csc(\Omega_- \,\Delta t) \frac{Y_{\bar{y}}}{X_{\bar{y}}} \,. \tag{2.25}$$

Our final result for the $4\bar{y}\bar{x}$ diagram is the above formula together with the corresponding version of (2.7),

$$\left[\frac{d\Gamma}{dx\,dy}\right]_{4\bar{y}\bar{x}}^{\text{total}} = \left[\frac{d\Gamma}{dx\,dy}\right]_{4\bar{y}\bar{x}_2} + [x\leftrightarrow z]. \tag{2.26}$$

III. THE OTHER DIAGRAMS

A. The $\bar{y}\bar{x}4$ diagram

The $\bar{y}\bar{x}4$ diagram is the third diagram of fig. 3. Instead of going through an explicit calculation, we can relate the answer for this diagram to the $4\bar{y}\bar{x}$ diagram computed in the last section, along the lines of how the $x\bar{y}y\bar{x}$ and $xy\bar{y}\bar{x}$ diagrams of fig. 1 were related in ref. [6].

The first thing to note is that all three diagrams shown explicitly in fig. 3 have the same factors of helicity contractions and DGLAP splitting functions associated with their vertices—these factors are unaffected by the time ordering of the 4-point vertex in the amplitude relative to the two vertices in the conjugate amplitude. As to the rest of the computation, note that the diagrams $\bar{y}\bar{x}4$ and $4\bar{x}\bar{y}$ in fig. 3 look like mirror images of each other except for the identification of which gluon has which momentum fraction. For each color routing, we show one way of making this change of identification in fig. 13. There, when reflecting $4\bar{y}\bar{x}$ into $\bar{y}\bar{x}4$, we change

$$(x_1, x_2, x_3, x_4) = (-1, y, x, 1 - x - y)$$
(3.1)

 to

$$(x_1, x_2, x_3, x_4) = (-(1 - x - y), -x, -y, 1)$$
(3.2)

for the first color routing, and

$$(x_1, x_2, x_3, x_4) = (-1, y, 1 - x - y, x)$$
(3.3)

 to

$$(x_1, x_2, x_3, x_4) = (-x, -(1 - x - y), -y, 1)$$
(3.4)

for the second. Both cases can be summarized as

$$(x_1, x_2, x_3, x_4) \to (-x_4, -x_3, -x_2, -x_1).$$
 (3.5)

We also need to appropriately change the mass M used for the 3-particle part of the evolution. As for similar diagram transformations in ref. [6], this will be taken care of automatically if we write this mass in terms of the 4-particle x_i as in (2.18a):

$$M = x_3 x_4 (x_3 + x_4) E, (3.6)$$

which, for example, gives M = x(1-y)(1-x-y)E (2.18a) for 3-particle evolution in the $4\bar{y}\bar{x}_2$ case of $(x_1, x_2, x_3, x_4) = (\hat{x}_1, \hat{x}_2, \hat{x}_3, \hat{x}_4)$ and gives M = -y(1-y)E for the corresponding $\bar{y}\bar{x}4_2$ case $(x_1, x_2, x_3, x_4) = (-\hat{x}_4, -\hat{x}_3, -\hat{x}_2, -\hat{x}_1)$.

The upshot is that we can convert the result for $4\bar{y}\bar{x}$ into a result for $\bar{y}\bar{x}4$ by (i) making the change (3.5) to the 4-particle x_i , (ii) always using the form (3.6) for the 3-particle evolution mass, and (iii) leaving $\zeta(x, y)$ unchanged.⁸ For the sake of readers wary of the glibness of the above argument, we give a more straightforward derivation of $\bar{y}\bar{x}4_2$ in appendix C and verify that the result is the same.

⁸ Because we only care about the real part of interference diagrams, the negation of the x_i in (3.5) does not matter at the end of the day. Negation of all the x_i simply has the effect of complex conjugation of the diagram (i.e. swapping the amplitude and conjugate amplitude).

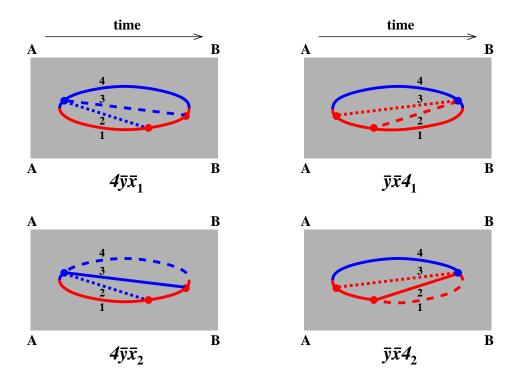


FIG. 13: The two color routings of $4\bar{y}\bar{x}$ (left) compared to those of $\bar{y}\bar{x}4$ (right). There are many topologically-equivalent ways to draw the same diagram: we've chosen to draw the $\bar{y}\bar{x}4$ diagrams above in a way that gives a straightforward pictorial correspondence to our rule (3.5) for going from the $4\bar{y}\bar{x}$ diagrams on the left to the $\bar{y}\bar{x}4$ diagrams on the right.

B. The $\bar{y}4\bar{x}$ diagram

Now consider the $\bar{y}4\bar{x}$ interference contribution, depicted by the second diagram in fig. 3. The starting point, analogous to (2.1), is

$$\left[\frac{dI}{dx\,dy}\right]_{\bar{y}4\bar{x}} = \left(\frac{E}{2\pi}\right)^2 \int_{t_{\bar{y}} < t_{(4)} < t_{\bar{x}}} \sum_{\text{pol.}} \langle |i\,\overline{\delta H}|\boldsymbol{B}^{\bar{x}}\rangle \, \langle \boldsymbol{B}^{\bar{x}}, t_{\bar{x}}|\boldsymbol{B}^{(4)}, t_{(4)}\rangle \\
\times \langle \boldsymbol{B}^{(4)}|i\,\overline{\delta H}|\boldsymbol{B}'^{(4)}\rangle \, \langle \boldsymbol{B}'^{(4)}, t_{(4)}|\boldsymbol{B}^{\bar{y}}, t_{\bar{y}}\rangle \langle \boldsymbol{B}^{\bar{y}}|i\,\overline{\delta H}|\rangle. \quad (3.7)$$

We will not need to work out the explicit normalization of the 4-gluon vertex matrix element $\langle \mathbf{B}^{(4)} | i \,\overline{\delta H} | \mathbf{B}'^{(4)} \rangle$ (though we give it in Appendix B) because we will find that (3.7) is zero. The important point is that the helicity factors and splitting factors \mathcal{P} are the same as they were for $4\bar{y}\bar{x}$ in section IIC, and so, using fig. 9,

$$\left[\frac{dI}{dx\,dy}\right]_{\bar{y}4\bar{x}} \propto \zeta \delta^{\bar{m}\bar{n}} \int_{t_{\bar{y}} < t_{(4)} < t_{\bar{x}}} \sum_{\text{pol.}} \nabla^{\bar{n}}_{\boldsymbol{B}^{\bar{x}}} \langle \boldsymbol{B}^{\bar{x}}, t_{\bar{x}} | \boldsymbol{B}^{(4)}, t_{(4)} \rangle \Big|_{\boldsymbol{B}^{\bar{x}}=0=\boldsymbol{B}^{(4)}} \times \nabla^{\bar{m}}_{\boldsymbol{B}^{\bar{y}}} \langle \boldsymbol{B}'^{(4)}, t_{(4)} | \boldsymbol{B}^{\bar{y}}, t_{\bar{y}} \rangle \Big|_{\boldsymbol{B}^{\bar{y}}=0=\boldsymbol{B}'^{(4)}}. \tag{3.8}$$

The reason that $B^{(4)}$ and $B'^{(4)}$ are set to zero above is because in 3-particle evolution (analogous to the earlier statement about 4-particle evolution), the transverse positions b_i

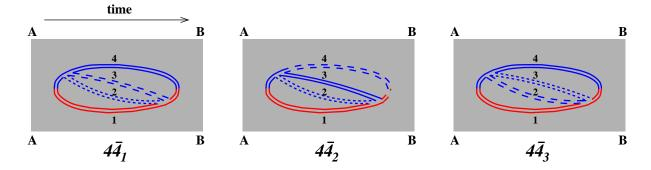


FIG. 14: The three distinct large- N_c color routings of the $4\overline{4}$ interference diagram, drawn on a cylinder in large- N_c double-line notation. Other possible ways to draw color routings are equivalent. As usual, long-dashed and short-dashed lines refer to the gluons with momentum fraction x and y respectively.

in our problem are implicitly constrained by the condition $x_1\mathbf{b}_1 + x_2\mathbf{b}_2 + x_3\mathbf{b}_3 = 0$ with $x_1 + x_2 + x_3 = 0$. (See section III of ref. [6].) One may use this constraint to show that there is but one relevant transverse degree of freedom for the three transverse positions in 3-particle evolution:⁹

$$\boldsymbol{B} \equiv \frac{\boldsymbol{b}_1 - \boldsymbol{b}_2}{(x_1 + x_2)} = \frac{\boldsymbol{b}_2 - \boldsymbol{b}_3}{(x_2 + x_3)} = \frac{\boldsymbol{b}_3 - \boldsymbol{b}_1}{(x_3 + x_1)}.$$
(3.9)

So, in our application, when any two of the three particles are coincident, then B = 0 and all three of the particles are necessarily coincident.

But now we can see the result. The factors

$$\left. \nabla_{\boldsymbol{B}^{\bar{\mathbf{x}}}}^{\bar{n}} \langle \boldsymbol{B}^{\bar{\mathbf{x}}}, t_{\bar{\mathbf{x}}} | \boldsymbol{B}^{(4)}, t_{(4)} \rangle \right|_{\boldsymbol{B}^{\bar{\mathbf{x}}} = 0 = \boldsymbol{B}^{(4)}} \quad \text{and} \quad \left. \nabla_{\boldsymbol{B}^{\bar{\mathbf{y}}}}^{\bar{m}} \langle \boldsymbol{B}^{\prime(4)}, t_{(4)} | \boldsymbol{B}^{\bar{\mathbf{y}}}, t_{\bar{\mathbf{y}}} \rangle \right|_{\boldsymbol{B}^{\bar{\mathbf{y}}} = 0 = \boldsymbol{B}^{\prime(4)}} \quad (3.10)$$

must both be zero by parity, and so the $\bar{y}4\bar{x}$ contribution (3.8) vanishes.

C. The $4\overline{4}$ diagram

The $4\overline{4}$ diagram, shown in fig. 4, is formally given by

$$\left[\frac{dI}{dx \, dy} \right]_{4\bar{4}} = \left(\frac{E}{2\pi} \right)^2 \int_{t_{(4)} < t_{(\bar{4})}} \sum_{\text{pol.}} \langle |i \, \overline{\delta H}| \mathbf{C}_{34}^{(\bar{4})}, \mathbf{C}_{12}^{(\bar{4})} \rangle \, \langle \mathbf{C}_{34}^{(\bar{4})}, \mathbf{C}_{12}^{(\bar{4})}, t_{(\bar{4})} | \mathbf{C}_{34}^{(4)}, \mathbf{C}_{12}^{(4)}, t_{(4)} \rangle \\ \times \, \langle \mathbf{C}_{34}^{(4)}, \mathbf{C}_{12}^{(4)} | -i \, \delta H | \rangle.$$
(3.11)

This diagram has three distinct large- N_c color routings, shown in fig. 14, which are related by permutations of the three final-state gluons (x, y, 1-x-y).

The helicity and color factors associated with the 4-gluon matrix elements do not depend on the longitudinal momentum fractions (e.g. x and y) of the various gluons and so, when

 $^{^{9}}$ AI (2.29)

summed over polarizations and colors, give the exact same helicity/color factor for each of the three color routings of fig. 14. Each is therefore a third of the total helicity/color factor S we would get in a vacuum calculation, where we would not need to split the calculation into different color routings but could simply square and initial-state average the color/helicity factors (2.8) of the 4-point vertex:

$$S \equiv \frac{1}{2d_{\rm A}} \sum_{h,s} \sum_{\rm color} \left[f^{a_{\rm i}a_{\rm x}e} f^{a_{\rm y}a_{\rm z}e} (\delta_{h_{\rm i},h_{\rm y}} \delta_{h_{\rm z},-h_{\rm x}} - \delta_{h_{\rm i},h_{\rm z}} \delta_{h_{\rm x},-h_{\rm y}}) + f^{a_{\rm i}a_{\rm y}e} f^{a_{\rm x}a_{\rm z}e} (\delta_{h_{\rm i},h_{\rm x}} \delta_{h_{\rm y},-h_{\rm z}} - \delta_{h_{\rm i},h_{\rm z}} \delta_{h_{\rm x},-h_{\rm y}}) + f^{a_{\rm i}a_{\rm z}e} f^{a_{\rm x}a_{\rm y}e} (\delta_{h_{\rm i},h_{\rm x}} \delta_{h_{\rm y},-h_{\rm z}} - \delta_{h_{\rm i},h_{\rm y}} \delta_{h_{\rm z},-h_{\rm x}}) \right]^{2} = 9C_{\rm A}^{2}$$

$$(3.12)$$

(where d_A is the dimension of the adjoint representation). So each color routing has a corresponding factor of $S/3 = 3C_A^2$.

We will focus on the second color routing $4\bar{4}_2$, which is convenient because it again corresponds to our canonical choice (2.6),

$$(x_1, x_2, x_3, x_4) = (-1, y, 1 - x - y, x) \equiv (\hat{x}_1, \hat{x}_2, \hat{x}_3, \hat{x}_4).$$
(3.13)

The corresponding contribution to (3.11) is

$$\left[\frac{dI}{dx \, dy} \right]_{4\bar{4}_2} = \left(\frac{E}{2\pi} \right)^2 \int_{t_{(4)} < t_{(\bar{4})}} 3C_{\mathcal{A}}^2 g^4 (2E)^{-4} |\hat{x}_1 \hat{x}_2 \hat{x}_3 \hat{x}_4|^{-1} |\hat{x}_3 + \hat{x}_4|^{-2} \\ \times \left\langle \boldsymbol{C}_{34}^{(\bar{4})}, \boldsymbol{C}_{12}^{(\bar{4})}, t_{(\bar{4})} | \boldsymbol{C}_{34}^{(4)}, \boldsymbol{C}_{12}^{(4)}, t_{(4)} \right\rangle \Big|_{\text{all } \boldsymbol{C}_{ij} = 0}.$$
(3.14)

From (2.21),

$$\langle \boldsymbol{C}_{34}^{(\bar{4})}, \boldsymbol{C}_{12}^{(\bar{4})}, \Delta t | \boldsymbol{C}_{34}^{(4)}, \boldsymbol{C}_{12}^{(4)}, 0 \rangle \Big|_{\text{all } \boldsymbol{C}_{ij}=0} = (2\pi i)^{-2} (-x_1 x_2 x_3 x_4) |x_3 + x_4|^2 E^2 \Omega_+ \Omega_- \csc(\Omega_+ \Delta t) \csc(\Omega_- \Delta t), \quad (3.15)$$

and so

$$\left[\frac{d\Gamma}{dx\,dy}\right]_{4\bar{4}_2} = -\frac{3C_A^2\alpha_s^2}{16\pi^2}\int_0^\infty d(\Delta t)\,\Omega_+\Omega_-\csc(\Omega_+\,\Delta t)\csc(\Omega_-\,\Delta t).\tag{3.16}$$

We may then sum all the color routings by adding appropriate permutations:

$$\left[\frac{d\Gamma}{dx\,dy}\right]_{4\bar{4}}^{\text{total}} = \left[\frac{d\Gamma}{dx\,dy}\right]_{4\bar{4}_2} + [x\leftrightarrow z] + [y\leftrightarrow z]. \tag{3.17}$$

Note that $\left[\frac{d\Gamma}{dx\,dy}\right]_{4\bar{4}}$ should be positive since it is the medium average of the magnitude-squared of something (the amplitude for double bremsstrahlung via the 4-gluon vertex in

the background of the medium). The numerical result shown in fig. 7 verifies this is the case. 10

We also note in passing that we can evaluate (3.16) analytically in the limit that one of the final-state gluons in soft. For $y \ll x$ and z, the result for the total contribution of fig. 4 (i.e. adding in the conjugate diagrams) is

$$\left[\frac{d\Gamma}{dx\,dy}\right]_{(44)} \equiv 2\operatorname{Re}\left[\frac{d\Gamma}{dx\,dy}\right]_{4\bar{4}} \simeq 6\operatorname{Re}\left[\frac{d\Gamma}{dx\,dy}\right]_{4\bar{4}_2} \simeq \frac{9C_A^2\alpha_s^2\ln 2}{16\pi^2}\sqrt{\frac{\hat{q}_A}{yE}} \qquad (y \ll x, z). \quad (3.18)$$

(See appendix A.)

IV. SUMMARY OF FORMULA

The total result for the correction $\Delta d\Gamma/dx dy$ due to overlapping formation times is

$$\Delta \frac{d\Gamma}{dx \, dy} = \left[\frac{d\Gamma}{dx \, dy}\right]_{\text{crossed}} + \left[\Delta \frac{d\Gamma}{dx \, dy}\right]_{\text{seq}} + \left[\frac{d\Gamma}{dx \, dy}\right]_{(4)} + \left[\frac{d\Gamma}{dx \, dy}\right]_{(44)},\tag{4.1}$$

where $[d\Gamma/dx \, dy]_{\text{crossed}}$ and $[\Delta \, d\Gamma/dx \, dy]_{\text{seq}}$ are given respectively in ref. [6, 8] and ref. [7]. For completeness, we have summarized those formulas in Appendix D. The contributions new to this paper, involving one or more 4-gluon vertices, are summarized below.

A. Diagrams with one 4-gluon vertex

The diagrams of fig. 3 (including all permutations, large- N_c color routings, and conjugates) give the following contribution to $d\Gamma/dx \, dy$:

$$\left[\frac{d\Gamma}{dx\,dy}\right]_{(4)} = \mathcal{A}_{(4)}(x,y) + \mathcal{A}_{(4)}(1-x-y,y) + \mathcal{A}_{(4)}(x,1-x-y) + \mathcal{A}_{(4)}(y,x) + \mathcal{A}_{(4)}(y,1-x-y) + \mathcal{A}_{(4)}(1-x-y,x)$$
(4.2)

where $\mathcal{A}_{(4)}(x, y)$ is the result for one color routing of $4\bar{y}\bar{x} + \bar{y}4\bar{x} + \bar{y}\bar{x}4$ plus conjugates. We will write this as

$$\mathcal{A}_{(4)}(x,y) \equiv \int_0^{+\infty} d(\Delta t) \, 2 \operatorname{Re} \left(B_{(4)}(x,y,\Delta t) \right) \tag{4.3}$$

where

$$B_{(4)}(x, y, \Delta t) = D_{(4)}(\hat{x}_1, \hat{x}_2, \hat{x}_3, \hat{x}_4, \zeta, \Delta t) + D_{(4)}(-\hat{x}_4, -\hat{x}_3, -\hat{x}_2, -\hat{x}_1, \zeta, \Delta t)$$

= $D_{(4)}(-1, y, 1 - x - y, x, \zeta, \Delta t) + D_{(4)}(-x, -(1 - x - y), -y, 1, \zeta, \Delta t)$ (4.4)

¹⁰ One might think of checking that the *total* double bremsstrahlung rate $d\Gamma/dx \, dy$, which is also the medium average of the magnitude squared of something (the total amplitude for double bremsstrahlung), is also positive. However, as discussed in ref. [7], the total $d\Gamma/dx \, dy$ is formally infinite in our calculation, and the physically relevant quantity is instead $\Delta d\Gamma/dx \, dy$ defined by (1.1). The latter is a *difference* of two positive quantities and so can have either sign (as seen in fig. 5).

corresponds to (i) the $4\bar{y}\bar{x}_2$ color routing of $4\bar{y}\bar{x}$ plus (ii) the related color routing $\bar{y}\bar{x}4_2$ of $\bar{y}\bar{x}4$. $\zeta = \zeta(x,y)$ is given by (2.16). Each of the terms in (4.4) is given by

$$D_{(4)}(x_1, x_2, x_3, x_4, \zeta, \Delta t) = -\frac{C_{\rm A}^2 \alpha_{\rm s}^2 M_{\rm f}}{16\pi^2 E} (-x_1 x_2 x_3 x_4) \zeta \Omega_+ \Omega_- \csc(\Omega_+ \Delta t) \csc(\Omega_- \Delta t) \frac{Y_{\bar{y}}}{X_{\bar{y}}}, \qquad (4.5)$$

which is the integrand of (2.25). Here, the X, Y, Z are defined by (2.22) and (2.23), with

$$M_{\rm f} = x_3 x_4 (x_3 + x_4) E, \tag{4.6}$$

$$\Omega_{\rm f} = \sqrt{-\frac{i\hat{q}_{\rm A}}{2E}} \left(\frac{1}{x_3} + \frac{1}{x_4} - \frac{1}{x_3 + x_4}\right). \tag{4.7}$$

As mentioned earlier, explicit formulas for the 4-particle evolution frequencies Ω_{\pm} in terms of (x_1, x_2, x_3, x_4) are collected in Appendix D 2.

Unlike for the crossed and sequential diagrams analyzed in refs. [6, 7], it is unnecessary to explicitly subtract the vacuum contribution from $D_{(4)}$. That's because the vacuum limit $\hat{q} \to 0$ (and so $\Omega_{\pm} \to 0$ and $\Omega_{\rm f} \to 0$) of (4.5) already vanishes.

Also unlike the crossed and sequential diagrams [6, 7], there are no $1/\Delta t$ divergences associated with the individual diagrams of fig. 3, and so there are no "pole" term contributions that need to be included in $\mathcal{A}_{(4)}$ above.

B. Diagrams with two 4-gluon vertices

The diagrams of fig. 4 give the following contribution:

$$\left[\frac{d\Gamma}{dx\,dy}\right]_{(44)} = \mathcal{A}_{(44)}(x,y) + \mathcal{A}_{(44)}(1-x-y,y) + \mathcal{A}_{(44)}(x,1-x-y)$$
(4.8)

where $\mathcal{A}_{(44)}(x, y)$ is the result for one color routing of $4\overline{4}$ plus conjugate. We write this as

$$\mathcal{A}_{(44)}(x,y) \equiv \int_0^{+\infty} d(\Delta t) \, 2 \operatorname{Re} \left(B_{(44)}(x,y,\Delta t) \right) \tag{4.9}$$

where

$$B_{(44)}(x, y, \Delta t) = C_{(44)}(\hat{x}_1, \hat{x}_2, \hat{x}_3, \hat{x}_4, \Delta t) = C_{(44)}(-1, y, 1 - x - y, x, \Delta t)$$
(4.10)

corresponds to the color routing $4\bar{4}_2$ with vacuum subtraction. The vacuum subtraction is

$$C_{(44)} = D_{(44)} - \lim_{\hat{q} \to 0} D_{(44)}, \qquad (4.11)$$

where $D_{(44)}$ is the unsubtracted result extracted from (3.16),

$$D_{(44)}(x_1, x_2, x_3, x_4, \Delta t) = -\frac{3C_A^2 \alpha_s^2}{16\pi^2} \,\Omega_+ \Omega_- \csc(\Omega_+ \,\Delta t) \csc(\Omega_- \,\Delta t). \tag{4.12}$$

Again, there are no $1/\Delta t$ divergences associated with the diagrams here, and so there are no "pole" term contributions that need to be included in $\mathcal{A}_{(4\bar{4})}$ above.

V. CONCLUSION

We have now completed the calculation of the overlapping formation time correction to double bremsstrahlung for the process $g \to ggg$ of emitting two real bremsstrahlung gluons from an initial gluon. The size of interference terms involving 4-gluon vertices had to be computed (i) for completeness and (ii) to see how big they are. However, the conclusion we can take from the numerical results of figs. 5–7 is that their effect on the result is small and one would not go far wrong in ignoring them, at least insofar as $\Delta d\Gamma/dx \, dy$ is concerned.

An important reason for calculating the overlapping formation time correction is to test whether it is large or small for realistic value of α_s . It is already known that the corrections due to soft bremsstrahlung ($y \ll 1$) are large due to large logarithms but that such soft corrections can be resummed into a running value of \hat{q} that depends on energy [3–5, 9– 11]. But what about the contribution from overlapping hard bremsstrahlung, which cannot be absorbed into \hat{q} ? In the thick-medium approximation used here, these corrections are controlled by the value of α_s at scales of order¹¹ $Q_{\perp} \sim (\hat{q}E)^{1/4}$. An answer concerning the size of these non-absorbable corrections will need to wait longer until we are in a position to calculate an infrared-safe physical quantity characterizing shower development, which will require (i) including the effects of virtual corrections to single bremsstrahlung and (ii) consistent factorization of the effects of soft bremsstrahlung into \hat{q} .

Acknowledgments

This work was supported, in part, by the U.S. Department of Energy under Grant No. DE-SC0007984.

Appendix A: More details on some formulas

Eq. (2.12): The overall sign of this formula arises as follows, similar to the discussion of AI (4.16) in Appendix A of ref. [6]. Consider first the rule associated with the $t = t_{\bar{y}}$ vertex in fig. 8 (remembering that the ordering of x_i used in that figure was chosen to match the ordering of the large- N_c color routing $4\bar{y}\bar{x}_2$ of fig. 12). According to the rules of fig. 9, this vertex comes with a factor of $(T_R^{a_k})_{a_ja_i}\nabla\delta^{(2)}(\mathcal{B}_{ji})$, with lines (i, j, k) identified as in the figure. Using the cyclic permutation identity $\mathcal{B}_{ji} = \mathcal{B}_{kj} = \mathcal{B}_{ik}$ noted in the caption, and comparing fig. 9 to the $t = t_{\bar{y}}$ vertex in fig. 8, we can identify these factors as $(T_R^{a_k})_{a_ja_i}\nabla\delta^{(2)}(\mathcal{B}_{kj}) = (T_A^{a_y})_{a_i\bar{a}}\nabla\delta^{(2)}(C_{21})$. Similarly, the vertex at $t = t_{\bar{x}}$ comes with a factor of $(T_R^{a_k})_{a_ja_i}\nabla\delta^{(2)}(\mathcal{B}_{ik}) = (T_A^{a_x})_{\bar{a}a_z}\nabla\delta^{(2)}(C_{34})$. Since we have identified C_{34} with \mathcal{B} in (2.12), the latter is $(T_A^{a_x})_{\bar{a}a_z}\nabla\delta^{(2)}(\mathcal{B})$. The color factors $(T_A^{a_y})_{a_i\bar{a}}(T_A^{a_x})_{\bar{a}a_z}$ from these two vertices (and the signs that arise from them) have already been accounted for in (2.10), which has already been combined with the 4-gluon vertex factor (and its signs) in (2.11). We are left with the δ -function factors $\nabla\delta^{(2)}(C_{21})\nabla\delta^{(2)}(\mathcal{B})$. Since $C_{21} = -C_{12}$, these may be rewritten as

$$-\boldsymbol{\nabla}\delta^{(2)}(\boldsymbol{C}_{12})\,\boldsymbol{\nabla}\delta^{(2)}(\boldsymbol{B}),\tag{A1}$$

¹¹ See, for example, the comments in section I.E of ref. [6].

which is the form used in (2.12), where both C_{12} and B have been integrated by parts. This minus sign combines with the minus sign in (2.11) and the $\mp = -$ in fig. 10 to give the overall minus sign in (2.12).

Eq. (3.18): In the limit that y is small compared to both x and $z \equiv 1-x-y$, the formulas for the 4-particle frequencies Ω_{\pm} collected in appendix D 2 satisfy, for the case $x_i = \hat{x}_i$,

$$\Omega_{-} \ll \Omega_{+} \simeq \Omega_{y} \equiv \sqrt{-\frac{i\hat{q}_{\rm A}}{2yE}} \,. \tag{A2}$$

The factor of $\csc(\Omega_+ \Delta t)$ in (3.16) means that the integrand is negligible unless $\Omega_+ \Delta t \leq 1$, in which case $\Omega_- \Delta t \ll 1$. So the integral may be approximated as

$$\left[\frac{d\Gamma}{dx\,dy}\right]_{4\bar{4}_2} \simeq -\frac{3C_{\rm A}^2\alpha_{\rm s}^2}{16\pi^2} \int_0^\infty \frac{d(\Delta t)}{\Delta t}\,\Omega_y\,\mathrm{csc}(\Omega_y\,\Delta t).\tag{A3}$$

This approximation is the same for all three color routings. Correspondingly multiplying by 3, and then adding in the conjugate diagram $\overline{44}$ by taking twice the real part,

$$\left[\frac{d\Gamma}{dx\,dy}\right]_{(44)} \simeq -\frac{9C_{\rm A}^2\alpha_{\rm s}^2}{8\pi^2}\,{\rm Re}\int_0^\infty \frac{d(\Delta t)}{\Delta t}\,\Omega_y\,{\rm csc}(\Omega_y\,\Delta t).\tag{A4}$$

As we do with all diagrams, we now subtract out the vacuum contribution $\hat{q} \to 0$ (i.e. $\Omega_y \to 0$), leaving

$$\begin{bmatrix} \frac{d\Gamma}{dx \, dy} \end{bmatrix}_{(44)} \simeq -\frac{9C_{\rm A}^2 \alpha_{\rm s}^2}{8\pi^2} \operatorname{Re} \int_0^\infty \frac{d(\Delta t)}{\Delta t} \left[\Omega_y \operatorname{csc}(\Omega_y \, \Delta t) - \frac{1}{\Delta t} \right]$$
$$= -\frac{9C_{\rm A}^2 \alpha_{\rm s}^2}{8\pi^2} \operatorname{Re} \left(i\Omega_y \int_0^\infty \frac{d\tau}{\tau} \left[\frac{1}{\operatorname{sh} \tau} - \frac{1}{\tau} \right] \right)$$
$$= \frac{9C_{\rm A}^2 \alpha_{\rm s}^2 \ln 2}{8\pi^2} \operatorname{Re}(i\Omega_y), \tag{A5}$$

which gives (3.18).

Appendix B: The 4-gluon matrix element

1. $\langle C_{34}, C_{12} | \delta H |
angle$

To derive the matrix element $\langle C_{34}, C_{12} | \delta H | \rangle$, we will follow the method used for deriving other matrix elements in Appendix B of ref. [6]. We start in a description of states where we individually distinguish each high-energy particle, using the conventions of fig. 15a. First, the δH matrix element in the amplitude, written conventionally in terms of the individual particles in the Hilbert space \mathbb{H} (as opposed to the Hilbert space $\mathbb{H} \otimes \mathbb{H}$ used to simultaneously describe particles in the amplitude and conjugate amplitude), is

$$\langle \boldsymbol{b}_2, \boldsymbol{b}_3, \boldsymbol{b}_4 | \delta H | \boldsymbol{b}_2' \rangle = \mathfrak{H} \,\delta^{(2)}(\boldsymbol{b}_2 - \boldsymbol{b}_2') \,\delta^{(2)}(\boldsymbol{b}_3 - \boldsymbol{b}_2) \,\delta^{(2)}(\boldsymbol{b}_4 - \boldsymbol{b}_2) \tag{B1}$$

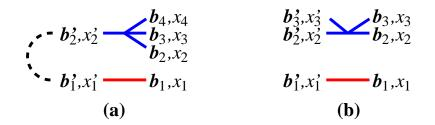


FIG. 15: The notation used in (a) appendix B1 and (b) appendix B2 to label different particles' states immediately before and after a 4-gluon vertex. The dashed connection in (a) indicates the fact that in this case the initial particles in the amplitude and conjugate amplitude represent the same particle (and so, for instance, $b'_1 = b'_2$ and, given our conventions, $x'_1 = -x'_2$).

with

$$\mathfrak{H} \equiv g^{2} \Big[f^{a_{1}a_{2}e} f^{a_{3}a_{4}e} (\delta_{h_{1},-h_{3}} \delta_{h_{4},-h_{2}} - \delta_{h_{1},-h_{4}} \delta_{h_{2},-h_{3}}) \\ + f^{a_{1}a_{3}e} f^{a_{2}a_{4}e} (\delta_{h_{1},-h_{2}} \delta_{h_{3},-h_{4}} - \delta_{h_{1},-h_{4}} \delta_{h_{2},-h_{3}}) \\ + f^{a_{1}a_{4}e} f^{a_{2}a_{3}e} (\delta_{h_{1},-h_{2}} \delta_{h_{3},-h_{4}} - \delta_{h_{1},-h_{3}} \delta_{h_{4},-h_{2}}) \Big] \\ \times (2|x_{1}|E)^{-1/2} (2|x_{2}|E)^{-1/2} (2|x_{3}|E)^{-1/2} (2|x_{4}|E)^{-1/2}.$$
(B2)

(B1) is the usual relativistic formula except for a few small differences. The factors of $(2E_i)^{-1/2} = (2|x_i|E)^{-1/2}$ for each particle above are included because we use non-relativistic rather than relativistic normalization for the states. We have written the rule in transverse **b**-space instead of transverse momentum space, so there are δ -functions requiring the points to be coincident at the vertex instead of a δ -function for overall transverse momentum conservation. We have assumed that the longitudinal momenta have already been chosen to satisfy longitudinal momentum conservation, and we have (just as in ref. [6]) chosen a normalization of our states where we implicitly drop the corresponding momentum-space $\delta(p'_{2z}-p_{2z}-p_{3z}-p_{4z})$. Finally, we have used the fact that the initial state represents a single on-shell particle to link the color and helicity of particle 2' to that of 1' and thus, via fig. 15a, to particle 1. We have accordingly chosen to label the corresponding color and helicity indices in (B2) by 1 instead of by 2'. The convention used for the flow of helicity here is that of fig. 10. The $\delta...\delta...$ terms in (B2) for helicity come from contracting the usual factors $g_{\mu\nu}g_{\alpha\beta}$ in the Feynman rule for the 4-point vertex with normalized helicity polarizations $\epsilon^{\mu}_{(h)}$ for each particle.

The corresponding matrix element in the space $\overline{\mathbb{H}} \otimes \mathbb{H}$ that includes the particle in the conjugate amplitude is

$$\langle \boldsymbol{b}_1, \boldsymbol{b}_2, \boldsymbol{b}_3, \boldsymbol{b}_4 | \delta H | \boldsymbol{b}_1', \boldsymbol{b}_2' \rangle = \langle \boldsymbol{b}_2, \boldsymbol{b}_3, \boldsymbol{b}_4 | \delta H | \boldsymbol{b}_2' \rangle \, \delta^{(2)}(\boldsymbol{b}_1 - \boldsymbol{b}_1'). \tag{B3}$$

Next we want to use the symmetry of the problem to project each state onto a subspace with two fewer degrees of freedom, as discussed in AI section III and AI Appendix B [6]. Using the notation of that reference,

$$\langle \{ \boldsymbol{C}_{ij} \} | \delta H | \rangle = \frac{1}{\widetilde{V}_{\perp}} \int_{\Delta \boldsymbol{b}} \langle \boldsymbol{b}_1, \boldsymbol{b}_2, \boldsymbol{b}_3, \boldsymbol{b}_4 | \delta H | \boldsymbol{b}_1' + \Delta \boldsymbol{b}, \boldsymbol{b}_2' + \Delta \boldsymbol{b} \rangle, \tag{B4}$$

where it is understood that both the initial and final positions satisfy the constraint $\sum_i x_i \mathbf{b}_i = 0$ and where \tilde{V}_{\perp} is a formally infinite normalization given by

$$\widetilde{V}_{\perp} \equiv \delta^{(2)}(\sum x_i \boldsymbol{b}_i) \Big|_{\sum x_i \boldsymbol{b}_i = 0}.$$
(B5)

Using (B1) and (B3),

$$\langle \{ \boldsymbol{C}_{ij} \} | \delta \boldsymbol{H} | \rangle = \frac{\mathfrak{H}}{\widetilde{V}_{\perp}} \int_{\Delta \boldsymbol{b}} \delta^{(2)} (\boldsymbol{b}_1 - \boldsymbol{b}_1' - \Delta \boldsymbol{b}) \, \delta^{(2)} (\boldsymbol{b}_2 - \boldsymbol{b}_2' - \Delta \boldsymbol{b}) \, \delta^{(2)} (\boldsymbol{b}_3 - \boldsymbol{b}_2) \, \delta^{(2)} (\boldsymbol{b}_4 - \boldsymbol{b}_2)$$

$$= \frac{\mathfrak{H}}{\widetilde{V}_{\perp}} \, \delta^{(2)} (\boldsymbol{b}_{12} - \boldsymbol{b}_{12}') \, \delta^{(2)} (\boldsymbol{b}_{32}) \, \delta^{(2)} (\boldsymbol{b}_{42}),$$
(B6)

where $\mathbf{b}_{ij} \equiv \mathbf{b}_i - \mathbf{b}_j$. The initial state $|\mathbf{b}'_1, \mathbf{b}'_2\rangle$ satisfies the constraint $x'_1\mathbf{b}'_1 + x'_2\mathbf{b}'_2 = 0$ with $x'_1 + x'_2 = 0$, and therefore $\mathbf{b}'_{12} = 0$, giving

$$\langle \{ \boldsymbol{C}_{ij} \} | \delta H | \rangle = \frac{\mathfrak{H}}{\widetilde{V}_{\perp}} \, \delta^{(2)}(\boldsymbol{b}_{12}) \, \delta^{(2)}(\boldsymbol{b}_{32}) \, \delta^{(2)}(\boldsymbol{b}_{42}). \tag{B7}$$

Given the presence of the other two δ -functions, the first one can be rewritten as

$$\delta^{(2)}(\boldsymbol{b}_{12}) = x_1^2 \,\delta^{(2)}(x_1 \boldsymbol{b}_{12} + x_3 \boldsymbol{b}_{32} + x_4 \boldsymbol{b}_{42}) = x_1^2 \,\delta^{(2)}(x_1 \boldsymbol{b}_1 + x_2 \boldsymbol{b}_2 + x_3 \boldsymbol{b}_3 + x_4 \boldsymbol{b}_4), \tag{B8}$$

where the last equality uses

$$x_1 + x_2 + x_3 + x_4 = 0. (B9a)$$

Since

$$x_1 b_1 + x_2 b_2 + x_3 b_3 + x_4 b_4 = 0$$
 (B9b)

as well, the substitution (B8) in (B7) gives

$$\langle \{ \boldsymbol{C}_{ij} \} | \delta H | \rangle = \mathfrak{H} x_1^2 \, \delta^{(2)}(\boldsymbol{b}_{32}) \, \delta^{(2)}(\boldsymbol{b}_{42}) \tag{B10}$$

by (B5). Because of the constraints (B9), the variables b_{32} and b_{42} are related to $C_{12} \equiv b_{12}/(x_1+x_2)$ and $C_{34} \equiv b_{34}/(x_3+x_4)$ by¹²

$$\boldsymbol{b}_{32} = -\boldsymbol{b}_{23} = x_1 \boldsymbol{C}_{12} + x_4 \boldsymbol{C}_{34}, \tag{B11a}$$

$$\boldsymbol{b}_{42} = -\boldsymbol{b}_{24} = x_1 \boldsymbol{C}_{12} - x_3 \boldsymbol{C}_{34}, \tag{B11b}$$

and the Jacobean for the change of variables is $\partial(\boldsymbol{b}_{32}, \boldsymbol{b}_{42})/\partial(\boldsymbol{C}_{12}, \boldsymbol{C}_{34}) = [x_1(x_3+x_4)]^2$. So (B10) can be rewritten as

$$\langle \{ \boldsymbol{C}_{ij} \} | \delta H | \rangle = \frac{\mathfrak{H}}{(x_3 + x_4)^2} \, \delta^{(2)}(\boldsymbol{C}_{12}) \, \delta^{(2)}(\boldsymbol{C}_{34}).$$
 (B12)

Changing normalization as in ref. [6],¹³

$$|\boldsymbol{C}_{34}, \boldsymbol{C}_{12}\rangle \equiv |x_3 + x_4| \left| \{\boldsymbol{C}_{ij}\} \right\rangle, \tag{B13}$$

then gives the matrix element (2.4) displayed in the main text.

 12 AI (5.14)

 $^{^{13}}$ AI (4.23)

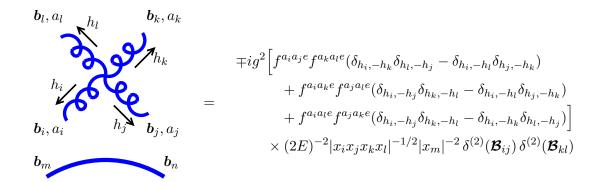


FIG. 16: As fig. 10 but for the case with an an additional spectator (e.g. as in the $\bar{y}4\bar{x}$ diagram of fig. 3).

2. $\langle B|\delta H|B'\rangle$

We do not need to figure out the correct normalization of the matrix element $\langle \boldsymbol{B}|\delta H|\boldsymbol{B'}\rangle$ for this paper, but we do so here just for the sake of completeness. The corresponding diagrammatic rule we will find is shown in fig. 16.

Analogous to (B1), start with the amplitude matrix element

$$\langle \boldsymbol{b}_2, \boldsymbol{b}_3 | \delta H | \boldsymbol{b}_2', \boldsymbol{b}_3' \rangle = \mathfrak{H}' \,\delta^{(2)} (\boldsymbol{b}_2 - \boldsymbol{b}_2') \,\delta^{(2)} (\boldsymbol{b}_3 - \boldsymbol{b}_3') \,\delta^{(2)} (\boldsymbol{b}_3 - \boldsymbol{b}_2), \tag{B14}$$

using the labeling of fig. 15b. Here \mathfrak{H}' is the same as (B2) except that the indices 1 and 4 are replaced by 2' and 3'. Including the particle in the conjugate amplitude,

$$\langle \boldsymbol{b}_1, \boldsymbol{b}_2, \boldsymbol{b}_3 | \delta H | \boldsymbol{b}_1', \boldsymbol{b}_2', \boldsymbol{b}_3' \rangle = \langle \boldsymbol{b}_2, \boldsymbol{b}_3 | \delta H | \boldsymbol{b}_2', \boldsymbol{b}_3' \rangle \,\delta^{(2)}(\boldsymbol{b}_1 - \boldsymbol{b}_1'). \tag{B15}$$

Projecting the number of degrees of freedom in each state from 3 to 1 as in ref. [6],

$$\langle \boldsymbol{B} | \delta H | \boldsymbol{B}' \rangle = \frac{1}{\widetilde{V}_{\perp}} \int_{\Delta \boldsymbol{b}} \langle \boldsymbol{b}_1 \boldsymbol{b}_2, \boldsymbol{b}_3 | \delta H | \boldsymbol{b}'_1 + \Delta \boldsymbol{b}, \boldsymbol{b}'_2 + \Delta \boldsymbol{b}, \boldsymbol{b}'_3 + \Delta \boldsymbol{b} \rangle$$

$$= \frac{\mathfrak{H}'}{\widetilde{V}_{\perp}} \, \delta^{(2)} (\boldsymbol{b}_{21} - \boldsymbol{b}'_{21}) \, \delta^{(2)} (\boldsymbol{b}_{31} - \boldsymbol{b}'_{31}) \, \delta^{(2)} (\boldsymbol{b}_{32}).$$
(B16)

Using the constraint $x'_1+x'_2+x'_3=0$ and the primed version of the relationships (3.9) defining B,

$$\langle \boldsymbol{B} | \delta H | \boldsymbol{B}' \rangle = \frac{\boldsymbol{\mathfrak{H}}'}{\widetilde{V}_{\perp}} \, \delta^{(2)}(\boldsymbol{b}_{21} - \boldsymbol{x}'_{3}\boldsymbol{B}') \, \delta^{(2)}(\boldsymbol{b}_{31} + \boldsymbol{x}'_{2}\boldsymbol{B}') \, \delta^{(2)}(\boldsymbol{x}'_{1}\boldsymbol{B}')$$

$$= \frac{\boldsymbol{\mathfrak{H}}'}{(\boldsymbol{x}'_{1})^{2}\widetilde{V}_{\perp}} \, \delta^{(2)}(\boldsymbol{b}_{21}) \, \delta^{(2)}(\boldsymbol{b}_{31}) \, \delta^{(2)}(\boldsymbol{B}').$$
(B17)

Given the other δ -functions, the middle one can be rewritten as

$$\delta^{(2)}(\boldsymbol{b}_{31}) = x_3^2 \,\delta^{(2)}(x_2 \boldsymbol{b}_{21} + x_3 \boldsymbol{b}_{31}) = x_3^2 \,\delta^{(2)}(x_1 \boldsymbol{b}_1 + x_2 \boldsymbol{b}_2 + x_3 \boldsymbol{b}_3). \tag{B18}$$

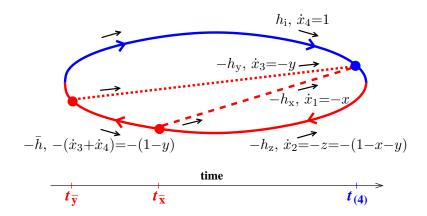


FIG. 17: Labeling conventions for the $\bar{y}\bar{x}4$ interference diagram.

From the constraint $x_1\mathbf{b}_1 + x_2\mathbf{b}_2 + x_3\mathbf{b}_3 = 0$ and (B5), we then have

$$\langle \boldsymbol{B} | \delta H | \boldsymbol{B}' \rangle = \frac{\boldsymbol{\mathfrak{H}}'}{(x_1')^2} x_3^2 \, \delta^{(2)}(\boldsymbol{b}_{21}) \, \delta^{(2)}(\boldsymbol{B}') = \frac{\boldsymbol{\mathfrak{H}}'}{x_1^2} \, \delta^{(2)}(\boldsymbol{B}) \, \delta^{(2)}(\boldsymbol{B}'),$$
 (B19)

where in the last line we've used $x_3 = -(x_2+x_1)$ and have noted that $x'_1 = x_1$ in the diagram of fig. 15b.

Appendix C: Relating $\bar{y}\bar{x}4$ to $4\bar{y}\bar{x}$

In this appendix, we sketch what happens if we evaluate $\bar{y}\bar{x}4$ by following the same steps used for $4\bar{y}\bar{x}$ in section II. Fig. 17 shows the analog of fig. 8. Here, the \dot{x}_i are the x_i of (3.4):

$$(\dot{x}_1, \dot{x}_2, \dot{x}_3, \dot{x}_4) \equiv (-x, -(1-x-y), -y, 1) = (-\hat{x}_4, -\hat{x}_3, -\hat{x}_2, -\hat{x}_1).$$
 (C1)

The starting point analogous to (2.1) is

$$\begin{bmatrix}
\frac{dI}{dx\,dy}
\end{bmatrix}_{\bar{y}\bar{x}4} = \left(\frac{E}{2\pi}\right)^2 \int_{t_{\bar{y}} < t_{\bar{x}} < t_{(4)}} \sum_{\text{pol.}} \langle |-i\,\delta H| \boldsymbol{C}_{34}^{(4)}, \boldsymbol{C}_{12}^{(4)} \rangle \langle \boldsymbol{C}_{34}^{(4)}, \boldsymbol{C}_{12}^{(4)}, t_{(4)}| \boldsymbol{C}_{34}^{\bar{x}}, \boldsymbol{C}_{12}^{\bar{x}}, t_{\bar{x}} \rangle \\
\times \langle \boldsymbol{C}_{34}^{\bar{x}}, \boldsymbol{C}_{12}^{\bar{x}} | i\,\overline{\delta H} | \boldsymbol{B}^{\bar{x}} \rangle \langle \boldsymbol{B}^{\bar{x}}, t_{\bar{x}} | \boldsymbol{B}^{\bar{y}}, t_{\bar{y}} \rangle \langle \boldsymbol{B}^{\bar{y}} | i\,\overline{\delta H} | \rangle. \quad (C2)$$

Following the same arguments as in section II B, the expression for the large- $N_{\rm c}$ color routing

 $\bar{y}\bar{x}4_2$ of fig. 13 is

$$\left[\frac{dI}{dx\,dy}\right]_{\bar{y}\bar{x}4_{2}} = -\left(\frac{E}{2\pi}\right)^{2} \int_{t_{\bar{y}} < t_{\bar{x}} < t_{(4)}} \sum_{h_{x},h_{y},h_{z},\bar{h}} \int_{B^{\bar{x}}} \\
\times \frac{i}{2}C_{A}^{2}g^{4}(\delta_{h_{i},h_{x}}\delta_{h_{y},-h_{z}} + \delta_{h_{i},h_{y}}\delta_{h_{z},-h_{x}} - 2\delta_{h_{i},h_{z}}\delta_{h_{x},-h_{y}}) \\
\times \frac{1}{2}E^{-3/2}|\dot{x}_{3} + \dot{x}_{4}|^{-1}\mathcal{P}_{-h_{z},\bar{h},-h_{x}}(\dot{x}_{2},-\dot{x}_{1}-\dot{x}_{2},\dot{x}_{1})\cdot\nabla_{C_{12}^{\bar{x}}} \\
\langle C_{34}^{(4)}, C_{12}^{(4)}, t_{(4)}|C_{34}^{\bar{x}}, C_{12}^{\bar{x}}, t_{\bar{x}}\rangle\Big|_{C_{12}^{\bar{x}}=0=C_{34}^{(4)}=C_{12}^{(4)}; \ C_{34}^{\bar{x}}=B^{\bar{x}}} \\
\times (2E)^{-2}|\dot{x}_{1}\dot{x}_{2}\dot{x}_{3}\dot{x}_{4}|^{-1/2}|\dot{x}_{3} + \dot{x}_{4}|^{-1} \\
\times \frac{1}{2}E^{-3/2}\mathcal{P}_{-\bar{h},h_{i},-h_{y}}(-\dot{x}_{3}-\dot{x}_{4},\dot{x}_{4},\dot{x}_{3})\cdot\nabla_{B^{\bar{y}}}\langle B^{\bar{x}}, t_{\bar{x}}|B^{\bar{y}}, t_{\bar{y}}\rangle\Big|_{B^{\bar{y}}=0},$$
(C3)

analogous to (2.12). The helicity sums are exactly the same in terms of x and y as those in section II C, giving

$$\begin{bmatrix} \frac{dI}{dx \, dy} \end{bmatrix}_{\bar{y}\bar{x}4_{2}} = -i \frac{C_{A}^{2} \alpha_{s}^{2}}{8E^{3}} \frac{\zeta}{|\dot{x}_{3} + \dot{x}_{4}|^{2}} \int_{t_{\bar{y}} < t_{\bar{x}} < t_{(4)}} \int_{B^{\bar{x}}} \\
\nabla_{C_{12}^{\bar{x}}} \langle C_{34}^{(4)}, C_{12}^{(4)}, t_{(4)} | C_{34}^{\bar{x}}, C_{12}^{\bar{x}}, t_{\bar{x}} \rangle \Big|_{C_{12}^{\bar{x}} = 0 = C_{34}^{(4)} = C_{12}^{(4)}; \ C_{34}^{\bar{x}} = B^{\bar{x}}} \\
\cdot \nabla_{B^{\bar{y}}} \langle B^{\bar{x}}, t_{\bar{x}} | B^{\bar{y}}, t_{\bar{y}} \rangle \Big|_{B^{\bar{y}} = 0} \quad (C4)$$

as the analogy to (2.17). In the harmonic oscillator approximation,¹⁴

$$\int_{-\infty}^{t} dt' \, \boldsymbol{\nabla}_{\boldsymbol{B}'} \langle \boldsymbol{B}, t | \boldsymbol{B}', t' \rangle \bigg|_{\boldsymbol{B}'=0} = -\frac{iM\boldsymbol{B}}{\pi B^2} \, \exp\left(-\frac{1}{2}|M|\Omega B^2\right),\tag{C5}$$

and so

$$\begin{bmatrix} \frac{d\Gamma}{dx\,dy} \end{bmatrix}_{\bar{y}\bar{x}4_{2}} = -\frac{C_{A}^{2}\alpha_{s}^{2}\dot{M}}{8\pi E^{3}} \frac{\zeta}{|\dot{x}_{3}+\dot{x}_{4}|^{2}} \int_{0}^{\infty} d(\Delta t) \int_{\boldsymbol{B}^{\bar{x}}} \exp\left(-\frac{1}{2}|\dot{M}|\dot{\Omega}(\boldsymbol{B}^{\bar{x}})^{2}\right) \\ \times \frac{\boldsymbol{B}^{\bar{x}}}{(B^{\bar{x}})^{2}} \cdot \boldsymbol{\nabla}_{\boldsymbol{C}_{12}^{\bar{x}}} \langle \boldsymbol{C}_{34}^{(4)}, \boldsymbol{C}_{12}^{(4)}, \Delta t | \boldsymbol{C}_{34}^{\bar{x}}, \boldsymbol{C}_{12}^{\bar{x}}, 0 \rangle \Big|_{\boldsymbol{C}_{12}^{\bar{x}}=0=\boldsymbol{C}_{34}^{(4)}=\boldsymbol{C}_{12}^{(4)}; \ \boldsymbol{C}_{34}^{\bar{x}}=\boldsymbol{B}^{\bar{x}}, \quad (C6a)$$

where

$$\dot{M} = \dot{x}_3 \dot{x}_4 (\dot{x}_3 + \dot{x}_4) E \tag{C6b}$$

and

$$\dot{\Omega} = \sqrt{-\frac{i\hat{q}_{\rm A}}{2E} \left(-\frac{1}{\dot{x}_3 + \dot{x}_4} + \frac{1}{\dot{x}_4} + \frac{1}{\dot{x}_3}\right)}.$$
(C6c)

(C6) differs from the $4\bar{y}\bar{x}_2$ result (2.20) only in (i) the change of x_i to (C1), (ii) the names used for some superscript labels, and (iii) the transposition of the 4-particle propagator from $\langle C_{34}, C_{12}, \Delta t | C_{34}^{(4)}, C_{12}^{(4)}, 0 \rangle$ to $\langle C_{34}^{(4)}, C_{12}^{(4)}, \Delta t | C_{34}, C_{12}, 0 \rangle$. The latter makes no difference to the form of the right-hand side of eq. (2.21) for the propagator.¹⁵ The only change that matters, then, is the change of x_i , as asserted in the main text.

 $^{^{14}}$ AI (5.9)

¹⁵ There are some other sign issues to worry about here, but they are resolved the same way as in appendix E.1 of ref. [6].

Appendix D: Summary of Crossed and Sequential Formulas

For the sake of completeness, we thought it useful to include a complete summary of all of the formulas necessary for a complete evaluation of the total $\Delta d\Gamma/dx dy$ (4.1) in one paper, especially since there have been corrections [8] to the results of one of the earlier papers [6]. The formulas for the contributions involving 4-gluon vertices have already been given in the main text. This appendix summarizes the contributions from the crossed and sequential diagrams, as well as giving some of the explicit lower-level formulas that were needed in the main text.

It is possible to scale out the factors of \hat{q}_A and E from all of our numerical results by replacing Δt by the dimensionless variable $\Delta t \equiv (\hat{q}_A/E)^{1/2} \Delta t$. For numerics, it is convenient to work in units where $\hat{q}_A=1$ and E=1, which then gives the result for $\Delta d\Gamma/dx dy$ in units of $(\hat{q}_A/E)^{1/2}$.

1. Crossed Diagrams

Here we collect the result for the crossed diagrams [6] as corrected by ref. [8]. A brief summary of the interpretation of each piece below can be found in section VIII of ref. [6].

$$\left[\frac{d\Gamma}{dx\,dy}\right]_{\text{crossed}} = A(x,y) + A(1-x-y,y) + A(x,1-x-y) \tag{D1}$$

$$A(x,y) = A^{\text{pole}}(x,y) + \int_0^{+\infty} d(\Delta t) \, 2 \operatorname{Re} \left[B(x,y,\Delta t) + B(y,x,\Delta t) \right] \tag{D2}$$

$$B(x, y, \Delta t) = C(\{\hat{x}_i\}, \alpha, \beta, \gamma, \Delta t) + C(\{x'_i\}, \beta, \alpha, \gamma, \Delta t) + C(\{\tilde{x}_i\}, \gamma, \alpha, \beta, \Delta t)$$

= $C(-1, y, 1 - x - y, x, \alpha, \beta, \gamma, \Delta t) + C(-(1 - y), -y, 1 - x, x, \beta, \alpha, \gamma, \Delta t)$
+ $C(-y, -(1 - y), x, 1 - x, \gamma, \alpha, \beta, \Delta t)$ (D3)

$$C = D - \lim_{\hat{q} \to 0} D \tag{D4}$$

$$D(x_{1},x_{2},x_{3},x_{4},\alpha,\beta,\gamma,\Delta t) = \frac{C_{A}^{2}\alpha_{s}^{2}M_{i}M_{f}}{32\pi^{4}E^{2}}(-x_{1}x_{2}x_{3}x_{4})\Omega_{+}\Omega_{-}\csc(\Omega_{+}\Delta t)\csc(\Omega_{-}\Delta t) \times \left\{ (\beta Y_{y}Y_{\bar{y}} + \alpha \overline{Y}_{y\bar{y}}Y_{y\bar{y}})I_{0} + (\alpha + \beta + 2\gamma)Z_{y\bar{y}}I_{1} + [(\alpha + \gamma)Y_{y}Y_{\bar{y}} + (\beta + \gamma)\overline{Y}_{y\bar{y}}Y_{y\bar{y}}]I_{2} - (\alpha + \beta + \gamma)(\overline{Y}_{y\bar{y}}Y_{\bar{y}}I_{3} + Y_{y}Y_{y\bar{y}}I_{4}) \right\}$$
(D5)

$$A^{\text{pole}}(x,y) \equiv 2 \operatorname{Re} \left[\frac{C_{A}^{2} \alpha_{s}^{2}}{16\pi^{2}} xy(1-x)^{2}(1-y)^{2}(1-x-y)^{2} \\ \times \left\{ -i[\Omega_{-1,1-x,x} + \Omega_{-(1-y),1-x-y,x} - \Omega_{-1,1-y,y}^{*} - \Omega_{-(1-x),1-x-y,y}^{*}] \\ \times \left[\left((\alpha + \beta) + \frac{(\alpha + \gamma)xy}{(1-x)(1-y)} \right) \ln \left(\frac{1-x-y}{(1-x)(1-y)} \right) + \frac{2(\alpha + \beta + \gamma)xy}{(1-x)(1-y)} \right] \\ - \pi [\Omega_{-1,1-x,x} + \Omega_{-(1-y),1-x-y,x} + \Omega_{-1,1-y,y}^{*} + \Omega_{-(1-x),1-x-y,y}^{*}] \\ \times \left((\alpha + \beta) + \frac{(\alpha + \gamma)xy}{(1-x)(1-y)} \right) \right\} \right]$$
(D6)

$$I_0 = \frac{4\pi^2}{(X_y X_{\bar{y}} - X_{y\bar{y}}^2)}$$
(D7a)

$$I_{1} = -\frac{2\pi^{2}}{X_{y\bar{y}}} \ln\left(1 - \frac{X_{y\bar{y}}^{2}}{X_{y}X_{\bar{y}}}\right)$$
(D7b)

$$I_{2} = \frac{2\pi^{2}}{X_{y\bar{y}}^{2}} \ln\left(1 - \frac{X_{y\bar{y}}^{2}}{X_{y}X_{\bar{y}}}\right) + \frac{4\pi^{2}}{(X_{y}X_{\bar{y}} - X_{y\bar{y}}^{2})}$$
(D7c)

$$I_{3} = \frac{4\pi^{2} X_{y\bar{y}}}{X_{\bar{y}} (X_{y} X_{\bar{y}} - X_{y\bar{y}}^{2})}$$
(D7d)
$$4\pi^{2} X$$

$$I_4 = \frac{4\pi^2 X_{y\bar{y}}}{X_y (X_y X_{\bar{y}} - X_{y\bar{y}}^2)}$$
(D7e)

$$\begin{pmatrix} X_{\rm y} & Y_{\rm y} \\ Y_{\rm y} & Z_{\rm y} \end{pmatrix} \equiv \begin{pmatrix} |M_{\rm i}|\Omega_{\rm i} & 0 \\ 0 & 0 \end{pmatrix} - ia_{\rm y}^{-1\top} \underline{\Omega} \cot(\underline{\Omega} \,\Delta t) \, a_{\rm y}^{-1}$$
(D8a)

$$\begin{pmatrix} X_{\bar{y}} & Y_{\bar{y}} \\ Y_{\bar{y}} & Z_{\bar{y}} \end{pmatrix} \equiv \begin{pmatrix} |M_{\rm f}|\Omega_{\rm f} & 0 \\ 0 & 0 \end{pmatrix} - ia_{\bar{y}}^{-1\top} \underline{\Omega} \cot(\underline{\Omega} \,\Delta t) \, a_{\bar{y}}^{-1}$$
(D8b)

$$\begin{pmatrix} X_{y\bar{y}} & Y_{y\bar{y}} \\ \overline{Y}_{y\bar{y}} & Z_{y\bar{y}} \end{pmatrix} \equiv -ia_{y}^{-1\top} \underline{\Omega} \csc(\underline{\Omega} \,\Delta t) \, a_{\bar{y}}^{-1}$$
(D8c)

$$\underline{\Omega} \equiv \begin{pmatrix} \Omega_+ \\ & \Omega_- \end{pmatrix} \tag{D9}$$

$$M_{\rm i} = x_1 x_4 (x_1 + x_4) E, \qquad M_{\rm f} = x_3 x_4 (x_3 + x_4) E \tag{D10}$$

$$\Omega_{\rm i} = \sqrt{-\frac{i\hat{q}_{\rm A}}{2E}} \left(\frac{1}{x_1} + \frac{1}{x_4} - \frac{1}{x_1 + x_4}\right), \qquad \Omega_{\rm f} = \sqrt{-\frac{i\hat{q}_{\rm A}}{2E}} \left(\frac{1}{x_3} + \frac{1}{x_4} - \frac{1}{x_3 + x_4}\right) \tag{D11}$$

$$a_{\bar{y}} = \begin{pmatrix} C_{34}^+ & C_{34}^- \\ C_{12}^+ & C_{12}^- \end{pmatrix}$$
(D12)

$$a_{\rm y} = \frac{1}{(x_1 + x_4)} \begin{pmatrix} -x_3 & -x_2\\ x_4 & x_1 \end{pmatrix} a_{\bar{\rm y}} \tag{D13}$$

$$\begin{pmatrix} \alpha \\ \beta \\ \gamma \end{pmatrix} = \begin{pmatrix} - \\ + \\ + \end{pmatrix} \left[\frac{x}{y^3(1-x)^3(1-y)^3(1-x-y)} + \frac{y}{x^3(1-x)^3(1-y)^3(1-x-y)} + \frac{y}{x^3(1-x)^3(1-x)^3(1-x-y)} + \frac{y}{x^3(1-x)^3(1-x)^3(1-x)^3(1-x-y)} + \frac{y}{x^3(1-x)^3(1-x)^3(1-x)^3(1-x)^3(1-x)^3(1-x)} + \frac{y}{x^3(1-x)^3(1-x)^3(1-x)^3(1-x)^3(1-x)} + \frac{y}{x^3(1-x)^3(1-x)^3(1-x)^3(1-x)^3(1-x)^3(1-x)} + \frac{y}{x^3(1-x)^3(1-x)^3(1-x)^3(1-x)^3(1-x)} + \frac{y}{x^3(1-x)^3(1-x)^3(1-x)^3(1-x)^3(1-x)} + \frac{y}{x^3(1-x)^3(1-x)^3(1-x)^3(1-x)^3(1-x)^3(1-x)} + \frac{y}{x^3(1-x)^3(1-x)^3(1-x)^3(1-x)^3(1-x)} + \frac{y}{x^3(1-x)^3(1-x)^3(1-x)^3(1-x)^3(1-x)^3(1-x)^3(1-x)^3(1-x)^3(1-x)^3(1-x)^3(1-x)^3(1-x)^3(1-x)^3(1-x)^3(1-x)^3(1-x)^3(1-x)^3(1-x)^3(1-x)^3(1-x)^3(1$$

$$+ \frac{1-x}{x^{3}y^{3}(1-y)^{3}(1-x-y)} + \frac{1-y}{x^{3}y^{3}(1-x)^{3}(1-x-y)} \bigg] + \binom{+}{-} \bigg[\frac{x}{y^{3}(1-x)(1-y)(1-x-y)^{3}} + \frac{y}{x^{3}(1-x)(1-y)(1-x-y)^{3}} \\ + \frac{1-x-y}{x^{3}y^{3}(1-x)(1-y)} + \frac{1}{x^{3}y^{3}(1-x)(1-y)(1-x-y)^{3}} \bigg] \\ + \binom{+}{-} \bigg[\frac{1-x}{xy(1-y)^{3}(1-x-y)^{3}} + \frac{1-y}{xy(1-x)^{3}(1-x-y)^{3}} \\ + \frac{1-x-y}{xy(1-x)^{3}(1-y)^{3}} + \frac{1}{xy(1-x)^{3}(1-y)^{3}(1-x-y)^{3}} \bigg]$$
(D14)

The $\hat{q} \to 0$ limit for the vacuum piece in (D4) corresponds to taking all Ω 's to zero and so making the replacements

$$\Omega_{\rm i} \to 0, \qquad \Omega_{\rm f} \to 0, \qquad \underline{\Omega} \cot(\underline{\Omega} \,\Delta t) \to (\Delta t)^{-1}, \qquad \underline{\Omega} \csc(\underline{\Omega} \,\Delta t) \to (\Delta t)^{-1}, \qquad (D15)$$

$$\Omega_{\pm} \operatorname{csc}(\Omega_{\pm}\Delta t) \to (\Delta t)^{-1}.$$
 (D16)

2. 4-particle frequencies and normal modes

Here we collect formulas for the large- N_c frequencies and normal modes associated with 4-particle propagation (section V.B of ref. [6]).

$$\Omega_{\pm} = \left[-\frac{i\hat{q}_{\rm A}}{4E} \left(\frac{1}{x_1} + \frac{1}{x_2} + \frac{1}{x_3} + \frac{1}{x_4} \pm \sqrt{\Delta} \right) \right]^{1/2} \tag{D17}$$

$$\Delta = \frac{1}{x_1^2} + \frac{1}{x_2^2} + \frac{1}{x_3^2} + \frac{1}{x_4^2} + \frac{(x_3 + x_4)^2 + (x_1 + x_4)^2}{x_1 x_2 x_3 x_4}$$
(D18)

$$C_{34}^{\pm} = \frac{x_2}{x_3 + x_4} \sqrt{\frac{x_1 x_3}{2N_{\pm}E}} \left[\frac{1}{x_3} - \frac{1}{x_1} + \frac{1}{x_4} + \frac{x_1}{x_3 x_2} \pm \sqrt{\Delta} \right]$$
(D19a)

$$C_{12}^{\pm} = -\frac{x_4}{x_1 + x_2} \sqrt{\frac{x_1 x_3}{2N_{\pm}E}} \left[\frac{1}{x_1} - \frac{1}{x_3} + \frac{1}{x_2} + \frac{x_3}{x_1 x_4} \pm \sqrt{\Delta} \right]$$
(D19b)

$$N_{\pm} \equiv -x_1 x_2 x_3 x_4 (x_1 + x_3) \Delta \pm (x_1 x_4 + x_2 x_3) (x_1 x_2 + x_3 x_4) \sqrt{\Delta}$$
(D20)

3. Sequential Diagrams

Here we collect the result for the sequential diagrams [7]. A brief summary of the interpretation of each piece below can be found in section III of ref. [7]. Symbols such as Ω_{\pm} or a_y , which are written in the exact same notation as symbols defined above, are given by their definitions above.

$$\begin{bmatrix} \Delta \frac{d\Gamma}{dx \, dy} \end{bmatrix}_{\text{sequential}} = \mathcal{A}_{\text{seq}}(x, y) + \mathcal{A}_{\text{seq}}(1 - x - y, y) + \mathcal{A}_{\text{seq}}(x, 1 - x - y) + \mathcal{A}_{\text{seq}}(y, 1 - x - y) + \mathcal{A}_{\text{seq}}(1 - x - y, x)$$
(D21)

$$\mathcal{A}_{\text{seq}}(x,y) = \mathcal{A}_{\text{seq}}^{\text{pole}}(x,y) + \int_0^\infty d(\Delta t) \left[2 \operatorname{Re} \left(B_{\text{seq}}(x,y,\Delta t) \right) + F_{\text{seq}}(x,y,\Delta t) \right]$$
(D22)

$$B_{\text{seq}}(x, y, \Delta t) = C_{\text{seq}}(\{\hat{x}_i\}, \bar{\alpha}, \bar{\beta}, \bar{\gamma}, \Delta t)$$

= $C_{\text{seq}}(-1, y, 1 - x - y, x, \bar{\alpha}, \bar{\beta}, \bar{\gamma}, \Delta t)$ (D23)

$$C_{\rm seq} = D_{\rm seq} - \lim_{\hat{q} \to 0} D_{\rm seq} \tag{D24}$$

$$D_{\text{seq}}(x_1, x_2, x_3, x_4, \bar{\alpha}, \bar{\beta}, \bar{\gamma}, \Delta t) = \frac{C_{\text{A}}^2 \alpha_{\text{s}}^2 M_{\text{i}} M_{\text{f}}^{\text{seq}}}{32\pi^4 E^2} (-x_1 x_2 x_3 x_4) \Omega_+ \Omega_- \csc(\Omega_+ \Delta t) \csc(\Omega_- \Delta t) \\ \times \left\{ (\bar{\beta} Y_{\text{y}}^{\text{seq}} Y_{\bar{\mathbf{x}}}^{\text{seq}} + \bar{\alpha} \overline{Y}_{y\bar{\mathbf{x}}}^{\text{seq}} Y_{y\bar{\mathbf{x}}}^{\text{seq}}) I_0^{\text{seq}} + (\bar{\alpha} + \bar{\beta} + 2\bar{\gamma}) Z_{y\bar{\mathbf{x}}}^{\text{seq}} I_1^{\text{seq}} \\ + \left[(\bar{\alpha} + \bar{\gamma}) Y_{\text{y}}^{\text{seq}} Y_{\bar{\mathbf{x}}}^{\text{seq}} + (\bar{\beta} + \bar{\gamma}) \overline{Y}_{y\bar{\mathbf{x}}}^{\text{seq}} Y_{y\bar{\mathbf{x}}}^{\text{seq}} \right] I_2^{\text{seq}} \\ - (\bar{\alpha} + \bar{\beta} + \bar{\gamma}) (\overline{Y}_{y\bar{\mathbf{x}}}^{\text{seq}} Y_{\bar{\mathbf{x}}}^{\text{seq}} I_3^{\text{seq}} + Y_{y}^{\text{seq}} Y_{y\bar{\mathbf{x}}}^{\text{seq}} I_4^{\text{seq}}) \right\}$$
(D25)

$$F_{\rm seq}(x, y, \Delta t) = \frac{\alpha_{\rm s}^2 P(x) P(\frac{y}{1-x})}{4\pi^2 (1-x)} \Big[\operatorname{Re}(i\Omega_{\rm i}) \operatorname{Re}\left(\Delta t \,(\Omega_{\rm f}^{\rm seq})^2 \operatorname{csc}^2(\Omega_{\rm f}^{\rm seq} \,\Delta t)\right) \\ + \operatorname{Re}(i\Omega_{\rm f}^{\rm seq}) \operatorname{Re}\left(\Delta t \,\Omega_{\rm i}^2 \operatorname{csc}^2(\Omega_{\rm i} \,\Delta t)\right) \Big]$$
(D26)

$$\mathcal{A}_{\text{seq}}^{\text{pole}}(x,y) = \frac{\alpha_{\text{s}}^2 P(x) P(\mathfrak{y})}{2\pi^2 (1-x)} \left(-\frac{1}{2} \operatorname{Re}(i\Omega_{E,x} + i\Omega_{(1-x)E,\mathfrak{y}}) + \frac{\pi}{4} \operatorname{Re}(\Omega_{E,x} + \Omega_{(1-x)E,\mathfrak{y}}) \right) \quad (D27)$$

$$I_0^{\text{seq}} = \frac{4\pi^2}{[X_y^{\text{seq}} X_{\bar{x}}^{\text{seq}} - (X_{y\bar{x}}^{\text{seq}})^2]}$$
(D28a)

$$I_{1}^{\text{seq}} = -\frac{2\pi^{2}}{X_{y\bar{x}}^{\text{seq}}} \ln\left(1 - \frac{(X_{y\bar{x}}^{\text{seq}})^{2}}{X_{y}^{\text{seq}}X_{\bar{x}}^{\text{seq}}}\right)$$
(D28b)

$$I_{2}^{\text{seq}} = \frac{2\pi^{2}}{(X_{y\bar{x}}^{\text{seq}})^{2}} \ln\left(1 - \frac{(X_{y\bar{x}}^{\text{seq}})^{2}}{X_{y}^{\text{seq}}X_{\bar{x}}^{\text{seq}}}\right) + \frac{4\pi^{2}}{[X_{y}^{\text{seq}}X_{\bar{x}}^{\text{seq}} - (X_{y\bar{x}}^{\text{seq}})^{2}]}$$
(D28c)
$$4\pi^{2} X^{\text{seq}}$$

$$I_{3}^{\text{seq}} = \frac{4\pi A_{y\bar{x}}}{X_{\bar{x}}^{\text{seq}} [X_{y}^{\text{seq}} X_{\bar{x}}^{\text{seq}} - (X_{y\bar{x}}^{\text{seq}})^{2}]}$$
(D28d)
$$4\pi^{2} X_{\bar{x}}^{\text{seq}} [X_{y}^{\text{seq}} X_{\bar{x}}^{\text{seq}} - (X_{y\bar{x}}^{\text{seq}})^{2}]$$

$$I_4^{\text{seq}} = \frac{4\pi^2 X_{y\bar{x}}}{X_y^{\text{seq}} [X_y^{\text{seq}} X_{\bar{x}}^{\text{seq}} - (X_{y\bar{x}}^{\text{seq}})^2]}$$
(D28e)

$$\begin{pmatrix} X_{\rm y}^{\rm seq} & Y_{\rm y}^{\rm seq} \\ Y_{\rm y}^{\rm seq} & Z_{\rm y}^{\rm seq} \end{pmatrix} \equiv \begin{pmatrix} |M_{\rm i}|\Omega_{\rm i} \ 0 \\ 0 \ 0 \end{pmatrix} - ia_{\rm y}^{-1\top} \underline{\Omega} \cot(\underline{\Omega} \,\Delta t) \, a_{\rm y}^{-1} = \begin{pmatrix} X_{\rm y} & Y_{\rm y} \\ Y_{\rm y} & Z_{\rm y} \end{pmatrix}, \tag{D29a}$$

$$\begin{pmatrix} X_{\bar{\mathbf{x}}}^{\text{seq}} & Y_{\bar{\mathbf{x}}}^{\text{seq}} \\ Y_{\bar{\mathbf{x}}}^{\text{seq}} & Z_{\bar{\mathbf{x}}}^{\text{seq}} \end{pmatrix} \equiv \begin{pmatrix} |M_{\mathbf{f}}^{\text{seq}}|\Omega_{\mathbf{f}}^{\text{seq}} & 0 \\ 0 & 0 \end{pmatrix} - i(a_{\bar{\mathbf{x}}}^{\text{seq}})^{-1\top} \underline{\Omega} \cot(\underline{\Omega} \,\Delta t) \, (a_{\bar{\mathbf{x}}}^{\text{seq}})^{-1}, \tag{D29b}$$

$$\begin{pmatrix} X_{y\bar{x}}^{\text{seq}} & Y_{yx}^{\text{seq}} \\ \overline{Y}_{y\bar{x}}^{\text{seq}} & Z_{y\bar{x}}^{\text{seq}} \end{pmatrix} \equiv -ia_{y}^{-1\top} \underline{\Omega} \csc(\underline{\Omega} \,\Delta t) \, (a_{\bar{x}}^{\text{seq}})^{-1}$$
(D29c)

$$M_{\rm f}^{\rm seq} = x_2 x_3 (x_2 + x_3) E \tag{D30}$$

$$\Omega_{\rm f}^{\rm seq} = \sqrt{-\frac{i\hat{q}_{\rm A}}{2E} \left(\frac{1}{x_2} + \frac{1}{x_3} - \frac{1}{x_2 + x_3}\right)} \tag{D31}$$

$$a_{\bar{\mathbf{x}}}^{\mathrm{seq}} \equiv \begin{pmatrix} 0 & 1\\ 1 & 0 \end{pmatrix} a_{\mathbf{y}} \tag{D32}$$

$$P(x) = P_{g \to gg}(x) = C_{\rm A} \, \frac{[1 + x^4 + (1 - x)^4]}{x(1 - x)} \tag{D33}$$

$$\begin{pmatrix} \bar{\alpha} \\ \bar{\beta} \\ \bar{\gamma} \end{pmatrix}_{x\bar{y}\bar{x}y} = \begin{pmatrix} -\\ +\\ + \end{pmatrix} \frac{4}{xy(1-x)^6(1-x-y)} \\ + \begin{pmatrix} +\\ -\\ + \end{pmatrix} \left[\frac{1}{x^3y^3(1-x)^2(1-x-y)^3} + \frac{1-x-y}{x^3y^3(1-x)^2} \\ + \frac{x}{y^3(1-x)^2(1-x-y)^3} + \frac{y}{x^3(1-x)^2(1-x-y)^3} \right] \\ + \begin{pmatrix} +\\ +\\ - \end{pmatrix} \left[\frac{(1-x)^2}{x^3y^3(1-x-y)^3} + \frac{(1-x-y)}{x^3y^3(1-x)^6} + \frac{x(1-x-y)}{y^3(1-x)^6} \\ + \frac{y}{x^3(1-x)^6(1-x-y)^3} + \frac{xy}{(1-x)^6(1-x-y)^3} \right]$$
(D34)

Appendix E: Approximate analytic formula fitted to result

Similar to what was done in Appendix A of ref. [7], the following approximation reproduces the results of fig. 5 with a maximum absolute error¹⁶ of 0.017 for all $y > 10^{-4}$ (assuming one permutes the final state gluons to choose y < x < z, just as in fig. 5):

¹⁶ We quote absolute error rather than relative error because the result is zero along the red curve in fig. 5. Any numerical approximation will have infinite relative error exactly on this curve, which is irrelevant to the question of how useful the approximation is.

m	0	1	2	3	4
0	-5.00370	41.0019	-200.721	355.883	-204.864
1	6.37665	-82.3722	414.714	-739.307	424.729
2	-2.34616	49.6745	-253.978	453.977	-260.422
3	0.0251252	-7.35668	38.8566	-69.7090	40.0310

TABLE I: The coefficients a_{mn} in eq. (E1).

r	n	0	1	2	3	4
	0	5.48414	-41.2208	201.848	-357.473	206.179
	1	-3.83142	62.2511	-316.542	565.450	-325.181
	2	0.238156	-19.3169	101.583	-182.650	105.175
	3	0.401059	-3.48365	16.8782	-29.6769	16.7608

TABLE II: The coefficients b_{mn} in eq. (E1).

$$\pi^{2} x y^{\frac{3}{2}} \Delta \frac{d\Gamma}{dxdy} = \sum_{m=0}^{3} \sum_{n=0}^{4} \left(a_{mn} + b_{mn} \left(\frac{y}{x} \right)^{\frac{1}{3}} \right) s^{m} t^{n},$$
(E1)

where the parameters

$$s \equiv \frac{2(x-y)}{t}, \qquad t \equiv 2x+y$$
 (E2)

each vary independently from 0 to 1. The numerical coefficients a_{mn} and b_{mn} are given in tables I and II. We have made no effort to make the approximation work well for $y < 10^{-4}$.

- L. D. Landau and I. Pomeranchuk, "Limits of applicability of the theory of bremsstrahlung electrons and pair production at high-energies," Dokl. Akad. Nauk Ser. Fiz. **92** (1953) 535; "Electron cascade process at very high energies," *ibid.* 735. These two papers are also available in English in L. Landau, *The Collected Papers of L.D. Landau* (Pergamon Press, New York, 1965).
- [2] A. B. Migdal, "Bremsstrahlung and pair production in condensed media at high-energies," Phys. Rev. 103, 1811 (1956);
- [3] J. P. Blaizot and Y. Mehtar-Tani, "Renormalization of the jet-quenching parameter," Nucl. Phys. A 929, 202 (2014) [arXiv:1403.2323 [hep-ph]].
- [4] E. Iancu, "The non-linear evolution of jet quenching," JHEP 1410, 95 (2014) [arXiv:1403.1996 [hep-ph]].
- [5] B. Wu, "Radiative energy loss and radiative p_⊥-broadening of high-energy partons in QCD matter," JHEP 1412, 081 (2014) [arXiv:1408.5459 [hep-ph]].
- [6] P. Arnold and S. Iqbal, "The LPM effect in sequential bremsstrahlung," JHEP 04, 070 (2015)
 [erratum JHEP 09, 072 (2016)] [arXiv:1501.04964 [hep-ph]].

- [7] P. Arnold, H. C. Chang and S. Iqbal, "The LPM effect in sequential bremsstrahlung 2: factorization," JHEP 09, 078 (2016) [arXiv:1605.07624 [hep-ph]].
- [8] P. Arnold, H. C. Chang and S. Iqbal, "The LPM effect in sequential bremsstrahlung: dimensional regularization," to appear in JHEP, arXiv:1606.08853 [hep-ph].
- [9] T. Liou, A. H. Mueller and B. Wu, "Radiative p_{\perp} -broadening of high-energy quarks and gluons in QCD matter," Nucl. Phys. A **916**, 102 (2013) [arXiv:1304.7677 [hep-ph]].
- [10] J. P. Blaizot, F. Dominguez, E. Iancu and Y. Mehtar-Tani, "Probabilistic picture for mediuminduced jet evolution," JHEP 1406, 075 (2014) [arXiv:1311.5823 [hep-ph]].
- [11] E. Iancu and D. N. Triantafyllopoulos, "Running coupling effects in the evolution of jet quenching," Phys. Rev. D 90, 074002 (2014) [arXiv:1405.3525 [hep-ph]].