Hierarchical black hole triples in young star clusters: impact of Kozai-Lidov resonance on mergers

Thomas O. Kimpson^{1*}, Mario Spera², Michela Mapelli^{2,3}, Brunetto M. Ziosi²

¹Durham University, Department of Physics, South Road, Durham, DH1 3LE, UK

² INAF, Osservatorio Astronomico di Padova, Vicolo dell'Osservatorio 5, I-35122, Padova, Italy

³INFN, Milano Bicocca, Piazza della Scienza 3, I-20126, Milano, Italy

30 August 2018

ABSTRACT

Mergers of compact object binaries are one of the most powerful sources of gravitational waves (GWs) in the frequency range of second-generation ground-based gravitational wave detectors (Advanced LIGO and Virgo). Dynamical simulations of young dense star clusters (SCs) indicate that ~ 27 per cent of all double compact object binaries are members of hierarchical triple systems (HTs). In this paper, we consider 570 HTs composed of three compact objects (black holes or neutron stars) that formed dynamically in N-body simulations of young dense SCs. We simulate them for a Hubble time with a new code based on the Mikkola's algorithmic regularization scheme, including the 2.5 post-Newtonian term. We find that ~ 88 per cent of the simulated systems develop Kozai-Lidov (KL) oscillations. KL resonance triggers the merger of the inner binary in three systems (corresponding to 0.5 per cent of the simulated HTs), by increasing the eccentricity of the inner binary. Accounting for KL oscillations leads to an increase of the total expected merger rate by ≈ 50 per cent. All binaries that merge because of KL oscillations were formed by dynamical exchanges (i.e. none is a primordial binary) and have chirp mass > 20 M_{\odot} . This result might be crucial to interpret the formation channel of the first recently detected GW events.

Key words: black hole physics – gravitational waves – methods: numerical – stars: black holes – stars: kinematics and dynamics – galaxies: star clusters

1 INTRODUCTION

A large fraction of stars (~ 10 per cent, Raghavan et al. 2010; Riddle et al. 2015) are found to be a part of hierarchical triple systems (HTs) whereby the inner binary is orbited by a tertiary body with a much larger semimajor axis. HTs exhibit interesting dynamical effects; if the tertiary body is inclined with respect to the inner binary it can induce oscillations in the orbital parameters of the inner binary, the so-called eccentric Kozai-Lidov (KL) resonance (Kozai 1962; Lidov 1962). Notably, the tertiary body causes the eccentricity of the inner binary to oscillate between two extremes, with a maximum value given by $e_{\rm max} \approx \sqrt{1-5/3 \cos^2 i}$, where *i* is the inclination of the tertiary orbit with respect to the inner binary (in the limit of a test particle secondary when the three-body Hamiltonian is expanded to quadrupole order). These oscillations occur over the timescale (Holman et al. 1997; Kiseleva et al. 1998; Antognini et al. 2014)

$$T_{\rm K} = \frac{2P_t^2}{3\pi P_b} (1 - e_t^2)^{3/2} \, \frac{m_b + m_t}{m_t},\tag{1}$$

where P is the period, e the eccentricity, m the mass and the subscripts b and t denote the inner binary pair and tertiary, respectively.

If the inner binary system is composed of two compact objects, KL cycles can drive the inner binary to merge via gravitational wave (GW) emission. The timescale for such a merger can be approximated as (Peters 1964)

$$t_{\rm GW} \approx 2 \,\, \text{Gyr} \left(\frac{a_b}{0.01 AU}\right)^4 (1 - e_b^2)^{7/2} \left(\frac{1 \,M_\odot}{m_1}\right) \\ \left(\frac{1 \,M_\odot}{m_2}\right) \left(\frac{2 \,M_\odot}{m_1 + m_2}\right) \tag{2}$$

where a_b is the semi-major axis of the inner binary, e_b the eccentricity of the binary, and m_1 and m_2 the respective masses of the two members of the binary pair. It is therefore clear that should resonance effects lead to the eccentricity of the inner binary to approach unity, the binary may merge in a very short time.

^{*} E-mail: tomkimpson@gmail.com

2 Kimpson et al.

KL cycles can trigger mergers of compact-object binaries (e.g. Miller & Hamilton 2002;Naoz et al. 2012; 2013;Antonini & Perets Antonini et al. 2014;Antognini et al. 2014;Antognini 2015: Antognini & Thompson 2016;Antonini et al. 2016),stars enhance the formation of blue straggler (Naoz & Fabrycky 2014; Antonini et al. 2016), affect the orbits of planets (e.g. Martin et al. 2016), and drive the formation of low-mass X-ray binaries (Naoz et al. 2016). Moreover, KL cycles can enhance double white-dwarf mergers enough to explain the type Ia SN rate (Thompson 2011). These effects are particularly important in globular clusters (Antonini et al. 2016; Naoz et al. 2016), where the high central stellar density favours the formation of stellar triples.

Quantifying the impact of KL resonance on the merger rate of compact objects is of extreme importance in light of the recent first direct detection of GWs by the Advanced LIGO detectors (Abbott et al. 2016a; Abbott et al. 2016d,b,c; The LIGO Scientific Collaboration et al. 2016). Two GW events have been observed by Advanced LIGO so far, GW150914 (Abbott et al. 2016a) and GW151226 (Abbott et al. 2016c). Both events are associated with the merger of double black hole (BH) systems. A third GW signal, LVT151012, might be associated with the merger of another double BH system, but has low significance.

In this paper, we focus on young dense star clusters (SCs) and open clusters, and we investigate the impact of KL resonances on the merger of BH binaries. We re-simulate HTs that have been found to form self consistently in *N*-body simulations (Ziosi et al. 2014), accounting for the effects of KL oscillations so as to discern the effect of KL resonance on the merger rate of BH-BH systems. The paper is organized as follows: in Section 2 we outline the methods and simulations; in Section 3 we describe and discuss our results. The conclusions are presented in Section 4.

2 NUMERICAL METHODS AND SETUP

The initial conditions were drawn from a set of 600 direct N-body realisations of young SCs, already discussed in Mapelli & Zampieri (2014) and in Ziosi et al. (2014). We extracted 570 HTs composed of three BHs or two BHs and a neutron star (NS) from these simulations and then resimulated them with a regularized algorithm including the 2.5 post-Newtonian (PN) term, but not the 1PN term. In the following, we discuss the details of the initial conditions, of the regularized code, and of the simulations.

2.1 The initial conditions

The 600 direct N-body simulations we start from were run using the STARLAB¹ public software environment (Portegies Zwart et al. 2001). KIRA, the direct N-body integrator included in STARLAB, implements a Hermite 4th order integration algorithm (Makino & Aarseth 1992) and a neighbours-perturbers scheme to integrate tight binaries and multiple systems. This means that each binary (or multiple system) is treated in a different way according to the strength of the interactions with other stars. If the binary is unperturbed (i.e. it has no strong perturbers according to the criterion discussed in Portegies Zwart et al. 2001), it is integrated analytically as two-body motion: it is seen by the other stars in the system as a point mass. If the binary has close perturbers, it is resolved into its components and integrated through direct summation. No regularization schemes are applied.

We included stellar and binary evolution, using the modified version of STARLAB described in Mapelli & Bressan (2013) and Mapelli (2016). Stars evolve in radius, temperature and luminosity at different metallicities according to the polynomial fitting formulae by Hurley et al. (2000). A treatment of stellar winds is included for both main sequence and post-main sequence stars (Portegies Zwart & Verbunt 1996; Vink et al. 2001; Vink & de Koter 2005; Belczynski et al. 2010; see Mapelli et al. 2013 for a complete description).

The formation of stellar remnants is implemented as described in Mapelli et al. (2013). In particular, BH masses at various metallicities follow the distribution described in fig. 1 of Mapelli et al. (2013) (see also Fryer 1999; Fryer & Kalogera 2001; Fryer et al. 2012; Mapelli et al. 2009, 2010; Spera et al. 2015, 2016). If the final mass $m_{\rm fin}$ of the progenitor star (i.e. the mass bound to a star immediately before the collapse) is > 40 M_☉, we assume that the supernova (SN) fails and that the star collapses quietly to a BH. The mass of a BH born from direct collapse is similar to the final mass of the progenitor star. Thus, BHs with mass up to ~ 80 M_☉ (~ 40 M_☉) can form if the metallicity of the progenitor is $Z \sim 0.01 Z_{\odot} (Z \sim 0.1 Z_{\odot})$.

NSs are assumed to receive a natal kick drawn from the distribution of Hartman (1997). BHs that form from quiet collapse are assumed to receive no natal kick (Fryer et al. 2012). For BHs that form from a SN explosion, the natal kicks were drawn from the same distribution as NSs but scaled as $m_{\rm NS}/m_{\rm BH}$ (where $m_{\rm NS} = 1.3 \, {\rm M_{\odot}}$ is the typical mass of a NS, while $m_{\rm BH}$ is the mass of the considered BH), to preserve linear momentum.

The 600 runs we employ to derive the initial conditions include N = 5500 particles each, corresponding to an average total mass $M \sim 3.5 \times 10^3 M_{\odot}$. The SCs are modelled as King models (King 1966) with virial radius $r_{\rm v} = 1$ pc, core radius $r_{\rm c} \sim 0.4$ pc, half-mass radius $r_{\rm hm} \sim 0.8$ pc, and central dimensionless potential $W_0 = 5$. These values are typical of intermediate-mass SCs in the Milky Way, such as the Orion Nebula Cluster (Portegies Zwart et al. 2010). We generate star masses according to a Kroupa initial mass function (IMF, Kroupa 2001) with minimum mass $m_{\rm low} = 0.1$ M_{\odot} and maximum mass $m_{up} = 150 M_{\odot}$. We include a fraction $f_{\rm PB} = 0.18$ of stars in primordial binaries. This is a lower limit to the binary fraction observed in young SCs (e.g. Li et al. 2013), but higher primordial binary fractions are prohibitive for the integration time. Additional binaries form by dynamical encounters. We consider three different metallicities: $Z = 1, 0.1, \text{ and } 0.01 \text{ Z}_{\odot}$, respectively (here we assume $Z_{\odot} = 0.02$). We simulate 200 different realizations for each of these metallicities, to increase the statistics and filter out statistical fluctuations. Each SC has been simulated in isolation for t = 100 Myr.

Ziosi et al. (2014) analysed the formation of BH-BH

 $^{^1}$ http://www.sns.ias.edu/ \sim starlab/

binaries in these 600 simulations. They found that the vast majority (~ 97 per cent) of BH-BH binaries come from dynamical exchanges. Thus, SC dynamics is extremely important for the formation of BH-BH binaries (see also Downing et al. 2010, 2011; O'Leary et al. 2006; Sadowski et al. 2008; Clausen et al. 2013; Morscher et al. 2015;2015:Rodriguez et al. O'Leary et al. 2016: Chatterjee et al. 2016; Giersz et al. 2015; Mapelli 2016; Hurley et al. 2016 for similar conclusions). However, most BH-BH binaries are too loose to emit detectable gravitational waves: only 7 out of 2096 BH-BH binaries are expected to merge within a Hubble time in the sample of Ziosi et al. (2014). This implies an expected merger rate of a few $\times 10^{-3}$ Gpc⁻³ yr⁻¹. The minimum merger rate consistent with the two detected events, GW150914 and GW151226, is $\sim 9 \times 10^{-3} \ {\rm Gpc}^{-3} \ {\rm yr}^{-1}$ (Abbott et al. 2016a; Abbott et al. 2016c).

570 HTs composed of three BHs or two BHs and a NS form in the simulations analysed by Ziosi et al. (2014), approximately one per simulated SC. Triples hosting NSs are a minority: the inner binary is a BH-NS binary only in 5 cases, while the NS is the tertiary body in 3 additional systems. In contrast, systems composed of three BHs are a striking majority (~ 99 per cent of all simulated compact-object HTs). Since 2096 BH-BH binaries form in all simulations by Ziosi et al. (2014), this means that ~ 27 per cent of all BH-BH binaries went through the formation of a HT with a third BH (or NS) at least once during the simulations. This indicates that the formation of triple BH systems is a common feature in SCs.

The dynamical integrator included in STARLAB is not sufficiently accurate to evolve HTs accounting for KL oscillations, because no regularization scheme is implemented in KIRA. This issue is particularly severe for high eccentricity binaries, such as those where KL oscillations are effective. Moreover, PN terms might be very important in the final evolution of some KL systems. Thus, we selected all triple BH systems from our STARLAB simulations, and we re-simulated them with a new regularized N-body code including the 2.5PN term.

2.2 The regularization code and post-Newtonian terms

All HTs are evolved by means of a fully regularized Nbody code that implements the Mikkola's algorithmic regularization (MAR, Mikkola & Tanikawa 1999b,a). This code is particularly suitable for studying the dynamical evolution of few-body systems in which strong gravitational encounters are very frequent and the mass ratio between the interacting objects is large. The MAR scheme removes the singularity of the two-body gravitational potential for $r \rightarrow 0$, by means of a transformation of the time coordinate (see Mikkola & Tanikawa 1999b for the details). Our implementation uses a leapfrog scheme in combination with the Bulirsh-Stoer extrapolation algorithm (Stoer & Bulirsch 1980) to increase the accuracy of the numerical results.

We also included the dissipative relativistic correction to the Newtonian forces that accounts for the quadrupole gravitational radiation. This correction, indicated as 2.5PN, comes from the post-Newtonian approximation theory and is of order $1/c^5$, where c is the speed of light (e.g. Kupi et al. 2006). Since the 2.5PN term depends on the velocity of the particles, we modified the leapfrog scheme into a generalized midpoint method to maintain the correct symmetry of the integration scheme in the case of velocity dependent perturbations (Mikkola & Merritt 2006, 2008). In this way, we can successfully embed the integrator inside the Bulirsh-Stoer scheme to increase the accuracy of the integration. Other post-Newtonian terms are not included in the current version of the code.

The code integrates the equations of motion employing relative coordinates by means of the so called chain structure. This change of coordinates reduces round-off errors significantly (Aarseth 2003).

At present, this code is a sub-module of the direct *N*-body code HiGPUs-R which is still under development (Spera, in preparation; see Capuzzo-Dolcetta et al. 2013 for the current non-regularized version of HiGPUs). Still, it can be used as a stand-alone tool to study the dynamical evolution of few-body systems with very high precision.

2.3 Simulations and caveats

We take each of the 570 HTs at the time it first appears in the *N*-body simulation. Then, we simulate it in isolation with the regularized code for a Hubble time ($t_{\rm H} = 14$ Gyr). To identify genuine KL oscillations in our simulations, we search for periodic peaks over a timescale of the same order as the theoretical Kozai timescale (equation 1). If such peaks are found, KL oscillations are considered important.

Before analyzing the results of our simulations, we briefly discuss their main issues. Simulating the HTs in isolation, we neglect possible perturbers. Perturbers are expected to be important for binaries and multiple systems in dense SCs. A simple estimate of the three-body encounter rate (based on the geometrical cross-section of a binary corrected by gravitational focusing, e.g. Colpi et al. 2003) gives

$$R_{\rm en} = \frac{2 \pi G \, m_{\rm b} \, a_{\rm b} \, n_*}{\sigma_*} \sim$$
$$0.1 \, \mathrm{Myr}^{-1} \left(\frac{m_{\rm b}}{50 \, \mathrm{M}_{\odot}}\right) \left(\frac{a_{\rm b}}{100 \, \mathrm{AU}}\right) \left(\frac{n_*}{10^3 \mathrm{pc}^{-3}}\right) \left(\frac{5 \mathrm{km \, s}^{-1}}{\sigma_*}\right), \quad (3)$$

where $m_{\rm b}$ and $a_{\rm b}$ are the binary mass and semi-major axis; n_* and σ_* are the number density and velocity dispersion of stars close to the binary, respectively. If the SC survives tidal disruption for ~ 100 Myr, a binary in its core will thus undergo ~ 10 encounters. This value depends on the SC lifetime, on the local density and on the velocity dispersion in the neighborhoud of a binary system.

Close encounters can either break the HT (whose stability is extremely precarious, see e.g. Aarseth & Mardling 2001) or re-orient it. It is even possible that re-orientation favours the merger of the inner binary. Moreover, weak encounters with distant perturbers have less dramatic effects but are far more frequent, and can also contribute to harden or soften binaries (Heggie 1975).

These caveats must be considered when interpreting the results of our work. A further study is needed, to investigate the impact of strong and weak perturbations. On the other hand, the HTs where the inner binary merges triggered by KL oscillations (see Section 3) are not affected by strong perturbers during the entire N-body simulation performed with STARLAB.

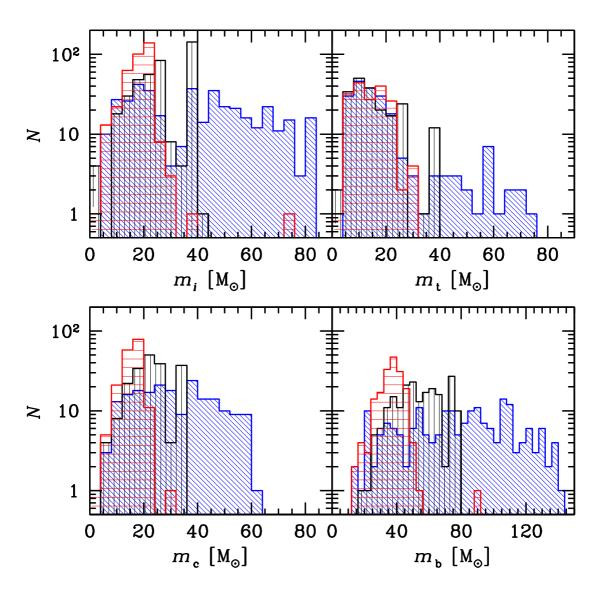


Figure 1. In the top row, the left-hand panel shows the distribution of the masses of the members of the inner binary $(m_i, \text{ with } i = 1, 2)$, while the right-hand panel shows the distribution of the masses of the tertiary (m_t) . In the bottom row, the left-hand panel and the right hand panel show the chirp mass $m_c = (m_1 m_2)^{3/5} (m_1 + m_2)^{-1/5}$ and the total mass $m_b = m_1 + m_2$ of the inner binary, respectively. In all panels, diagonally hatched blue histogram: $Z = 0.01 \text{ Z}_{\odot}$; vertically hatched black histogram: $Z = 0.1 \text{ Z}_{\odot}$; horizontally hatched red histogram: $Z = Z_{\odot}$.

Another important *caveat* is represented by relativistic effects. In our simulations, we include the 2.5PN term, but we neglect other post-Newtonian terms. However, general relativistic precession (described by 1PN) can stop eccentricity oscillations by destroying the Kozai resonance (e.g. Holman et al. 1997; Hollywood & Melia 1997; Blaes et al. 2002; Antonini & Perets 2012). KL oscillations are not suppressed by relativistic precession only if (Blaes et al. 2002)

$$\frac{a_{\rm t}}{u_{\rm b}} < 910 \left(\frac{a_{\rm b}}{1000 \,{\rm AU}}\right)^{1/3} \left(\frac{m_{\rm b}}{50 \,{\rm M}_{\odot}}\right)^{-1/3} \\ \times \left(\frac{2 \,m_{\rm t}}{m_{\rm b}}\right)^{1/3} \left(\frac{1-e_{\rm b}^2}{1-e_{\rm t}^2}\right)^{1/2}, \tag{4}$$

where $a_{\rm b}$ ($a_{\rm t}$) is the semi-major axis of the inner (outer) binary, $e_{\rm b}$ ($e_{\rm t}$) is the eccentricity of the inner (outer) binary,

(

 $m_{\rm b}$ is the total mass of the inner binary and $m_{\rm t}$ is the mass of the tertiary body. In the following analysis, we will use this simple analytic formalism to predict whether relativistic precession can influence the merger of simulated systems.

3 RESULTS

3.1 Orbital properties of simulated HTs

Figure 1 shows the relevant masses of the simulated systems, divided by metallicity. The masses depend on the metallicity by construction, according to the adopted recipes of stellar evolution and stellar winds (Mapelli et al. 2013). On average, the tertiary is slightly less massive than both members of the binary. In fact, if the tertiary was more

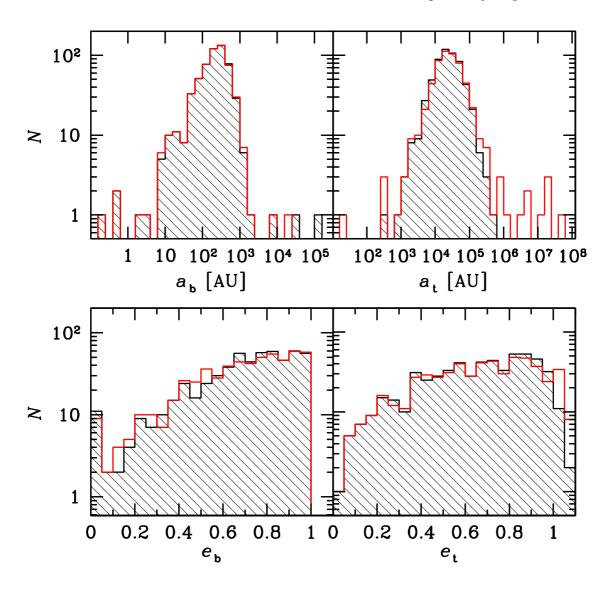


Figure 2. In the top row, the left-hand and the right-hand panel show the distribution of the semi-major axis of the inner binary $(a_{\rm b})$ and of the outer binary $(a_{\rm t})$, respectively. In the bottom row, the left-hand and the right-hand panel show the distribution of the eccentricity of the inner binary $(e_{\rm b})$ and of the outer binary $(e_{\rm t})$, respectively. In all panels, the black diagonally hatched histogram refers to the initial conditions, while the red open histogram indicates the end of the simulations.

massive than any member of the binary, a dynamical exchange would occur very fast, because the probability of an exchange strongly depends on the mass ratio of the involved bodies (Mapelli & Zampieri 2014 and references therein). A dynamical exchange leads to the ejection of one of the former members of the binary and prevents the formation of a HT.

The chirp mass of the inner binary, defined as $m_c = (m_1 m_2)^{3/5} (m_1 + m_2)^{-1/5}$, where m_1 and m_2 are the masses of the two components of the binary, is particularly important for GWs, since it determines how fast the binary sweeps, or chirps, through a frequency band (the amplitude and the frequency of GWs scale as $m_c^{5/3}$ and $m_c^{-5/8}$, respectively). The range of chirp masses is $\sim 5 - 25 M_{\odot}$, $\sim 5 - 36 M_{\odot}$, and $\sim 5 - 65 M_{\odot}$ at Z = 1, 0.1 and 0.01 Z_{\odot}, respectively. Correspondingly, the range of total masses of the binary $m_b = m_1 + m_2$ is $\sim 10 - 55 M_{\odot}$, $\sim 10 - 80 M_{\odot}$, and ~ 10 - 150 M_{\odot} at Z = 1, 0.1 and 0.01 Z_{\odot}, respectively. This range of chirp and total masses is consistent with the events that were recently detected by Advanced LIGO (Abbott et al. 2016d).

Figure 2 shows the distribution of initial eccentricity and semi-major axis of the inner and outer binary at the start and the end of the simulations, across all systems. We found no global change of the distribution of semi-major axis, consistent with the fact that KL resonance does not affect the energy of the binary. Only exchanges and PN terms can change the semi-major axis, but they affect only a small minority of our runs. The Kolmogorov-Smirnov (KS) test indicates that the probability that the initial and final semimajor axes are drawn from the same distribution is ~ 1 and ~ 0.7 for the inner and outer binary, respectively. The majority of inner binaries have a semi-major axis $a_b \sim 10^2 - 10^3$

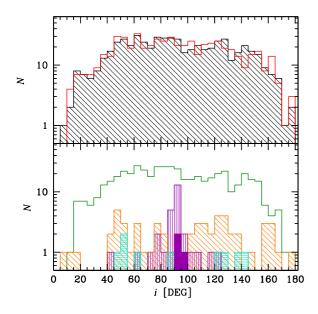


Figure 3. Distribution of the inclinations between the plane of the inner binary and that of the outer binary. Top panel: inclinations at the beginning (black diagonally hatched histogram) and at the end of the simulations (red open histogram) for all simulated systems. Bottom panel: initial inclinations of systems in class A (dark green open histogram), class B (turquoise horizontally hatched histogram), class C (orange diagonally hatched histogram), class A1 (violet vertically hatched histogram) and class A2 (violet filled histogram). Class A2 corresponds to the three merging systems. See Table 1 and Section 3.2 for details on the classification of HTs in these groups.

AU, while the semi-major axis of the outer binary is much higher ($\sim 10^4 - 10^5$ AU).

As to the eccentricity distribution, we find no apparent change of eccentricity distribution, consistent with the fact that KL oscillations do not change the average eccentricity in time. The KS test indicates that the probability that the initial and final eccentricities are drawn from the same distribution is ~ 0.4 and ~ 0.2 for the inner and outer binary, respectively. These probabilities are quite lower than for the semi-major axis, but we cannot reject the hypothesis that these distributions come from the same one.

Finally, Figure 3 shows the distribution of inclinations i between the orbital plane of the inner and outer binary. The distribution is nearly flat and does not change significantly during the integration (top panel of Fig. 3), consistently with the behaviour of KL resonance. The KS test indicates that the probability that the initial and final inclinations are drawn from the same distribution is ~ 1 . In Figures 2 and 3, we do not distinguish the three metallicities because, as already shown by Ziosi et al. (2014), the orbital properties do not depend on the metallicity significantly.

3.2 Statistics of KL systems

Table 1 summarizes our classification of the 570 simulated systems. We classify each system as either (i) a system that undergoes KL oscillations (hereafter, class A); (ii) a system that undergoes a dynamical exchange, i.e. the tertiary body becomes member of the inner binary and, usually, the for-

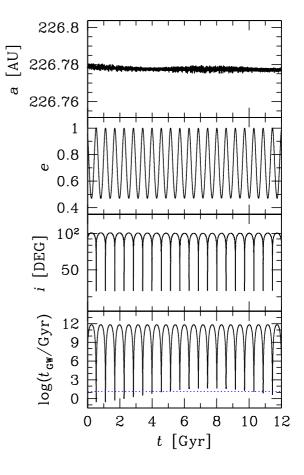


Figure 4. Properties of the inner binary of a HT showing regular KL cycles. From top to bottom: time dependence of semi-major axis $(a_{\rm b})$, eccentricity $(e_{\rm b})$, inclination with respect to the outer binary (i), and coalescence timescale $t_{\rm GW}$ (eq. 2). Blue dotted line in the bottom panel: Hubble time $t_{\rm H}$. This simulation was run with the 2.5PN term.

Table 1. Classification of the HTs.

Class	А	A1	A2	В	С
Frequency Percentage	502 88.0	$30 \\ 5.3$	$\frac{3}{0.5}$	10 1.8	5810.2

Class A: systems where KL oscillations are effective; class A1: sub-sample of class A where $t_{\rm GW} < t_{\rm H}$ for a fraction of the KL cycle; class A2: systems that merge during the simulations (sub-sample of class A1); class B: exchanges; class C: other systems (where Kozai is not important).

mer member of the inner binary is ejected from the system (class B); (iii) any other system (class C). These are all systems that do not undergo an exchange, and in which the oscillations do not match the Kozai timescale and/or their amplitude is < 1 per cent of the eccentricity.

Among the systems that undergo KL oscillations (class A) we then consider the sub-sample of systems for which $t_{\rm GW} < t_{\rm H}$ for at least a fraction of the KL cycle (where $t_{\rm GW}$ is defined in equation 2 and $t_{\rm H}$ is the Hubble time). These systems are labelled as class A1. A further sub-sample of class A1 is represented by systems that merge

during the simulations as an effect of KL oscillations and GW emission (these will be indicated as class A2).

From Table 1 it is apparent that a large fraction of HTs (~ 88 per cent) exhibit KL oscillations (class A), whilst ~ 2 per cent undergo an exchange (class B). In ~ 10 per cent of HTs KL resonance is not efficient (class C).

Furthermore, 30 inner binaries, i.e ~ 5 per cent of all simulated systems, have $t_{\rm GW} < t_{\rm H}$ during a fraction of their KL cycles, because the eccentricity becomes ~ 1 (class A1). However, in 27 out of 30 systems (among which, the system shown in Figure 4), the time spent in the configuration with $t_{\rm GW} < t_{\rm H}$ is not sufficiently long to produce effective orbital decay by GW emission (which, in our simulations, is modelled as 2.5PN term).

Only 3 inner binaries (0.5 per cent of the simulated systems) are observed to merge, as a consequence of KL oscillations (class A2). All three merging systems are triple BH systems; no NS-BH system merges. The orbital decay induced by GW emission is effective in the three merging systems. Figure 5 shows the time dependence of semi-major axis, eccentricity, inclination, and coalescence timescale ($t_{\rm GW}$) of the three merging systems. For all of them, we compare the evolution with the 2.5PN term to the evolution without 2.5PN term.

The three merging systems (class A2) all have inclination $i \sim 90$ DEG, as it is shown in the bottom panel of Figure 3. Similarly, most systems in class A1 have inclination $i \sim 90$ DEG. In contrast, exchanged (class B) and 'other' systems (class C) tend to have either smaller or larger inclinations. This is consistent with the expectation that KL oscillations are maximally efficient for inclinations close to ~ 90 DEG.

For the three merging systems we also checked the effect of relativistic precession by using equation 4. We found that the ratio a_t/a_b is smaller than the critical value for relativistic precession to stop KL oscillations for the entire simulation, with the exception of the very last epoch of the merger phase (when $e_b > 0.99$ and when 2.5PN corrections are very effective, and a_b drops in few seconds). Thus, we expect that relativistic precession cannot stop the merger of these three systems.

3.3 Properties of merging systems

Table 2 shows the properties of the three systems that merge in a Hubble time because of KL oscillations and GW emission (hereafter, we will call them 'K16 merging systems', for brevity). For comparison, we list also the properties of the events detected by Advanced LIGO (Abbott et al. 2016a; Abbott et al. 2016c), and those of the seven simulated BH-BH systems that were found to merge in a Hubble time by Ziosi et al. (2014) (hereafter, 'Z14 merging systems'). The seven Z14 merging systems come from the same set of simulations as the BH-BH systems we are considering in this paper, but their merger is not triggered by KL resonance.

In Table 2, we also show the quantity $\tilde{t}_{\rm GW}$ (effective coalescence time), defined as

$$\tilde{t}_{\rm GW} = t_{\rm bin} + t_{\rm GW},\tag{5}$$

where t_{bin} is the time elapsed from the formation of the binary till the end of the simulation, and t_{GW} the coalescence

MNRAS **000**, 000–000 (0000)

timescale defined in eq. 2, estimated at the end of the simulation. For the Z14 merging systems $t_{\rm GW} > t_{\rm bin}$ (because Ziosi et al. 2014 simulated the evolution of SCs for 100 Myr).

In the case of the three K16 merging systems, accounting for the 2.5PN term slows down the integration and makes the simulation stall: $t_{\rm bin}$ is the duration of the simulation till it stalls, and we evaluate $t_{\rm GW}$ at the stalling time. For the three K16 merging systems $t_{\rm GW} \lesssim 1$ yr, hence $\tilde{t}_{\rm GW} \sim t_{\rm bin}$.

Even if the statistics of merging systems is low, we can do several interesting considerations.

i) In both Ziosi et al. (2014) and this paper no BH-BH system is expected to merge within a Hubble time from solar-metallicity progenitors. All merging systems form from stars with metallicity $\leq 0.1 \ \rm Z_{\odot}$. The first observed merger event, GW150914, is also thought to be associated with low metallicity (< 0.5 $\rm Z_{\odot}$), because of the large BH mass (Abbott et al. 2016a).

ii) The masses of K16 merging systems are generally higher than the masses of Z14 merging systems. In particular, the mass of the primary BH (39 M_{\odot}) in the K16 merging system at $Z = 0.1 \ \rm Z_{\odot}$ is consistent with the mass of the primary BH in GW150914 (36.2^{+5.2}_{-3.8} M_{\odot}, Abbott et al. 2016a). In contrast, the BH masses of most Z14 merging systems are fairly consistent with those of GW151226 (Table 2).

iii) All three K16 merging systems involve binaries that formed from a dynamical exchange, while ~ 70 per cent of Z14 merging systems occur in primordial binaries. Thus, dynamics is very important for all K16 merging systems. iv) For all simulated merging systems, both Z14 and K16, $\tilde{t}_{\rm GW} < 4$ Gyr, much shorter than the Hubble time.

Figure 6 shows the systems listed in Table 2 in the plane of m_1 , m_2 . All but one Z14 merging system have relatively low masses (5–20 M_{\odot}), matching the mass of GW151226.

The mass of one of the primary members in K16 matches the mass of the primary member of GW150914, while the mass of the secondary members is slightly lower. The mass of the primary BH in K16 merging systems is always $\geq 40 \, M_{\odot}$. This might indicate that Kozai-induced mergers are skewed toward larger BH-BH masses. This consideration is consistent with the fact that HTs form dynamically, and dynamically born systems tend to have larger masses than primordial binaries (e.g. Mapelli & Zampieri 2014 and references therein). However, our sample is far too small to draw any definitive conclusion. A large parameter-space investigation is requested to have statistically significant results.

3.4 Impact on the merger rate

From the results of Table 2 we can determine the merger rate for BH-BH binaries using a Drake-like equation (Esposito et al. 2015):

$$R \sim 5 \,\mathrm{Gpc}^{-3} \,\mathrm{yr}^{-1} \,\left(\frac{t_{\mathrm{life}}}{10^8 \,\mathrm{yr}}\right) \,\left(\frac{\rho_{\mathrm{SF}}}{0.015 \,\mathrm{M}_{\odot} \,\mathrm{yr}^{-1} \,\mathrm{Mpc}^{-3}}\right) \\ \left(\frac{f_{\mathrm{SF}}}{0.8}\right) \,\left(\frac{600}{n_{\mathrm{SC}}}\right) \,\left(\frac{3500 \,\mathrm{M}_{\odot}}{M_{\mathrm{SC}}}\right) \,\left(\frac{\sum_{i} \tilde{t}_{\mathrm{GW},i}^{-1}}{8 \,\mathrm{Gyr}^{-1}}\right), \quad (6)$$

where $\rho_{\rm SF}$ is the cosmological star formation rate density at redshift zero (1.5 × 10⁻² M_☉ yr⁻¹ Mpc⁻³, Hopkins & Beacom 2006), $t_{\rm life}$ is the average lifetime of a

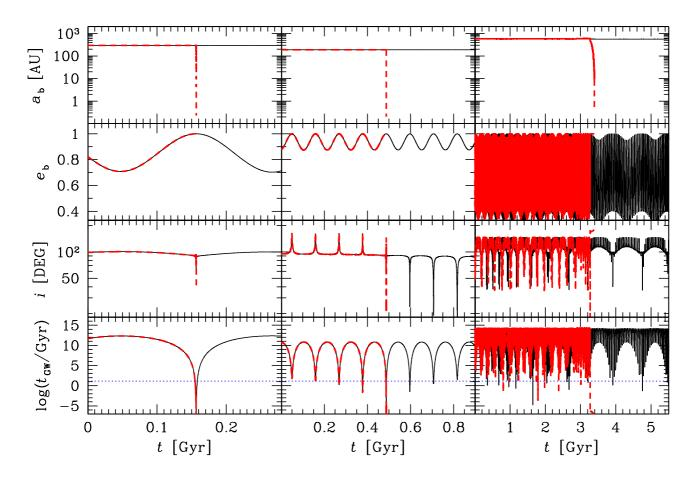


Figure 5. Properties of the inner binary in the three HTs merging within a Hubble time. For each system, from top to bottom: time dependence of semi-major axis (a_b) , eccentricity (e_b) , inclination (i) with respect to the outer binary, and coalescence timescale $t_{\rm GW}$ (eq. 2). Red dashed line: simulation with 2.5PN term; black solid line: same simulation run without 2.5PN term. Blue dotted line in the bottom panels: Hubble time $t_{\rm H}$.

simulated SC (= 100 Myr), $f_{\rm SF}$ is the fraction of star formation that occurs in SCs (=0.8 from Lada & Lada 2003), $n_{\rm SC}$ is the number of simulated SCs, $M_{\rm SC}$ is the average mass of the SCs (= 3500 M_☉), and $\tilde{t}_{\rm GW,i}$ is the effective coalescence timescale of the i-th binary, as given by equation 5. Using the values of $\tilde{t}_{\rm GW}$ given in Table 2 for the three K16 merging systems, we find $R \sim 5$ Gpc⁻³ yr⁻¹, if we assume that all metallicities are equally likely.

Applying the same equation (eq. 6) to Z14 merging systems, we find $R \sim 11 \text{ Gpc}^{-3} \text{ yr}^{-1}$ (Ziosi et al. 2014 give an estimate of ~ 3.5 Gpc⁻³ yr⁻¹ because they assume a model for the metallicity evolution in the local Universe and use a more approximate formula than equation 6). Combining Z14 and K16 merging systems, the rate becomes $R \sim 16 \text{ Gpc}^{-3}$ yr⁻¹. Under the simplest assumptions, KL oscillations can increase the merger rate by ≈ 50 per cent.

We can also calculate the detection rate for Advanced LIGO/Virgo, R_{det} , by extrapolating the merger rate to a volume set by the radius out to which the mergers produce a GW signal within the instrumental range of Advanced LIGO/Virgo (this range depends on the chirp mass of each

binary):

$$R_{\rm det} = \frac{4\pi}{3} \frac{t_{\rm life} \,\rho_{\rm SF} \,f_{\rm SF}}{n_{\rm SC} \,M_{\rm SC}} \left(\frac{d_H}{f}\right)^3 \frac{1}{m_{\rm c,10}^{15/6}} \sum_{\rm i} \frac{m_{\rm c,i}^{15/6}}{\tilde{t}_{\rm GW,i}}, \quad (7)$$

where f = 2.26 is a correction factor accounting for the random location on the sky and orientation of sources, as well as the non-uniform pattern of detector sensitivity (Finn 1996; Belczynski et al. 2013), $m_{c,10} = 8.7 \text{ M}_{\odot}$ is the chirp mass of a BH-BH binary composed of two 10 M_{\odot} BHs, $d_H =$ 1 Gpc is the approximate instrumental range of Advanced LIGO and Virgo (Abadie et al. 2010) for a binary with $m_c =$ $m_{c,10} = 8.7 \text{ M}_{\odot}$, and $m_{c,i}$ is the chirp mass of i-th merging BH-BH system.

Adopting the same values for $t_{\rm life}$, $\rho_{\rm SF}$, $f_{\rm SF}$, $n_{\rm SC}$ and $M_{\rm SC}$ as discussed before, and using $t_{\rm GW,i}$ and $m_{\rm c,i}$ from Table 2, we find $R_{\rm det} \sim 40~{\rm yr}^{-1}$. For comparison, the detection rate of the seven Z14 merging systems, derived from eq. 7 is $R_{\rm det} \sim 100~{\rm yr}^{-1}$. Combining Z14 and K16 merging systems, the detection rate becomes $R_{\rm det} \sim 140~{\rm yr}^{-1}$. We note that $d_H = 1$ Gpc will be reached by Advanced LIGO approximately in the O2 run and that equation 7 assumes that our simulated mergers are homogeneously distributed in a sphere of 1 Gpc. Thus, our estimate is likely an upper limit.

Given the low statistics, these results have large uncer-

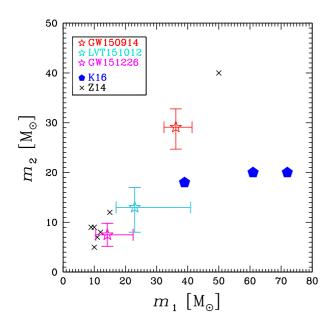


Figure 6. Mass of the primary member of a merging binary (m_1) versus the mass of the secondary member (m_2) . Black crosses: Z14 merging systems; blue filled pentagons: K16 merging systems; red star with error bars: GW150914; magenta star with error bars: GW151226; turquoise star with error bars: LVT151012.

tainties and should be considered only as preliminary predictions of the importance of Kozai merging systems with respect to the other merging systems in young SCs. Thus, we find that including the effect of KL resonances can increase the detection rate by ~ 40 per cent. This is a mild effect but is extremely important if we consider the properties of systems that merge by KL resonances. As we discussed in the previous Section, Kozai merging systems have generally higher masses than the other BH-BH systems. Thus, they can be detected at larger distances, and are consistent with the mass of the observed GW150914 event. Distinguishing between Kozai triggered mergers and mergers of primordial binaries can give us insights into the mechanisms that lead to the formation of a BH-BH binary.

4 SUMMARY

HTs, i.e. triple systems where an inner binary is orbited by a tertiary body further out, are very common in the local Universe. If the orbital plane of the tertiary is inclined with respect to that of the inner binary, the system might undergo KL resonance: the eccentricity of the inner binary and the inclination between the two orbital planes start oscillating. Since the coalescence timescale of a double compact object binary strongly depends on its eccentricity, the periodic increase of eccentricity due to KL oscillations can affect the merger rate significantly.

In Ziosi et al. (2014), we simulated the formation and the dynamical evolution of double compact-object binaries in young SCs. We found that ~ 27 per cent of all BH-BH and BH-NS binaries (corresponding to 570 systems) are members of a HT with another BH or, in few cases, with a NS. However, the algorithms adopted by Ziosi et al. (2014) were not

Table 2. List of the merging BH-BH systems and their associated parameters at the time of merging.

Ref.	Z	$\tilde{t}_{\rm GW}$	m_1	m_2	$m_{ m c}$	$m_{ m t}$	Bin.
	$(\rm Z_{\odot})$	(Gyr)	$({\rm M}_{\odot})$	$({\rm M}_{\odot})$	$({\rm M}_{\odot})$	$({\rm M}_{\odot})$	Type
K16	0.01	0.16	61	20	30	5	Е
K16	0.01	3.5	72	20	32	16	\mathbf{E}
K16	0.1	0.5	39	18	23	15	Ε
Z14	0.01	0.09	50	40	39	-	Е
Z14	0.01	1.34	12	8	8	—	Р
Z14	0.01	1.76	9	9	8	-	Р
Z14	0.01	2.06	15	12	11	-	Р
Z14	0.1	0.20	10	5	6	-	\mathbf{E}
Z14	0.1	0.67	11	7	8	-	Р
Z14	0.1	1.49	10	9	8	—	Р
A16a	< 0.5	< 14	$36.2^{+5.2}_{-3.8}$	$29.1^{+3.7}_{-4.4}$	$28.1^{+1.8}_{-1.5}$	-	U
A16b	-	< 14	$14.2^{+8.3}_{-3.7}$	$7.5^{+2.3}_{-2.3}$	$8.9^{+0.3}_{-0.3}$	-	\mathbf{U}
A16b	-	< 14	23^{+18}_{-6}	13_{-5}^{+4}	$15.1^{+1.4}_{-1.1}$	_	U

Column 1 (Ref.): reference of the paper from which the system was taken. K16 means this paper; Z14 indicates Ziosi et al. (2014); A16a and A16b indicate Abbott et al. (2016a) and Abbott et al. (2016c), respectively. The last three rows show the properties of the two GW events (GW150914, GW151226) and the third possible signal (LVT151012) detected by Advanced LIGO (Abbott et al. 2016a; Abbott et al. 2016c), for comparison. Column 2 (Z): metallicity; column 3 ($\tilde{t}_{\rm GW}$): effective coalescence time since the beginning of the simulation (eq. 5); column 4 (m_1) : mass of the primary member of the inner binary; column 5 (m_2) : mass of the secondary member of the inner binary; column 6 (m_c) : chirp mass of the inner binary; column 7 (m_t) : mass of the tertiary, when present; column 8 (Binary type): origin of the binary. 'P' and 'E' stand for primordial and exchanged binary, respectively. In the last column, 'U' means unknown origin.

sufficiently accurate to study the development of KL oscillations in these 570 HTs. In this paper, we re-simulate the HTs found in Ziosi et al. (2014) by using a new code based on the Mikkola's algorithmic regularization scheme. We also included the 2.5PN term.

We find that ~ 88 per cent of the simulated HTs develop KL oscillations. Less than ~ 2 per cent of the simulated HTs undergo an exchange during the simulation, while the remaining ~ 10 per cent of simulated HTs do not show significant KL oscillations or other interesting dynamical features.

In three runs (i.e. ~ 0.5 per cent of all runs) KL oscillations lead to the merger of the inner binary, if the 2.5PN term is included. Even if this is a small sample to make any strong statements, we note that all three merging systems originated from dynamical exchanges (i.e. none comes from a primordial binary). In contrast, Ziosi et al. (2014) reported seven systems merging in a Hubble time, 70 per cent of which were born from primordial binaries and only 30 per cent from dynamical exchanges. Moreover, most of the merging systems simulated by Ziosi et al. (2014) have lower masses than the three systems merging by KL oscillations. The BH masses of merging systems found by Ziosi et al. (2014) are fairly consistent with those of GW151226 (the second LIGO event), while the three systems merging by KL oscillations have higher masses, similar to those of GW150914 (the first LIGO event).

Dynamical interactions trigger the formation of BH-BH binaries more massive than BH-BH binaries originating from primordial binaries (Ziosi et al. 2014; Morscher et al. 2015; Giersz et al. 2015; Mapelli 2016). However, most of these massive dynamically formed BH-BH binaries are not expected to merge, according to the results of Ziosi et al. (2014), who did not account for KL oscillations. In our paper, we show that KL oscillations might enhance the merger rate of massive dynamically formed BH-BH binaries. This result is particularly important to interpret the formation channel of GW150914: while it is highly controversial whether GW150914 comes from a primordial binary or from a dynamically formed system (e.g. Abbott et al. 2016b), such high-mass BH-BH binary can result from the evolution of primordial binaries only with fine tuning (e.g. Belczynski et al. 2016b,a; Marchant et al. 2016). Our simulations indicate that dynamical mechanisms (e.g. exchanges) trigger the formation of massive BH-BH binaries (Ziosi et al. 2014), and KL oscillations can boost the merger rate of such massive dynamically formed BH-BH binaries.

We estimate that the merger rate R of BH-BH binaries from Ziosi et al. (2014) is $R \sim 11 \text{ Gpc}^{-3} \text{ yr}^{-1}$, while the merger rate of the three systems merging by KL oscillations is $\sim 5 \text{ Gpc}^{-3} \text{ yr}^{-1}$. Combining these results, we find that a total merger rate $R \sim 16 \text{ Gpc}^{-3} \text{ yr}^{-1}$ is expected from the simulations of Ziosi et al. (2014) when accounting for Kozai resonances. While this result is affected by large uncertainties, it is fairly consistent with the constraints posed by GW150914 and GW151226 ($R \sim 9 - 240 \text{ Gpc}^{-3} \text{ yr}^{-1}$, Abbott et al. 2016c).

Our results suffer from a number of issues. First, we simulated the HTs in isolation. While we checked that none of the merging HTs is affected by strong perturbers during the N-body simulations of Ziosi et al. (2014), we cannot exclude that even weak perturbations can prevent any of such systems from merging. A full N-body simulation with a regularization scheme is requested to check this issue. Moreover, we neglected non-dissipative PN terms. They do not contribute to GW decay but can induce precession of the inner binary and affect the dynamical evolution of the HT. Their contribution will be considered in a forthcoming study. Taking into account all these *caveats*, our results indicate that HT formation and Kozai resonance might have a crucial impact on the demographics of GW sources. In particular, KL oscillations can trigger the coalescence of massive BH-BH systems in dynamically formed binaries, leading to an increase of the merger rate by ≈ 50 per cent.

ACKNOWLEDGMENTS

We thank the anonymous referee for their useful comments, which improved this work significantly. We also thank Mauro D'Onofrio, Alessandro Bressan, Ugo Niccolò Di Carlo and Enrico Montanari for useful discussions. TK acknowledges financial support from the Erasmus+ programme. MM, MS and BMZ acknowledge financial support from the Italian Ministry of Education, University and Research (MIUR) through grant FIRB 2012 RBFR12PM1F, and from INAF through grant PRIN-2014-14. MM acknowledges financial support from the MERAC Foundation.

REFERENCES

Aarseth S. J., 2003, Gravitational N-Body Simulations

- Aarseth S. J., Mardling R. A., 2001, in Podsiadlowski P., Rappaport S., King A. R., D'Antona F., Burderi L., eds, Astronomical Society of the Pacific Conference Series Vol. 229, Evolution of Binary and Multiple Star Systems. p. 77 (arXiv:astro-ph/0011514)
- Abadie J., et al., 2010, Classical and Quantum Gravity, 27, 173001
- Abbott B. P., et al., 2016a, Phys. Rev. Lett., 116, 061102
- Abbott B. P., et al., 2016b, Physical Review Letters, 116, 241102
- Abbott B. P., et al., 2016c, Physical Review Letters, 116, 241103
- Abbott B. P., et al., 2016d, ApJ, 818, L22
- Antognini J. M. O., 2015, MNRAS, 452, 3610
- Antognini J. M. O., Thompson T. A., 2016, MNRAS, 456, 4219
- Antognini J. M., Shappee B. J., Thompson T. A., Amaro-Seoane P., 2014, MNRAS, 439, 1079
- Antonini F., Perets H. B., 2012, ApJ, 757, 27
- Antonini F., Murray N., Mikkola S., 2014, ApJ, 781, 45
- Antonini F., Chatterjee S., Rodriguez C. L., Morscher M., Pattabiraman B., Kalogera V., Rasio F. A., 2016, ApJ, 816, 65
- Belczynski K., Bulik T., Fryer C. L., Ruiter A., Valsecchi F., Vink J. S., Hurley J. R., 2010, ApJ, 714, 1217
- Belczynski K., Bulik T., Mandel I., Sathyaprakash B. S., Zdziarski A. A., Mikołajewska J., 2013, ApJ, 764, 96
- Belczynski K., et al., 2016a, preprint, (arXiv:1607.03116)
- Belczynski K., Holz D. E., Bulik T., O'Shaughnessy R., 2016b, Nature, 534, 512
- Blaes O., Lee M. H., Socrates A., 2002, ApJ, 578, 775
- Capuzzo-Dolcetta R., Spera M., Punzo D., 2013, Journal of Computational Physics, 236, 580
- Chatterjee S., Rodriguez C. L., Rasio F. A., 2016, preprint, (arXiv:1603.00884)
- Clausen D., Sigurdsson S., Chernoff D. F., 2013, MNRAS, 428, 3618
- Colpi M., Mapelli M., Possenti A., 2003, ApJ, 599, 1260
- Downing J. M. B., Benacquista M. J., Giersz M., Spurzem R., 2010, MNRAS, 407, 1946
- Downing J. M. B., Benacquista M. J., Giersz M., Spurzem R., 2011, MNRAS, 416, 133
- Esposito P., Israel G. L., Milisavljevic D., Mapelli M., Zampieri L., Sidoli L., Fabbiano G., Rodríguez Castillo G. A., 2015, MNRAS, 452, 1112
- Finn L. S., 1996, Phys. Rev. D, 53, 2878
- Fryer C. L., 1999, ApJ, 522, 413
- Fryer C. L., Kalogera V., 2001, ApJ, 554, 548
- Fryer C. L., Belczynski K., Wiktorowicz G., Dominik M., Kalogera V., Holz D. E., 2012, ApJ, 749, 91
- Giersz M., Leigh N., Hypki A., Lützgendorf N., Askar A., 2015, MNRAS, 454, 3150
- Hartman J. W., 1997, A&A, 322, 127
- Heggie D. C., 1975, MNRAS, 173, 729
- Hollywood J. M., Melia F., 1997, ApJS, 112, 423
- Holman M., Touma J., Tremaine S., 1997, Nature, 386, 254
- Hopkins A. M., Beacom J. F., 2006, ApJ, 651, 142
- Hurley J. R., Pols O. R., Tout C. A., 2000, MNRAS, 315, 543
- Hurley J. R., Sippel A. C., Tout C. A., Aarseth S. J., 2016, preprint, (arXiv:1607.00641)
- King I. R., 1966, AJ, 71, 64
- Kiseleva L. G., Eggleton P. P., Mikkola S., 1998, MNRAS, 300, 292
- Kozai Y., 1962, AJ, 67, 591
- Kroupa P., 2001, MNRAS, 322, 231
- Kupi G., Amaro-Seoane P., Spurzem R., 2006, MNRAS, 371, L45
- Lada C. J., Lada E. A., 2003, ARA&A, 41, 57
- Li C., de Grijs R., Deng L., 2013, MNRAS, 436, 1497
- Lidov M. L., 1962, Planet. Space Sci., 9, 719

- Makino J., Aarseth S. J., 1992, PASJ, 44, 141
- Mapelli M., 2016, MNRAS, 459, 3432
- Mapelli M., Bressan A., 2013, MNRAS, 430, 3120
- Mapelli M., Zampieri L., 2014, ApJ, 794, 7 $\,$
- Mapelli M., Colpi M., Zampieri L., 2009, MNRAS, 395, L71
- Mapelli M., Ripamonti E., Zampieri L., Colpi M., Bressan A., 2010, MNRAS, 408, 234
- Mapelli M., Zampieri L., Ripamonti E., Bressan A., 2013, MNRAS, 429, 2298
- Marchant P., Langer N., Podsiadlowski P., Tauris T. M., Moriya T. J., 2016, A&A, 588, A50
- Martin R. G., Lubow S. H., Nixon C., Armitage P. J., 2016, MNRAS, 458, 4345
- Mikkola S., Merritt D., 2006, MNRAS, 372, 219
- Mikkola S., Merritt D., 2008, AJ, 135, 2398
- Mikkola S., Tanikawa K., 1999a, Celestial Mechanics and Dynamical Astronomy, 74, 287 Mikkola S., Tanikawa K., 1999b, MNRAS, 310, 745
- Miller M. C., Hamilton D. P., 2002, ApJ, 576, 894
- Morscher M., Pattabiraman B., Rodriguez C., Rasio F. A., Umbreit S., 2015, ApJ, 800, 9
- Naoz S., Fabrycky D. C., 2014, ApJ, 793, 137
- Naoz S., Farr W. M., Lithwick Y., Rasio F. A., Teyssandier J., 2013, MNRAS, 431, 2155
- Naoz S., Fragos T., Geller A., Stephan A. P., Rasio F. A., 2016, ApJ, 822, L24
- O'Leary R. M., Rasio F. A., Fregeau J. M., Ivanova N., O'Shaughnessy R., 2006, ApJ, 637, 937
- O'Leary R. M., Meiron Y., Kocsis B., 2016, ApJ, 824, L12
- Peters P. C., 1964, Physical Review, 136, 1224
- Portegies Zwart S. F., Verbunt F., 1996, A&A, 309, 179
- Portegies Zwart S. F., McMillan S. L. W., Hut P., Makino J., 2001, MNRAS, 321, 199
- Portegies Zwart S. F., McMillan S. L. W., Gieles M., 2010, ARA&A, 48, 431
- Raghavan D., et al., 2010, ApJS, 190, 1
- Riddle R. L., et al., 2015, ApJ, 799, 4
- Rodriguez C. L., Morscher M., Pattabiraman B., Chatterjee S., Haster C.-J., Rasio F. A., 2015, Physical Review Letters, 115, 051101
- Sadowski A., Belczynski K., Bulik T., Ivanova N., Rasio F. A., O'Shaughnessy R., 2008, ApJ, 676, 1162
- Spera M., Mapelli M., Bressan A., 2015, MNRAS, 451, 4086
- Spera M., Giacobbo N., Mapelli M., 2016, preprint, (arXiv:1606.03349)
- Stoer J., Bulirsch R., 1980, Introduction to Numerical Analysis
- The LIGO Scientific Collaboration et al., 2016, preprint, (arXiv:1606.04856)
- Thompson T. A., 2011, ApJ, 741, 82
- Vink J. S., de Koter A., 2005, A&A, 442, 587
- Vink J. S., de Koter A., Lamers H. J. G. L. M., 2001, A&A, 369, 574
- Ziosi B. M., Mapelli M., Branchesi M., Tormen G., 2014, MNRAS, 441, 3703