Constraining primordial and gravitational mode coupling with the position-dependent bispectrum of the large-scale structure

Saroj Adhikari,^{1,2,*} Donghui Jeong,^{1,3,†} and Sarah Shandera^{1,‡}

¹Institute for Gravitation and the Cosmos, The Pennsylvania State University,

University Park Pennsylvania 16802

²Department of Physics, University of Michigan, 450 Church St, Ann Arbor, MI 48109-1040

³Department of Astronomy and Astrophysics, The Pennsylvania State University,

University Park Pennsylvania 16802

(Dated: October 6, 2018)

We develop and study the position-dependent bispectrum. It is a generalization of the recently proposed position-dependent power spectrum method of measuring the squeezed-limit bispectrum. The position-dependent bispectrum can similarly be used to measure the squeezed-limit trispectrum in which one of the wavelengths is much longer than the other three. In this work, we will mainly consider the case in which the three smaller wavelengths are nearly the same (the equilateral configuration). We use the Fisher information matrix to forecast constraints on bias parameters and the amplitude of primordial trispectra from the position-dependent bispectrum method. We find that the method can constrain the local-type $g_{\rm NL}$ at a level of $\sigma(g_{\rm NL}^{\rm local}) \approx 3 \times 10^5$ for a large volume SPHEREx-like survey; improvements can be expected by including all the triangular configurations of the bispectra rather than just the equilateral configuration. However, the same measurement would also constrain a much larger family of trispectra than local $g_{\rm NL}$ model. We discuss the implications of the forecasted reach of future surveys in terms of super cosmic variance uncertainties from primordial non-Gaussianities.

I. INTRODUCTION

A key property of any correlation function in the density fluctuations is the degree to which the local statistics can differ from the global statistics due to coupling between local (short wavelength) Fourier modes and background (long wavelength) Fourier modes. For example, the amplitude of the local density power spectrum in subvolumes of a survey may be correlated with the longwavelength density mode of the sub-volume [1]. This observable goes by the name of "position-dependent power spectrum" and is a measure of an integrated bispectrum that gets most of its contribution from the squeezedlimit bispectrum. It is a probe both of non-linear structure formation (such as non-linear gravitational evolution and non-linear bias) and of primordial three-point correlations in the curvature fluctuations. The positiondependent power spectrum is easier to measure than directly measuring the bispectrum, and the positiondependent two-point correlation function has been recently measured from the SDSS-III BOSS data in [2].

In this work, we consider the generalization of the position-dependent power spectrum to higher order correlation functions (see also [3]). Given the increasing computational difficulty in directly measuring higher order statistics, studying position-dependent quantities provides a practical route to extract some of the most important information from higher order correlations. In particular, we focus on the position-dependent bispectrum, which is a measure of an integrated trispectrum. Measurements of the galaxy bispectrum have been carried out recently by the SDSS collaboration [4, 5].

For simplicity, we will limit this initial analysis to the position dependence in the amplitude of the equilateral configuration of the galaxy bispectrum. We obtain the expected constraints on a large family of primordial trispectra (including $g_{\rm NL}^{\rm local}$, see below) as well as on the linear and quadratic bias parameters using the Fisher information matrix formalism for the proposed SPHEREX (Spectro-Photometer for the History of the Universe, Epoch of Reionization, and Ices Explored) [6] galaxy survey.

The primordial bispectrum has been well studied, but measurements or constraints of higher order correlations contain independent information. Constraints beyond the bispectrum are limited by the computational difficulty of searching for an arbitrary trispectrum and so far just a few theoretically motivated examples have been studied. One useful case is the "local" model, where the non-Gaussian Bardeen potential field, $\Phi_{NG}(\mathbf{x})$, is a non-linear but local function of a Gaussian random field, $\phi_G(\mathbf{x})$. The standard local " g_{NL} " trispectrum is generated by a term proportional to $\phi_G^3(\mathbf{x})$. The Planck mission has constrained the amplitude of this trispectrum $g_{NL}^{local} = (-9.0 \pm 7.7) \times 10^4 (1\sigma)$ [7]. Constraints from SDSS photometric quasars using the scale-dependent bias [8] give $|g_{NL}^{local}| \leq 2 \times 10^5$ [9].

The interesting feature of the local ansatz (in the bispectrum, trispectrum and beyond) is the significant coupling between long- and short-wavelength modes of the primordial perturbations. A convincing detection of such a coupling would have two important implications: it

^{*} saroj@umich.edu

[†] djeong@psu.edu

[‡] shandera@gravity.psu.edu

would introduce an additional source of cosmic variance in connecting observations to theory [10–13], and it would rule out the single-clock inflation models [14].

While the local ansatz provides a particularly simple example of correlations that couple long- and shortwavelength modes, it is of course not the unique example. Constraining the position dependence of the equilateral configuration of the bispectrum constrains not only $g_{\rm NL}^{\rm local}$, but a large family of other trispectra as well, as we will detail below. In addition, testing for position dependence in the equilateral configuration is particularly interesting because it could signal a deviation from single clock inflation models (since it measures the four-point correlation function) even if the average bispectrum is consistent with the single clock inflation models.

The paper is structured as follows. In the next section we introduce the idea of position-dependent power spectrum and bispectrum. Starting with a review of the position-dependent power spectrum studied in detail in [1, 2], we will discuss and derive expressions for position-dependent bispectrum in terms of the angleaveraged integrated trispectrum. We then present the position-dependent bispectrum from a generic primordial trispectrum, with two illustrative examples (Section III). In Section IV we discuss the galaxy four-point correlation functions from which we measure primordial trispectrum amplitudes, which will be followed by the discussion of the method of the forecast based on Fisher information matrix. We will report and discuss the results of our Fisher forecasts in Section VI, and conclude in Section VII.

II. POSITION-DEPENDENT POWER SPECTRUM AND BISPECTRUM

A. Position-dependent power spectrum

Consider a full survey volume in which the density fluctuation field $\delta(\mathbf{x})$ is defined, and its spherical sub-volumes with a radius R (and volume V_R) [15]. The smoothed (long-wavelength) density field and the local power spectrum in a sub-volume centered at \mathbf{x}_R are then given by:

$$\delta(\mathbf{k})_{\mathbf{x}_R} = \int d^3 \mathbf{x} \, \delta(\mathbf{x}) W_R(\mathbf{x} - \mathbf{x}_R) e^{-i\mathbf{x} \cdot \mathbf{k}}$$
$$= \int \frac{d^3 \mathbf{q}}{(2\pi)^3} \, \delta_{\mathbf{k} - \mathbf{q}} W_R(\mathbf{q}) e^{-i\mathbf{x}_R \cdot \mathbf{q}} \tag{1}$$

$$P(\mathbf{k})_{\mathbf{x}_R} = \frac{1}{V_R} \int \frac{d^3 \mathbf{q}_1}{(2\pi)^3} \int \frac{d^3 \mathbf{q}_2}{(2\pi)^3} \,\delta_{\mathbf{k}-\mathbf{q}_1} \delta_{-\mathbf{k}-\mathbf{q}_2}$$
$$W_R(\mathbf{q}_1) W_R(\mathbf{q}_2) e^{-i\mathbf{x}_R \cdot (\mathbf{q}_1+\mathbf{q}_2)}, \qquad (2)$$

where $W_R(\mathbf{q})$ is the Fourier transform of the window function. In this work, we will use the spherical top-hat as the window function, which is defined in real space as:

$$W_R(\mathbf{x}) = \begin{cases} 1, \text{ if } |\mathbf{x}| \le \mathbf{R} \\ 0, \text{ if } |\mathbf{x}| > \mathbf{R} \end{cases}$$
(3)

The correlation between the local power spectrum and the long-wavelentgh density contrast in each sub-volume $(\bar{\delta}_{\mathbf{x}_R} = (1/V_R)\delta(\mathbf{k} = 0)_{\mathbf{x}_R})$ gives an integrated bispectrum which is defined as

$$iB_R(\mathbf{k}) \equiv \langle P(\mathbf{k})_{\mathbf{x}_R} \bar{\delta}_{\mathbf{x}_R} \rangle$$

= $\frac{1}{V_R^2} \int \frac{d^3 \mathbf{q}_1}{(2\pi)^3} \int \frac{d^3 \mathbf{q}_3}{(2\pi)^3} W_R(\mathbf{q}_1) W_R(-\mathbf{q}_{13})$
 $W_R(\mathbf{q}_3) B(\mathbf{k} - \mathbf{q}_1, -\mathbf{k} + \mathbf{q}_{13}, -\mathbf{q}_3), \qquad (4)$

where $\mathbf{q}_{13} \equiv \mathbf{q}_1 + \mathbf{q}_3$. See [1] for the details of the derivation. Because the Fourier space window function $W_R(\mathbf{q})$ drops for $|\mathbf{q}| > \pi/R$, for modes well within the subvolume $(k \gg \pi/R)$, the above expression is dominated by the squeezed-limit bispectrum and simplifies to:

$$iB_R(\mathbf{k}) \approx \frac{1}{V_R^2} \int \frac{d^3\mathbf{q}}{(2\pi)^3} W_R^2(\mathbf{q}) B(\mathbf{k}, -\mathbf{k}+\mathbf{q}, -\mathbf{q}),$$
 (5)

where we have also used the Fourier transform of the equality $W_R^2(\mathbf{x}) = W_R(\mathbf{x})$ that follows from Eq. (3). The squeezed limit approximation Eq. (5) produces *exactly* the same result as the squeezed limit of Eq. (4) for any separable bispectrum of the form [1]

$$B(\mathbf{k}_1, \mathbf{k}_2, \mathbf{k}_3) = f(k_1, k_2, \hat{k}_1 \cdot \hat{k}_2) P(k_1) P(k_2) + 2 \text{ perm.}$$

Note that this is in general not the case for the integrated trispectrum (Section II B).

Finally, it is useful to define the reduced integrated bispectrum,

$$ib_R(k) = \frac{iB_R(k)}{P(k)\sigma_R^2}.$$
(6)

where $iB_R(k)$ now is the angle-averaged integrated bispectrum. Here, and throughout, we assume the statistical isotropy of the Universe and do not include the redshift-space distortion. The reduced integrated bispecturm, in this case, contains all relevant information.

B. Position-dependent bispectrum

Building upon the idea of the position-dependent power spectrum, we now divide a survey volume in subsamples and measure the bispectrum in individual subvolumes centered on \mathbf{x}_R . This position-dependent bispectrum is given by (note that we have used only twowavevector arguments below because the third wavevector of the bispectrum is fixed by the triangular condition: $\mathbf{k}_3 = -(\mathbf{k}_1 + \mathbf{k}_2) \equiv -\mathbf{k}_{12}$)

$$B(\mathbf{k}_{1},\mathbf{k}_{2})_{\mathbf{x}_{R}} = \frac{1}{V_{R}} \left[\prod_{i=1}^{3} \int \frac{d^{3}\mathbf{q}_{i}}{(2\pi)^{3}} W_{R}(\mathbf{q}_{i}) e^{-i\mathbf{x}_{R}\cdot\mathbf{q}_{i}} \right] \times \delta_{\mathbf{k}_{1}-\mathbf{q}_{1}} \delta_{\mathbf{k}_{2}-\mathbf{q}_{2}} \delta_{-\mathbf{k}_{12}-\mathbf{q}_{3}}, \quad (7)$$

and the correlation of the position-dependent bispectra with the mean overdensities of the sub-volumes is given by an integrated trispectrum as

$$iT(\mathbf{k}_{1}, \mathbf{k}_{2}) \equiv \left\langle B(\mathbf{k}_{1}, \mathbf{k}_{2})_{\mathbf{x}_{R}} \bar{\delta}_{\mathbf{x}_{R}} \right\rangle$$
$$= \frac{1}{V_{R}^{2}} \left[\prod_{i=1}^{4} \int \frac{d^{3}\mathbf{q}_{i}}{(2\pi)^{3}} W_{R}(\mathbf{q}_{i}) e^{-i\mathbf{x}_{R} \cdot \mathbf{q}_{i}} \right]$$
$$\times \left\langle \delta_{\mathbf{k}_{1}-\mathbf{q}_{1}} \delta_{\mathbf{k}_{2}-\mathbf{q}_{2}} \delta_{-\mathbf{k}_{12}-\mathbf{q}_{3}} \delta_{-\mathbf{q}_{4}} \right\rangle. (8)$$

The above equation contains the trispectrum T defined as

$$\left\langle \delta_{\mathbf{q}_1} \delta_{\mathbf{q}_2} \delta_{\mathbf{q}_3} \delta_{\mathbf{q}_4} \right\rangle = (2\pi)^3 \delta_D(\mathbf{q}_{1234}) T(\mathbf{q}_1, \mathbf{q}_2, \mathbf{q}_3, \mathbf{q}_4), \quad (9)$$

and therefore can be re-written as

$$iT(\mathbf{k}_{1},\mathbf{k}_{2}) = \frac{1}{V_{R}^{2}} \left[\prod_{i=1}^{3} \int \frac{d^{3}\mathbf{q}_{i}}{(2\pi)^{3}} W_{R}(\mathbf{q}_{i}) \right] W_{R}(-\mathbf{q}_{123}) \times T(\mathbf{k}_{1}-\mathbf{q}_{1},\mathbf{k}_{2}-\mathbf{q}_{2},-\mathbf{k}_{12}+\mathbf{q}_{123},-\mathbf{q}_{3}).$$
(10)

When all modes in the bispectrum are well inside the sub-volume, $|\mathbf{k}_1|$, $|\mathbf{k}_2|$, $|\mathbf{k}_{12}| \gg \pi/R$, we can use the same approximation as in Section II A that the expression is dominated by the squeezed-limit of the trispectrum in which one of the wave-numbers is much smaller than the others,

$$T(\mathbf{k}_{1} - \mathbf{q}_{1}, \mathbf{k}_{2} - \mathbf{q}_{2}, -\mathbf{k}_{12} + \mathbf{q}_{123}, -\mathbf{q}_{3})$$

$$\simeq T(\mathbf{k}_{1}, \mathbf{k}_{2}, -\mathbf{k}_{12} + \mathbf{q}_{3}, -\mathbf{q}_{3}).$$
(11)

With this approximation and the identity $W_R^3(\mathbf{x}) = W_R(\mathbf{x})$, we simplify the integrated trispectrum as

$$iT(\mathbf{k}_1, \mathbf{k}_2) = \frac{1}{V_R^2} \int \frac{d^3 \mathbf{q}}{(2\pi)^3} W_R^2(\mathbf{q}) T(\mathbf{k}_1, \mathbf{k}_2, -\mathbf{k}_{12} + \mathbf{q}, -\mathbf{q}).$$
(12)

We then define the angle-averaged integrated trispectrum as

$$iT(k_1, k_2) = \int \frac{d^2 \hat{k}_1}{4\pi} \int \frac{d^2 \hat{k}_2}{4\pi} iT(\mathbf{k}_1, \mathbf{k}_2)$$

= $\frac{1}{V_R^2} \int \frac{q^2 dq}{2\pi^2} W_R^2(q)$
 $\times \left[\int \frac{d^2 \hat{k}_2}{4\pi} \int \frac{d^2 \hat{q}}{4\pi} T(\mathbf{k}_1, \mathbf{k}_2, -\mathbf{k}_{12} + \mathbf{q}, -\mathbf{q}) \right],$
(13)

where we have removed the \hat{k}_1 integral by explicitly fixing $\hat{k}_1 \equiv \hat{z}$.

The integrated trispectrum measures the correlation between the local three-point correlation function (scales smaller than the sub-volume size) and the (longwavelength) density fluctuation on the sub-volume scale. That is, in Fourier space, the integrated trispectrum signal is dominated by the squeezed-limit quadrilateral configurations (of connected four-point function) in which one of the momenta is smaller than the others. Note, however, that unlike that case for the bispectum, the squeezed limit of the trispectrum cannot be defined only with the length of the four momenta. Therefore, strictly speaking, the approximation Eq. (11) works for the trispectrum that depend only on the magnitudes of the four momenta. In this case, the angular integrals in Eq. (10) have no additional contribution and therefore the approximation in Eq. (12) is expected to give exact result in the $q \to 0$ limit. On the other hand, for generic trispectra which also depend on the length of two diagonals, or the angle between momenta, the approximation may not give the exact result even in the squeezed limit. For example, for the tree-level matter trispectrum $T^{(1)}$ (see Appendix A), we find that the angle-averaged trispectrum from the approximation Eq. (13) is slightly different from the result of the large-scale structure consistency relations [16, 17]. The difference, however, is only marginal and does not affect the main result of this paper.

III. POSITION-DEPENDENT BISPECTRUM FOR A PRIMORDIAL TRISPECTRUM

As the position-dependent bispectrum depends on the squeezed limit of the trispectrum, its measurement can provide constraints on the primordial non-Gaussianities. In the rest of the paper, we calculate how a primordial trispectrum could generate position dependence in the observed bispectrum, and calculate the projected uncertainty on measuring the primordial trispectrum amplitude by this method. In this section we consider the four-point statistics at the level of initial conditions (and denote the Bardeen potential by Φ), and evolve it linearly. In Section IV, we will work out the corresponding expressions with the galaxy density contrast (δ_g) generated from non-linear gravitational evolution and non-linear bias.

A. Position dependence from a general primordial trispectrum

We write a general primordial trispectrum by using symmetric kernel functions as follows [18]:

$$T_{\Phi}(\mathbf{k}_{1}, \mathbf{k}_{2}, \mathbf{k}_{3}, \mathbf{k}_{4}) = g_{\mathrm{NL}} P_{\Phi}(k_{1}) P_{\Phi}(k_{2}) P_{\Phi}(k_{3})$$
$$\times N_{3}(\mathbf{k}_{1}, \mathbf{k}_{2}, \mathbf{k}_{3}, \mathbf{k}_{4}) + (3 \text{ cyc.}) \quad (14)$$

where the kernel N_3 is symmetric in the first three momenta (the last momentum is fixed by quadrilateral condition: $\mathbf{k}_4 = -\mathbf{k}_{123}$).

The widely studied $g_{\rm NL}^{\rm local}$ model is a very useful benchmark case and corresponds to the simple case of $N_3(\mathbf{k}_1, \mathbf{k}_2, \mathbf{k}_3, \mathbf{k}_4) = 6$. In the squeezed limit (and for the perfectly scale-invariant primordial power spectrum, $n_s = 1$), where one of the momenta is much smaller than the other three, the trispectrum scales as

$$T_{\Phi}^{g_{\rm NL}^{\rm local}}(\mathbf{k}_1, \mathbf{k}_2, \mathbf{k}_3, q \to 0) = \frac{3g_{\rm NL}^{\rm local}}{q^3} \left[P_{\Phi}(k_1) P_{\Phi}(k_2) + (2 \text{ cyc.}) \right] + \mathcal{O}(q^0).$$
(15)

Notice that the quantity in the square brackets is (up to normalization) the usual local ansatz bispectrum, which peaks on squeezed configurations and is non-zero in the equilateral configuration. The integrated trispectrum in this case is particularly simple:

$$iT_{\Phi}(\mathbf{k}_{1}, \mathbf{k}_{2})^{g_{\rm NL}^{\rm local}} = 6g_{\rm NL}^{\rm local}\sigma_{\Phi,R}^{2} \left[P_{\Phi}(k_{1})P_{\Phi}(k_{2}) + (2 \text{ cyc.})\right]$$
(16)

where

$$\sigma_{\Phi,R}^2 = \frac{1}{V_R^2} \int \frac{d^3 \mathbf{q}}{(2\pi)^3} W_R^2(\mathbf{q}) P_{\Phi}(q)$$

is the dimensionless, r.m.s. value of the Bardeen's potential smoothed over the radius R. Notice that for small q (modes much larger than the box size), this integral diverges logarithmically (proportional to $\int dq/q$).

It is possible to find trispectra that reduce in the squeezed limit to other bispectral shapes besides the standard local template. For example, Ref. [18] has written down two different examples (Eq.(D3) and Eq.(D5) of that paper) that both have the same squeezed limit

$$T_{\Phi}^{g_{\rm NL}^{\rm equil}}(\mathbf{k}_1, \mathbf{k}_2, \mathbf{k}_3, q \to 0) = \frac{1}{q^3} \Big[P_{\Phi}(k_1) P_{\Phi}(k_2) \\ \times \left(-6 + 4 \frac{k_1 + k_2}{k_3} + 2 \frac{k_1^2 + k_2^2}{k_3^2} - 4 \frac{k_1 k_2}{k_3^2} \right) + 2 \text{ cyc.} \Big] \\ + \mathcal{O}\left(\frac{1}{q^2}\right).$$
(17)

Here, the term in square brackets is the equilateral bispectrum, but notice that the strength of coupling to the background, fixed by the scaling as $1/q^3$, is the same as that for the local trispectrum.

The two examples generalize to trispectra whose leading order behavior in the squeezed limit can be schematically written as

$$T_{\Phi}(\mathbf{k}_1, \mathbf{k}_2, \mathbf{k}_3, q \to 0) \propto \frac{1}{q^3} \left(\frac{q}{\mathcal{F}(k_i)}\right)^{\beta} B^{\text{eff}}(\mathbf{k}_1, \mathbf{k}_2, \mathbf{k}_3)$$
(18)

where B^{eff} has the properties of a bispectrum and $\mathcal{F}(k_i)$ is a dimension 1 function of the momenta $\mathbf{k}_1, \mathbf{k}_2, \mathbf{k}_3$. Comparing with Eq.(15) shows that for a fixed configuration of the bispectrum B^{eff} , all trispectra with $\beta = 0$ will generate the same average strength of position dependence for that configuration as the $g_{\text{NL}}^{\text{local}}$ ansatz does. Note that the position dependent bispectrum B^{eff} from

Note that the position dependent bispectrum B^{eff} from the leading term in the squeezed limit of the trispectrum does not fully characterize the trispectrum. For example, the distinction between the two trispectra in [18] that both generate equilateral bispectra in biased subvolumes is the doubly-squeezed limit of the trispectra $(\mathbf{k}_4, \mathbf{k}_3 \rightarrow 0)$. Namely, one of the two trispectra will also lead to a position-dependent power spectrum whereas the other does not. (This is related to terms that are sub-leading in the position-dependent bispectrum.) So, a distinction between the two can be made by correlating the square of the mean sub-volume overdensities with the power spectra: $\langle P(\mathbf{k})_{\mathbf{x}_R} \bar{\delta}_{\mathbf{x}_R}^2 \rangle$. The dominant contribution from matter trispectrum in that case, in the squeezed limit, can be obtained from the n = 2 response function $R_2(k)$ in [19]. We will further pursue the utility of this quantity in distinguishing the two types of primordial trispectra in a forthcoming publication.

Before specifying to the equilateral configuration that we will use for forecasting in the next section, we use Eq.(14) to derive the position-dependent bispectrum in terms of the kernel that defines a generic trispectrum. Restricting to cases where $\beta \geq 0$ for simplicity, the leading contribution in the squeezed limit ($\mathbf{k}_4 = \mathbf{q} \rightarrow 0$) can be expressed as:

$$T_{\Phi}(\mathbf{k}_{1}, \mathbf{k}_{2}, -\mathbf{k}_{12} - \mathbf{q}, \mathbf{q}) \approx g_{\mathrm{NL}} P_{\Phi}(q) P_{\Phi}(k_{1}) P_{\Phi}(k_{2})$$
$$N_{3}(\mathbf{q}, \mathbf{k}_{1}, \mathbf{k}_{2}, -\mathbf{k}_{12} - \mathbf{q}) + (2 \operatorname{cyc.}), \quad (19)$$

where we have used $P_{\Phi}(q) \gg P_{\Phi}(k_1), P_{\Phi}(k_2), P_{\Phi}(k_3)$. Now, the integrated trispectrum becomes

$$iT_{\Phi}(\mathbf{k}_{1}, \mathbf{k}_{2}) = g_{\rm NL}P_{\Phi}(k_{1})P_{\Phi}(k_{2})$$

$$\times \int \frac{d^{3}\mathbf{q}}{(2\pi)^{3}}W_{R}^{2}(\mathbf{q})P_{\Phi}(q)N_{3}(\mathbf{q}, \mathbf{k}_{1}, \mathbf{k}_{2}, -\mathbf{k}_{12} - \mathbf{q})$$

$$+ (2 \text{ cyc}), \qquad (20)$$

As in the case of the integrated bispectrum, it is useful to define the reduced integrated trispectrum:

$$it_R(\mathbf{k}_1, \mathbf{k}_2) = \frac{iT(\mathbf{k}_1, \mathbf{k}_2)}{\frac{1}{3} \left[P(k_1) P(k_2) + 2 \operatorname{cyc} \right] \sigma_R^2}, \quad (21)$$

such that $it_{\Phi,R}^{g_{\rm NL}^{\rm local}} = 18g_{\rm NL}^{\rm local}$ for the local $g_{\rm NL}$ case. The subscript Φ here is to remind that the computation was performed for primordial statistics.

In order to calculate the observed integrated trispectrum for the galaxy surveys, we need to define and compute the corresponding signals for the galaxy density contrast δ_g . In linear perturbation theory with linear bias b_1 (so that $\delta_g(\mathbf{k}) = b_1 \delta(\mathbf{k})$), the galaxy trispectrum generated by a primordial trispectrum is, to leading order, given by

$$T_{\Phi}^{(g)} = b_1^4 \alpha(k_1) \alpha(k_2) \alpha(k_3) \alpha(k_4) T_{\Phi}, \qquad (22)$$

because the matter overdensity field δ in Fourier space is related to the Bardeen potential Φ as

$$\delta(k,z) = \alpha(k,z)\Phi(k) = \frac{2}{3}\frac{D(z)}{H_0^2\Omega_m}k^2T(k)\Phi(k), \quad (23)$$

in which D(z) is the linear growth function and T(k) is the transfer function for total matter perturbations. Linear matter power spectrum is also related to the primordial power spectrum by $P_{\delta}(k, z) = \alpha^2(k, z)P_{\Phi}(k)$. We will often suppress the redshift dependence when considering the overdensities at a fixed redshift, as done in Eq.(22). Now, we calculate the reduced integrated trispectrum of a large-scale structure tracer (generated by a primordial trispectrum of the form Eq. (19)) as

$$it_{R}^{(g_{\rm NL})}(\mathbf{k}_{1},\mathbf{k}_{2}) \approx \frac{g_{\rm NL}}{b_{1}^{2}\sigma_{\delta,R}^{2}\frac{1}{3}\left[P_{\delta}(k_{1})P_{\delta}(k_{2})+2\,{\rm cyc.}\right]} \left[\frac{\alpha(k_{1})P_{\delta}(k_{2})P_{\delta}(k_{3})}{\alpha(k_{2})\alpha(k_{3})}\int \frac{d^{3}\mathbf{q}}{(2\pi)^{3}}\frac{W_{R}^{2}(\mathbf{q})}{V_{R}^{2}}\frac{P_{\delta}(q)N_{3}(\mathbf{k}_{2},\mathbf{k}_{3},\mathbf{q},\mathbf{k}_{1})}{\alpha(q)}+2\,{\rm cyc.}\right].$$

$$(24)$$

B. A template for constraining position dependence of the equilateral bispectrum

The generic expression for the reduced integrated trispectrum found in the previous section, Eq. (24), simplifies significantly if we consider the position dependence of equilateral configuration of bispectra only. That is, we will take $|\mathbf{k}_1| \approx |\mathbf{k}_2| \approx |\mathbf{k}_3| = k$ and $\mathbf{k}_i \cdot \mathbf{k}_j \approx -k^2/2$ for i, j = 1, 2, 3. In this limit, the kernel reduces to a number and a simple scaling:

$$N_3(\mathbf{q}, \Delta_k) \equiv N_3(\mathbf{q}, \mathbf{k}_1, \mathbf{k}_2, \mathbf{k}_3 | \mathbf{k}_i \cdot \mathbf{k}_j \approx -k^2/2)$$

= $A_{\text{equil}}(q/k)^{\beta} + \dots$ (25)

where we have used Δ_k to denote the equilateral configuration of bispectra with side length k. The normalization is $A_{\text{equil}} = 6$ for the local case, for example, and $A_{\text{equil}} = 2$ for trispectra that obey Eq.(17). The reduced integrated trispectrum for the equilateral configuration of bispectra then simplifies to:

$$it_{R}^{(\Delta)}(k) \approx \frac{3g_{\rm NL}}{b_{1}^{2}\alpha(k)} \frac{1}{\sigma_{\delta,R}^{2}} \times \frac{1}{V_{R}^{2}} \int \frac{d^{3}\mathbf{q}}{(2\pi)^{3}} W_{R}^{2}(\mathbf{q}) \frac{P_{\delta}(q)N_{3}(\mathbf{q}, \Delta_{k})}{\alpha(q)},$$
(26)

where, for modes that are much larger than the subvolume size, the integral on the second line scales as

$$\propto \int \frac{dq}{q} q^{(\beta+2)} ,$$
 (27)

and so is not logarithmically divergent for $\beta = 0$.

In this limit we can now write the reduced, integrated trispectrum in terms of an amplitude and scaling, but without reference to any particular primordial model:

$$it_R^{(\Delta)}(k) = \frac{3\mathcal{A}^{\text{PD}(\Delta)}}{b_1^2 \alpha(k) V_R^2 \sigma_{\delta,R}^2} \int \frac{d^3 \mathbf{q}}{(2\pi)^3} W_R^2(\mathbf{q}) \frac{P_\delta(q) \left(\frac{q}{k}\right)^\beta}{\alpha(q)}$$
(28)

where the amplitude of the position dependence is $\mathcal{A}^{\mathrm{PD}(\triangle)} = 6g_{\mathrm{NL}}^{\mathrm{local}}$ for the standard local trispectrum and $\mathcal{A}^{\mathrm{PD}(\triangle)} = 2g_{\mathrm{NL}}^{\mathrm{equil}}$ for any trispectrum that generates the

equilateral template, with standard normalization, in biased sub-volumes (see Eq. (17)). Trispectra reducing to either bispectra in the squeezed limit can have any value of β , but $\beta = 0$ is coupling of "local" strength. (Note that as long as the trispectrum satisfies Eq.(18), β does not depend on the configuration of the bispectrum considered.)

To summarize, the important features of the integrated trispectrum are the configuration of the effective bispectrum considered (which is a choice made in the analysis), and the scaling β in the integral in Eq. (28), which is a measure of how strongly the configuration is coupled to the background. In the absence of motivation for any particular models, one could constrain β as well as the amplitude $\mathcal{A}^{\text{PD}(\Delta)}$. In the next section we will assume coupling of the local strength ($\beta = 0$) and quote forecast constraints on the primordial trispectrum in terms of $\mathcal{A}^{\text{PD}(\Delta)}$. The constraints we will forecast in the next section apply equally well to *any* scenario with $\beta = 0$. To obtain constraints on any particular trispectrum, one just needs to compute $\mathcal{A}^{\text{PD}(\Delta)}$ from the primordial model.

IV. MEASUREMENT IN A GALAXY SURVEY

In addition to the primordial trispectrum, the observed position-dependent bispectrum will also include the contributions from the late time non-Gaussianities induced from non-linear gravitational evolution (see, Ref. [20] for a review) and non-linear galaxy bias (see, Ref. [21] for a review). Therefore, we have to account for these contributions if we are to look for a primordial signasure. Under the null hypothesis that the primordial density perturbations follows Gaussian statistics, and assuming a local bias ansatz (with quadratic and cubic order bias parameters, respectively, b_2 and b_3),

$$\delta_g = b_1 \delta + \frac{b_2}{2} \delta^2 + \frac{b_3}{6} \delta^3,$$

the trispectrum induced at the late-time may be written as [22]:

$$T^{(g)} = b_1^4 T^{(1)} + \frac{b_1^3 b_2}{2} T^{(2)} + \frac{b_1^2 b_2^2}{4} T^{(3)} + \frac{b_1^3 b_3}{6} T^{(4)}.$$
 (29)

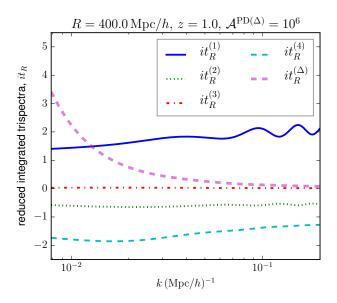


FIG. 1. The various reduced integrated trispectra, $it_R^{(i)}$ (the expressions are given in Eq.(28) and Eq.(30)) for a large spherical sub-volume with radius R = 400 Mpc/h at z = 1.0. We have taken $b_1 = 1.95$, $b_2 = -0.18$, $b_3 = -3.03$.

The expressions for each $T^{(i)}$ can be found in Appendix A or in the Ref. [22].

We then obtain the angle-averaged trispectra by performing the integration Eq. (13) in the equilateral limit. The reduced integrated trispectra are then:

$$\begin{split} it_{R}^{(1)}(k) &= \frac{1}{b_{1}^{2}} \left[\frac{579}{98} - \frac{8}{7} \frac{\partial \ln P_{\delta}(k)}{\partial \ln k} \right] \\ it_{R}^{(2)}(k) &= \frac{b_{2}}{b_{1}^{3}} \frac{2}{7} \left[65 + 18 \frac{P_{\delta}(k)}{V_{R}\sigma_{R}^{2}} - 7 \frac{\partial \ln P_{\delta}(k)}{\partial \ln k} \right] \\ it_{R}^{(3)}(k) &= 6 \frac{b_{2}^{2}}{b_{1}^{4}} \left[1 + \frac{P_{\delta}(k)}{V_{R}\sigma_{R}^{2}} \right] \\ it_{R}^{(4)}(k) &= \frac{b_{3}}{b_{1}^{3}} \left[3 + \frac{P_{\delta}(k)}{V_{R}\sigma_{R}^{2}} \right], \end{split}$$
(30)

where we have used

$$\sigma_{W_R}^2 = \frac{1}{V_R^2} \int \frac{d^3 \mathbf{q}}{(2\pi)^3} W_R^2(q) = \frac{1}{V_R}.$$

In Figure 1, we show the reduced integrated trispectra (or angle-averaged reduced position-dependent bispectrum) in the equilateral configuration from the leadingorder perturbation theory, Eqs. (30), and from the localtype primordial trispectrum, Eq. (28).

In later Sections, we shall present forecasted cosmological constraints from the position-dependent power spectrum (integrated bispectrum) and from the positiondependent bispectrum (integrated trispectrum). In the squeezed-limit, the reduced integrated bispectrum induced by late-time gravitional evolution $ib_{\rm SPT}$ and the quadratic bias ib_{b_2} are given by [1]:

$$ib_{\rm SPT}(k) = \frac{1}{b_1} \left[\frac{47}{21} - \frac{1}{3} \frac{d\ln P_{\delta}(k)}{d\ln k} \right]$$
 (31)

$$ib_{b_2}(k) = 2\frac{b_2}{b_1^2},\tag{32}$$

and, similarly, the integrated bispectrum from the local-type primordial non-Gaussianity $(f_{\rm NL}^{\rm local})$ is given by:

$$ib_R^{(f_{\rm NL}^{\rm local})}(k) \approx \frac{4f_{\rm NL}^{\rm local}}{b_1\sigma_R^2} \int \frac{d^3\mathbf{q}}{(2\pi)^3} \frac{W_R^2(q)}{V_R^2} \frac{P_\delta(q)}{\alpha(q)}.$$
 (33)

So far, we have treated the primordial non-Gaussianity signal and late-time effects separately. Of course, primordial non-Gaussianity introduces a scale dependence in the galaxy bias, as convincingly demonstrated by [8]. For models with long-short mode coupling of the local strength ($\beta = 0$ case), the scale-dependent bias is given by a term that grows on large scales as $1/k^2$ and so the galaxy power spectrum can itself be used as a powerful constraint on $f_{\rm NL}^{\rm local}$ as well as $g_{\rm NL}^{\rm local}$ [23–25]. For SPHEREx, for example, forecasts find expected 1σ uncertainty on estimating $f_{\rm NL}^{\rm local}$ to be 0.87 from the power spectrum and 0.21 from the bispectrum [6]. In this work, we focus on understanding the position-dependent bispectrum alone, so we shall leave the full treatment including the effect of long-short coupling to the non-Gaussian scale-dependent bias for future work.

V. FISHER FORECAST METHOD

We now present the Fisher information matrix formalism for the position-dependent power spectrum and bispectrum. Our method follows closely [2], but we restrict ourselves to the squeezed-limit of the reduced integrated bispectra and trispectra. The expression including full integration can be found in [2]. Note also that we use the spherical top-hat window function instead of the cubic window function in [2]. We calculate the linear matter power spectrum from the publically available CAMB [26] code by using the cosmological parameters from the Planck 2015 results (the TT+1owP+1ensing column of Table 4 in [27]): $n_s = 0.968, \sigma_8 = 0.815, \Omega_m = 0.308, \Omega_b = 0.048$.

A. Reduced integrated bispectrum

The Fisher information matrix for measuring cosmological parameters p_{α} and p_{β} from the reduced integrated bispectrum is given by

$$F_{ib_R,\alpha\beta} = \sum_{z_i} N_{\text{sub}}^{z_i} \sum_R \sum_{\substack{k \le k_{\text{max}}}} \frac{\partial ib_R(k, z_i)}{\partial p_\alpha} \frac{\partial ib_R(k, z_i)}{\partial p_\beta} \frac{1}{\Delta i b_R^2(k, z_i)}, \quad (34)$$

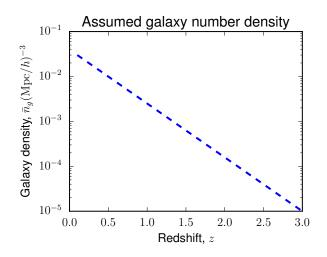


FIG. 2. The galaxy number density as a function of the redshift assumed in the Fisher matrix calculations. The function approximates the large galaxy count, low-accuracy redshift sample proposed for SPHEREX ($\tilde{\sigma}_z = 0.1$, cumulative) in Figure 10 of [6].

where we have considered the reduced integrated bispectrum up to wavenumber $k < k_{\max}$ for a fixed sub-volume size R. We then assume that the reduced integrated bispectrum with different sub-volume sizes are uncorrelated, so that we can add the information from different sub-volume sizes by simply summing different sub-volume radii R (see, Section V C for the justification). Assuming that each sub-volume V_R is identical, we multiplied the number of sub-volumes $N_{\text{sub}}^{z_i} = V_{z_i} / \sum_R V_R$ with V_{z_i} being the survey volume of the redshift bin centered around z_i . We approximate the uncertainties of measuring the reduced integrated bispectrum $ib_R(k)$ by its leading order, Gaussian covariance as

$$\Delta i b_R^2(k,z) = \frac{1}{N_{kR}} \frac{\left[\sigma_{R,z}^2 + P_{\rm shot}/V_R\right] \left[P_{R,z}(k) + P_{\rm shot}\right]^2}{\sigma_{R,z}^4 P_{R,z}^2(k)}$$
(35)

in which, $N_{kR} \approx 2\pi \left(k/k_{\min} \right)^2$ (with $k_{\min} \simeq \pi/R$) is the number of independent Fourier modes in a sub-volume [23, 28], and

$$P_{R,z}(k) = \frac{1}{V_R} \int \frac{d^3 \mathbf{q}}{(2\pi)^3} W_R^2(\mathbf{q}) P_z(|\mathbf{k} - \mathbf{q}|)$$
(36)

is the convolved power spectrum, and $P_{\rm shot}$ is the shot noise of the galaxy sample. Here, we assume that the galaxies are Poisson sample of the underlying density field so that $P_{\rm shot} = 1/\bar{n}_g$ with the number density \bar{n}_g . As for the survey specifics, we adopt the survey volume and number density of the low-accuracy sample of the planned SPHEREx survey [6]. In Figure 2, we show the galaxy number density of the low-accuracy sample in Figure 10 of [6].

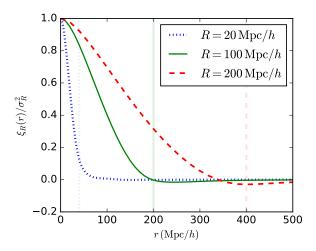


FIG. 3. The smoothed two-point correlation function $\xi_R(r)$ as a function of the comoving distance r (normalized by σ_R^2), for three smoothing scales R = 200, 100, 20 Mpc/h. The vertical lines are r = 2R lines, and are plotted to show that the correlation is small for sub-volumes separated by r > 2R.

B. Reduced integrated trispectrum

Similarly, the Fisher information matrix for the reduced integrated trispectrum is given by

$$F_{it_R,\alpha\beta} = \sum_{z_i} N_{\text{sub}}^{z_i} \sum_R \sum_{\substack{k \le k_{\text{max}}}} \frac{\partial it_R(k, z_i)}{\partial p_\alpha} \frac{\partial it_R(k, z_i)}{\partial p_\beta} \frac{1}{\Delta i t_R^2(k, z_i)}, \quad (37)$$

with the covariance matrix (again, approximated by the leading order, diagonal part)

$$\Delta i t_R^2(k,z) = \frac{V_R}{N_{k,\Delta}} \frac{\left[\sigma_{R,z}^2 + P_{\rm shot}/V_R\right] \left[P_{R,z}(k) + P_{\rm shot}\right]^3}{\sigma_{R,z}^4 P_{R,z}^4(k)}.$$
(38)

Here, $N_{k,\Delta} \approx (4/3)\pi^2 (k/k_{\min})^3$ is the number of independent equilateral-type triangular configurations (of size k) inside each sub-volume [23].

C. Note on correlation matrix

When calculating the Fisher information matrix, we have assumed that there is no cross-correlation among locally calculated power spectra and bispectra from different sub-volumes. To see that this is a reasonable approximation, note that the dominant contribution for the matrix element $\langle it_R(k, \mathbf{x})it_R(k, \mathbf{x}') \rangle$ separated by $|\mathbf{x}' - \mathbf{x}| = r$ is given by

$$\left\langle it_R(k, \mathbf{x})it_R(k, \mathbf{x}') \right\rangle \approx \frac{V_R}{N_{k,\Delta}} \frac{\xi_R(r)}{\sigma_R^2 P_R(k)}$$
 (39)

where,

$$\xi_R(r) = \frac{1}{V_R^2} \int \frac{q^2 dq}{2\pi^2} W_R^2(q) P(q) j_0(qr), \qquad (40)$$

is the two-point correlation function of the density field smoothed over the size of the sub-volume.

We plot the smoothed correlation function $\xi_R(r)/\sigma_R^2$ in Figure 3. In the zero shot noise limit, the off-diagonal element of the covariance matrix can be well approximated by $\xi_R(r)/\sigma_R^2$ (for both the integrated bispectrum and integrated trispectrum). In the presence of shot noise, we expect the normalized matrix element (non-diagonal) to be smaller. For each R, we see that the correlation is very weak when r > 2R, which is the distance between the centers of adjacent two sub-volumes. In addition, there must be some correlation from non-Gaussian coupling to very long wavelength modes common to neighboring subvolumes, but the scale dependence of the integrands in Eq. (5), Eq. (26) indicates that this should be small.

We have also assumed the reduced trispectra at different wavenumbers are uncorrelated. That is

$$\left\langle it_R(k_1)it_R(k_2)\right\rangle \approx \delta_D(k_1-k_2)\Delta it_R^2(k)$$

(and similarly for the integrated bispectrum). This approximation breaks down at smaller scales and lower redshifts when non-linearities are strong [29] (see in particular Figure B.1. and the discussion around it in the Ref. [29]). It is also worthwhile to note other important results from [29]: (i) that the cross correlation between integrated bispectrum with different k values with different sub-volume sizes gets weaker, because different long-wavelength modes are involved, (ii) that having different sized sub-volumes and different redshifts is useful in breaking the degeneracy between the primordial and late-time contributions to the integrated bispectrum. This is because, the primordial integrated bispectrum signal depends on the sub-volume size (through σ_R^2) and is also inversely proportional to the growth factor D(z)whereas the late time contributions are nearly independent of these. Similarly, we see that the reduced integrated trispectrum signal (primordial) has different z and ${\cal R}$ dependence compared to the late time contribution.

Note that at a given single redshift, $ib_R^{(f_{\rm NL}^{\rm local})}$ (in the squeezed limit) and ib_{b_2} are both constant and therefore degenerate. It is, therefore, necessary to use more than one sub-volume sizes to break this degeneracy for a single redshift bin. On the other hand, for the integrated trispectrum, such a strong degeneracy is absent (see Figure 1). The results of our Fisher matrix analysis considering multiple redshift bins in the range 0.1 < z < 3.0, and using the number density expected for the SPHEREx survey is presented next.

VI. FISHER FORECAST RESULTS

We now present results from the Fisher matrix analysis. We will focus on the projected constraints on the

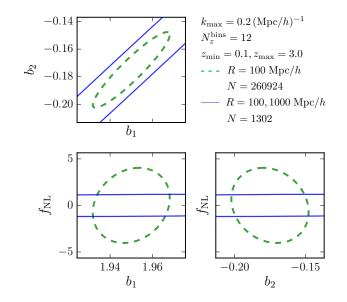


FIG. 4. Fisher forecast ellipses for two of $(f_{\rm NL}^{\rm local}, b_1, b_2)$ marginalized over the other, assuming SPHEREx survey volume and other parameters given above in the figure. See Figure 2 for the assumed galaxy number density as a function of the redshift. The two different ellipses in each plot represent different choices for sub-volumes: (i) dashed green – only one type of sub-volume with radius R = 100 Mpc/h; this means that the total number of sub-volumes when dividing the whole survey is large (N = 260924), (ii) solid blue – two sizes of sub-volumes with R = 100, 1000 Mpc/h in equal numbers (except for when the volume of a redshift bin is smaller than the volume of the larger sub-volume). The Fisher constraint for these two cases are: $\sigma(f_{\rm NL}) = 4.0, 1.2$; $\sigma(b_1) = 0.02, 0.16$ and $\sigma(b_2) = 0.03, 0.22$.

non-Gaussianity amplitudes $f_{\rm NL}^{\rm local}$ and $\mathcal{A}^{\rm PD(\Delta)}$. The fiducial values we use for this analysis are: $f_{\rm NL}^{\rm local} = 0$ and $\mathcal{A}^{\rm PD(\Delta)} = 0$. For the SPHEREx survey, we use a constant fiducial linear bias parameter $b_1 = 1.95$ and compute the non-linear bias parameters b_2 and b_3 using the fitting functions in Table 3 of [21].

A. $f_{\rm NL}^{\rm local}$ constraint from integrated bispectrum

In Figure 4, we show the projected $1 - \sigma$ (68% confidence level) error ellipse for $f_{\rm NL}$ and the bias parameters using the integrated bispectrum. We can see that constraints of order $\sigma(f_{\rm NL}) \approx 1$ is possible with SPHEREx survey by using the integrated bispectrum method. This result is the same order of magnitude with the projection obtained in [6] using the full bispectrum. However, we note that we have not included the scale-dependent bias from local primordial non-Gaussianity (which dominates the constraint in [6]) nor optimized the sub-volume choices. Therefore, it must be possible to further improve the constraint.

Survey	$R \; ({ m Mpc}/h)$	$N_{\rm sub-volumes}$	$\sigma(f_{\rm NL})$
SPHEREx	100, 1000	1302	1.20
SPHEREx	$[1,2,3,4,5] \times 100$	5775	1.71
eBOSS LRGs	200, 500	408	20.5
eBOSS quasars	200, 500	1750	54.5

TABLE I. Fisher forecast results for $f_{\rm NL}$. In the first row, we have considered two sub-volume sizes: one large R = 1000 Mpc/h (N = 255) and one small: R = 100 Mpc/h (N = 1047). In the second row, we have used five different sub-volume sizes: R = 100, 200, 300, 400, 500 Mpc/h; there are 1155 of each of these sub-volumes.

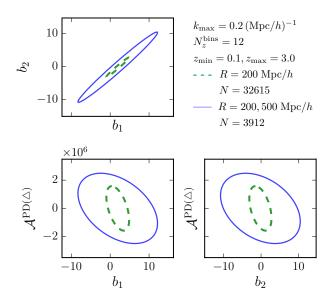


FIG. 5. Fisher forecast ellipses for two of $(\mathcal{A}^{\text{PD}(\Delta)}, b_1, b_2)$ marginalized over the other and b_3 (which is not shown), assuming SPHEREx survey volume. The different colored ellipses represent different sets of sub-volume types: (i) dashed green – only one type of sub-volume with radius R = 200 Mpc/h, (ii) solid blue – two sizes of sub-volumes with R = 200, 500 Mpc/h in equal numbers. The Fisher constraints for these two cases are: $\sigma(\mathcal{A}^{\text{PD}(\Delta)}) = 1.57 \times 10^6$, 2.49×10^6 ; $\sigma(b_1) = 2.9, 10.2$; $\sigma(b_2) = 3.0, 10.6$. Note that while the two figures in the bottom panel look very similar, they have slightly different $1 - \sigma$ errors for b_1 and b_2 .

In addition, in Table I, we also list Fisher constraint on $f_{\rm NL}$ by considering the luminous red galaxies (LRGs) and the quasars from the extended Baryon Oscillation Spectroscopic Survey (eBOSS). We take the survey parameters, the expected number densities, and the bias parameters from [30] (See Table 2 in the reference).

B. $\mathcal{A}^{\text{PD}(\Delta)}$ constraint from integrated trispectrum

In Figure 5, we show the projected $1 - \sigma$ (68% confidence level) error ellipse for $\mathcal{A}^{\text{PD}(\Delta)}$ and the bias parameters using the integrated trispectrum. With the same survey parameters that was used for f_{NL} , we obtain $\sigma(\mathcal{A}^{\text{PD}(\Delta)}) \approx 10^6$. See Table II for a list of constraints on the non-Gaussianity parameter $\mathcal{A}^{\text{PD}(\Delta)}$ and the corresponding constraint on $g_{\text{NL}}^{\text{local}}$ for other choices of subvolume sizes. By using only the equilateral configuration of the bispectrum, we can obtain $\sigma(g_{\text{NL}}^{\text{local}}) \approx 3 \times 10^5$. By adding the position dependence of the other triangular configurations, we should expect improvements in the $g_{\text{NL}}^{\text{local}}$ constraints. Note that this is different than the case of $f_{\text{NL}}^{\text{local}}$ using integrated bispectrum in which we use all the power spectra in the "position-dependent power spectrum". In the equilateral configuration, the total number of triangles used is roughly given by

$$N_{\text{equil},\Delta} \approx 2\pi^2 \left(\frac{k_{\text{max}}}{k_{\text{min}}}\right)^4.$$

If we use all the triangles possible, however, then the rough count of the number of triangles becomes

$$N_{\mathrm{all},\Delta} \approx \pi^2 \left(\frac{k_{\mathrm{max}}}{k_{\mathrm{min}}}\right)^6.$$

Therefore, if we assume that the ratio of the primordial contribution to the late-time contributions to the integrated trispectrum do not change drastically when considering non-equilateral configurations, we can estimate the approximate improvement expected in the $g_{\rm NL}^{\rm local}$ constraint when including all triangular configurations by taking the square root of the ratio $N_{\rm all,\Delta}/N_{\rm equil,\Delta}$. That is roughly one expects improvement of the order $\mathcal{O}(k_{\rm max}/k_{\rm min})$; so, it is reasonable to expect an improvement to $\sigma(g_{\rm NL}^{\rm local})$ by a factor of 10 than what is obtained in our Fisher forecasts (with only the equilateral configuration). In that case, $\sigma(g_{\rm NL}^{\rm local}) \approx 10^4$ may be possible with the SPHEREX survey using the position-dependent bispectrum method, which is nearly a factor of 10 better than the current best constraint from *Planck* satellite.

VII. CONCLUSIONS

We have developed the "position-dependent bispectrum," a higher-order extension of the position-dependent power spectrum in Ref. [1]. We have shown that, when applied to galaxy surveys, this new observable can open up a new and efficient avenue of measuring the four-point correlation functions in the squeezed limit; through the method, the galaxy surveys can be an even more powerful probe of primordial non-Gaussianities. We have shown that the projected uncertainty of measuring $g_{\rm NL}^{\rm local}$ from a SPHEREx-like galaxy survey is already comparable to that of Planck result ($\sigma(g_{\rm NL}^{\rm local}) \approx 10^5$).

Survey	$R~({ m Mpc}/h)$	$N_{\rm sub-volumes}$	$\sigma(\mathcal{A}^{\mathrm{PD}(\Delta)})$	$\sigma(g_{ m NL}^{ m local})$
SPHEREx	$[1, 2, 3, 4, 5] \times 100$	5775	1.85×10^6	3.08×10^5
SPHEREx	200, 500	3912	2.49×10^6	4.15×10^5
SPHEREx	100, 1000	1302	4.04×10^6	6.73×10^5
eBOSS LRGs	200, 500	408	1.80×10^7	3.00×10^6

1750

 6.43×10^{7}

TABLE II. Fisher forecast results for $\mathcal{A}^{\text{PD}(\triangle)}$. In the last column, we have translated the constraint on $\mathcal{A}^{\text{PD}(\triangle)}$ to the constraint on the local-type primordial trispectrum amplitude $g_{\text{NL}}^{\text{local}}$ using $g_{\text{NL}}^{\text{local}} = \mathcal{A}^{\text{PD}(\triangle)}/6$.

200, 500

But, this result is obtained by using only a small subset (equilateral configuration of the local bispectra) of all the available triangles, and we expect an order-of-magnitude better constraint by using all triangular configurations. For the constraint on $f_{\rm NL}^{\rm local}$, we find that the position-dependent power spectrum with SPHEREx survey can provide $\sigma(f_{\rm NL}^{\rm local}) \approx 1$; this value is consistent with the previous studies if one restricts to the squeezed-limit of the galaxy bispectrum.

eBOSS quasars

One goal of constraining the position dependence of the statistics like the power spectrum and bispectrum is to bound the non-Gaussian cosmic variance that may affect the translation between properties of the observed fluctuations and the particle physics of the primordial era. This cosmic variance arises from the coupling of modes inside our Hubble volume (that we observe from, for example, galaxy surveys) to the unobservable modes outside. For scenarios with mode coupling of the local strength ($\beta = 0$ for the coupling of the bispectrum to long wavelength modes), the cosmic variance uncertainty can be significant even for very low levels of observed non-Gaussianity. For example, consider a universe with a trispectrum of the sort given in Eq. (17), that induces a bispectrum of the equilateral type in biased sub-volumes. As plotted in [18], if our Hubble volume has values of $f_{\rm NL}^{\rm equil} = 10$, $g_{\rm NL}^{\rm equil} = 5 \times 10^3$, the value of $f_{\rm NL}^{\rm equil}$ in an inflationary volume with 100 extra e-folds can be between 0 and 20 at $1 - \sigma$ (68% confidence level). From Table II, this value of $g_{\rm NL}^{\rm equil}$ (= $\mathcal{A}^{\rm PD(\triangle)}/2$) is more than two orders of magnitude below our rough estimate of what can be ruled out by a SPHEREx like survey, and so is unlikely to be reached even by including more configurations of the bispectrum. If models that can generate a trispectrum like that in Eq. (17) are physically reasonable (which is certainly possible, although we have not yet investigated in detail), it will be hard to conclusively tie a detection of $f_{\rm NL}^{\rm equil}$ to single-clock inflation, unless we have other ways

of quantifying the non-Gaussian cosmic variance.

 1.07×10^7

We have made several approximations here in order to convey the basic utility of the position-dependent bispectrum, and there are many ways in which our analysis can be improved. In particular, we have not included complimentary, and potentially very significant, information from the scale-dependent bias, nor the information from higher order position-dependent power spectrum correlations (e.g, $\langle P(\mathbf{k})_{\mathbf{x}_R} \bar{\delta}_{\mathbf{x}_R}^2 \rangle$), which would further distinguish trispectra configurations. To obtain the best constraint from a given galaxy survey (e.g. SPHEREx that we adopted here), we should also extend the positiondependent bispectrum to include more general triangular configurations and optimize the selection sub-volume sizes and numbers. We will address these issues in future work.

ACKNOWLEDGMENTS

SA and SS are supported by the National Aeronautics and Space Administration under Grant No. NNX12AC99G issued through the Astrophysics Theory Program. DJ is supported by National Science Foundation grant AST-1517363. Some of the numerical computations for this work were conducted with Advanced CyberInfrastructure computational resources provided by The Institute for CyberScience at The Pennsylvania State University (http://ics.psu.edu). In addition, SS and SA thank the Perimeter Institute for hospitality while this work was in progress. This research was supported in part by Perimeter Institute for Theoretical Physics. Research at Perimeter Institute is supported by the Government of Canada through Industry Canada and by the Province of Ontario through the Ministry of Economic Development & Innovation.

- [1] C.-T. Chiang, C. Wagner, F. Schmidt, and E. Komatsu, JCAP 1405, 048 (2014), arXiv:1403.3411 [astro-ph.CO].
- [2] C.-T. Chiang, C. Wagner, A. G. Sánchez, F. Schmidt, and E. Komatsu, JCAP **1509**, 028 (2015).arXiv:1504.03322 [astro-ph.CO].
- [3] D. Munshi and P. Coles, (2016), arXiv:1608.04345 [astroph.CO].
- [4] H. Gil-Marín, J. Noreña, L. Verde, W. J. Percival, C. Wagner, M. Manera, and D. P. Schneider, Mon. Not. Roy. Astron. Soc. 451, 539 (2015), arXiv:1407.5668

[astro-ph.CO].

- [5] H. Gil-Marín, L. Verde, J. Noreña, A. J. Cuesta, L. Samushia, W. J. Percival, C. Wagner, M. Manera, and D. P. Schneider, Mon. Not. Roy. Astron. Soc. 452, 1914 (2015), arXiv:1408.0027 [astro-ph.CO].
- [6] O. Doré et al., (2014), arXiv:1412.4872 [astro-ph.CO].
- [7] P. A. R. Ade *et al.* (Planck), Astron. Astrophys. **594**, A17 (2016), arXiv:1502.01592 [astro-ph.CO].
- [8] N. Dalal, O. Dore, D. Huterer, and A. Shirokov, Phys. Rev. D77, 123514 (2008), arXiv:0710.4560 [astro-ph].
- [9] B. Leistedt, H. V. Peiris, and N. Roth, Phys. Rev. Lett. 113, 221301 (2014), arXiv:1405.4315 [astro-ph.CO].
- [10] E. Nelson and S. Shandera, Phys.Rev.Lett. **110**, 131301 (2013), arXiv:1212.4550 [astro-ph.CO].
- [11] J. Bramante, J. Kumar, E. Nelson, and S. Shandera, JCAP **1311**, 021 (2013), arXiv:1307.5083 [astro-ph.CO].
- [12] M. LoVerde, E. Nelson, and S. Shandera, JCAP **1306**, 024 (2013), arXiv:1303.3549 [astro-ph.CO].
- [13] S. Adhikari, S. Shandera, and A. L. Erickcek, Phys. Rev. D93, 023524 (2016), arXiv:1508.06489 [astro-ph.CO].
- [14] L. Senatore and M. Zaldarriaga, JCAP **1208**, 001 (2012), arXiv:1203.6884 [astro-ph.CO].
- [15] Although, as in [1], it may be more convenient to divide the full volume into cubic sub-volumes when testing analytic results against data from N-body simulations.
- [16] P. Valageas, Phys. Rev. D89, 123522 (2014), arXiv:1311.4286 [astro-ph.CO].
- [17] A. Kehagias, H. Perrier, and A. Riotto, Mod. Phys. Lett. A29, 1450152 (2014), arXiv:1311.5524 [astro-ph.CO].
- [18] B. Baytaş, A. Kesavan, E. Nelson, S. Park, and S. Shandera, Phys. Rev. **D91**, 083518 (2015), arXiv:1502.01009 [astro-ph.CO].
- [19] C. Wagner, F. Schmidt, C.-T. Chiang, and E. Komatsu, JCAP **1508**, 042 (2015), arXiv:1503.03487 [astroph.CO].

 $\langle . \rangle$

(.)

- [20] F. Bernardeau, S. Colombi, E. Gaztanaga, and R. Scoccimarro, Phys. Rept. 367, 1 (2002), arXiv:astroph/0112551 [astro-ph].
- [21] V. Desjacques, D. Jeong, and F. Schmidt, Submitted to Phys. Rept. (2016).
- [22] E. Sefusatti and R. Scoccimarro, Phys. Rev. D71, 063001 (2005), arXiv:astro-ph/0412626 [astro-ph].
- [23] T. Baldauf, U. Seljak, and L. Senatore, JCAP **1104**, 006 (2011), arXiv:1011.1513 [astro-ph.CO].
- [24] K. M. Smith, S. Ferraro, and M. LoVerde, JCAP **1203**, 032 (2012), arXiv:1106.0503 [astro-ph.CO].
- [25] G. Tasinato, M. Tellarini, A. J. Ross, and D. Wands, JCAP 1403, 032 (2014), arXiv:1310.7482 [astro-ph.CO].
- [26] A. Lewis, A. Challinor, and A. Lasenby, Astrophys. J. 538, 473 (2000), arXiv:astro-ph/9911177 [astro-ph].
- [27] P. A. R. Ade *et al.* (Planck), Astron. Astrophys. **594**, A13 (2016), arXiv:1502.01589 [astro-ph.CO].
- [28] R. Scoccimarro, E. Sefusatti, and M. Zaldarriaga, Phys. Rev. D69, 103513 (2004), arXiv:astro-ph/0312286 [astroph].
- [29] C.-T. Chiang, Position-dependent power spectrum: a new observable in the large-scale structure, Ph.D. thesis, Munich U. (2015), arXiv:1508.03256 [astro-ph.CO].
- [30] G.-B. Zhao *et al.*, Mon. Not. Roy. Astron. Soc. **457**, 2377 (2016), arXiv:1510.08216 [astro-ph.CO].

Appendix A: Trispectrum expressions

Here we list the expression for galaxy trispectrum induced by late time non-linear gravitational evolution and non-linear bias, taken from [22]. We assume that the primordial fluctuations follow Gaussian statistics. See Eq. (29) for the full expression including the galaxy bias parameters.

$$\begin{aligned} T^{(1)} &= T_a + T_b \end{aligned} \tag{A1} \\ T^{(2)} &= 4P_1 \left[F_2^{(s)}(\mathbf{k}_2, \mathbf{k}_3) P_2 P_3 + F_2^{(s)}(\mathbf{k}_2, -\mathbf{k}_{23}) P_2 P_{23} + F_2^{(s)}(\mathbf{k}_3, -\mathbf{k}_{23}) P_3 P_{23} \right] + 4P_2 \left[F_2^{(s)}(\mathbf{k}_1, \mathbf{k}_3) P_1 P_3 \right. \\ &+ F_2^{(s)}(\mathbf{k}_1, -\mathbf{k}_{13}) P_1 P_{13} + F_2^{(s)}(\mathbf{k}_3, -\mathbf{k}_{13}) P_3 P_{13} \right] + 4P_3 \left[F_2^{(s)}(\mathbf{k}_1, \mathbf{k}_2) P_1 P_2 + F_2^{(s)}(\mathbf{k}_1, -\mathbf{k}_{12}) P_1 P_{12} \right. \\ &+ F_2^{(s)}(\mathbf{k}_2, -\mathbf{k}_{12}) P_2 P_{12} \right] + (3 \text{ cyc.}) \end{aligned}$$

$$\begin{aligned} T^{(3)} &= 4P_1 P_2 (P_{13} + P_{14}) + (5 \text{ perm.}) \\ T^{(4)} &= 6P_1 P_2 P_3 + (3 \text{ cyc.}) \end{aligned} \tag{A2}$$

where

$$T_{a} = 4P_{1}P_{2}[P_{13}F_{2}^{(s)}(\mathbf{k}_{1}, -\mathbf{k}_{13})F_{2}^{(s)}(\mathbf{k}_{2}, \mathbf{k}_{13}) + P_{14}F_{2}^{(s)}(\mathbf{k}_{1}, -\mathbf{k}_{14})F_{2}^{(s)}(\mathbf{k}_{2}, \mathbf{k}_{14})] + (5 \text{ perm.})$$

$$T_{b} = 6F_{3}^{(s)}(\mathbf{k}_{1}, \mathbf{k}_{2}, \mathbf{k}_{3})P_{1}P_{2}P_{3} + (3 \text{ cyc.})$$

(A3)

where the symmetrized perturbation theory kernels are given by (See, [20] for a review)

$$F_2^{(s)}(\mathbf{k}_1, \mathbf{k}_2) = \frac{5}{7} + \frac{1}{2} \frac{\mathbf{k}_1 \cdot \mathbf{k}_2}{k_1 k_2} \left(\frac{k_1}{k_2} + \frac{k_2}{k_1}\right) + \frac{2}{7} \left(\hat{k}_1 \cdot \hat{k}_2\right)^2 \tag{A4}$$

$$G_2^{(s)}(\mathbf{k}_1, \mathbf{k}_2) = \frac{3}{7} + \frac{1}{2} \frac{\mathbf{k}_1 \cdot \mathbf{k}_2}{k_1 k_2} \left(\frac{k_1}{k_2} + \frac{k_2}{k_1}\right) + \frac{4}{7} \left(\hat{k}_1 \cdot \hat{k}_2\right)^2 \tag{A5}$$

$$F_{3}^{(s)}(\mathbf{k}_{1},\mathbf{k}_{2},\mathbf{k}_{3}) = \frac{2k_{123}^{2}}{54} \left[\frac{\mathbf{k}_{1} \cdot \mathbf{k}_{23}}{k_{1}^{2}k_{23}^{2}} G_{2}^{(s)}(\mathbf{k}_{2},\mathbf{k}_{3}) + (2 \text{ cyc.}) \right] + \frac{7}{54} \left[\frac{\mathbf{k}_{123} \cdot \mathbf{k}_{23}}{k_{23}^{2}} G_{2}^{(s)}(\mathbf{k}_{2},\mathbf{k}_{3}) + (2 \text{ cyc.}) \right] + \frac{7}{54} \left[\frac{\mathbf{k}_{123} \cdot \mathbf{k}_{1}}{k_{1}^{2}} F_{2}^{(s)}(\mathbf{k}_{2},\mathbf{k}_{3}) + (2 \text{ cyc.}) \right].$$
(A6)

Γ

By directly taking the appropriate equilateral and soft limit $|\mathbf{k}_4| = q \rightarrow 0$, and after angular averaging, we can get the integrated trispectrum $iT_R^{(1)}(k)$. For example, for the two terms in $T^{(1)}$, we obtain

$$\left\langle T_{a}(k) \right\rangle_{\text{angle-avg}} = P_{\delta}^{2}(k) P_{\delta}(q) \left[\frac{585}{147} - \frac{20}{21} \frac{\partial \ln P_{\delta}(k)}{\partial \ln k} \right]$$

$$\left\langle T_{b}(k) \right\rangle_{\text{angle-avg}} = P_{\delta}^{2}(k) P_{\delta}(q) \left[\frac{27}{14} - \frac{4}{21} \frac{\partial \ln P_{\delta}(k)}{\partial \ln k} \right]$$

$$\implies i T^{(1)}(k) = P_{\delta}^{2}(k) P_{\delta}(q) \left[\frac{579}{98} - \frac{8}{7} \frac{\partial \ln P_{\delta}(k)}{\partial \ln k} \right]$$

$$(A7)$$