Universal features of quantum bounce in loop quantum cosmology

Tao Zhu^{a,b}, Anzhong Wang^{a,b}, Klaus Kirsten^c, Gerald Cleaver^d, and Qin Sheng^c

^a Institute for Advanced Physics & Mathematics,

Zhejiang University of Technology, Hangzhou, 310032, China

^b GCAP-CASPER, Physics Department, Baylor University, Waco, TX 76798-7316, USA

^c GCAP-CASPER, Mathematics Department, Baylor University, Waco, TX 76798-7328, USA

^d EUCOS-CASPER, Physics Department, Baylor University, Waco, TX 76798-7316, USA

(Dated: July 2, 2022)

Loop quantum cosmology (LQC) provides an elegant resolution of the classical big bang singularity by a quantum bounce in the deep Planck era. The evolutions of the flat Friedmann-Lemaitre-Robertson-Walker (FLRW) background and its linear scalar and tensor perturbations are universal during the pre-inflationary phase. In this period the potentials of the perturbations can be well approximated by a Pöschl-Teller (PT) potential, from which we find analytically the mode functions and then calculate the Bogoliubov coefficients at the onset of the slow-roll inflation, valid for any inflationary models with a single scalar field. Matching them to those given in the slow-roll inflationary phase, we investigate the effects of the quantum bounce on the power spectra and find unique features that can be tested by current and forthcoming observations. In particular, fitting the power spectra to the Planck 2015 data, we find that the universe must have expanded at least 132 e-folds from the bounce until now.

Introduction.—The paradigm of cosmic inflation has achieved remarkable successes in solving several problems of the standard big bang cosmology and predicting the primordial perturbation spectra whose evolutions explain both the formation of the large scale structure of the universe and the small inhomogeneities in the cosmic microwave background (CMB) [1]. Now they are matched to observations with unprecedented precisions [2–4]. However, such successes are contingent on the understanding of physics in much earlier epochs when temperatures and energies were about Planck scales. This leads to several conceptual issues. For example, the inflation in general begins at an energy scale not far from the Planck energy and the underlying quantum field theory on classical spacetime becomes unreliable for a large class of inflationary models [5]. In addition, insisting on the use of classical general relativity (GR) to describe the inflationary process will inevitably lead to an initial singularity [6]. Yet, the inflation paradigm usually ignores the pre-inflation dynamics and sets all the initial conditions at the onset of the slow-roll inflation.

All these issues mentioned above are closely related to the fact that we are working in the regime where classical GR is known to break down. One believes that new physics in this regime - a quantum theory of gravity, will provide a completed description of inflation as well as its pre-inflation dynamics. LQC is one such theory that offers a framework to address such issues, in which the inflation scenarios can be extended to a selfconsistent theory from the onset of the slow-roll inflation back to the Planck scale [7–9]. Remarkably, the dominating quantum geometry effects of LQC at the Planck scale provide a natural resolution of the standard big bang singularity (See [10-12] and references therein). In such a picture, the singularity is replaced by a non-singular quantum bounce, and the universe that starts at the bounce can eventually evolve to the desired slow-roll inflation [13–20]. An important question now is whether the quantum bounce could leave any observational signatures to current/forth-coming observations, so LQC can be placed directly under tests. The answer to this question is affirmative. In fact, with some reasonable assumptions, the deformed algebra approach seems to be already ruled out by current observations [18]. In general, there are mainly two different ways to implement cosmological perturbations in the framework of LQC, the *dressed metric* and *deformed algebra approaches* [10–12]. In both approaches, the primordial perturbations with quantum gravitational effects have been intensively studied *numerically* [8, 9, 16–20].

One of our purposes in this Letter is to present an *an*alytical analysis of the effects of the quantum bounce on the evolution of both background and spectra of scalar and tensor perturbations, in the framework of the dressed metric approach [7-9]. Our studies show that: (a) The evolutions of the background and the scalar and tensor perturbations are all universal and independent of the slow-roll inflationary models in the pre-inflation phase. (b) During this phase the potentials of the scalar and tensor perturbations can be well approximated by an effective PT potential, for which analytic solutions of the mode functions are known, whereby the Bogoliubov coefficients at the onset of the slow-roll inflation can be read off explicitly and given by (8), valid for all slow-roll inflationary models and showing that particle creations occur generically before the onset of the slow-roll inflation. (c) Oscillations always happen in the power spectra, and their phases for both scalar and tensor perturbations are same, in contrast to other theories of quantum gravity [5, 21]. (d) Fitting the power spectra to the Planck 2015 temperature (TT+lowP) and polarization (TT, TE, EE+lowP) data [4], we find the lower bound for $N_{tot} \equiv a_0/a_B > 132 \ (95\% \ C.L.),$ where a_B and a_0 denote the expansion factor at the bounce and current time,

respectively. Details of the calculations will be reported elsewhere [22].

Quantum Bounce.—In LQC, the semi-classical dynamics of a flat FLRW universe with a single scalar field ϕ is described by [7–9],

$$H^{2} = 8\pi\rho \left(1 - \rho/\rho_{\rm c}\right) / (3m_{\rm Pl}^{2}), \tag{1}$$

$$\ddot{\phi} + 3H\dot{\phi} + V_{,\phi} = 0, \qquad (2)$$

where $H \equiv \dot{a}/a$ is the Hubble parameter, a dot denotes the derivative with respect to the cosmic time t, and ρ_c is the maximum energy density, with $\rho \equiv \phi^2/2 + V(\phi) \leq \rho_c$. Eq.(1) shows that the big bang singularity now is replaced by a non-singular quantum bounce at $\rho = \rho_c$ [cf. Fig.1]. The background evolution has been extensively studied, and one of the main results is that, followed the bounce, a desired slow-roll inflation phase is almost inevitable [10, 14, 15, 19]. In this Letter, we will focus on the case that the kinetic energy dominates at the bounce, as a potential dominated bounce is either not able to produce the desired slow-roll inflation or leads to a large amount of e-folds of expansion. In the latter all the observational information of the bounce is washed out and the resulted perturbations are the same as those given in GR, which is out of our current interest. Then, from Eq.(2) we find $\phi(t) = \sqrt{2\rho_c} (a/a_B)^{-3}$, where $a_B \equiv a(t_B)$. Without loss of the generality, we set $t_{\rm B} = 0$ hereafter. Then, from Eq.(1) we find

$$a(t) = a_{\rm B} \left(1 + \gamma_B t^2 / t_{\rm Pl}^2 \right)^{1/6}, \qquad (3)$$

where $\gamma_B \equiv 24\pi\rho_c/m_{\rm Pl}^4$, and $t_{\rm Pl}$ denotes the Planck time. In Fig. 1 we display the above analytical solution and the equation of state $w_{\phi} \equiv (\dot{\phi}^2 - 2V(\phi))/(\dot{\phi}^2 + 2V(\phi))$, together with several numerical ones for different $V(\phi)$, from which one can see that the universe experiences three different phases: bouncing $(t_B \leq t/t_{Pl} \lesssim 10^4)$, transition $(10^4 \lesssim t/t_{Pl} \lesssim 10^5)$, and slow-roll inflation $(t/t_{Pl} \gtrsim 10^5)$. At $t \simeq 10^4 t_{Pl}$ the kinetic energy starts to decrease and is soon taken over by $V(\phi)$, whereby the slow-roll inflation starts. During the bouncing phase, a(t) is universal. This is because $V(\phi)$ remains very small and the kinetic energy is dominant during this whole phase. For example, for n = 2, we find $V(\phi)/m_{\rm Pl}^4 \in (2 \times 10^{-11}, 4.5 \times 10^{-11})$; for n = 1/3, $V(\phi)/m_{\rm Pl}^4 \in (9 \times 10^{-12}, 1.2 \times 10^{-11})$; and for the Starobinsky potential, $V(\phi)/m_{\rm Pl}^4 \in (7 \times 10^{-13}, 7.3 \times 10^{-13})$.

Primordial Power Spectra. — The linear perturbations in the dressed metric approach [7, 8] were studied numerically in detail with the inflationary potential $V(\phi) = m^2 \phi^2/2$ [9]. In this Letter, our goals in the studies of these spectra are two-folds: First, study them analytically, and provide their explicit expressions. Second, show that they are universal, and independent of the choices of the slow-roll inflation potentials. This follows directly the universality of the evolution of a(t) during this phase. To show this, let us start with the scalar and tensor perturbations [7–9],

$$\mu_k^{(s,t)}(\eta)'' + \left(k^2 - \frac{a''}{a} + U^{(s,t)}(\eta)\right)\mu_k^{(s,t)}(\eta) = 0, \ (4)$$

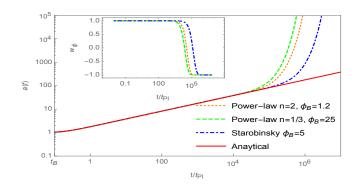


FIG. 1. Evolutions of a(t) and $w_{\phi} \equiv p_{\phi}/\rho_{\phi}$ for the powerlaw and Starobinsky potentials, $V(\phi) = \frac{1}{2}m^{4-n}\phi^n$, $V(\phi) = \frac{3}{4}M^2M_{\rm Pl}^2(1-e^{-\sqrt{2/3}\phi/M_{\rm Pl}})^2$. Solution (3) is also shown. We choose $m_{\rm Pl} = 1, m = 1.3 \times 10^{-6}$ for $n = 2, m = 1.1 \times 10^{-3}$ for n = 1/3, and $M = 2.5 \times 10^{-6}$ for the Starobinsky potential.

where $U^{(s)}(\eta) \equiv a^2 \left(f^2 V(\phi) + 2 f V_{,\phi}(\phi) + V_{,\phi\phi}(\phi) \right)$, $U^{(t)}(\eta) = 0$, with $\mathfrak{f} \equiv \sqrt{24\pi G} \dot{\phi}/\sqrt{\rho}$. $\mu_k^{(s,t)}(\eta)$ denote the Mukhanov-Sasaki variables with $\mu_k^{(s)}(\eta) = z_s \mathcal{R}$ and $\mu_k^{(t)}(\eta) = ah_k/2$, where \mathcal{R} denotes the comoving curvature perturbations, h_k the tensor perturbations, and $z_s \equiv a\dot{\phi}/H$. A prime denotes the derivative with respect to the conformal time $\eta(t) = \int_{t_{\text{end}}}^t dt'/a(t')$, where t_{end} is the time when the inflation ends. Near the bounce, $U^{(s)}(\eta)$ is negligible [8, 9, 22]. During the transition phase, ρ drops down to about $10^{-12}\rho_c$, and $(a''/a - U^{(s)}(\eta)) \rightarrow z''_s/z_s$, so the perturbations reduce precisely to those of GR [8, 11].

The evolutions of the perturbations depend on both background and wavenumber k. As we consider only the kinetic energy dominated bounce, both scalar and tensor perturbations follow the same equation of motion during the bouncing phase $(t/t_{Pl} \leq 10^4)$. In this case, the term a''/a in Eq.(4) defines a typical radius $\lambda = \sqrt{a/a''}$ for a'' > 0, which plays the same role as that of the comoving Hubble radius $L_H = (aH)^{-1}$ often used in GR. However, for a better understanding, we find that here it is more proper to use a/a'', as shown schematically in Fig. 2. For example, when the modes are inside the radius $(1/k^2 < \lambda^2)$, the solution of Eq.(4) is of the form, $\sim e^{\pm i \int \sqrt{k^2 - a''/a} d\eta}$. When the modes are outside of the "horizon" (radius) $(1/k^2 > \lambda^2)$, it is of the form of $e^{\pm \int \sqrt{a^{\prime\prime}/a - k^2} d\eta}$. The term $a^{\prime\prime}/a$ has its maximum at the bounce, $a''/a|_{t=0} = a_{\rm B}^2 \gamma_B m_{\rm Pl}^2/3$, which defines a typical scale $k_{\rm B} = \sqrt{\gamma_B/3} a_{\rm B} m_{\rm Pl}$ (the blue solid curve in Fig. 2), so we can use it to classify different modes. Some modes with large values of $k^2 \gg k_{\rm B}^2$ (the region below the low (orange) dashed line in Fig. 2) are inside the horizon all the time until it exits the Hubble horizon during the slowroll inflation. Some of the modes with smaller $k^2 \ll k_{\rm B}^2$ (the region above the upper (green) dashed line in Fig. 2) exit and re-enter the horizon during the bouncing process, and will finally re-exit the Hubble horizon during the slow-roll inflation. Since the modes with $k \gg k_{\rm B}$ are

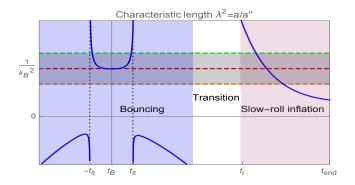


FIG. 2. Schematic plot of a/a'', where $a''/a|_{t=t_{s,i}} = 0$ with $t_s \simeq 0.2t_{Pl}$, $t_i \simeq 10^5 t_{Pl}$. For $t_s \leq t < t_i$, a/a'' < 0, and during the slow-roll inflation, $a/a'' = L_H^2/2$. a(t) can be analytically extended to a contracting phase $t < t_B$.

inside the horiozn during the whole pre-inflation phase, they will have the same power-law spectra as those given in GR [1]. We are interested in the modes with $k \simeq k_{\rm B}$ (the shaded region in Fig. 2). However, the perturbations for these modes have different behaviors when they are inside and outside the horizon, which makes Eq.(4) extremely difficult to be studied analytically.

In this Letter, we first present an analytical solution of Eq.(4) by using an effective Pöschl-Teller (PT) potential. To this goal, let us first consider the quantity,

$$V(\eta) \equiv \frac{a''}{a} = a_{\rm B}^2 \frac{\gamma_B m_{\rm Pl}^2 (3 - \gamma_B t^2 / t_{\rm Pl}^2)}{9(1 + \gamma_B t^2 / t_{\rm Pl}^2)^{5/3}}.$$
 (5)

If we consider Eq.(4) as the Schrödinger equation, then $V(\eta)$ serves as an effective barrier during the bouncing phase. Such a potential can be approximated by a PT potential for which we know the analytical solution,

$$V_{\rm PT}(\eta) = V_0 \cosh^{-2} \alpha (\eta - \eta_{\rm B}), \qquad (6)$$

where $V_0 = a_{\rm B}^2 \gamma_B m_{\rm Pl}^2/3$ and $\alpha^2 = 2a_{\rm B}^2 \gamma_B m_{\rm Pl}^2$. From Fig.3 we can see that $V_{PT}(\eta)$ mimics $V(\eta)$ very well. Introducing x and $\mathcal{Y}(x)$ via $x(\eta) = 1/(1 + e^{-2\alpha(\eta - \eta_{\rm B})})$, $\mathcal{Y}(x) = [x(1-x)]^{ik/(2\alpha)} \mu_k(\eta)$, we find that Eq.(4) reduces to, $x(1-x)\mathcal{Y}'' + [a_3 - (a_1 + a_2 + 1)x]\mathcal{Y}' - a_1a_2\mathcal{Y} = 0$, where $\mathcal{Y}' \equiv d\mathcal{Y}/dx$, $a_1 \equiv 1/2 + \sqrt{\alpha^2 - 4V_0}/(2\alpha) - ik/\alpha$, $a_2 \equiv 1/2 - \sqrt{\alpha^2 - 4V_0}/(2\alpha) - ik/\alpha$, $a_3 \equiv 1 - ik/\alpha$. This equation is the standard hypergeometric equation, and its general solution is,

$$\mu_k^{(\text{PT})}(\eta) = a_k x^{ik/(2\alpha)} (1-x)^{-ik/(2\alpha)} \times {}_2F_1(a_1 - a_3 + 1, a_2 - a_3 + 1, 2 - a_3, x) + b_k [x(1-x)]^{-ik/(2\alpha)} {}_2F_1(a_1, a_2, a_3, x).$$
(7)

Here a_k and b_k are two integration constants to be determined by the initial conditions. To impose them, let us first specify the initial time. A natural choice is right at the bounce, at which the initial state can be constructed as the *fourth-order adiabatic vacuum* [7, 8]. While such constructions work well for large k, however, ambiguity remains for modes with $k < k_{\rm B}$ [8]. The another

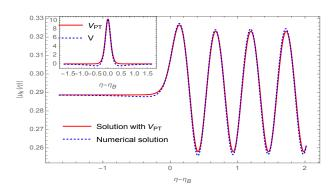


FIG. 3. The potentials (5) and (6) and their corresponding solutions μ_k 's, with $a_{\rm B} = 1 = m_{\rm Pl}$.

choice that has been frequently used is the remote past [9, 16–19, 24]. In this Letter, we shall follow the latter, as the main conclusions will not depend on the choice, as shown in [9, 23]. Then, we find $a_k = 0$, $b_k = e^{ik\eta_{\rm B}}/\sqrt{2k}$. It must be noted that $\mu_k^{(\text{PT})}(\eta)$ of Eq.(7) and the above initial conditions are valid for any value of k. In particular, at the bounce it reduces to the one obtained in [8] with the *fourth-order adiabatic vacuum* for large $k > k_{\rm B}$. This further confirms our above choice. In Fig.3 we compare our analytical approximate solution with the numerical (exact) one (4), which shows that they match extremely well during the bouncing phase. After this period, the universe soon sets to slow-roll inflation, and the mode functions of tensor and scalar perturbations are the well-known solutions given in GR [1]. When all the relevant modes are inside the Hubble horizon ($t < t_i$) as shown in Fig.2), they take the asymptotical form [1], $\mu_k^{(s,t)}(\eta) \simeq \left(\alpha_k e^{-ik\eta} + \beta_k e^{ik\eta}\right)/\sqrt{2k}, \ (t < t_i).$ In GR, one imposes the BD vacuum at the onset $t = t_i$ of the slow-roll inflation, i.e., $\alpha_k = 1$, $\beta_k = 0$, which leads to the standard power-law spectra. However, due to the quantum gravitational effects, β_k now does not vanish generically. To see this, we need to match the GR solution to the one of Eq.(7). Taking the limit $t/t_{Pl} \gg 1$ of Eq.(7) and then comparing it with the GR solution we find

$$\alpha_k = \Gamma(a_3)\Gamma(a_3 - a_1 - a_2) / [\Gamma(a_3 - a_1)\Gamma(a_3 - a_2)],$$

$$\beta_k = e^{2ik\eta_{\rm B}}\Gamma(a_3)\Gamma(a_1 + a_2 - a_3) / [\Gamma(a_1)\Gamma(a_2)], \quad (8)$$

where a_n are constants appearing in Eq.(7). This represents one of our main results. When $k \simeq k_B$ we find that $|\beta_k|^2 \simeq 10$. That is, particles of such modes were created during the bouncing phase. However, such creation will not alter (significantly) the evolution of the background, nor the perturbations during the slow-roll inflation period, as shown explicitly in [8]. Then, from Eq.(7) we obtain $\mathcal{P}_{LQC}^{(s,t)}(k) = |\alpha_k + \beta_k|^2 \mathcal{P}_{GR}^{(s,t)}(k) \equiv (1 + \delta_{\mathcal{P}}) \mathcal{P}_{GR}^{(s,t)}(k)$, where

$$\delta_{\mathcal{P}} \equiv \left[1 + \cos\left(\frac{\pi}{\sqrt{3}}\right)\right] \operatorname{csch}^2\left(\frac{\pi k}{\alpha}\right)$$

$$+\sqrt{2}\cos\left(\frac{\pi}{\sqrt{3}}\right)\sqrt{\cos\left(\frac{\pi}{\sqrt{3}}\right) + \cosh\left(\frac{2\pi k}{\alpha}\right)} \times \operatorname{csch}^{2}\left(\frac{\pi k}{\alpha}\right)\cos\left(2k\eta_{\mathrm{B}} + \varphi_{k}\right),\tag{9}$$

which denotes the deviations of the power spectra from $\mathcal{P}_{GR}^{(s,t)}(k)$ [1]. Here φ_k is constant, given explicitly in [22]. It is remarkable to note that, although it is well-known that quantum gravitational effects often lead to oscillations [5], in LQC the oscillating phases for both scalar and tensor perturbations are the same. In Eq.(9), the second term is oscillating very fast and can be ignored observationally [7–9]. On the other hand, the first term, proportional to $\operatorname{csch}^2(\pi k/\alpha)$, decreases exponentially as k increases. In other words, the power spectra get enhanced (reduced) exponentially for small (large) k. The modes $k \simeq k_{\rm B}$, of the Planck scale at the bounce, are initially inside the radius defined by $\lambda = \sqrt{|a/a''|}$, and then leave and re-enter it during the bouncing phase. The modes with $k \gg k_{\rm B}$ are always inside the radius before they leave the Hubble horizon during the slow-roll inflation, thus they finally lead to a standard power spectrum.

It should be also noted that the solution with the PT potential is not valid for the modes with a very small wavenumber k where $k \ll |a''/a|$ holds all the time during the bouncing phase. For these modes, if we ignore the k^2 term in Eq.(4), the solution can be approximated by $\mu_k(\eta) \simeq a_k a(\eta) + b_k/a(\eta)$ [16]. However, these modes are out of our interest, as they currently are still outside of the observable universe.

Observational Constraints. — The quantum corrections (9) are k-dependence and expected to be constrained by observations. In the following, we perform the CMB likelihood analysis by using the Planck 2015 data [4], with the CMCM code developed in [25]. We assume the flat cold dark matter model with the effective number of neutrinos $N_{\rm eff}$ = 3.046 and fix the total neutrino mass $\Sigma m_{\nu} = 0.06eV$. We also write $\mathcal{P}_{\rm GR}^{(s,t)}(k) = A_{(s,t)}(k/k_*)^{n_{\rm inf}^{(s,t)}}$, where $k_*(=0.05 {\rm Mpc}^{-1})$ denotes the pivot scale, $n_{\rm inf}^{(s)} = n_s - 1$ and $n_{\rm inf}^{(t)} = n_t$. We vary the seven parameters, $\Omega_{\rm b}h^2, \Omega_{\rm c}h^2, \tau, \Theta_s, n_s, A_s, k_{\rm B}/a_0$ [26]. Marginalizing other parameters, we find that $k_{\rm B}/a_0$ is constrained by the Planck TT+lowP (Planck TT,TE,EE+lowP) to $k_{\rm B}/a_0 < 3.1 \times 10^{-4} {\rm Mpc}^{-1}$ at When we consider the ra-95% C.L [cf. Fig.**4**]. tio $r = A_{(t)}/A_{(s)}$, the Planck TT+lowP (Planck TT,TE,EE+lowP) data yields $k_{\rm B}/a_0 < 3.2 \times 10^{-4} {\rm Mpc}^{-1}$ at 95% C.L. Then, this upper bound can be translated into the constraint on the total e-folds $N_{\rm tot} \equiv a_0/a_B >$ 132 (95% C.L.), where we have taken $\rho_{\rm c} = 0.41 m_{\rm Pl}^4$ [7, 8]. This in turn leads to a lower bound $\delta N_* >$ $N_{\rm tot} - N_* - N_{\rm after}$, where $\delta N_* \equiv a_*/a_B$, $N_* \equiv a_{\rm end}/a_*$, and $N_{\text{after}} \equiv a_0/a_{\text{end}}$, where a_* denotes the expansion factor at the moment that our current Horizon exited the Hubble horizon during the slow-roll inflation, and a_{end} is

that of the end of inflation. Taking $N_* \simeq 60 \simeq N_{\text{after}}$, we find $\delta N_* \gtrsim 12$.

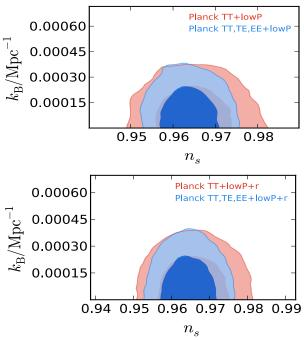


FIG. 4. Observational constraints for $(n_s, k_{\rm B}/{\rm Mpc}^{-1})$ at 68% and 95% C.L. by using Planck 2015 TT+lowP and TT, TE, EE+lowP data with $a_0 = 1$. The upper panel only considers the scalar spectrum, while the bottom includes the tensor.

Conclusions.—In this Letter, we analytically studied the evolutions of the background and linear scalar and tensor perturbations of the FLRW universe in LQC within the framework of the dressed metric approach [7– 9], and found that in the pre-inflationary phase, dominated by the kinematic energy of the inflaton, they are universal and independent of the slow-roll inflationary models [cf. Fig.1, Eqs.(3) and (9)]. Imposing the BD vacuum in the remote past, we obtained the Bogoliubov coefficients (8) at the onset of the slow-roll inflation, which shows clearly that during the pre-inflaitonary phase, particles are generically created $(\beta_k|_{t=t_i} \neq 0)$. This is in contrast to GR, in which the BD vacuum $(\beta_k|_{t=t_i} = 0)$ is usually imposed at the onset [1]. Therefore, by measuring the k-dependence of the power spectra, one can directly test LQC. Fitting the power spectra to the Planck 2015 temperature (TT+lowP) and polarization (TT,TE,EE+lowP) data, we found the lower bound for $N_{\text{tot}} \equiv a_0/a_B > 132$ (95% C.L.), that is, to be consistent with observations, the universe must expand at least 132 e-folds from the bounce until now.

Acknowledgements.— We would like to thank M. Sasaki and W. Zhao for valuable comments and suggestions. This work is supported in part by Ciencia Sem Fronteiras, Grant No. 004/2013 - DRI/CAPES, Brazil (A.W.); Chinese NSFC Grants, Nos. 11375153 (A.W.), 11047008 (T.Z.), 11105120 (T.Z.), and 11205133 (T.Z.).

- A.H. Guth, Phys. Rev. D23, 347 (1981); A.A. Starobinsky, Phys. Lett. B 91, 99 (1980); K. Sato, Mon. Not. R. Astron. Soc. 195, 467 (1981); D. Baumann, arXiv: 0907.5424.
- [2] E. Komatsu *et al.* (WMAP Collaboration), Astrophys.
 J. Suppl. Ser. **192**, 18 (2011); D. Larson *et al.* (WMAP Collaboration), Astrophys. J. Suppl. Ser. **192**, 16 (2011).
- [3] P. Ade *et al.* (PLANCK Collaboration), A&A 571, A22 (2014) [arXiv:1303.5082].
- [4] P. A. R. Ade et al. (PLANCK Collaboration), arXiv:1502.02114.
- [5] R.H. Brandenberger, arXiv:hep-th/9910410; J. Martin and R.H. Brandenberger, Phys. Rev. D63, 123501 (2001).
 R.H. Brandenberger and J. Martin, Trans-Planckian issues for inflationary cosmology, Class. Quantum. Grav. 30, 113001 (2013).
- [6] A. Borde and A. Vilenkin, Phys. Rev. Lett. **72**, 3305 (1994);
 A. Borde, A.H. Guth, and A. Vilenkin, Phys. Rev. Lett. **90**, 151301 (2003).
- [7] J. Agullo, A. Ashtekar, and W. Nelson, Phys. Rev. Lett. 109, 251301 (2012); Phys. Rev. D87, 043507 (2013).
- [8] I. Agullo, A. Ashtekar, and W. Nelson, Class. Quantum Grav. **30**, 085014 (2013).
- [9] I. Agullo and N. A. Morris, Phys. Rev. D92, 124040 (2015).
- [10] A. Ashtekar and P. Singh, Class. Quantum Grav.28, 213001 (2011).
- [11] A. Ashtekar and A. Barrau, Class. Quantum Grav. 32, 234001 (2015).
- [12] A. Barrau and B. Bolliet, arXiv:1602.04452.
- [13] A. Astekar and D. Sloan, Phys. Lett. B694, 108 (2010);
 Gen. Relativ. Gravit. 43, 3619 (2011).

- [14] P. Singh, K. Vandersloot, and G. V. Vereshchagin, Phys. Rev. D74, 043510 (2006); J. Mielczarek, T. Cailleteau, J. Grain, and A. Barrau, Phys. Rev. D81, 104049 (2010).
- [15] X. Zhang and Y. Ling, J. Cosmol. Astropart. Phys. 08, 012 (2007); L. Chen and J.-Y. Zhu, Phys. Rev. D92, 084063 (2015).
- [16] B. Bolliet, J. Grain, C. Stahl, L. Linsefors, and A. Barrau, Phys. Rev. D91, 084035 (2015).
- [17] S. Schander, A. Barrau, B. Bolliet, L. Linsefors, and J. Grain, Phys. Rev. D93, 023531 (2016).
- [18] B. Bolliet, A. Barrau, J. Grain, and S. Schander, Phys. Rev. D93, 124011 (2016); J. Grain, arXiv:1606.03271.
- [19] B. Bonga and B. Gupt, Gen. Relativ. Gravit. 48, 1 (2016); Phys. Rev. D93, 063513 (2016).
- [20] J. Mielczarek, Phys. Rev. D81, 063503 (2010); L. Linsefors, T. Cailleteau, A. Barrau, and J. Grain, Phys. Rev. D87, 107503 (2013); J. Mielczarek, J. Cosmol. Astropart. Phys. 11, 011 (2008).
- [21] T. Zhu, A. Wang, K. Kirsten, G. Cleaver, and Q. Sheng, Phys. Rev. D93, 123525 (2016).
- [22] T. Zhu, A. Wang, K. Kirsten, G. Cleaver, and Q. Sheng, in preparation (2016).
- [23] I. Agullo, W. Nelson, and A. Ashtekar, Phys. Rev. D91, 064051 (2015).
- [24] E. Wilson-Ewing, Class. Quant. Grav. 29, 215013 (2012); JCAP 03, 026 (2013).
- [25] Y.-G. Gong, Q. Wu, and A. Wang, Astrophys. J. 681, 27 (2008).
- [26] T. Zhu, A. Wang, G. Cleaver, K. Kirsten, Q. Sheng, and Q. Wu, Astrophys. J. Lett. 807, L17 (2015).