Infrared Interferometry and AGNs: Parsec-scale Disks and Dusty Outflows

Leonard Burtscher^a, Sebastian Hönig^b, Walter Jaffe^c, Makoto Kishimoto^d, Noel Lopez-Gonzaga^c, Klaus Meisenheimer^e, Konrad R. W. Tristram^f,

^a Max-Planck-Institut f
ür extraterrestrische Physik, Gie
ßenbachstr. 1, 85748 Garching, Germany

 b School of Physics & Astronomy, University of Southampton, Southampton SO17 1BJ, UK

^c Sterrewacht Leiden, Niels Bohrweg 2, 2333 CA Leiden, The Netherlands

 d Kyoto Sangyo University, Kamigamo-motoyama, Kita-ku, Kyoto 603-8555, Japan

^e Max-Planck-Institut für Astronomie, Königstuhl 17, 69117 Heidelberg, Germany

^f European Southern Observatory, Alonso de Córdova 3107, Vitacura, Santiago, Chile

ABSTRACT

The "torus" is the central element of the most popular theory unifying various classes of AGNs, but it is usually described as "putative" because it has not been imaged yet. Since it is too small to be resolved with single-dish telescopes, one can only make indirect assumptions about its structure using models. Using infrared interferometry, however, we were able to resolve the circum-nuclear dust distributions for several nearby AGNs and achieved constraints on some further two dozen sources. We discovered circum-nuclear dust on parsec scales in all sources and, in two nearby sources, were able to dissect this dust into two distinct components. The compact component, a very thin disk, appears to be connected to the maser disk and the extended one, which is responsible for most of the mid-IR flux, is oriented perpendicularly to the circum-nuclear gas disks. What may come as a surprise when having in mind the standard unification cartoon actually connects well to observations on larger scales. Optically thin dust in the polar region, perhaps driven by a disk wind, could solve both the scale height problem of the torus and explain the missing anisotropy in the mid-IR - X-ray relation.

Keywords: Interferometry, VLTI, MIDI, galaxies: nuclei, galaxies: Seyfert, galaxies: active

1. INTRODUCTION

Optical spectra of active galactic nuclei (AGNs) can be classified into two distinct types depending on whether or not broad permitted emission lines are seen (Fig. 1). A Seyfert 1 (1.2, 1.5, 1.8, 1.9 or 1i) is an AGN where broad emission lines are detected (at variable strengths and wavelengths) while a Seyfert 2 galaxy does not show detectable broad emission lines. Since it has been observed that Seyfert 1 galaxies are more often seen face-on than Seyfert 2 galaxies, it has been speculated that obscuration by circum-nuclear dust may be responsible for the observed dichotomy.² Strong support has been given to the idea when Antonucci & Miller showed in 1985³ that broad lines are seen in the polarized light of the nearby prototypical Seyfert 2 galaxy NGC 1068. They interpreted these as scattered light from the intrinsic "Seyfert 1" nucleus of the source whose line of sight is blocked off by a geometrically and optically thick dusty disk, that was later⁴ dubbed "torus". This unification of Seyfert 1 and 2 galaxies by means of a dusty torus is a very popular idea and much research has been devoted to observe and model this dust distribution. We refer to Netzer 2015⁵ for a comprehensive recent review of AGN unification and will focus here on the contributions from infrared interferometry[†].

The question of whether the "unification" model holds, has also implications for our understanding of the evolution of galaxies in general. A popular idea posits that mergers produce AGNs of high luminosity, i.e. quasars, which are thought to be first in an obscured and later in an unobscured phase.^{8,9} Such an evolutionary

^{*}burtscher@mpe.mpg.de

[†]More specifically, we will focus on long-baseline interferometry. We note that there are also two publications applying speckle interferometry on the nearby prototyptical AGN NGC 1068 in the H and K bands.^{6,7}

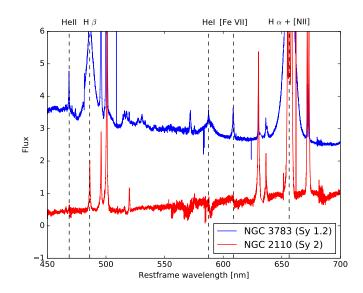


Figure 1: A spectrum of a Seyfert 1 galaxy (blue) and a Seyfert 2 galaxy (red) taken with the VLT/X-SHOOTER instrument as part of the LLAMA survey.¹ Both AGN types show narrow permitted and forbidden emission lines, but only the type 1 AGN also has broad permitted lines and a strong blue continuum. The sub-classification of Seyfert 1 galaxies (1.2, 1.5, ...) is based on emission line ratios.

scenario may not be applicable for lower luminosity, secularly evolving, systems but it is clear that the circumnuclear gas and dust must play a key role in regulating the feeding of the AGN. A physical understanding of this region is therefore essential for grasping the effects AGN activity may have on the evolution of their host galaxies.

The "torus" picture and models based on that picture have been successful in explaining a number of observations including the detection of polarized broad lines,¹⁰ the collimation of ionization cones,¹¹ its correspondence with the fraction of obscured sources¹² and the overall SED from the near- to far-infrared.¹³

On the other hand, recent observations have also raised some questions. It is, for example, unclear whether ionization cones necessarily have to be collimated by the torus.¹⁴ Also, the detection of "true" type 2 objects, while rare, shows that some AGNs may not have a broad-line emitting region altogether¹⁵ and modeling of the integrated "torus" SEDs (and later also of interferometric visibilities) have shown that the "tori" of type 2 Seyfert galaxies intrinsically have a higher covering factor and a larger number of dust-containing gas clumps.^{16–18} These results already rule out the strictest (and astrophysically questionable) versions of "unification" requiring an identical "torus" in every AGN.

It it also challenging to explain the small, if any, anisotropy in the mid-IR emission from the "torus" at a given X-ray luminosity: Type 1 and type 2 AGNs essentially follow the same mid-IR–X-ray relation from low to high luminosities.^{19–22} Apart from these observational complications, it is also unclear theoretically how a geometrically thick torus should exist dynamically in a disk configuration. If the dust were smoothly distributed and thermal random motion provided support against gravity, the large temperatures involved would immediately destroy the dust. The dust therefore has to be organized in clumps.²³ What stabilizes these clumps against the surrounding medium or if they are stable at all is still an open question.

Much of the uncertainty about the geometry and dynamics of the "torus" comes from the fact that the circum-nuclear dust in AGNs is usually unresolved in single-dish high-resolution images²⁴ – a deficiency that infrared interferometry has partly solved in the last decade.

Reference	Interferometer	#	summary of result
Swain et al. 2003^{25}	KI	1	Marginally resolved emission in NGC 4151
Wittkowski et al. 2004^{26}	VINCI	1	Low near-IR visibility for NGC 1068 argues for two-component model
Jaffe et al. 2004^{27}	MIDI	1	Resolved two components of warm and hot dust in NGC 1068
Poncelet et al. 2006^{28}	MIDI	1	Re-analysis of the Jaffe et al. 2004 MIDI data, find no hot dust
Meisenheimer et al. 2007^{29}	MIDI	1	Nucleus of Centaurus A: a dusty disk and synchrotron emission
Tristram et al. 2007^{30}	MIDI	1	Two-component structure of nuclear dust in Circinus, disk component is warm and co-aligned with maser disk
Beckert et al. 2008^{31}	MIDI	1	Nuclear dust in NGC 3783 consistent with clumpy torus model
Kishimoto et al. $2009a^{32}$	MIDI & KI	4	Evidence for a common radial structure in AGN tori
Raban et al. 2009^{33}	MIDI	1	Two-component structure of nuclear dust in NGC 1068, disk component is hot and co-aligned with maser disk
Tristram et al. 2009^{34}	MIDI	8	Mid-IR sizes roughly scale with \sqrt{L} , no clear distinction
			between type 1 and type 2 sources
D 1 200035	MIDI	4	The nuclear dust in the Seyfert 1 galaxy NGC 4151 has similar
Burtscher et al. 2009^{35}	MIDI	1	properties as in Seyfert 2 galaxies
			Interferometrically derived near-IR radii are slightly larger than
Kishimoto et al. $2009b^{36}$	KI	4	reverberation-based radii and therefore likely probing the
			sublimation radius
Pott et al. 2010^{37}	KI	1	No change in near-IR size of circum-nuclear dust in NGC 4151
	ΛI	T	despite variable luminosity
Burtscher et al. 2010^{38}	MIDI	1	New mid-IR visibilities of Cen A do not fit well to a dust disk
Kishimoto et al. $2011a^{39}$	KI	8	Sublimation radius scales with \sqrt{L}
Tristram & $_{40}$	MIDI	10	Differences in mid-IR sizes between type 1 and type 2 sources,
Schartmann 2011		10	expected from models, are not seen observationally.
Kishimoto et al. $2011b^{41}$	MIDI	6	Half-light radius in the mid-IR independent of luminosity
Weigelt et al. 2012^{42}	AMBER	1	Marginally resolved near-IR emission in NGC 3783
Hönig et al. 2012^{43}	MIDI	1	Majority of mid-IR emission originates from optically thin dust
-		1	in the polar region in NGC 424 and is part of the outflow
Hönig et al. 2013^{44}	MIDI	1	Detection of dust in the polar region of NGC 3783
			MIDI AGN Large Programme results: half-light radius in the
Burtscher et al. 2013^{45}	MIDI	23	mid-IR scales with luminosity, but with large scatter;
Kishimoto et al. 2013^{46}	KI	7	tori show a large diversity in intrinsic structure
			Evidence for a receding dust sublimation region in NGC 4151
			Updated model for the Circinus galaxy including data from
Tristram et al. 2014^{47}			shorter AT baselines; two-component structure confirmed with
	MIDI	1	larger structure in the polar direction; SED model predicts
			sub-mm flux precisely as measured with ALMA;
			no evidence for large amounts of cold gas
Lopez-Gonzaga et al. 2014 ⁴⁸	MIDI	1	Updated model for NGC 1068 including data from shorter
	MIDI	1	AT baselines; two component structure confirmed with
			larger structure in the polar direction
Lopez-Gonzaga et al. 2016 ¹⁸	MIDI	0.0	Modeling shows that the observed (u, v) coverages only allow
	MIDI	23	to detect elongations in $7/23$ sources.
			5/7 are found to be significantly elongated, all in polar direction.

 5/7 are found to be significantly elongated, all in polar direction

 Table 1: Summary of all publications using long-baseline interferometry for studying AGNs (either data publication or new analysis). The third column gives the number of sources involved in the particular study.

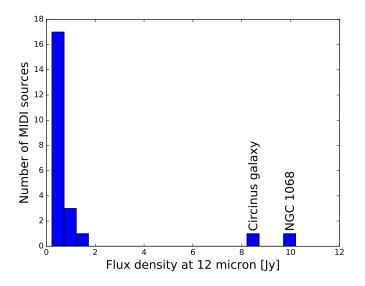


Figure 2: Histogram of the total 12 μ m fluxes of AGNs successfully observed with MIDI. Compared to the two moderately bright sources, NGC 1068 and the Circinus galaxy, all other sources are about a factor of ten fainter.

2. INTERFEROMETRIC AGN OBSERVATIONS

Since the first interferometric observation of AGNs in the infrared²⁵ with the Keck Interferometer,⁴⁹ such observations have also been successfully performed with three interferometers at the VLTI: VINCI,^{50,51} MIDI⁵² and AMBER.⁵³ These interferometers have in common that they are sensitive at near- or mid-infrared wavelengths, are assisted by AO systems and that they are fed by large, 8-10m class telescopes.

Observing AGNs by means of infrared interferometry is "hard" because AGNs are not very bright compared to more typical targets of stellar interferometers. For example, NGC 1068 and the Circinus galaxy, the brightest AGNs in the southern sky, offer a flux density of about 10 Jy at 12 μ m, comparable to the faint end of objects usually studied with this method.^{54,55} All other targets are at least about ten times fainter. The situation is even more severe in the near-infrared where the atmosphere changes much more rapidly, requiring much shorter fringe exposures and fast AO performances. In addition, it turned out that the angular size of the structure in the near-infrared was found to be quite small at least for type 1 AGNs where AO works well with the optically bright nucleus. Thus, with the currently available baseline lengths, the near-infrared structure is only marginally resolved, except for NGC 1068 which is the only type 2 AGN successfully observed with near-infrared interferometry so far.

Most AGNs were therefore studied in the mid-infrared with MIDI at the VLTI, which was the only mid-IR interferometer so far that was sensitive enough to observe AGNs. There are, however, a number of technical challenges for studying such faint sources in the thermal infrared, i.e. in the atmospheric window at 8–13 μ m. One of the difficulties in these observations was the fact that the standard visibility calibration is a very noisy quantity for faint mid-infrared sources since it involves comparing the correlated with the uncorrelated flux of the target. The latter is very difficult to measure due to the intense and fast varying background in the mid-infrared, aggravated by the fact that MIDI observes the sky after about 20 reflections on warm mirrors along the VLTI beam train. This can be circumvented by comparing directly the correlated fluxes, which are less sensitive to this noise since the noise is largely uncorrelated. But when comparing fluxes directly, it is necessary to know the stability of the atmospheric transfer function as well as the total flux of the target from a separate, but ideally close-in-time, observation. An additional challenge for the group-delay fringe tracking mechanism of MIDI is that coherence losses start to become a significant problem for a signal-to-noise-ratio (SNR) lower than about 10. This problem was mitigated by measuring the coherence loss on "fake weak" sources (i.e. bright sources mixed with noise) and deriving a correction function to apply to science data. Both of these calibration steps

have been successfully employed for the faint AGNs observed as part of the MIDI AGN Large Programme, $^{45, 56}$ but see also an alternative approach for faint-object calibration with MIDI.⁴¹

3. RESULTS AND DISCUSSION

Until now, about 40 AGNs have been studied at near- and mid-infrared wavelengths with interferometry, leading to a total of 24 refereed papers. A short summary of all these publications is given in Tab. 1 and here below we highlight a few of them and give a more general summary.

3.1 Near-infrared: The dust sublimation radius

Near-infrared interferometry, mostly at the Keck Interferometer, has shown that the majority of the nuclear near-infrared emission originates from thermal radiation of dust at or very close to the sublimation radius³⁶ and that this radius scales with \sqrt{L} , where L is the luminosity of the AGN.³⁹ These sizes are slightly larger than those derived from earlier observations of this region using dust reverberation mapping,⁵⁷ but the discrepancy is likely due to the well-known difference between flux- and response-weighted radii, respectively.³⁶ A similar effect is seen when comparing the H β radii of the broad line region derived from reverberation mapping⁵⁸ and from comparing integrated spectroscopy with photoionization calculations (Schnorr-Müller et al., submitted).

3.2 Mid-infrared: A disk and a wind

3.2.1 The best studied object: The Circinus galaxy

The Circinus galaxy is the ideal target for interferometric observations from Cerro Paranal. It is relatively bright in the mid-IR, highly resolved and, due to its southern declination, offers a nearly circularly symmetric (u, v)coverage allowing to probe many different position angles at various spatial scales. Thanks to its highly resolved structure and its relatively large signal-to-noise ratio, the nuclear mid-infrared flux of the Circinus galaxy has been dissected into three distinct components (see Fig. 3):^{47,59}

- 1. An elongated component of about 2 pc in size, containing the majority ($\sim 80\%$) of the flux. It seems to trace the southern edge of the near-side (north-west) ionization cone which also shows an enhanced flux in optical images.⁶⁰ The observed wavelength-differential (or chromatic) phases observed for the Circinus galaxy can be explained by introducing a strong gradient in the Silicate absorption feature of this component. This is consistent with the orientation of the host galaxy (i.e. the north-west is the near side with lower extinction).
- 2. A highly elongated component of about 1 pc full-width at half-maximum (FWHM). It is oriented roughly perpendicularly to the large component and in the same direction as the emission traced by 22 GHz water masers. We therefore identify it with the highly inclined and warped maser disk, but the proof of this co-location will only come from the next generation of interferometers.
- 3. An unresolved component containing $\sim 5\%$ of the total flux, potentially caused by radiative transfer effects in the dusty warped maser disk (Jud et al., submitted).

A detailed model image and flux decomposition has also been achieved for the only other bright AGN target for MIDI, the prototypical Seyfert 2 galaxy NGC 1068,^{27,33,48} but it suffers from a very unfortunate (u, v)coverage due to its declination near 0°. The usage of the VLTI Sub-Array (VISA), i.e. the smaller Auxiliary Telescopes (ATs), has allowed us to better characterize the extended component in this galaxy and determine its orientation in the polar direction as well. Attempts to use the re-locatable AT baselines to improve the (u, v)coverage also for south-eastern baselines have failed, however, since correlated fluxes in this direction were too low for MIDI to rely on its internal group-delay tracking. Using PRIMA as a fringe tracker for MIDI^{61,62} did not improve the situation since PRIMA was not sensitive enough to track fringes at this (u, v) position either[‡].

[‡]The combination of PRIMA+MIDI worked well for stars, but not for AGNs whose typical nuclear K - N colors are very red: 4–7 magnitudes (mag) for type 1 AGNs and 6–10 mag for type 2 AGNs.⁶³

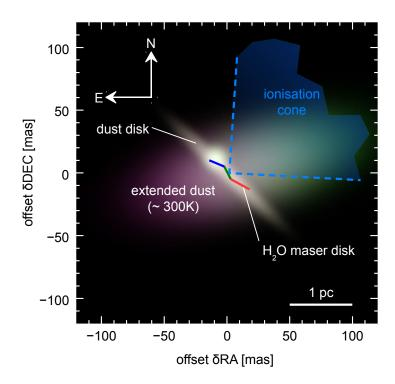


Figure 3: Model image for the VLTI/MIDI visibilities of the Circinus galaxy from Tristram et al. 2014.⁴⁷ The nuclear mid-IR flux is decomposed into three components: a 2-pc long, polar-elongated component with a large Silicate depth gradient (purple-green) contains most of the flux; a disk component (FWHM ~ 1 pc) with a large axis ratio at the same position angle as the warped water maser disk (red–green-blue lines) and some unresolved flux (the bright spot at the blue end of the maser disk).

3.2.2 Extending the sample

Extending the sample of AGNs observed with MIDI proved difficult because the next brightest sources are about ten times fainter than the two sources mentioned above (see Fig. 2). With a typical noise level in the correlated flux of about 0.05 Jy, these sources were observed at signal-to-noise ratios lower than 10 which caused artifacts in the group delay tracking (see above) that needed to be corrected.

Apart from the low fluxes, the sources of this extended sample were also much more compact than expected. For the inner edge of the dust distribution, $r_{\rm in}$, the scaling of the radius with luminosity L is well established (see above and Tab. 1) and follows a \sqrt{L} law over about four orders of magnitude in UV luminosity.³⁶ With the observed flux $F \propto L/D^2$ (D being the distance to the source) and the observed size (angle) of the structure $\theta_{\rm in} \propto r_{\rm in}/D$, the angle the source subtends scales $\propto \sqrt{F}$. If all sources had the same intrinsic structure, we would expect the radius measured in the mid-infrared $\Theta_{\rm MIR}$ to scale similarly $\propto \sqrt{F_{\rm MIR}}$ where $F_{\rm MIR}$ is the observed flux in the mid-infrared. The fainter sources observed with MIDI do, however, not follow such a simple scaling relation. This issue has caused some controversy and led to papers claiming⁴⁰ that the mid-IR size scales with \sqrt{L} , much flatter than this⁴¹ and most recently and with the largest number of sources: that a relation exists but with a large intrinsic scatter.⁴⁵

One way to visualize the observed diversity in *intrinsic* dust structure is to plot the observed visibilities[§] as a function baseline normalized to Circinus, see Fig. 4. This normalization takes into account the expected

[§]Note that we actually observe and model correlated fluxes directly for reasons of better calibratability (see above). The visibilities here are generated from the ratio of the correlated flux and the total flux, where the latter has been observed separately with a single-dish mid-IR instrument, mostly VLT/VISIR.

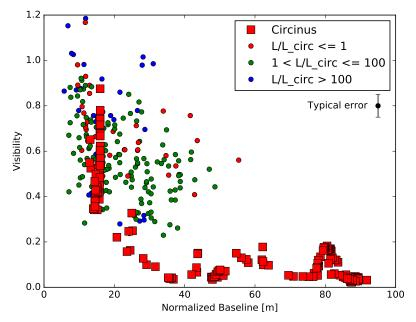


Figure 4: Visibilities of the relatively bright Circinus galaxy compared with the sources of the MIDI AGN Large Programme.⁴⁵ The baselines are normalized to the mid-IR flux of the Circinus galaxy under the expectation that the mid-IR size scales $\propto \sqrt{F}$. The color encodes the mid-IR luminosity of the sources, compared to the mid-IR luminosity of the Circinus galaxy $L_{\rm circ}$. A typical error bar is shown below the legend. It is unclear what causes the large intrinsic diversity of dust structures.

scaling with flux, so that the normalized baseline is given by the observed baseline $\times \sqrt{F/F_{\text{Circinus}}}$. As can be seen, the fainter sources (plotted as small circles) are less well resolved than expected from scaling the Circinus visibilities (large red squares) according to the sublimation radius of dust. Alternatively, one can also look only at the lowest visibility as a function of intrinsic resolution (i.e. resolution scaled to the sublimation radius),⁴⁵ see Fig. 5. This figure shows that the fraction of unresolved source (the "point source fraction") is largely independent of resolution. What drives the intrinsic diversity in the dusty environment of the AGN is not clear yet. The luminosity seems to have only a small effect (see Fig. 4). For the inner radius, a possible scaling with the radio-to-optical luminosity has been explored and a tentative correlation has been found³⁹ indicating that the structure of the circum-nuclear dust could be related to the accretion mechanism on sub-parsec scales.

The reason for the larger scatter in the (normalized) mid-infrared sizes compared to the near-infrared is that the sublimation temperature sets a physical inner boundary while a unique temperature-radius relation does not exist for the warm dust. This is consistent with clumpy torus models that predict a very shallow dependence of brightness temperature with radius (e.g. Fig. 10 in Tristram et al. 2007³⁰).

3.3 Dust in the polar region

Perhaps the most spectacular result from AGN interferometry is the detection of dust in the polar region of several nearby AGNs.^{43,44,47,48} Initially this was interpreted as the hot inner funnel of a clumpy toroidal distribution of dust (some torus models predict 'X' shaped or polar emission from azimuthal, "torus"-like, dust structures).⁴⁷ This interpretation suggested that radiative transfer effects played a large role in the apparent distribution of mid-infrared flux. A new interpretation of the polar emission as optically-thin emission from the sheath of the outflowing ionization cone^{43,44} was supported by a high-resolution SED compiled for the Circinus galaxy. A high-resolution ALMA continuum measurement⁶⁴ agreed extremely well with the flux predicted from modeling the warm dusty structure. This implied that the sub-mm flux is the Rayleigh-Jeans tail of the warm dusty structure and there is not any more cold dust that is hidden in the mid-IR.⁴⁷

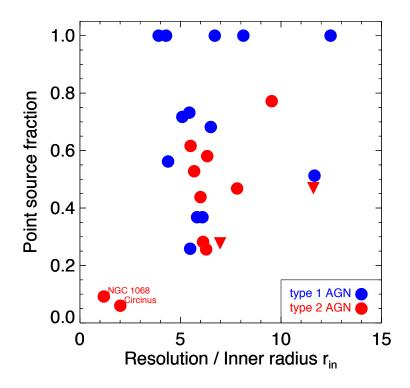


Figure 5: Lowest visibilities ("point source fractions") measured for the sample of 23 AGNs presented in Burtscher et al. 2013.⁴⁵ These visibilities are shown against the intrinsic resolution, i.e. the resolution in terms of the sublimation radius of dust. While the intrinsic resolution for the faint sources is comparable, they show a large diversity in unresolved flux. Type 1 AGNs are plotted in blue, type 2 AGNs in red.

A study assessing the frequency of polar dust emission examined the detectability of elongated structures given the very limited (u, v) coverages of the observations in combination with observed noise levels and the level of unresolved flux.⁶⁵ It was found that, given these observational limitations, only in seven out of 23 sources can a possible elongation (axis ratio and position angle) be constrained. And among these seven sources there are five that actually have elongated emission, all of them oriented much closer to the polar direction than orthogonal to it. This is consistent with observations on larger scales that typically find dust in the narrow-line region as well.^{66–68} However, single dish imaging also always finds a strong nuclear point source which only interferometry could resolve to see that most of the circum-nuclear parsec-scale dust emission originates from the outflow region, rather than from a "torus".

4. CONCLUSIONS

Infrared interferometry, and especially mid-infrared interferometry with MIDI at the VLTI, has been the key technology to dissect the otherwise unresolved nuclear dust structure in AGNs. It has become clear that the majority of the dust emission, and apparently also of the dust mass, is located in or near the outflow cone and possibly constitutes a dusty sheath around the ionizing cone, perhaps contributing to its collimation. This naturally solves the long-standing scale-height problem of the "torus". If the dust emission in the polar region is optically thin in the mid-IR as the good agreement of the sub-mm continuum with the extrapolated mid-IR model suggests, this would also solve the problem of essentially isotropic mid-IR emission as seen in the mid-IR – X-ray correlation. The collimation of the ionizing radiation would then happen at the base of the dusty outflow (requiring only relatively little obscuration). The same structure could then also be responsible for the observed dichotomy in Seyfert spectra. Alternatively, the thin disk may provide the obscuration required to block our view onto the broad line region in Seyfert 1 galaxies. Its scale height as measured in the mid-IR and seen in the

maser disks may not be sufficient, although the warp in the maser disk may help.⁶⁹ In the inner parts, this disk may have a puffed-up inner rim as suggested by the relatively large near-IR covering factors⁴⁴ and thus provide the opening angle required to explain the fraction of obscured sources.

It seems not exaggerated to blame mid-IR interferometry (and VLTI/MIDI in particular) for "killing" the postulated AGN torus by dissecting it into a thin disk and a polar-elongated outflow, none of which are represented in the classical AGN torus cartoon.

5. OUTLOOK

The two main interferometric instruments used for observing AGNs, the Keck Interferometer in the near-infrared and VLTI/MIDI for the mid-infrared, are no longer operational, but a new generation of interferometers is arriving at the VLTI. GRAVITY⁷⁰ is already producing first science results and will be used to study AGNs in the near-infrared soon. With its superb sensitivity and fringe-tracking capabilities, it will reach of order 20 AGNs. The scientifically perhaps most thrilling prospect for AGN science is to use spectro-astrometry to measure the size and geometry of the broad line region[¶]. It will also image the inner rim of dust, measuring its size and orientation. In combination with infrared continuum reverberation mapping the measured angular size of the sublimation radius provides an independent distance estimate for nearby AGNs.⁷²

The next generation mid-IR interferometer MATISSE,⁷³ scheduled to arrive on Paranal in about two years, will offer four-telescope imaging interferometry in the L, M and N bands. With real images and higher resolution (shorter wavelengths), it will provide more reliable estimates for the geometry of the circumnuclear dust, possibly revealing what drives the dichotomy in its intrinsic properties.

In order to observe a significant number of AGNs, however, MATISSE will require a sensitive external fringe tracker, such as provided by the GRAVITY instrument. These authors therefore welcome very much ESO's efforts to make GRAVITY available as a fringe tracker for MATISSE (see the "GRA4MAT" project in these proceedings).

6. ACKNOWLEDGEMENTS

The authors would like to thank the VLTI teams at ESO for tremendous support over many years of observations. L.B. is supported by a DFG grant within the SPP 1573 "Physics of the interstellar medium"

REFERENCES

- [1] Davies, R. I., Burtscher, L., Rosario, D., Storchi-Bergmann, T., Contursi, A., Genzel, R., Graciá-Carpio, J., Hicks, E., Janssen, A., Koss, M., Lin, M.-Y., Lutz, D., Maciejewski, W., Müller-Sánchez, F., Orban de Xivry, G., Ricci, C., Riffel, R., Riffel, R. A., Schartmann, M., Schnorr-Müller, A., Sternberg, A., Sturm, E., Tacconi, L., and Veilleux, S., "Insights on the Dusty Torus and Neutral Torus from Optical and X-Ray Obscuration in a Complete Volume Limited Hard X-Ray AGN Sample," *ApJ* 806, 127 (June 2015).
- [2] Keel, W. C., "Inclination effects on the recognition of Seyfert galaxies," AJ 85, 198–203 (Mar. 1980).
- [3] Antonucci, R. R. J. and Miller, J. S., "Spectropolarimetry and the nature of NGC 1068," ApJ 297, 621–632 (Oct. 1985).
- [4] Krolik, J. H. and Begelman, M. C., "An X-ray heated wind in NGC 1068," ApJ 308, L55–L58 (Sept. 1986).
- [5] Netzer, H., "Revisiting the unified model of Active Galactic Nuclei.," ARA&A 53, 365–408 (März 2015).
- [6] Wittkowski, M., Balega, Y., Beckert, T., Duschl, W. J., Hofmann, K.-H., and Weigelt, G., "Diffractionlimited 76mas speckle masking observations of the core of NGC 1068 with the SAO 6m telescope," A&A 329, L45–L48 (Jan. 1998).
- [7] Weigelt, G., Wittkowski, M., Balega, Y. Y., Beckert, T., Duschl, W. J., Hofmann, K.-H., Men'shchikov, A. B., and Schertl, D., "Diffraction-limited bispectrum speckle interferometry of the nuclear region of the Seyfert galaxy ¡ASTROBJ¿NGC 1068¡/ASTROBJ¿ in the H and K' bands," A&A 425, 77–87 (Oct. 2004).
- [8] Sanders, D. B., Soifer, B. T., Elias, J. H., Madore, B. F., Matthews, K., Neugebauer, G., and Scoville, N. Z., "Ultraluminous infrared galaxies and the origin of quasars," ApJ 325, 74–91 (Feb. 1988).

[¶]We note early attempts of using spectro-astrometry with VLTI/AMBER by R. Petrov et al.⁷¹

- [9] Hopkins, P. F., Hernquist, L., Cox, T. J., and Kereš, D., "A Cosmological Framework for the Co-Evolution of Quasars, Supermassive Black Holes, and Elliptical Galaxies. I. Galaxy Mergers and Quasar Activity," *ApJS* 175, 356–389 (Apr. 2008).
- [10] Ramos Almeida, C., Martínez Gonzalez, M. J., Asensio Ramos, A., Acosta-Pulido, J. A., Hönig, S. F., Alonso-Herrero, A., Tadhunter, C. N., and González-Martín, O., "Upholding the Unified Model for Active Galactic Nuclei: VLT/FORS2 Spectropolarimetry of Seyfert 2 galaxies," ArXiv e-prints (June 2016).
- [11] Fischer, T. C., Crenshaw, D. M., Kraemer, S. B., and Schmitt, H. R., "Determining Inclinations of Active Galactic Nuclei via their Narrow-line Region Kinematics. I. Observational Results," ApJS 209, 1 (Nov. 2013).
- [12] Maiolino, R. and Rieke, G. H., "Low-Luminosity and Obscured Seyfert Nuclei in Nearby Galaxies," ApJ 454, 95-+ (Nov. 1995).
- [13] Netzer, H., Lani, C., Nordon, R., Trakhtenbrot, B., Lira, P., and Shemmer, O., "Star Formation Black Hole Growth and Dusty Tori in the Most Luminous AGNs at z=2-3.5," ApJ 819, 123 (Mar. 2016).
- [14] Prieto, M. A., Mezcua, M., Fernández-Ontiveros, J. A., and Schartmann, M., "The central parsecs of active galactic nuclei: challenges to the torus," MNRAS 442, 2145–2164 (Aug. 2014).
- [15] Shi, Y., Rieke, G. H., Smith, P., Rigby, J., Hines, D., Donley, J., Schmidt, G., and Diamond-Stanic, A. M., "Unobscured Type 2 Active Galactic Nuclei," *ApJ* 714, 115–129 (May 2010).
- [16] Ramos Almeida, C., Levenson, N. A., Alonso-Herrero, A., Asensio Ramos, A., Rodríguez Espinosa, J. M., Pérez García, A. M., Packham, C., Mason, R., Radomski, J. T., and Díaz-Santos, T., "Testing the Unification Model for Active Galactic Nuclei in the Infrared: Are the Obscuring Tori of Type 1 and 2 Seyferts Different?," ApJ 731, 92-+ (Apr. 2011).
- [17] Elitzur, M., "On the Unification of Active Galactic Nuclei," ApJ 747, L33 (Mar. 2012).
- [18] López-Gonzaga, N. and Jaffe, W., "Mid-infrared interferometry of Seyfert galaxies: Challenging the Standard Model," A&A 591, A128 (June 2016).
- [19] Lutz, D., Maiolino, R., Spoon, H. W. W., and Moorwood, A. F. M., "The relation between AGN hard X-ray emission and mid-infrared continuum from ISO spectra: Scatter and unification aspects," A&A 418, 465–473 (May 2004).
- [20] Gandhi, P., Horst, H., Smette, A., Hönig, S., Comastri, A., Gilli, R., Vignali, C., and Duschl, W., "Resolving the mid-infrared cores of local Seyferts," A&A 502, 457–472 (Aug. 2009).
- [21] Asmus, D., Gandhi, P., Smette, A., Hönig, S. F., and Duschl, W. J., "Mid-infrared properties of nearby low-luminosity AGN at high angular resolution," A&A 536, A36 (Dec. 2011).
- [22] Asmus, D., Gandhi, P., Hoenig, S. F., Smette, A., and Duschl, W. J., "The subarcsecond mid-infrared view of local active galactic nuclei: II. The mid-infrared–X-ray correlation," ArXiv e-prints 439, 1648–1679 (Aug. 2015).
- [23] Krolik, J. H. and Begelman, M. C., "Molecular tori in Seyfert galaxies Feeding the monster and hiding it," ApJ 329, 702–711 (June 1988).
- [24] Asmus, D., Hönig, S. F., Gandhi, P., Smette, A., and Duschl, W. J., "The subarcsecond mid-infrared view of local active galactic nuclei - I. The N- and Q-band imaging atlas," MNRAS 439, 1648–1679 (Apr. 2014).
- [25] Swain, M., Vasisht, G., Akeson, R., Monnier, J., Millan-Gabet, R., Serabyn, E., Creech-Eakman, M., van Belle, G., Beletic, J., Beichman, C., Boden, A., Booth, A., Colavita, M., Gathright, J., Hrynevych, M., Koresko, C., Le Mignant, D., Ligon, R., Mennesson, B., Neyman, C., Sargent, A., Shao, M., Thompson, R., Unwin, S., and Wizinowich, P., "Interferometer Observations of Subparsec-Scale Infrared Emission in the Nucleus of NGC 4151," *ApJ* 596, L163–L166 (Oct. 2003).
- [26] Wittkowski, M., Kervella, P., Arsenault, R., Paresce, F., Beckert, T., and Weigelt, G., "VLTI/VINCI observations of the nucleus of NGC 1068 using the adaptive optics system MACAO," A&A 418, L39–L42 (Apr. 2004).
- [27] Jaffe, W., Meisenheimer, K., Röttgering, H. J. A., Leinert, C., Richichi, A., Chesneau, O., Fraix-Burnet, D., Glazenborg-Kluttig, A., Granato, G.-L., Graser, U., Heijligers, B., Köhler, R., Malbet, F., Miley, G. K., Paresce, F., Pel, J.-W., Perrin, G., Przygodda, F., Schoeller, M., Sol, H., Waters, L. B. F. M., Weigelt, G., Woillez, J., and de Zeeuw, P. T., "The central dusty torus in the active nucleus of NGC 1068," *Nature* 429, 47–49 (May 2004).

- [28] Poncelet, A., Perrin, G., and Sol, H., "A new analysis of the nucleus of NGC 1068 with MIDI observations," A&A 450, 483–494 (May 2006).
- [29] Meisenheimer, K., Tristram, K. R. W., Jaffe, W., Israel, F., Neumayer, N., Raban, D., Röttgering, H., Cotton, W. D., Graser, U., Henning, T., Leinert, C., Lopez, B., Perrin, G., and Prieto, A., "Resolving the innermost parsec of Centaurus A at mid-infrared wavelengths," A&A 471, 453–465 (Aug. 2007).
- [30] Tristram, K. R. W., Meisenheimer, K., Jaffe, W., Schartmann, M., Rix, H.-W., Leinert, C., Morel, S., Wittkowski, M., Röttgering, H., Perrin, G., Lopez, B., Raban, D., Cotton, W. D., Graser, U., Paresce, F., and Henning, T., "Resolving the complex structure of the dust torus in the active nucleus of the Circinus galaxy," A&A 474, 837–850 (Nov. 2007).
- [31] Beckert, T., Driebe, T., Hönig, S. F., and Weigelt, G., "Probing the dusty environment of the Seyfert 1 nucleus in NGC 3783 with MIDI/VLTI interferometry," A&A 486, L17–L20 (Aug. 2008).
- [32] Kishimoto, M., Hönig, S. F., Tristram, K. R. W., and Weigelt, G., "Possible evidence for a common radial structure in nearby AGN tori," A&A 493, L57–L60 (Jan. 2009).
- [33] Raban, D., Jaffe, W., Röttgering, H., Meisenheimer, K., and Tristram, K. R. W., "Resolving the obscuring torus in NGC 1068 with the power of infrared interferometry: revealing the inner funnel of dust," MNRAS 394, 1325–1337 (Apr. 2009).
- [34] Tristram, K. R. W., Raban, D., Meisenheimer, K., Jaffe, W., Röttgering, H., Burtscher, L., Cotton, W. D., Graser, U., Henning, T., Leinert, C., Lopez, B., Morel, S., Perrin, G., and Wittkowski, M., "Parsec-scale dust distributions in Seyfert galaxies. Results of the MIDI AGN snapshot survey," A&A 502, 67–84 (July 2009).
- [35] Burtscher, L., Jaffe, W., Raban, D., Meisenheimer, K., Tristram, K. R. W., and Röttgering, H., "Dust emission from a parsec-scale structure in the Seyfert 1 nucleus of NGC 4151," *ApJ* 705, L53–L57 (Sept. 2009).
- [36] Kishimoto, M., Hönig, S. F., Antonucci, R., Kotani, T., Barvainis, R., Tristram, K. R. W., and Weigelt, G., "Exploring the inner region of type 1 AGNs with the Keck interferometer," A&A 507, L57–L60 (Dec. 2009).
- [37] Pott, J., Malkan, M. A., Elitzur, M., Ghez, A. M., Herbst, T. M., Schödel, R., and Woillez, J., "Luminosityvariation Independent Location of the Circum-nuclear, Hot Dust in NGC 4151," *ApJ* 715, 736–742 (June 2010).
- [38] Burtscher, L., Meisenheimer, K., Jaffe, W., Tristram, K. R. W., and Röttgering, H. J. A., "Resolving the Nucleus of Centaurus A at Mid-Infrared Wavelengths," PASA 27, 490–495 (Oct. 2010).
- [39] Kishimoto, M., Hönig, S. F., Antonucci, R., Barvainis, R., Kotani, T., Tristram, K. R. W., Weigelt, G., and Levin, K., "The innermost dusty structure in active galactic nuclei as probed by the Keck interferometer," A&A 527, A121+ (Mar. 2011).
- [40] Tristram, K. R. W. and Schartmann, M., "On the size-luminosity relation of AGN dust tori in the midinfrared," A&A 531, A99+ (July 2011).
- [41] Kishimoto, M., Hönig, S. F., Antonucci, R., Millour, F., Tristram, K. R. W., and Weigelt, G., "Mapping the radial structure of AGN tori," A&A 536, A78 (Dec. 2011).
- [42] Weigelt, G., Hofmann, K.-H., Kishimoto, M., Hönig, S., Schertl, D., Marconi, A., Millour, F., Petrov, R., Fraix-Burnet, D., Malbet, F., Tristram, K., and Vannier, M., "VLTI/AMBER observations of the Seyfert nucleus of NGC 3783," A&A 541, L9 (May 2012).
- [43] Hönig, S. F., Kishimoto, M., Antonucci, R., Marconi, A., Prieto, M. A., Tristram, K., and Weigelt, G., "Parsec-scale Dust Emission from the Polar Region in the Type 2 Nucleus of NGC 424," ApJ 755, 149 (Aug. 2012).
- [44] Hönig, S. F., Kishimoto, M., Tristram, K. R. W., Prieto, M. A., Gandhi, P., Asmus, D., Antonucci, R., Burtscher, L., Duschl, W. J., and Weigelt, G., "Dust in the Polar Region as a Major Contributor to the Infrared Emission of Active Galactic Nuclei," ApJ 771, 87 (July 2013).
- [45] Burtscher, L., Meisenheimer, K., Tristram, K. R. W., Jaffe, W. J., Hönig, S. F., Davies, R. I., Kishimoto, M., Pott, J., Röttgering, H., Schartmann, M., Weigelt, G., and Wolf, S., "A diversity of dusty agn tori – data release for the vlti/midi agn large programme and first results for 23 galaxies," A&A 558 (Oktober 2013).

- [46] Kishimoto, M., Hönig, S. F., Antonucci, R., Millan-Gabet, R., Barvainis, R., Millour, F., Kotani, T., Tristram, K. R. W., and Weigelt, G., "Evidence for a Receding Dust Sublimation Region around a Supermassive Black Hole," ApJ 775, L36 (Oct. 2013).
- [47] Tristram, K. R. W., Burtscher, L., Jaffe, W., Meisenheimer, K., Hönig, S. F., Kishimoto, M., Schartmann, M., and Weigelt, G., "The dusty torus in the Circinus galaxy: a dense disk and the torus funnel," A&A 563, A82 (Mar. 2014).
- [48] López-Gonzaga, N., Jaffe, W., Burtscher, L., Tristram, K. R. W., and Meisenheimer, K., "Revealing the large nuclear dust structures in NGC 1068 with MIDI/VLTI," A&A 565, A71 (May 2014).
- [49] Vasisht, G., Booth, A. J., Colavita, M. M., Johnson, Jr., R. L., Ligon, III, E. R., Moore, J. D., and Palmer, D. L., "Performance and verification of the Keck interferometer fringe detection and tracking system," in *[Interferometry for Optical Astronomy II]*, Traub, W. A., ed., Proc. SPIE 4838, 824–834 (Feb. 2003).
- [50] Kervella, P., Coudé du Foresto, V., Glindemann, A., and Hofmann, R., "VINCI: the VLT Interferometer commissioning instrument," in [Interferometry in Optical Astronomy], Léna, P. and Quirrenbach, A., eds., Proc. SPIE 4006, 31–42 (July 2000).
- [51] Kervella, P., Gitton, P. B., Segransan, D., di Folco, E., Kern, P. Y., Kiekebusch, M., Duc, T. P., Longinotti, A., Coudé du Foresto, V., Ballester, P., Sabet, C., Cotton, W. D., Schoeller, M., and Wilhelm, R., "VINCI, the VLTI commissioning instrument: status after one year of operations at Paranal," in [Interferometry for Optical Astronomy II], Traub, W. A., ed., Proc. SPIE 4838, 858–869 (Feb. 2003).
- [52] Leinert, C., Graser, U., Waters, L. B. F. M., Perrin, G. S., Jaffe, W., Lopez, B., Przygodda, F., Chesneau, O., Schuller, P. A., Glazenborg-Kluttig, A. W., Laun, W., Ligori, S., Meisner, J. A., Wagner, K., Bakker, E. J., Cotton, B., de Jong, J., Mathar, R., Neumann, U., and Storz, C., "Ten-micron instrument MIDI: getting ready for observations on the VLTI," in [Society of Photo-Optical Instrumentation Engineers (SPIE) Conference Series], Traub, W. A., ed., Presented at the Society of Photo-Optical Instrumentation Engineers (SPIE) Conference 4838, 893–904 (Feb. 2003).
- [53] Petrov, R. G., Malbet, F., Weigelt, G., Antonelli, P., Beckmann, U., Bresson, Y., Chelli, A., Dugué, M., Duvert, G., Gennari, S., Glück, L., Kern, P., Lagarde, S., Le Coarer, E., Lisi, F., Millour, F., Perraut, K., Puget, P., Rantakyrö, F., Robbe-Dubois, S., Roussel, A., Salinari, P., Tatulli, E., Zins, G., Accardo, M., Acke, B., Agabi, K., Altariba, E., Arezki, B., Aristidi, E., Baffa, C., Behrend, J., Blöcker, T., Bonhomme, S., Busoni, S., Cassaing, F., Clausse, J.-M., Colin, J., Connot, C., Delboulbé, A., Domiciano de Souza, A., Driebe, T., Feautrier, P., Ferruzzi, D., Forveille, T., Fossat, E., Foy, R., Fraix-Burnet, D., Gallardo, A., Giani, E., Gil, C., Glentzlin, A., Heiden, M., Heininger, M., Hernandez Utrera, O., Hofmann, K.-H., Kamm, D., Kiekebusch, M., Kraus, S., Le Contel, D., Le Contel, J.-M., Lesourd, T., Lopez, B., Lopez, M., Magnard, Y., Marconi, A., Mars, G., Martinot-Lagarde, G., Mathias, P., Mège, P., Monin, J.-L., Mouillet, D., Mourard, D., Nussbaum, E., Ohnaka, K., Pacheco, J., Perrier, C., Rabbia, Y., Rebattu, S., Reynaud, F., Richichi, A., Robini, A., Sacchettini, M., Schertl, D., Schöller, M., Solscheid, W., Spang, A., Stee, P., Stefanini, P., Tallon, M., Tallon-Bosc, I., Tasso, D., Testi, L., Vakili, F., von der Lühe, O., Valtier, J.-C., Vannier, M., and Ventura, N., "AMBER, the near-infrared spectro-interferometric three-telescope VLTI instrument," A&A 464, 1–12 (Mar. 2007).
- [54] Leinert, C., van Boekel, R., Waters, L. B. F. M., Chesneau, O., Malbet, F., Köhler, R., Jaffe, W., Ratzka, T., Dutrey, A., Preibisch, T., Graser, U., Bakker, E., Chagnon, G., Cotton, W. D., Dominik, C., Dullemond, C. P., Glazenborg-Kluttig, A. W., Glindemann, A., Henning, T., Hofmann, K.-H., de Jong, J., Lenzen, R., Ligori, S., Lopez, B., Meisner, J., Morel, S., Paresce, F., Pel, J.-W., Percheron, I., Perrin, G., Przygodda, F., Richichi, A., Schöller, M., Schuller, P., Stecklum, B., van den Ancker, M. E., von der Lühe, O., and Weigelt, G., "Mid-infrared sizes of circumstellar disks around Herbig Ae/Be stars measured with MIDI on the VLTI," A&A 423, 537–548 (Aug. 2004).
- [55] Boley, P. A., Linz, H., van Boekel, R., Henning, T., Feldt, M., Kaper, L., Leinert, C., Müller, A., Pascucci, I., Robberto, M., Stecklum, B., Waters, L. B. F. M., and Zinnecker, H., "The VLTI/MIDI survey of massive young stellar objects . Sounding the inner regions around intermediate- and high-mass young stars using mid-infrared interferometry," A&A 558, A24 (Oct. 2013).
- [56] Burtscher, L., Delplancke, F., Gilmozzi, R., and Melnick, J., "Report on the Workshop Ten Years of VLTI: From First Fringes to Core Science," *The Messenger* 147, 38–40 (Mar. 2012).

- [57] Suganuma, M., Yoshii, Y., Kobayashi, Y., Minezaki, T., Enya, K., Tomita, H., Aoki, T., Koshida, S., and Peterson, B. A., "Reverberation Measurements of the Inner Radius of the Dust Torus in Nearby Seyfert 1 Galaxies," *ApJ* 639, 46–63 (Mar. 2006).
- [58] Bentz, M. C., Peterson, B. M., Netzer, H., Pogge, R. W., and Vestergaard, M., "The Radius-Luminosity Relationship for Active Galactic Nuclei: The Effect of Host-Galaxy Starlight on Luminosity Measurements. II. The Full Sample of Reverberation-Mapped AGNs," *ApJ* 697, 160–181 (May 2009).
- [59] Tristram, K. R. W., Mid-infrared interferometry of nearby Active Galactic Nuclei, PhD thesis, Max-Planck-Institut für Astronomie, Königstuhl 17, 69117 Heidelberg, Germany (July 2007).
- [60] Wilson, A. S., Shopbell, P. L., Simpson, C., Storchi-Bergmann, T., Barbosa, F. K. B., and Ward, M. J., "Hubble Space Telescope Imaging of the Circinus Galaxy," AJ 120, 1325–1341 (Sept. 2000).
- [61] Müller, A., Pott, J., Morel, S., Abuter, R., van Belle, G., van Boekel, R., Burtscher, L., Delplancke, F., Henning, T., Jaffe, W., Leinert, C., Lopez, B., Matter, A., Meisenheimer, K., Schmid, C., Tristram, K., and Verhoeff, A. P., "First results using PRIMA FSU as a fringe tracker for MIDI," in [Society of Photo-Optical Instrumentation Engineers (SPIE) Conference Series], Society of Photo-Optical Instrumentation Engineers (SPIE) Conference Series 7734 (July 2010).
- [62] Pott, J.-U., Müller, A., Karovicova, I., and Delplancke, F., "New horizons for VLTI 10 micron interferometry: first scientific measurements with external PRIMA fringe tracking," in [Society of Photo-Optical Instrumentation Engineers (SPIE) Conference Series], Society of Photo-Optical Instrumentation Engineers (SPIE) Conference Series 8445 (July 2012).
- [63] Burtscher, L., Orban de Xivry, G., Davies, R. I., Janssen, A., Lutz, D., Rosario, D., Contursi, A., Genzel, R., Graciá-Carpio, J., Lin, M.-Y., Schnorr-Müller, A., Sternberg, A., Sturm, E., and Tacconi, L., "Obscuration in active galactic nuclei: near-infrared luminosity relations and dust colors," A&A 578, A47 (June 2015).
- [64] Hagiwara, Y., Miyoshi, M., Doi, A., and Horiuchi, S., "Submillimeter H₂O Maser in Circinus Galaxy a New Probe for the Circumnuclear Region of Active Galactic Nuclei," ApJ 768, L38 (May 2013).
- [65] López-Gonzaga, N., Burtscher, L., Tristram, K. R. W., Meisenheimer, K., and Schartmann, M., "Midinfrared interferometry of 23 AGN tori: On the significance of polar-elongated emission," A&A 591, A47 (June 2016).
- [66] Cameron, M., Storey, J. W. V., Rotaciuc, V., Genzel, R., Verstraete, L., Drapatz, S., Siebenmorgen, R., and Lee, T. J., "Subarcsecond Mid-Infrared Imaging of Warm Dust in the Narrow-Line Region of NGC 1068," ApJ 419, 136 (Dec. 1993).
- [67] Schweitzer, M., Groves, B., Netzer, H., Lutz, D., Sturm, E., Contursi, A., Genzel, R., Tacconi, L. J., Veilleux, S., Kim, D., Rupke, D., and Baker, A. J., "Extended Silicate Dust Emission in Palomar-Green QSOs," *ApJ* 679, 101–117 (May 2008).
- [68] Asmus, D., Hönig, S. F., and Gandhi, P., "The Subarcsecond Mid-infrared View of Local Active Galactic Nuclei. III. Polar Dust Emission," ApJ 822, 109 (May 2016).
- [69] Lawrence, A. and Elvis, M., "Misaligned Disks as Obscurers in Active Galaxies," ApJ 714, 561–570 (May 2010).
- [70] Eisenhauer, F. e. a., "GRAVITY: Getting ready for Paranal," in [Society of Photo-Optical Instrumentation Engineers (SPIE) Conference Series], Society of Photo-Optical Instrumentation Engineers (SPIE) Conference Series 9146 (2014).
- [71] Petrov, R. G., Millour, F., Lagarde, S., Vannier, M., Rakshit, S., Marconi, A., and weigelt, G., "VLTI/AMBER differential interferometry of the broad-line region of the quasar 3C273," in [Society of Photo-Optical Instrumentation Engineers (SPIE) Conference Series], Society of Photo-Optical Instrumentation Engineers (SPIE) Conference Series 8445 (July 2012).
- [72] Hönig, S. F., Watson, D., Kishimoto, M., and Hjorth, J., "A dust-parallax distance of 19 megaparsecs to the supermassive black hole in NGC 4151," *Nature* 515, 528–530 (Nov. 2014).
- [73] Lopez, B., Lagarde, S., Jaffe, W., Petrov, R., Schöller, M., Antonelli, P., Beckmann, U., Berio, P., Bettonvil, F., Glindemann, A., Gonzalez, J.-C., Graser, U., Hofmann, K.-H., Millour, F., Robbe-Dubois, S., Venema, L., Wolf, S., Henning, T., Lanz, T., Weigelt, G., Agocs, T., Bailet, C., Bresson, Y., Bristow, P., Dugué, M., Heininger, M., Kroes, G., Laun, W., Lehmitz, M., Neumann, U., Augereau, J.-C., Avila, G., Behrend, J., van Belle, G., Berger, J.-P., van Boekel, R., Bonhomme, S., Bourget, P., Brast, R., Clausse, J.-M., Connot,

C., Conzelmann, R., Cruzalèbes, P., Csepany, G., Danchi, W., Delbo, M., Delplancke, F., Dominik, C., van Duin, A., Elswijk, E., Fantei, Y., Finger, G., Gabasch, A., Gay, J., Girard, P., Girault, V., Gitton, P., Glazenborg, A., Gonté, F., Guitton, F., Guniat, S., De Haan, M., Haguenauer, P., Hanenburg, H., Hogerheijde, M., ter Horst, R., Hron, J., Hugues, Y., Hummel, C., Idserda, J., Ives, D., Jakob, G., Jasko, A., Jolley, P., Kiraly, S., Köhler, R., Kragt, J., Kroener, T., Kuindersma, S., Labadie, L., Leinert, C., Le Poole, R., Lizon, J.-L., Lucuix, C., Marcotto, A., Martinache, F., Martinot-Lagarde, G., Mathar, R., Matter, A., Mauclert, N., Mehrgan, L., Meilland, A., Meisenheimer, K., Meisner, J., Mellein, M., Menardi, S., Menut, J.-L., Merand, A., Morel, S., Mosoni, L., Navarro, R., Nussbaum, E., Ottogalli, S., Palsa, R., Panduro, J., Pantin, E., Parra, T., Percheron, I., Duc, T. P., Pott, J.-U., Pozna, E., Przygodda, F., Rabbia, Y., Richichi, A., Rigal, F., Roelfsema, R., Rupprecht, G., Schertl, D., Schmidt, C., Schuhler, N., Schuil, M., Spang, A., Stegmeier, J., Thiam, L., Tromp, N., Vakili, F., Vannier, M., Wagner, K., and Woillez, J., "An Overview of the MATISSE Instrument – Science, Concept and Current Status," *The Messenger* 157, 5–12 (Sept. 2014).