# Nucleon localization and fragment formation in nuclear fission

C. L. Zhang (张春莉), B. Schuetrumpf, and W. Nazarewicz<sup>2,3</sup>

<sup>1</sup>NSCL/FRIB Laboratory, Michigan State University, East Lansing, Michigan 48824, USA

<sup>2</sup>Department of Physics and Astronomy and FRIB Laboratory,
Michigan State University, East Lansing, Michigan 48824, USA

<sup>3</sup>Institute of Theoretical Physics, Faculty of Physics, University of Warsaw, 02-093 Warsaw, Poland
(Dated: September 29, 2018)

Background: An electron localization measure was originally introduced to characterize chemical bond structures in molecules. Recently, a nucleon localization based on Hartree-Fock densities has been introduced to investigate  $\alpha$ -cluster structures in light nuclei. Compared to the local nucleonic densities, the nucleon localization function has been shown to be an excellent indicator of shell effects and cluster correlations.

**Purpose:** Using the spatial nucleon localization measure, we investigate the emergence of fragments in fissioning heavy nuclei.

Methods: To illustrate basic concepts of nucleon localization, we employ the self-consistent energy density functional method with a quantified energy density functional optimized for fission studies.

**Results:** We study the particle densities and spatial nucleon localization distributions along the fission pathways of  $^{264}$ Fm,  $^{232}$ Th and  $^{240}$ Pu. We demonstrate that the fission fragments are formed fairly early in the evolution, well before scission. We illustrate the usefulness of the localization measure by showing how the hyperdeformed state of  $^{232}$ Th can be understood in terms of a quasimolecular state made of  $^{132}$ Sn and  $^{100}$ Zr fragments.

Conclusions: Compared to nucleonic distributions, the nucleon localization function more effectively quantifies nucleonic clustering: its characteristic oscillating pattern, traced back to shell effects, is a clear fingerprint of cluster/fragment configurations. This is of particular interest for studies of fragment formation and fragment identification in fissioning nuclei.

## I. INTRODUCTION

The appearance of cluster states in atomic nuclei is a ubiquitous phenomenon with many implications for both nuclear physics and astrophysics [1–5]. While several factors are known to contribute to clustering, a comprehensive microscopic understanding of this phenomenon still remains elusive. Cluster configurations can be energetically favorable due to the large binding energy per nucleon in constituent clusters, such as  $\alpha$  particles. The binding-energy argument has often been used to explain properties of  $\alpha$ -conjugate nuclei [6], cluster emission [7, 8] and fission [9], and the appearance of a gas of light clusters in low-density nuclear matter [10-12] and in the interior region of heavy nuclei [13]. Another important factor is the coupling to decay channels; this explains [14, 15] the very occurrence of cluster states at low excitation energies around cluster-decay thresholds [16].

The microscopic description of cluster states requires the use of an advanced many-body, open-system framework [14, 15, 17] employing realistic interactions, and there has been significant progress in this area [18–22]. For a global characterization of cluster states in nuclei, a good starting point is density functional theory [23] based on a realistic nuclear energy density functional, or its self-consistent mean-field variant with density-dependent effective interactions [24], to which we shall refer as the energy density functional method (EDFM) in the following. Within EDFM, cluster states have a simple interpretation in terms of quasimolecular states. Since the mean-field approach is rooted in the variational principle, the binding-energy argument favors clustering in certain

configurations characterized by large shell effects of constituent fragments [25–32]; the characteristics of cluster states can be indeed traced back to both the symmetries and geometry of the nuclear mean-field [33, 34].

The degree of clustering in nuclei is difficult to assess quantitatively in EDFM as the single particle (s.p.) wave functions are spread throughout the nuclear volume; hence, the resulting nucleonic distributions are rather crude indicators of cluster structures as their behavior in the nuclear interior is fairly uniform. Therefore, in this study, we utilize a different measure called spatial localization, which is a more selective signature of clustering and cluster shell structure. The localization, originally introduced for the identification of localized electronic groups in atomic and molecular systems [35–40], has recently been applied to characterize clusters in light nuclei [41]. In this work, we investigate the usefulness of the spatial localization as a tool to identify fission fragments in heavy fissioning nuclei.

This article is organized as follows: Section II gives a brief introduction to the EDFM and the localization measure employed in this work. The results for fissioning nuclei  $^{264}$ Fm,  $^{232}$ Th, and  $^{240}$ Pu are presented in Sec. III. Finally, the summary and outlook are given in Sec. IV.

#### II. MODEL

### A. EDFM Implementation

In superfluid nuclear EDFM, the binding energy is expressed through the general density matrix [24, 42].

By applying the variational principle to s.p. wave functions (Kohn-Sham orbitals), the self-consistent Hartree-Fock-Bogoliubov (HFB) equations are derived. Nuclear EDFM has been successfully used to describe properties of ground states and selected collective states across the nuclear landscape [24, 43–45].

In this work, we use Skyrme energy density functionals which are expressed in terms of local nucleonic densities and currents. We employ the UNEDF1 functional optimized for fission [46] in the presence of pairing treated by means of the Lipkin-Nogami approximation as in Ref. [47]. The constrained HFB equations are solved by using the symmetry-unconstrained code HFODD [48].

#### B. Spatial Localization

The spatial localization measure was originally introduced in atomic and molecular physics to characterize chemical bonds in electronic systems. It also turned out to be useful for visualizing cluster structures in light nuclei [41]. It can be derived by considering the conditional probability of finding a nucleon within a distance  $\delta$  from a given nucleon at r with the same spin  $\sigma$  (= $\uparrow$  or  $\downarrow$ ) and isospin q (= n or p). As discussed in [35, 41], the expansion of this probability with respect to  $\delta$  can be written as

$$R_{q\sigma}(\mathbf{r},\delta) \approx \frac{1}{3} \left( \tau_{q\sigma} - \frac{1}{4} \frac{|\nabla \rho_{q\sigma}|^2}{\rho_{q\sigma}} - \frac{\mathbf{j}_{q\sigma}^2}{\rho_{q\sigma}} \right) \delta^2 + \mathcal{O}(\delta^3), \tag{1}$$

where  $\rho_{q\sigma}$ ,  $\tau_{q\sigma}$ ,  $j_{q\sigma}$ , and  $\nabla \rho_{q\sigma}$  are the particle density, kinetic energy density, current density, and density gradient, respectively. They can be expressed through the canonical HFB orbits  $\psi_{\alpha}(r\sigma)$ :

$$\rho_{q\sigma}(\mathbf{r}) = \sum_{\alpha \in g} v_{\alpha}^{2} |\psi_{\alpha}(\mathbf{r}\sigma)|^{2}, \qquad (2a)$$

$$\tau_{q\sigma}(\mathbf{r}) = \sum_{\alpha \in q} v_{\alpha}^{2} |\nabla \psi_{\alpha}(\mathbf{r}\sigma)|^{2}, \tag{2b}$$

$$\boldsymbol{j}_{q\sigma}(\boldsymbol{r}) = \sum_{\alpha \in q} v_{\alpha}^{2} \operatorname{Im}[\psi_{\alpha}^{*}(\boldsymbol{r}\sigma) \boldsymbol{\nabla} \psi_{\alpha}(\boldsymbol{r}\sigma)], \qquad (2c)$$

$$\nabla \rho_{q\sigma}(\mathbf{r}) = 2 \sum_{\alpha \in q} v_{\alpha}^{2} \operatorname{Re}[\psi_{\alpha}^{*}(\mathbf{r}\sigma) \nabla \psi_{\alpha}(\mathbf{r}\sigma)],$$
 (2d)

with  $v_{\alpha}^2$  being the canonical occupation probability. Thus, the expression in the parentheses of Eq. (1) can serve as a localization measure. Unfortunately, this expression is neither dimensionless normalized. A natural choice for normalization is the Thomas-Fermi kinetic energy density  $\tau_{q\sigma}^{\rm TF} = \frac{3}{5}(6\pi^2)^{2/3}\rho_{q\sigma}^{5/3}$ . Considering that the spatial localization and  $R_{q\sigma}$  are in an inverse relationship, a dimensionless and normalized expression for the localization measure can be written as

$$C_{q\sigma}(\mathbf{r}) = \left[ 1 + \left( \frac{\tau_{q\sigma}\rho_{q\sigma} - \frac{1}{4} |\nabla \rho_{q\sigma}|^2 - \mathbf{j}_{q\sigma}^2}{\rho_{q\sigma}\tau_{q\sigma}^{\text{TF}}} \right)^2 \right]^{-1}. \quad (3)$$

We note that the combination  $\tau_{q\sigma}\rho_{q\sigma} - \boldsymbol{j}_{q\sigma}^2$  guarantees the Galilean invariance of the localization measure [49]. In this work, time reversal symmetry is conserved; hence,  $\boldsymbol{j}_{q\sigma}$  vanishes.

A value of  $\mathcal{C}$  close to one indicates that the probability of finding two nucleons with the same spin and isospin at the same spatial location is very low. Thus the nucleon's localization is large at that point. In particular, nucleons making up the alpha particle are perfectly localized [41]. Another interesting case is  $\mathcal{C}=1/2$ , which corresponds to a homogeneous Fermi gas as found in nuclear matter. When applied to many-electron systems, the quantity  $\mathcal{C}$  is referred to as the electron localization function, or ELF. In nuclear applications, the measure of localization (3) shall thus be called the nucleon localization function (NLF).

The above definition of the NLF works well in regions with non-zero nucleonic density. When the local densities become very small in the regions outside the range of the nuclear mean field, numerical instabilities can appear. On the other hand, when the particle density is close to zero, localization is no longer a meaningful quantity. Consequently, when visualizing localizations for finite nuclei in the 2D plots shown in this paper, we multiply the NLF by a normalized particle density  $C(\mathbf{r}) \to C(\mathbf{r}) \rho_{q\sigma}(\mathbf{r})/[\max(\rho_{q\sigma}(\mathbf{r})].$ 

# III. LOCALIZATION IN FISSIONING HEAVY NUCLEI

Based on the examples shown in Ref. [41], we know that the oscillating pattern of NLFs is an excellent tool for visualizing cluster structures in light nuclei. In this work, we apply this tool to monitor the development and evolution of fission fragments in <sup>264</sup>Fm, <sup>232</sup>Th, and <sup>240</sup>Pu.

We begin from the discussion of the symmetric fission of  $^{264}$ Fm, a subject of several recent DFT studies [50–53]. As shown in Ref. [50], at large values of the mass quadrupole moment  $Q_{20}$ , the static fission pathway of  $^{264}$ Fm is symmetric, with a neck emerging at  $Q_{20} \approx 145$  b, and the scission point reached at  $Q_{20} \approx 265$  b, above which  $^{264}$ Fm splits into two fragments. The appearance of the static symmetric fission pathway in  $^{264}$ Fm is due to shell effects in the emerging fission fragments associated with the doubly magic nucleus  $^{132}$ Sn [54].

Figure 1 shows neutron and proton densities and NLFs for  $^{264}\mathrm{Fm}$  along the fission pathway. We choose three very elongated configurations corresponding to decreasing neck sizes. To study the gradual emergence of fission fragments, we performed HFB calculations for the ground state densities and NLFs of  $^{132}\mathrm{Sn}$ , see Fig. 2. The nucleus  $^{132}\mathrm{Sn}$  is a doubly-magic system with a characteristic shell structure. Except for a small depression at the center of proton density in Fig. 2(c), the nucleonic densities are almost constant in the interior. On

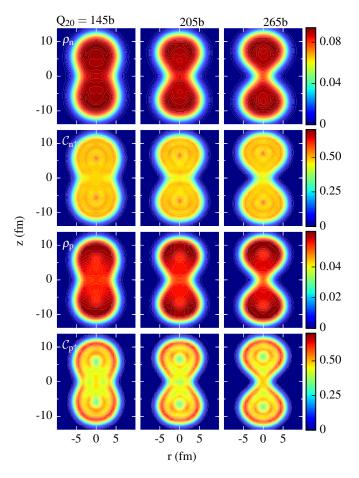


FIG. 1. Nucleonic densities (in nucleons/fm<sup>3</sup>) and spatial localizations for  $^{264}$ Fm obtained from HFB calculations with UNEDF1 for three configurations along the symmetric fission pathway corresponding to different values of the mass quadrupole moment  $Q_{20}$  and decreasing neck size.

the other hand, the NLFs show patterns of concentric rings with enhanced localization, in which the neutron NLF exhibits one additional maximum as compared to the proton NLF; this is due to the additional closed neutron shell. As one can see, unlike in atomic systems [35], the total number of shells cannot be directly read from the number of peaks in the NLF, because the radial distributions of wave functions belonging to different nucleonic shells vary fairly smoothly and are poorly separated in space. Nevertheless, each magic number leaves a strong and unique imprint on the spatial localization. By comparing the results of Figs. 1 and 2 one can clearly see the gradual development of the <sup>132</sup>Sn clusters within the fissioning <sup>264</sup>Fm. It is striking to see that the ring-like pattern of NLFs develops at an early stage of fission, at which the neck is hardly formed. To illustrate this point more clearly, Fig. 3 displays the NLFs for the elongated configurations of <sup>264</sup>Fm shown in Fig. 1 along the z-axis and compares them to those of <sup>132</sup>Sn. To avoid normalization problems we present NLFs given by Eq. (3), i.e., without applying the density form factor. It is seen that

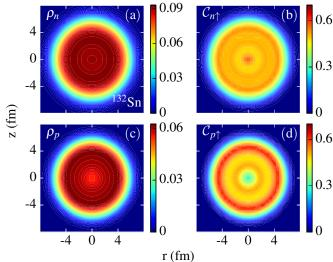


FIG. 2. Nucleonic densities (in nucleons/fm $^3$ ) and spatial localizations for the ground state of  $^{132}{\rm Sn}$ .

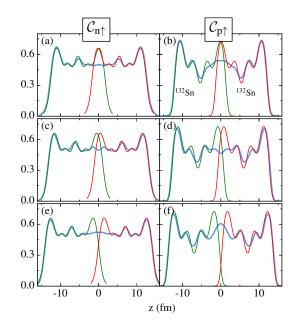


FIG. 3. Neutron (left) and proton (right) NLF profiles for  $^{264}$ Fm (blue thick line) and two  $^{132}$ Sn (red and green line) along the z axis (r=0). The three panels (a-b), (c-d), and (e-f) correspond to three deformed configurations of Fig. 1.

the localizations of the emerging fragments match those of  $^{132}{\rm Sn}$  fairly well in the exterior region.

Let us now discuss two examples of asymmetric fission. Figure 4 shows the potential energy curves of  $^{232}$ Th and  $^{240}$ Pu along the most probable fission pathway predicted, respectively, in Refs. [55] and [56]. Both curves show secondary minima associated with the superdeformed fission isomers. For  $^{232}$ Th, a pronounced softness is observed at large quadrupole moments  $Q_{20} \approx 150-200\,\mathrm{b}$ . In this region of collective space, a hyperdeformed third minimum is predicted by some Skyrme functionals [55]. In

the next step, we consider five configurations along the fission pathway to perform detailed localization analysis.

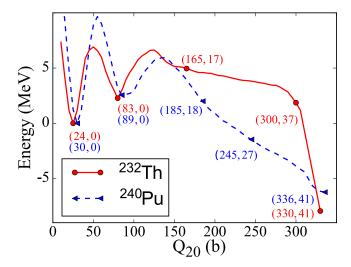


FIG. 4. The potential energy curves of  $^{232}$ Th and  $^{240}$ Pu calculated with UNEDF1 along the fission pathways [55, 56]. The configurations further discussed in Figs. 5 and 8 are marked by symbols. Their quadrupole and octupole moments,  $Q_{20}(b)$  and  $Q_{30}$  (b<sup>3/2</sup>) respectively, are indicated.

Figure 5 shows neutron and proton densities and NLFs for <sup>232</sup>Th along the fission pathway. The first column corresponds to the ground-state configuration where the densities do not show obvious internal structures. However, the neutron NLF shows three concentric ellipses and the proton NLF exhibits two maxima and an enhancement at the surface. The second column corresponds to the fission isomer. Here two-center distributions begin to form in both NLFs. As discussed in [55], the distributions shown in the third column can be associated with a quasimolecular "third-minimum" configuration, in which one fragment bears a strong resemblance to the doubly magic nucleus <sup>132</sup>Sn. The forth column represents the configuration close to the scission point, where two welldeveloped fragments are present. As seen in the last column, at larger elongations the nucleus breaks up into two fragments, one spherical and another one strongly deformed shape.

To study the evolution of fission fragments, in addition to  $^{132}$ Sn (Fig. 2) we study  $^{100}$ Zr, which is the second presumed fission product of  $^{232}$ Th. The calculation for  $^{100}$ Zr is performed at the prolate configuration with  $Q_{20}=10$  b, which corresponds to the lighter fission fragment predicted in [55]. The results are shown in Fig. 6. Again, while the particle densities are almost constant in the interior, the neutron NLF shows two concentric ovals and the proton NLF exhibits two centers in the interior and one enhanced oval at the surface.

The characteristic patterns seen in the NLFs of fission fragments can be spotted during the evolution of  $^{232}$ Th in Fig. 5. To show it more clearly, Fig. 7 displays the NLFs of the three most elongated configurations of  $^{232}$ Th

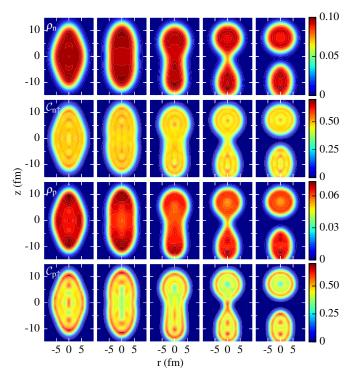


FIG. 5. Nucleonic densities (in nucleons/fm $^3$ ) and spatial localizations for  $^{232}$ Th obtained from HFB calculations with UNEDF1for five configurations along the fission pathway marked in Fig. 4.

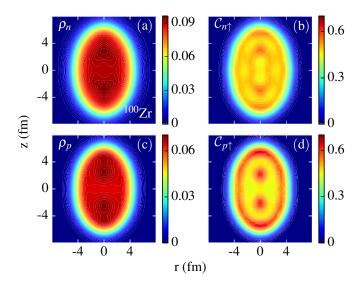


FIG. 6. Similar to Fig. 2, but for <sup>100</sup>Zr.

along the z-axis in Fig. 5 and compares them to those of  $^{132}\mathrm{Sn}$  and  $^{100}\mathrm{Zr}$ . In Figs. 7 (a) and (b), neutron and proton localizations at the center are around 0.5, which is close to the Fermi gas limit. This is expected for a fairly heavy nucleus. In the exterior, the localizations of two developing fragments match those of  $^{100}\mathrm{Zr}$  and  $^{132}\mathrm{Sn}$  fairly well. In panels (c) and (d), the NLFs of  $^{232}\mathrm{Th}$  grow in the interior; this demonstrates that the nucleons

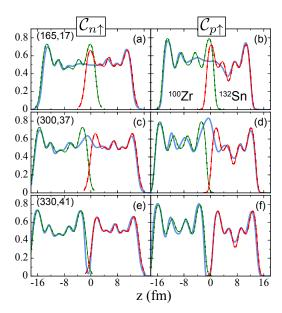


FIG. 7. Neutron (left) and proton (right) NLF profiles for  $^{232}$ Th (blue thick line),  $^{100}$ Zr (green line), and  $^{132}$ Sn (red line) along the z axis (r=0). The first, second, and third panel correspond to the configurations in the third, fourth and fifth columns of Fig. 5, respectively.

become localized at the neck region. Finally, in panels (e) and (f), the fission fragments are separated and their NLFs are consistent with the localizations of <sup>100</sup>Zr and <sup>132</sup>Sn.

Finally, let us consider the important case of  $^{240}$ Pu. Recently, a microscopic modeling of mass and charge distributions in spontaneous fission of this nucleus was carried out in Ref. [56]. To give an insight into the evolution of  $^{240}$ Pu along its fission pathway, in Fig. 8 we illustrate the NLFs of  $^{240}$ Pu. The transition to the reflectionasymmetric pathway begins at  $Q_{20}\approx 95\,\mathrm{b}$ . It is seen that two nascent fragments start developing at this configuration. At larger elongations internal parity is broken and two fragments are formed with distinct shell imprints in the corresponding NLFs. In the last column, the rings of enhanced localization are almost closed, and the fragments are nearly separated.

The examples presented above show in a rather dramatic fashion that the NLFs can serve as excellent fingerprints of both the formation and evolution of cluster structures in fissioning nuclei.

#### IV. CONCLUSION

In this work, we presented DFT developments pertaining to the theoretical description of fragment emergence in heavy fissioning systems. Building upon results of previous work on cluster formation in light nuclei [41], we demonstrated that the nucleon spatial localization is a superb indicator of clustering in heavy nuclei; the characteristic patterns of NLFs can serve as fingerprints of

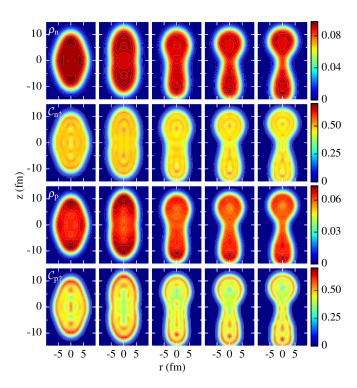


FIG. 8. Similar to Fig. 5 but for the configurations of  $^{240}\mathrm{Pu}$  indicated in Fig. 4.

the single-particle shell structure associated with cluster configurations.

While the characteristic oscillating pattern of NLFs magnifies the cluster structures in light nuclei [41], shell effects in nascent fragments in fissioning nuclei also leave a strong imprint on the localization. Our EDFM analysis of fission evolution of  $^{264}$ Fm,  $^{232}$ Th, and  $^{240}$ Pu demonstrates that the fragments are formed fairly early in the evolution, well before scission.

Future applications of NLFs will include studies of clustering in medium-mass nuclei as well as the identification of fission yields. Another interesting use of NLFs will be in the description and visualization of collective rotational motion, where spin-up and spin-down localizations are different due to the breaking of time-reversal symmetry. Such a study will provide insights into the angular momentum dynamics in atomic nuclei.

#### ACKNOWLEDGMENTS

Useful discussions with P.-G. Reinhard, N. Schunck, and A.S. Umar, and the help of E. Olsen are gratefully acknowledged. This work was supported by the U.S. Department of Energy, Office of Science under Award Numbers DOE-DE-NA0002847 (the Stewardship Science Academic Alliances program), DE-SC0013365 (Michigan State University), and DE-SC0008511 (NU-CLEI SciDAC-3 collaboration). An award of computer time was provided by the Institute for Cyber-Enabled

computational resource provided by the National Energy Research Scientific Computing Center (NERSC).

- [1] C. Beck, Clusters in Nuclei, Vol. 1 (Springer-Verlag Berlin Heidelberg, 2010).
- [2] C. Beck, Clusters in Nuclei, Vol. 2 (Springer-Verlag Berlin Heidelberg, 2012).
- [3] C. Beck, Clusters in Nuclei, Vol. 3 (Springer International Publishing, 2014).
- W. von Oertzen, M. Freer, and Y. Kanada-En yo, Phys. Rep. **432**, 43 (2006).
- [5] D. S. Delion, Theory of Particle and Cluster Emission, Lecture Notes in Physics, Vol. 829 (Springer-Verlag Berlin Heidelberg, 2010).
- [6] L. R. Hafstad and E. Teller, Phys. Rev. 54, 681 (1938).
- [7] H. J. Rose and G. A. Jones, Nature **307**, 245 (1984).
- [8] D. V. Aleksandrov, A. F. Belyatskii, Y. A. Glukhov, E. Y. Nikol'Skii, B. G. Novatskii, A. A. Ogloblin, and D. N. Stepanov, ZhETF Pisma Redaktsiiu 40, 152 (1984).
- [9] S. Bjørnholm and J. E. Lynn, Rev. Mod. Phys. 52, 725 (1980).
- [10] G. Röpke, A. Grigo, K. Sumiyoshi, and H. Shen, "Clusters and condensates in the nuclear matter equation of state," in Superdense QCD Matter and Compact Stars, edited by D. Blaschke and D. Sedrakian (Springer Netherlands, Dordrecht, 2006) p. 73.
- [11] M. Girod and P. Schuck, Phys. Rev. Lett. 111, 132503
- [12] J.-P. Ebran, E. Khan, T. Nikšić, and D. Vretenar, Phys. Rev. C 89, 031303 (2014).
- [13] D. Brink and J. Castro, Nucl. Phys. A **216**, 109 (1973).
- [14] J. Okołowicz, M. Płoszajczak, and W. Nazarewicz, Prog. Theor. Phys. Suppl. 196, 230 (2012).
- [15] J. Okołowicz, W. Nazarewicz, and M. Płoszajczak, Fortschr. Phys. 61, 66 (2013).
- [16] K. Ikeda, N. Takigawa, and H. Horiuchi, Prog. Theor. Phys. Suppl. **E68**, 464 (1968).
- [17] R. Lovas, Z. G. Dombrádi, G. G. Kiss. Т. Kruppa, and G. Α. Lévai. eds.. 10th International Conference on Clustering Aspects of Nuclear Staveture and 199 n 254329 1.2Phys. Conf. Ser., Vol. 436 (2013).
- [18] T. Yoshida, N. Shimizu, T. Abe, and T. Otsuka, J. Phys. Conf. Ser. 454, 012050 (2013).
- [19] E. Epelbaum, H. Krebs, T. A. Lähde, D. Lee, and U.-G. Meißner, Phys. Rev. Lett. 109, 252501 (2012).
- [20] E. Epelbaum, H. Krebs, T. A. Lähde, D. Lee, U.-G. Meißner, and G. Rupak, Phys. Rev. Lett. 112, 102501
- [21] S. Elhatisari, D. Lee, G. Rupak, E. Epelbaum, H. Krebs, T. A. Lähde, T. Luu, and U.-G. Meißner, Nature 528, 111 (2015).
- [22] J. Carlson, S. Gandolfi, F. Pederiva, S. C. Pieper, R. Schiavilla, K. E. Schmidt, and R. B. Wiringa, Rev. Mod. Phys. 87, 1067 (2015).
- [23] R. O. Jones, Rev. Mod. Phys. 87, 897 (2015).
- [24] M. Bender, P.-H. Heenen, and P.-G. Reinhard, Rev. Mod. Phys. **75**, 121 (2003).
- [25] G. Leander and S. Larsson, Nucl. Phys. A **239**, 93 (1975).
- [26] H. Flocard, P. H. Heenen, S. J. Krieger, and M. S. Weiss, Prog. Theor. Phys. **72**, 1000 (1984).

- [27] S. Marsh and W. Rae, Phys. Lett. B 180, 185 (1986).
- [28] M. Freer, R. Betts, and A. Wuosmaa, Nucl. Phys. A **587**, 36 (1995).
- [29] J. Maruhn, N. Loebl, N. Itagaki, and M. Kimura, Nucl. Phys. A 833, 1 (2010).
- [30] T. Ichikawa, J. A. Maruhn, N. Itagaki, and S. Ohkubo, Phys. Rev. Lett. 107, 112501 (2011).
- [31] J.-P. Ebran, E. Khan, T. Nikšić, and D. Vretenar, Nature **487**, 341 (2012).
- [32] J.-P. Ebran, E. Khan, T. Nikšić, and D. Vretenar, Phys. Rev. C **90**, 054329 (2014).
- [33] K. T. Hecht, Phys. Rev. C 16, 2401 (1977).
- [34] W. Nazarewicz and J. Dobaczewski, Phys. Rev. Lett. 68, 154 (1992).
- [35] A. D. Becke and K. E. Edgecombe, J. Phys. Chem. 92, 5397 (1990).
- [36] A. Savin, R. Nesper, S. Wengert, and T. F. Fässler, Angew. Chem. Int. Ed. Engl. 36, 1808 (1997).
- [37] A. Scemama, P. Chaquin, and M. Caffarel, J. Chem. Phys. **121**, 1725 (2004).
- [38] M. Kohout, Int. J. Quantum Chem. 97, 651 (2004).
- [39] T. Burnus, M. A. Marques, and E. K. Gross, Phys. Rev. A 71, 010501 (2005).
- [40] J. Poater, D. M., M. Solà, and B. Silvi, Chem. Rev. 105, 3911 (2005).
- [41] P.-G. Reinhard, J. A. Maruhn, A. S. Umar, and V. E. Oberacker, Phys. Rev. C 83, 034312 (2011).
- [42] P. Ring and P. Schuck, The nuclear many-body problem (Springer Science & Business Media, 2004).
- [43] S. Bogner, A. Bulgac, J. Carlson, J. Engel, G. Fann, R. J. Furnstahl, S. Gandolfi, G. Hagen, M. Horoi, and C. Johnson, Comput. Phys. Comm. 184, 2235 (2013).
- [44] J. Erler, N. Birge, M. Kortelainen, W. Nazarewicz, E. Olsen, A. M. Perhac, and M. Stoitsov, Nature 486, 509 (2012).
- [45] S. E. Agbemava, A. V. Afanasjev, D. Ray, and P. Ring,
- [46] M. Kortelainen, J. McDonnell, W. Nazarewicz, P.-G. Reinhard, J. Sarich, N. Schunck, M. Stoitsov, and S. Wild, Phys. Rev. C 85, 024304 (2012).
- [47] M. V. Stoitsov, J. Dobaczewski, W. Nazarewicz, S. Pittel, and D. J. Dean, Phys. Rev. C 68, 054312 (2003).
- [48] N. Schunck, J. Dobaczewski, J. McDonnell, W. Satuła, J. Sheikh, A. Staszczak, M. Stoitsov, and P. Toivanen, Comput. Phys. Commun. 1, 166 (2012).
- [49] Y. Engel, D. Brink, K. Goeke, S. Krieger, and D. Vautherin, Nucl. Phys. A 249, 215 (1975).
- [50] A. Staszczak, A. Baran, J. Dobaczewski, and W. Nazarewicz, Phys. Rev. C 80, 014309 (2009).
- [51] J. Sadhukhan, J. Dobaczewski, W. Nazarewicz, J. A. Sheikh, and A. Baran, Phys. Rev. C 90, 061304 (2014).
- [52] C. Simenel and A. S. Umar, Phys. Rev. C 89, 031601 (2014).
- [53] J. Zhao, B.-N. Lu, T. Nikšić, and D. Vretenar, Phys. Rev. C 92, 064315 (2015).
- [54] E. K. Hulet, J. F. Wild, R. J. Dougan, R. W. Lougheed, J. H. Landrum, A. D. Dougan, P. A. Baisden, C. M.

Henderson, R. J. Dupzyk, R. L. Hahn, M. Schädel, K. Sümmerer, and G. R. Bethune, Phys. Rev. C **40**, 770 (1989).

[55] J. D. McDonnell, W. Nazarewicz, and J. A. Sheikh,

Phys. Rev. C 87, 054327 (2013).

[56] J. Sadhukhan, W. Nazarewicz, and N. Schunck, Phys. Rev. C  ${\bf 93},\,011304$  (2016).