Internally heated convection beneath a poor conductor

David Goluskin¹[†]

¹Mathematics Department, University of Michigan, Ann Arbor, MI 48109, USA

(Received ?; revised ?; accepted ?. - To be entered by editorial office)

We consider convection in an internally heated layer of fluid that is bounded below by a perfect insulator and above by a poor conductor. The poorly conducting boundary is modelled by a fixed heat flux. Using solely analytical methods, we find linear and energy stability thresholds for the static state, and we construct a lower bound on the mean temperature that applies to all flows. The linear stability analysis yields a Rayleigh number above which the static state is linearly unstable (R_L) , and the energy analysis yields a Rayleigh number below which it is globally stable (R_E) . For various boundary conditions on the velocity, exact expressions for R_L and R_E are found using long-wavelength asymptotics. Each R_E is strictly smaller than the corresponding R_L but is within 1%. The lower bound on the mean temperature is proven for no-slip velocity boundary conditions using the background method. The bound guarantees that the mean temperature of the fluid, relative to that of the top boundary, grows with the heating rate (H) no slower than $H^{2/3}$.

Key words:

1. Introduction

Mathematical models of thermal convection in horizontal fluid layers are studied both as examples of complexity in nonlinear systems and as idealizations of convention in astrophysical, geophysical, and engineering applications. Convection in a layer can be driven by internal heating or cooling, by the boundary conditions, or both. Rayleigh– Bénard (RB) convection (Siggia 1994; Getling 1998; Ahlers *et al.* 2009), which has enjoyed the most attention, is driven solely by the boundary conditions. Internally heated (IH) convection, which is no less fundamental, is driven in its simplest models by constant and uniform volumetric heating. The IH configuration most commonly studied is a fluid layer bounded below by a perfect insulator and above by a perfect conductor. Here, we study a model of IH convection that also is bounded below by a perfect insulator but is bounded above by a *poor* conductor – a configuration considered in very few previous works (Hewitt *et al.* 1980; Ishiwatari *et al.* 1994). This model also describes the dynamics of internally *cooled* convection with the top and bottom boundary conditions exchanged, though here we speak only in terms of internal heating.

The model studied is of interest for several reasons. First, convection that is wholly or partly driven by internal heating or cooling occurs in the Earth's mantle (Schubert *et al.* 2001) and atmosphere (Berlengiero *et al.* 2012), other planetary atmospheres (Ingersoll & Porco 1978; Kaspi *et al.* 2009), the cores of large main-sequence stars (Kippenhahn

† Email address for correspondence: goluskin@umich.edu

$$D. \ Goluskin$$
$$\partial_z T = -\Gamma$$
$$d \qquad H \qquad \downarrow g$$
$$\partial_z T = 0$$

FIGURE 1. Schematic of the convective configuration studied in the present work. Quantities shown are dimensional. The internal heat source (H) and gravitational acceleration (g) are constant and uniform.

& Weigert 1994), and engineered systems involving exothermic chemical or nuclear reactions, including nuclear accident scenarios (Asfia & Dhir 1996; Nourgaliev *et al.* 1997; Grötzbach & Wörner 1999). Especially in the mantle and certain nuclear accidents, the upper boundary may be closer to a poor conductor than to the perfect conductor adopted in many models. Second, the convective configuration studied here is among the simplest possible in the sense that, when it is modelled using the Boussinesq equations, only two dimensionless parameters enter the dynamics (aside from any parameters used in describing the geometry). There are six configurations with this property (Goluskin 2015) – three instances of RB convection and three of IH convection – and the present model is by far the least studied of the six. Finally, the model makes for an unusually tractable 'textbook example' of fluid stability analysis; the linear and nonlinear stability thresholds are close but not identical, and both can be computed analytically for any boundary conditions on the velocity.

We are aware of only two studies of the present configuration (Hewitt *et al.* 1980; Ishiwatari *et al.* 1994). Both examined scale selection using two-dimensional simulations, and for free-slip boundaries Ishiwatari *et al.* (1994) used long-wavelength asymptotics to find the linear instability threshold of the static state and derive an asymptotic equation for the dynamics near onset. Beyond those studies, our results can be compared with work on RB convection between poorly conducting boundaries (e.g. Sparrow *et al.* 1963; Hurle *et al.* 1967; Otero *et al.* 2002; Johnston & Doering 2009) and work on IH convection with a top that conducts perfectly, rather than poorly. The latter configuration was studied early on by Tritton & Zarraga (1967), Roberts (1967), and Thirlby (1970), in many subsequent works reviewed by Kulacki & Richards (1985), and more recently in simulations both at finite Prandtl numbers (Ichikawa *et al.* 2006; Cartland Glover & Generalis 2009; Takahashi *et al.* 2010; Cartland Glover *et al.* 2013) and in the infinite limit (Houseman 1988; Schubert *et al.* 1993; Parmentier *et al.* 1994).

Our mathematical model and its basic features are laid out in §2. For various boundary conditions on the velocity, linear and nonlinear stability thresholds of the static state are found in §3. Integral quantities important to heat transport are addressed in §4, much of which is devoted to proving a lower bound on the mean temperature, and §5 gives concluding remarks.

2. The model

In dimensional terms, we are considering a fluid of thermal diffusivity κ in a layer of height d, heated internally at rate H. The quantity H has units of temperature per time and is equal to the specific rate of heating, normalized by density and specific heat. Figure 1 shows a schematic of this configuration. The perfectly insulating bottom boundary is enforced by a vanishing temperature flux, and the poorly conducting top boundary is modelled by a fixed heat flux, enforced by fixing the vertical temperature gradient to $-\Gamma$ there. The better the fluid transports heat, relative to the top boundary, the more accurate it is to model that boundary with a fixed heat flux (Hurle *et al.* 1967). Our model thus describes a situation where the fluid transports heat much better than the top boundary, which in turn transports heat much better than the bottom boundary. Any layer whose top boundary is much more conductive than its bottom one should be well described by our model whenever convection is sufficiently strong.

Statistically steady convection is possible only when the heat flux across the top boundary balances the internal heat production, hence we require

$$\kappa \Gamma = dH. \tag{2.1}$$

The natural temperature scale in this system is

$$\Delta := d^2 H/\kappa = d\Gamma. \tag{2.2}$$

The quantity $d^2 H/\kappa$ is the usual temperature scale of IH convection, and it agrees in this configuration with $d\Gamma$, the temperature scale of fixed-flux RB convection. Modelling the dynamics using the Boussinesq equations (Spiegel & Veronis 1960; Chandrasekhar 1981), we nondimensionalize lengths by d, temperatures by Δ , and times by the characteristic timescale of thermal diffusion, d^2/κ . The dimensionless dynamics are then governed by

$$\nabla \cdot \mathbf{u} = 0, \tag{2.3}$$

$$\partial_t \mathbf{u} + \mathbf{u} \cdot \boldsymbol{\nabla} \mathbf{u} = -\boldsymbol{\nabla} p + Pr \nabla^2 \mathbf{u} + PrRT\hat{\mathbf{z}}, \qquad (2.4)$$

$$\partial_t T + \mathbf{u} \cdot \boldsymbol{\nabla} T = \nabla^2 T + 1, \tag{2.5}$$

where $\mathbf{u} = (u, v, w)$ is the velocity of the fluid, T is its temperature, and p is its pressure. The heat source has been scaled to unit strength. The dimensionless control parameters, respectively called the Rayleigh and Prandtl numbers, are

$$R := \frac{g\alpha d^3 \Delta}{\kappa \nu}, \qquad \qquad Pr := \frac{\nu}{\kappa}, \qquad (2.6)$$

where g is the constant gravitational acceleration acting in the $-\hat{\mathbf{z}}$ direction, α is the linear coefficient of thermal expansion, Δ is the temperature scale defined by (2.2), and ν is the kinematic viscosity. The above definition of R agrees with the usual definitions of Rayleigh numbers as control parameters in IH convection (Kulacki & Richards 1985) and fixed-flux RB convection (Sparrow *et al.* 1963). As in RB convection, this R is roughly the ratio of inertial forces to viscous forces and can be thought of as the strength with which the flow is driven.

The spatial domain of our model has a dimensionless vertical extent of $0 \le z \le 1$ and is infinite or periodic in its one or two horizontal directions. The dimensionless thermal boundary conditions are

$$\partial_z T|_{z=0} = 0, \qquad \partial_z T|_{z=1} = -1.$$
 (2.7)

For the velocity conditions at the top and bottom, we consider all four permutations of no-slip and free-slip boundaries, which are enforced by

no-slip:
$$u, v, w = 0,$$
 (2.8)

free-slip:
$$\partial_z u, \, \partial_z v, \, w = 0.$$
 (2.9)

When the fluid is static, the unique steady temperature field is horizontally uniform and has the parabolic vertical profile

$$T_{st}(z) = \frac{1}{2}(1-z^2), \qquad (2.10)$$

as shown in figure 2(a). By contrast, figure 2(b) shows the sort of temperature profile

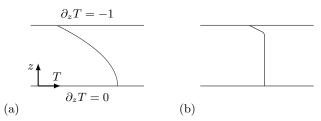


FIGURE 2. Schematics of mean vertical temperature profiles (a) in the static state and (b) as expected in strong convection. The dimensionless thermal boundary conditions are shown.



FIGURE 3. Instantaneous temperature field from a two-dimensional simulation of our model with $R = 1.44 \cdot 10^8$, Pr = 1, a horizontal period of 6, and no-slip boundaries. The hottest fluid (white) is 0.06 dimensionless degrees warmer than the coldest fluid (black).

that we expect at large R, where experience with similar systems suggests that strong convective mixing will render the fluid roughly isothermal outside of an upper thermal boundary layer. Integral quantities related to mean temperature profiles are discussed in §4.

To provide a concrete example of strong convection in our model, we carried out a two-dimensional simulation using nek5000 (Fisher *et al.* 2013). Figure 3 shows a typical temperature field from that simulation. As expected, cold plumes descend from an upper thermal boundary layer. We have not collected quantitative data on heat transport in this model, nor to our knowledge has anyone else.

3. Stability of the static state

To determine the stability of the static state, wherein $\mathbf{u} = \mathbf{0}$ and $T = T_{st}$, we decompose the temperature field as $T(\mathbf{x}, t) = T_{st}(z) + \theta(\mathbf{x}, t)$, where θ is called the temperature fluctuation. Under the Boussinesq equations (2.3)-(2.5), fluctuations evolve according to

$$\boldsymbol{\nabla} \cdot \mathbf{u} = 0, \tag{3.1}$$

$$\partial_t \mathbf{u} + \mathbf{u} \cdot \boldsymbol{\nabla} \mathbf{u} = -\boldsymbol{\nabla} p + Pr \nabla^2 \mathbf{u} + Pr R \,\theta \hat{\mathbf{z}},\tag{3.2}$$

$$\partial_t \theta + \mathbf{u} \cdot \nabla \theta = \nabla^2 \theta + zw, \tag{3.3}$$

where pressure has been redefined to absorbed the T_{st} term. The stability of the static state is equivalent to the stability of the zero solution of the above fluctuation equations, and the latter is more convenient to analyse. Linear and nonlinear stability analyses will yield Rayleigh number thresholds for the static state – R_L and R_E , respectively – such that $R < R_E$ suffices for global stability, and $R > R_L$ suffices for linear instability. Both the linear and nonlinear analyses lead to linear eigenproblems whose spectra must be determined. The derivations of these eigenproblems follow standard methods and are outlined in §3.1 and §3.2. Both eigenproblems are solved exactly by asymptotic expansion in §3.3, which is possible here because the heat fluxes are fixed at both boundaries.

3.1. *Linear stability eigenproblem*

To find a threshold for the linear instability of infinitesimal perturbations, we neglect the nonlinear terms in the fluctuation equations (3.1)-(3.3). The first half of the procedure for finding R_L closely follows the classic calculation for RB convection (Rayleigh 1916; Chandrasekhar 1981). The linearizations of (3.3) and $\hat{\mathbf{z}} \cdot \nabla \times \nabla \times (3.2)$ form a closed pair of evolution equations for w and θ that have the same linear stability threshold as the full equations:

$$\frac{1}{Pr}\partial_t \nabla^2 w = \nabla^4 w + R \nabla_H^2 \theta, \qquad (3.4)$$

$$\partial_t \theta = \nabla^2 \theta + zw, \tag{3.5}$$

where $\nabla_H^2 := \partial_x^2 + \partial_y^2$ is the horizontal Laplacian operator. Regardless of whether the velocity boundary conditions are no-slip or free-slip,

$$w, \,\partial_z \theta = 0 \text{ at } z = 0, 1. \tag{3.6}$$

The final two conditions on w depend on whether the boundaries are no-slip or free-slip and are derived from the definitions (2.8)-(2.9) with the help of the incompressibility condition (2.3). We consider all four combinations here:

no-slip:
$$w'|_{z=0}, w'|_{z=1} = 0,$$
 (3.7)

free-slip top:
$$w'|_{z=0}, w''|_{z=1} = 0,$$
 (3.8)

free-slip bottom:
$$w''|_{z=0}, w'|_{z=1} = 0,$$
 (3.9)

free-slip:
$$w''|_{z=0}, w''|_{z=1} = 0,$$
 (3.10)

where primes denote ∂_z . To apply our results to the dynamically equivalent system of internally *cooled* fluid with an insulating top and poorly conducting bottom, we need only remember that condition (3.8) would correspond to a free-slip bottom and condition (3.9) to a free-slip top.

The righthand side of (3.4)-(3.5) can be regarded as a linear operator acting on $[\nabla^2 w \ \theta]^T$. At the stability threshold we seek, the spectrum of the operator is marginally stable, meaning at least one eigenvalue has a vanishing real part. Here we look only for marginally stable states that are stationary, as opposed to time-dependent. Such time-independent states obey the linear eigenproblem

$$\nabla^4 w = -R \nabla_H^2 \theta, \tag{3.11}$$

$$\nabla^2 \theta = -zw. \tag{3.12}$$

We define R_L as the smallest R at which a stationary, marginally stable state exists:

$$R_L := \inf \{ R \mid (3.11) - (3.12) \text{ has a nonzero solution} \}.$$
(3.13)

The R for which nonzero solutions exist are generalized eigenvalues; at such an R there is a zero in the spectrum of an operator taking the form $\mathcal{A} - R\mathcal{B}$, where \mathcal{A} and \mathcal{B} are linear differential operators.

The condition $R > R_L$ is sufficient for linear instability, but, because we have assumed stationarity, it may not be necessary. Showing that it is necessary would require proving that all marginal states are indeed stationary. This is fairly easy in RB convection (Pellew & Southwell 1940), but the analogous proof fails here because of the non-constant coefficient in equation (3.5). A functional analytical approach has been used to prove stationarity in certain IH configurations (Herron 2001, 2003) but apparently not for fixed-flux thermal boundary conditions.

Because the eigenproblem (3.11)-(3.12) is linear and lacks horizontal boundaries, we

can Fourier transform it in x and y (or, equivalently, apply a normal mode substitution). This yields a separate eigenproblem for each magnitude, k, of the horizontal wavevector:

$$\hat{w}^{(4)} - 2k^2\hat{w}'' + k^4\hat{w} = Rk^2\hat{\theta},\tag{3.14}$$

$$\hat{\theta}'' - k^2 \hat{\theta} = -z\hat{w}, \qquad (3.15)$$

where $\hat{w}(z)$ and $\hat{\theta}(z)$ can be complex but obey the same boundary conditions as w and θ . These ordinary differential eigenproblems have discrete spectra, but the union of their spectra over all possible k is the same as the spectrum of the original partial differential eigenproblem (3.11)-(3.12). Expression (3.13) for R_L thus becomes

$$R_L = \inf_{k^2 > 0} \min \left\{ R \mid (3.14) \text{-} (3.15) \text{ has a nonzero solution} \right\}, \tag{3.16}$$

where k^2 cannot be zero because horizontally uniform w would violate incompressibility.

In similar models of IH convection, the value of R_L must be found by solving the eigenproblem (3.14)-(3.15) numerically for various fixed k (Roberts 1967; Kulacki & Goldstein 1975). In the present case, we have carried out such numerics only to confirm that, for all four pairs of velocity conditions, the generalized eigenvalue R decreases monotonically as $k^2 \rightarrow 0$. The infimum of expression (3.16) can thus be replaced by the long-wavelength limit,

$$R_L = \lim_{k^2 \to 0} \min \left\{ R \mid (3.14) \text{-} (3.15) \text{ has a nonzero solution} \right\}, \tag{3.17}$$

and an exact analytical expression for R_L can be found by asymptotically expanding the eigenproblem in k^2 . This has been done for free-slip boundaries by Ishiwatari *et al.* (1994) and is carried out for other velocity conditions in §3.3.

Monotonic decrease of the generalized eigenvalue R as $k^2 \rightarrow 0$ has been found in various other convective systems where heat fluxes are fixed on both boundaries (Sparrow *et al.* 1963; Chapman *et al.* 1980; Depassier & Spiegel 1982). We do not know of any analytical proofs of this feature, though it seems to be a fairly general consequence of such boundary conditions.

3.2. Energy stability eigenproblem

Returning to the nonlinear fluctuation equations (3.1)-(3.3), we now seek a Rayleigh number, R_E , below which the static state is globally stable. As in most studies of fluid stability, we prove such a threshold using the energy method (Serrin 1959; Joseph 1976; Straughan 2004). In particular, we follow Joseph (1965) in considering (generalized) energies of the form

$$E_{\gamma}[\mathbf{u},\theta](t) := \frac{1}{2} \oint \left(\frac{1}{\Pr R} |\mathbf{u}|^2 + \gamma \theta^2\right) d\mathbf{x}, \qquad (3.18)$$

where $\gamma > 0$ is a coupling parameter to be chosen later, and where f denotes an average over the volume. The stability of the static state follows if the energy is a Lyapunov functional – that is, if

$$E_{\gamma}[\mathbf{u},\theta] \ge 0, \tag{3.19}$$

$$\frac{d}{dt}E_{\gamma}[\mathbf{u},\theta] \leqslant 0 \tag{3.20}$$

for all possible **u** and θ , with equality holding only when both arguments are zero. The first condition always holds here since all parameters in definition (3.18) are positive. The second condition cannot hold when $R > R_L$ since nonlinear stability would be inconsistent with linear instability. The most we hope for is finding a threshold $R_{E_{\gamma}}$, where $R_{E_{\gamma}} \leq R_L$, such that $R < R_{E_{\gamma}}$ is a sufficient condition for the second Lyapunov condition (3.20) to hold.

We prove stability up to the largest threshold we can by choosing the value of γ that maximizes $R_{E_{\gamma}}$. An even larger threshold might be proven by optimizing over a broader family of Lyapunov functions than the ansatz (3.18). However, the condition (3.20) is generally very hard to check for a candidate functional. Like most authors, with a few exceptions (Kaiser *et al.* 2005; Huang *et al.* 2015), we have avoided this difficulty by the energy method, which entails restricting ourselves to Lyapunov functions that (1) are quadratic in the fluctuation variables, and (2) are conserved by the nonlinear terms of the evolution equations (3.1)-(3.3). For such energies, a condition on the spectrum of a linear eigenproblem, introduced below, suffices to guarantee that $\frac{d}{dt}E_{\gamma} \leq 0$.

The spectral condition that is sufficient for Lyapunov stability has been derived and solved numerically in similar IH configurations (Kulacki & Goldstein 1975; Straughan 1990). We can see how the eigenproblem arises by adding the volume averages of $\frac{1}{PrR}\mathbf{u} \cdot (3.2)$ and $\gamma \theta \times (3.3)$, and then integrating by parts to find

$$\frac{d}{dt}E_{\gamma} = -\int \left[\frac{1}{R}|\nabla \mathbf{u}|^2 + \gamma |\nabla \theta|^2 - (1+\gamma z)\,w\theta\right] d\mathbf{x}.$$
(3.21)

Relaxing the dynamical constraints on \mathbf{u} and θ in the above expression gives

$$\frac{d}{dt}E_{\gamma} \leqslant -\inf_{\substack{\mathbf{u},\theta \in H^{2} \\ \nabla \cdot \mathbf{u} = 0 \\ \text{BCs}}} \left\{ \oint \left[\frac{1}{R} |\nabla \mathbf{u}|^{2} + \gamma |\nabla \theta|^{2} - (1 + \gamma z) \, w\theta \right] d\mathbf{x} \right\},$$
(3.22)

where the infimum of the functional is over sufficiently smooth \mathbf{u} and θ that are subject only to incompressibility and the dynamical boundary conditions. The Euler-Lagrange equations of this functional, like the linear stability equations, can be reduced to a closed system for w and θ ,

$$\nabla^4 w = -\frac{1}{2}R(1+\gamma z)\nabla^2_H \theta, \qquad (3.23)$$

$$\gamma \nabla^2 \theta = -\frac{1}{2} (1 + \gamma z) w, \qquad (3.24)$$

where w and θ in the Euler-Lagrange equations obey the same boundary conditions as the dynamical variables of the same name. If R lies below the spectrum of this eigenproblem, then $\frac{d}{dt}E_{\gamma} \leq 0$. (This is demonstrated by Straughan 1990, for example, using a rescaling of θ that simplifies the argument.) The condition $R < R_{E_{\gamma}}$ thus suffices for Lyapunov stability, where

$$R_{E_{\gamma}} := \inf \left\{ R \mid (3.23) \cdot (3.24) \text{ has a nonzero solution} \right\}.$$

$$(3.25)$$

As in the linear stability analysis of $\S3.1$, we can Fourier transform in the horizontal directions to get an ordinary differential equation eigenproblem for each horizontal wavevector magnitude, k:

$$\hat{w}^{(4)} - 2k^2\hat{w}'' + k^4\hat{w} = \frac{1}{2}Rk^2(1+\gamma z)\hat{\theta}, \qquad (3.26)$$

$$\gamma(\hat{\theta}'' - k^2 \hat{\theta}) = -\frac{1}{2} (1 + \gamma z) \hat{w}. \tag{3.27}$$

Expression (3.25) then becomes

$$R_{E_{\gamma}} = \inf_{k^2 > 0} \min \left\{ R \mid (3.26) \cdot (3.27) \text{ has a nonzero solution} \right\}.$$
(3.28)

Since E_{γ} is only certain to be a valid Lyapunov functional when $R < R_{E_{\gamma}}$, we get the strongest result by choosing γ to maximize $R_{E_{\gamma}}$. This optimized threshold is what we

call R_E . That is,

$$R_E := \max_{\gamma > 0} \inf_{k^2 > 0} \min \left\{ R \mid (3.26) \cdot (3.27) \text{ has a nonzero solution} \right\}.$$
(3.29)

As in the linear stability analysis, the infimum in the above expression occurs as $k^2 \rightarrow 0$. We have confirmed this statement, at least for the optimal values of γ that we eventually choose, by numerically solving the eigenproblem (3.26)-(3.27) for various k. Again we can replace the infimum with the $k^2 \rightarrow 0$ limit,

$$R_E = \max_{\gamma > 0} \lim_{k^2 \to 0} \min \left\{ R \mid (3.26) \cdot (3.27) \text{ has a nonzero solution} \right\}, \qquad (3.30)$$

and we can solve the energy stability eigenproblem by expanding asymptotically in k^2 .

3.3. Analytical solution of the stability eigenproblems

To evaluate expression (3.17) for R_L and expression (3.30) for R_E , we expand the eigenproblems (3.14)-(3.15) and (3.26)-(3.27), respectively, in the small quantity k^2 . Longwavelength expansions have been applied previously to convective models with fixed-flux thermal boundary conditions, both to find R_L and to capture the nonlinear dynamics near onset (Childress & Spiegel 2004; Chapman & Proctor 1980; Chapman *et al.* 1980; Ishiwatari *et al.* 1994), although we are not aware of their use in finding R_E .

Anticipating that $O(\hat{w}) = k^2 O(\hat{\theta})$ in the asymptotic solutions of both eigenproblems, we apply the expansions

$$\hat{w}(z) = k^2 W_0(z) + k^4 W_2(z) + \cdots,$$
(3.31)

$$\hat{\theta}(z) = \theta_0(z) + k^2 \theta_2(z) + \cdots, \qquad (3.32)$$

$$R = R_0 + k^2 R_2 + \cdots, (3.33)$$

where $R_0 = R_L$ in the linear analysis, and $R_0 = R_{E_{\gamma}}$ in the energy analysis. From the eigenproblems (3.14)-(3.15) and (3.26)-(3.27), we need the $\hat{\theta}$ equations only at O(1) and $O(k^2)$ and the \hat{w} equations only at O(1):

linear analysis:
$$\theta_0'' = 0, \quad W_0^{(4)} = R_L \theta_0, \quad \theta_2'' = \theta_0 - z W_0,$$
 (3.34)

energy
analysis:
$$\theta_0'' = 0, \quad W_0^{(4)} = \frac{1}{2}R_{E_\gamma}(1+\gamma z)\theta_0, \quad \theta_2'' = \theta_0 - \frac{1}{2}(1/\gamma + z)W_0, \quad (3.35)$$

where all W_n and θ_n satisfy the same boundary conditions as w and θ .

In both the linear and energy analyses, the θ_0 equations and their boundary conditions require that θ_0 be constant. The nonzero constants arbitrarily fix the magnitudes of the eigenfunctions, so we take $\theta_0 \equiv 1$ for convenience. The W_0 equations give

$$W_0(z) = \begin{cases} R_L P(z) & \text{linear analysis} \\ R_{E_\gamma} Q_\gamma(z) & \text{energy analysis,} \end{cases}$$
(3.36)

where P(z) and $Q_{\gamma}(z)$ are the unique polynomials of orders 4 and 5, respectively, that satisfy the w boundary conditions and

$$P^{(4)}(z) = 1, (3.37)$$

$$Q_{\gamma}^{(4)}(z) = \frac{1}{2}(1+\gamma z). \tag{3.38}$$

The appendix gives P(z) and $Q_{\gamma}(z)$ for all four pairs of velocity conditions. Finally, the θ_2 equations provide consistency conditions that can be solved for R_L and $R_{E_{\gamma}}$. Since

	R_L	R_E	gap
		1429.86	
free-slip top	576	573.391	0.453%
free-slip bottom	720	714.929	0.704%
free-slip	240	239.055	0.394%

TABLE 1. Rayleigh numbers above which the static state is linearly unstable (R_L) and below which the static state is Lyapunov stable (R_E) , along with the the percentage of R_L by which R_E falls short of R_L . Exact expressions for R_E are given in table 2. The finding $R_L = 240$ for free-slip boundaries agrees with Ishiwatari *et al.* (1994).

	$R_{E_{\gamma}}$	γ^*	R_E
no-slip	$\frac{100800\gamma}{9\gamma^2+35\gamma+35}$	$\frac{\sqrt{35}}{3}$	$2880(6\sqrt{35}-35)$
free-slip top	$\frac{403200\gamma}{99\gamma^2+350\gamma+315}$	$\frac{\sqrt{35}}{\sqrt{11}}$	$360(9\sqrt{385} - 175)$
free-slip bottom	$\frac{403200\gamma}{64\gamma^2+280\gamma+315}$	$\frac{3\sqrt{35}}{8}$	$1440(6\sqrt{35}-35)$
free-slip	$\frac{30240\gamma}{16\gamma^2+63\gamma+63}$	$\frac{3\sqrt{7}}{4}$	$1440(8\sqrt{7}-21)$

TABLE 2. The threshold $(R_{E_{\gamma}})$ below which the energy E_{γ} is proven to be a Lyapunov functional for the static state, the optimal coupling parameter (γ^*) that maximizes this threshold, and the maximized threshold (R_E) . Numerical approximations of R_E are given in table 1.

the fixed-flux boundary conditions require that $\int_0^1 \theta_2''(z) dz$ vanish, the θ_2 equations can be integrated and rearranged to find

$$R_L = \frac{1}{\int_0^1 zP(z)dz},$$
(3.39)

$$R_{E_{\gamma}} = \frac{2}{\int_0^1 (1/\gamma + z) Q_{\gamma}(z) dz}.$$
(3.40)

Values of R_L for various boundary conditions on the velocity are given in table 1. These result from evaluating the integral (3.39) with the P(z) given in the appendix. Since noslip boundaries exert stresses that slow the fluid, it is unsurprising that the Rayleigh number needed to induce convection is smallest when the velocity conditions are both free-slip, larger when the conditions are mixed, and larger still when the conditions are both no-slip. When the velocity boundary conditions are mixed, R_L is smaller when the top boundary is the free-slip one. This is reasonable because it is the unstable temperature gradient near the top boundary that drives the flow, and we expect from related studies of IH convection (Kulacki & Richards 1985) that mean velocities will be larger in the top half of the layer. A free-slip top thus encourages motion more than a free-slip bottom does.

Table 2 gives the expressions for $R_{E_{\gamma}}$ that are found by evaluating the integral (3.40)

with the $Q_{\gamma}(z)$ given in the appendix. Also shown are the optimal coupling parameters, γ^* , that maximize these $R_{E_{\gamma}}$, as well as the maximized values, R_E .

The approximate numerical value of each R_E is given alongside the corresponding R_L in table 1. For each pair of velocity conditions, R_E falls short of R_L by less than 1%. It is unknown whether subcritical convection can occur in the small gap between R_E and R_L , though it can indeed occur when the top boundary is a perfect conductor, rather than a poor one (Tveitereid & Palm 1976; Busse 2014).

4. Heat transport

The stability analysis of the static state in §3 determines whether convection occurs at a given R, except in the narrow range between R_E and R_L . At R large enough for convection to occur, we would like to predict quantitative features of the flow, especially quantities related to vertical heat transport.

Net heat transport is fixed in our model, being equal to both the flux at the top boundary and the rate of internal heating. The relative contributions of convection and conduction to the net transport, on the other hand, are dynamically determined. Several integral quantities are useful in characterizing these contributions. One such quantity, the mean fluid temperature, we bound from below in §4.1. Other useful quantities are discussed in §4.2.

For our notation, we let an overline denote an average over the horizontal directions and infinite time, while angle brackets denote an average over volume and infinite time. Assuming periodicity on a horizontal domain of $[0, L_x] \times [0, L_y]$,

$$\overline{f}(z) := \liminf_{\tau \to \infty} \frac{1}{\tau} \frac{1}{L_x L_y} \int_0^\tau dt \int_0^{L_y} dy \int_0^{L_x} dx \, f(\mathbf{x}, t), \tag{4.1}$$

$$\langle f \rangle := \liminf_{\tau \to \infty} \frac{1}{\tau} \frac{1}{L_x L_y} \int_0^\tau dt \int_0^1 dz \int_0^{L_y} dy \int_0^{L_x} dx \, f(\mathbf{x}, t).$$
(4.2)

If the domain is infinite, averages over x and y can instead be defined as limits. Defining time averages using limit, as opposed to lim sup, gives us a stronger result since the lower bound we find would be the same in either case.

4.1. Lower bound on mean temperature

We now prove a lower bound on $\langle T - \overline{T}_T \rangle$ – the mean temperature of the fluid, relative to the mean temperature of the top boundary, \overline{T}_T . The comparison to \overline{T}_T is crucial; the volume average of T alone cannot change from its initial value and so says nothing about the flow. The quantity $\langle T - \overline{T}_T \rangle$ satisfies the uniform bounds

$$0 < \langle T - \overline{T}_T \rangle \leqslant \frac{1}{3}. \tag{4.3}$$

The lower bound follows from expression (4.7) below. To derive the upper bound, we integrate z^2 against the T equation (2.5) to find $1/3 - \langle T - \overline{T}_T \rangle = \langle zwT \rangle$. Incompressibility then gives $\langle zwT \rangle = \langle zw\theta \rangle$, multiplying θ against the temperature fluctuation equation (3.3) gives $\langle zw\theta \rangle = \langle |\nabla \theta|^2 \rangle \ge 0$, and combining these relations gives $\langle T - \overline{T}_T \rangle \le 1/3$.

The upper bound on $\langle T - \overline{T}_T \rangle$ is saturated only by the static state, in which heat is transported up and out of the layer by conduction alone. When R is raised, and some of the net heat transport is taken over by convection, $\langle T - \overline{T}_T \rangle$ must fall. Since R is proportional to the dimensional heating rate, H, this decrease in $\langle T - \overline{T}_T \rangle$ might seem counterintuitive until we recall that temperature has essentially been normalized by its

value in the static state. If $\langle T - \overline{T}_T \rangle$ decreases as R is raised, this means only that the dimensional mean temperature, $\Delta \langle T - \overline{T}_T \rangle$, grows sublinearly with H.

Experience with other convective systems strongly suggests that the flow will become ever more energetic and complicated as $R \to \infty$, and meanwhile $\langle T - \overline{T}_T \rangle \to 0$. The belief that $\langle T - \overline{T}_T \rangle$ vanishes is analogous to the belief that the Nusselt number grows unboundedly in RB convection, and we are not aware of any method for proving such claims. What we can prove, beyond the uniform bounds (4.3), is a lower bound on how quickly $\langle T - \overline{T}_T \rangle$ decreases toward zero. The proof occupies the remainder of this subsection, but its result at leading order in R is simply

$$\langle T - \overline{T}_T \rangle \gtrsim 1.28 R^{-1/3}.$$

$$(4.4)$$

In dimensional terms, the above bound says that the mean temperature, relative to that of the top boundary, grows with the heating rate no slower than $H^{2/3}$. We cannot judge the tightness of this bound since we are unaware of any experimental studies of $\langle T - \overline{T}_T \rangle$.

4.1.1. Background decomposition

We derive a lower bound on $\langle T - \overline{T}_T \rangle$ using the *background method* (Doering & Constantin 1992; Constantin & Doering 1996). The result is proven only for *no-slip* boundaries, like the related bound that has been proven for fixed-flux RB convection (Otero *et al.* 2002). The background method entails decomposing the temperature field into a chosen background profile, $\tau(z)$, and remaining part, $\Theta(\mathbf{x}, t)$:

$$T(\mathbf{x},t) = \tau(z) + \Theta(\mathbf{x},t). \tag{4.5}$$

The bound we obtain depends on our choice of τ . This τ does not generally solve the governing equations, in which case Θ does not obey the fluctuation equations (3.1)-(3.3).

The background profile τ must satisfy three conditions. First, it must be continuous. Second, it must obey the same fixed-flux boundary conditions (2.7) as T, so that Θ satisfies the homogenous conditions

$$\partial_z \Theta = 0 \text{ at } z = 0, 1. \tag{4.6}$$

As explained shortly, the boundary conditions on τ do not actually constrain our choice of background profile since they can be met by vanishingly thin boundary layers that do not affect the resulting bound. Finally, we must choose a τ for which we can show that a particular functional Q, introduced below, is non-negative.

We will bound $\langle T - \overline{T}_T \rangle$ subject not to its full dynamical constraints but only to incompressibility, boundary conditions, and three integral relations found by taking $\langle T \times (2.5) \rangle$, $\langle \tau \times (2.5) \rangle$, and $\langle \mathbf{u} \cdot (2.4) \rangle$. After integration by parts, these relations are

$$\langle T - \overline{T}_T \rangle = \langle | \mathbf{\nabla} T |^2 \rangle,$$

$$\tag{4.7}$$

$$\langle \tau' \Theta' \rangle = \langle \tau - \tau_T \rangle - \langle \tau'^2 \rangle + \langle \tau' w \Theta \rangle, \qquad (4.8)$$

$$R\left\langle wT\right\rangle = \left\langle |\nabla \mathbf{u}|^2\right\rangle,\tag{4.9}$$

where primes denote ordinary or partial z-derivatives. Time derivatives have vanished from (4.7)-(4.9) because the volume integrals of $|\mathbf{u}|$ and |T| are bounded uniformly in time, a fact that follows from the present analysis (cf. Doering & Constantin 1992). Relations (4.7) and (4.9) are the IH convection analogs of the power integrals of RB convection (Malkus 1954; Howard 1963).

The quantity we seek to bound appears in relation (4.7), which can be expanded as

$$\langle T - \overline{T}_T \rangle = \langle \tau'^2 \rangle + \langle |\nabla \Theta|^2 \rangle + 2 \langle \tau' \Theta' \rangle.$$
 (4.10)

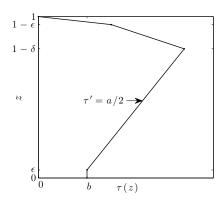


FIGURE 4. Schematic of the background profile, $\tau(z)$, that we consider. The parameters δ , a, and b are optimized to maximize the lower bound (4.13) while maintaining the non-negativity of Q. We can neglect the two layers of thickness ϵ in our analysis (see text).

As done by Lu *et al.* (2004), we apply relations (4.8)-(4.9) to (4.10) and find

$$\langle T - \overline{T}_T \rangle = 2 \langle \tau - \tau_T \rangle - \langle \tau'^2 \rangle + Q,$$
 (4.11)

where

$$\mathcal{Q} := \frac{a}{R} \left\langle |\boldsymbol{\nabla} \mathbf{u}|^2 \right\rangle + \left\langle |\boldsymbol{\nabla} \Theta|^2 \right\rangle + \left\langle (2\tau' - a)w\Theta \right\rangle, \tag{4.12}$$

and a > 0 is to be fixed later. We must choose an admissible τ for which we can show that $\mathcal{Q} \ge 0$, where \mathcal{Q} is treated as a functional of any Θ and incompressible **u** that are sufficiently smooth and satisfy the dynamical boundary conditions. When $\mathcal{Q} \ge 0$, expression (4.11) gives the bound

$$\langle T - \overline{T}_T \rangle \ge 2 \langle \tau - \tau_T \rangle - \langle \tau'^2 \rangle.$$
 (4.13)

Having already relaxed the full dynamical constraints, we further limit our scope to τ profiles that are piecewise linear. These simplifications lead to a suboptimal bound but let us reach it analytically, which is necessary for the bound to apply at arbitrarily large R.

4.1.2. Piecewise linear background profile

Figure 4 shows the family of τ that we consider here. In principle, the boundary layers of thickness ϵ are needed to satisfy the fixed-flux thermal boundary conditions, so that Θ obeys the corresponding homogenous conditions. In practice, however, carrying ϵ through the analysis and then taking $\epsilon \to 0$ yields the same bound as setting $\epsilon \equiv 0$ at the start, so we simply do the latter. Our calculation thus excludes the $O(\epsilon)$ terms that would make it fully rigorous but arrives at the same result. The fact that the thermal boundary conditions on τ effectively can be ignored relies on the conditions being fixed-flux. When a boundary layer is used to meet a fixed-*temperature* condition, its effect on the resulting bound does not generally vanish as its thickness goes to zero because its slope approaches infinity.

With $\epsilon \equiv 0$, our ansatz for τ consists of only two linear pieces:

$$\tau(z) = \begin{cases} \left[\frac{b}{\delta} + \frac{a}{2}\left(\frac{1}{\delta} - 1\right)\right](1-z) & 1-\delta \leqslant z \leqslant 1\\ b + \frac{a}{2}z & 0 \leqslant z \leqslant 1-\delta, \end{cases}$$
(4.14)

where figure 4 shows the geometric meanings of δ , a, and b. The top temperature is fixed as $\tau_T = 0$ for convenience since adding a constant to τ does not affect the bound

(4.13). The upper piece of τ turns out to be a boundary layer because we must choose an expression for its thickness, δ , that vanishes as $R \to \infty$. The lower piece of τ is chosen to have a slope of a/2, whatever the value of a we fix later – a known trick for making the sign-indefinite term of Q vanish outside the boundary layer (Constantin & Doering 1996; Lu *et al.* 2004). With the ansatz (4.14) chosen for τ , the lower bound (4.13) becomes

$$\langle T - \overline{T}_T \rangle \ge b(2 - \delta) + \frac{a}{2}(1 - \delta) - \left(\frac{a^2}{4} + ab\right)\left(\frac{1}{\delta} - 1\right) - \frac{b^2}{\delta}.$$
 (4.15)

4.1.3. Optimal parameter choices

We seek the optimal parameters $-\delta^*$, a^* , and b^* – that maximize the lower bound (4.13) while still letting us show $\mathcal{Q} \ge 0$. There is one optimality condition that is unaffected by the requirement that $\mathcal{Q} \ge 0$; the lower bound (4.15) is maximized when its partial derivative with respect to a vanishes, and this requires that

$$b^* = \frac{1}{2}(\delta - a). \tag{4.16}$$

Making this optimal choice, we eliminate b from the bound to find

$$\left\langle T - \overline{T}_T \right\rangle \geqslant \frac{3}{4}\delta - \frac{1}{2}a - \frac{1}{2}\delta^2 + \frac{1}{2}a\delta - \frac{1}{4}a^2.$$

$$(4.17)$$

It remains to choose δ and a optimally, but first we must find conditions on these parameters that ensure $Q \ge 0$.

Determining conditions sufficient for $\mathcal{Q} \ge 0$ requires some functional analysis to bound the magnitude of the sign-indefinite term, $\langle (2\tau' - a)w\Theta \rangle$. Following Otero *et al.* (2002), we can proceed in spectral space, noting that \mathcal{Q} is bounded below by an integral over horizontal wavevectors:

$$\mathcal{Q} \ge \int_{\mathbf{k}} \mathcal{Q}_{\mathbf{k}} d\mathbf{k}, \tag{4.18}$$

where

$$\mathcal{Q}_{\mathbf{k}} := \frac{a}{R} \left\langle \frac{1}{k^2} | \hat{w}_{\mathbf{k}}'' |^2 + 2 | \hat{w}_{\mathbf{k}}' |^2 + k^2 | \hat{w}_{\mathbf{k}} |^2 \right\rangle + \left\langle | \hat{\Theta}_{\mathbf{k}}' |^2 + k^2 | \hat{\Theta}_{\mathbf{k}} |^2 \right\rangle + \Re \left\langle (2\tau' - a) \widetilde{w}_{\mathbf{k}} \hat{\Theta}_{\mathbf{k}} \right\rangle, \tag{4.19}$$

and where $\hat{w}_{\mathbf{k}}(z)$ and $\hat{\Theta}_{\mathbf{k}}(z)$ are the horizontal Fourier transforms of w and Θ , $\tilde{w}_{\mathbf{k}}$ is the complex conjugate of $\hat{w}_{\mathbf{k}}$, and \mathfrak{R} denotes the real part of a complex quantity. Incompressibility has been used to eliminate horizontal velocity components from $\mathcal{Q}_{\mathbf{k}}$. The sign-indefinite term of $\mathcal{Q}_{\mathbf{k}}$ is nonzero only in the boundary layer, and its magnitude there is bounded by (Otero *et al.* 2002)

$$\left|\Re\left\langle (2\tau'-a)\widetilde{w}_{\mathbf{k}}\hat{\Theta}_{\mathbf{k}}\right\rangle\right| \leqslant \frac{\delta^{2}}{4\sqrt{2}} \left(\frac{\alpha}{k^{2}}\left\langle |\hat{w}_{\mathbf{k}}^{\prime\prime}|^{2}\right\rangle + \beta\left\langle |\hat{w}_{\mathbf{k}}^{\prime}|^{2}\right\rangle + \frac{1}{\beta}\left\langle |\hat{\Theta}_{\mathbf{k}}^{\prime}|^{2}\right\rangle + \frac{k^{2}}{\alpha}\left\langle |\hat{\Theta}_{\mathbf{k}}|^{2}\right\rangle\right),\tag{4.20}$$

where we have made use of the fact that $2\tau' - a = -1$ in the boundary layer for the optimal choice $b^* = \frac{1}{2}(\delta - a)$. The above estimate, and no other part of our proof, relies on the assumption of no-slip boundaries. The two previous expressions give

$$\mathcal{Q}_{\mathbf{k}} \geq \frac{1}{k^{2}} \left(\frac{a}{R} - \frac{\alpha \delta^{2}}{4\sqrt{2}} \right) \left\langle |\hat{w}_{\mathbf{k}}''|^{2} \right\rangle + \left(\frac{2a}{R} - \frac{\beta \delta^{2}}{4\sqrt{2}} \right) \left\langle |\hat{w}_{\mathbf{k}}'|^{2} \right\rangle + \left(1 - \frac{\delta^{2}}{4\sqrt{2}\beta} \right) \left\langle |\hat{\Theta}_{\mathbf{k}}'|^{2} \right\rangle + k^{2} \left(1 - \frac{\delta^{2}}{4\sqrt{2}\alpha} \right) \left\langle |\hat{\Theta}_{\mathbf{k}}|^{2} \right\rangle. \quad (4.21)$$

The non-negativity of all four coefficients in the above inequality suffices for the nonnegativity of each $Q_{\mathbf{k}}$ and, in turn, of Q. We choose $\alpha = \beta = \delta^2/4\sqrt{2}$, which is as large as the latter two coefficients allow. The non-negativity of the first coefficient, which also implies that of the second, then requires $a \ge \frac{1}{32}R\delta^4$. Our lower bound will be maximized

by letting δ be as large as possible while guaranteeing $\mathcal{Q} \ge 0$, so we choose

$$a^* = \frac{1}{32}R\delta^4,$$
 (4.22)

after which the bound (4.17) becomes

$$\langle T - \overline{T}_T \rangle \ge \frac{3}{4}\delta - \frac{1}{64}R\delta^4 - \frac{1}{2}\delta^2 + \frac{1}{64}R\delta^5 - \frac{1}{4096}R^2\delta^8.$$
 (4.23)

To avoid both positive terms in the lower bound being subdominant when $R \to \infty$, we must choose δ no larger than $O(R^{-1/3})$. For such δ , the last three terms are subdominant, so

$$\left\langle T - \overline{T}_T \right\rangle \gtrsim \frac{3}{4}\delta - \frac{1}{64}R\delta^4$$

$$\tag{4.24}$$

at large R. The optimal δ^* that maximizes this leading-order expression is proportional to $R^{-1/3}$. Finding this δ^* and using it to put expressions (4.22) and (4.16) for a^* and b^* in terms of R gives

$$\delta^* = 12^{1/3} R^{-1/3}, \qquad a^* = \frac{3 \cdot 12^{1/3}}{8} R^{-1/3}, \qquad b^* = \frac{5 \cdot 12^{1/3}}{16} R^{-1/3}. \tag{4.25}$$

With these parameter choices, $\tau' = -\frac{1}{2} + O(R^{-1/3})$ in the boundary layer. This is roughly half of what $\partial T/\partial z$ would be in the thermal boundary layer of an actual flow. In fixedflux RB convection, on the other hand, the boundary layers of a similarly optimized τ profile have the *same z*-derivative as the dynamical T field at the boundaries.

Applying the optimal δ^* to the exact expression (4.23), we at last obtain our lower bound on the mean temperature,

$$\langle T - \overline{T}_T \rangle \ge \frac{9}{8} \left(\frac{3}{2}\right)^{1/3} R^{-1/3} - \frac{89}{64} \left(\frac{3}{2}\right)^{2/3} R^{-2/3}.$$
 (4.26)

At large R, this bound scales like $R^{-1/3}$ and reduces to expression (4.4). The lower bound on mean temperature proven by Lu *et al.* (2004) for a different internally heated configuration also scales like $R^{-1/3}$.

4.2. Other quantities important to heat transport

We turn now to other integral quantities that, like $\langle T - \overline{T}_T \rangle$, bear on the relative contributions of conduction and convection. The vertical heat flux, J, at a point is the sum of the fluxes due to conduction, J_{cond} , and convection, J_{conv} . In our nondimensionalization,

$$J = J_{cond} + J_{conv} \tag{4.27}$$

$$= -\partial_z T + wT. \tag{4.28}$$

The components of mean heat flux across a horizontal surface, $-\overline{T}'(z)$ and $\overline{wT}(z)$, are not known *a priori*, but their sum is; integrating the temperature equation (2.5) over the horizontal directions, time, and [0, z] gives

$$\overline{J}(z) = -\overline{T}'(z) + \overline{wT}(z) = z.$$
(4.29)

This balance expresses the fact that, because the bottom boundary is insulating, the mean upward flux at height z is equal to the rate, also z, at which heat is produced below that height. Integrating expression (4.29) over the vertical extent gives another useful balance,

$$\langle J \rangle = \delta \overline{T} + \langle wT \rangle = \frac{1}{2},$$
(4.30)

where $\delta \overline{T} := \overline{T}_B - \overline{T}_T$ is the difference between the mean temperatures at the bottom and top boundaries. That is, the mean heat flux over the layer is 1/2 and is the sum of the conductive and convective parts, $\delta \overline{T}$ and $\langle wT \rangle$

4.2.1. Mean temperature difference

The relative contributions of conduction and convection can be characterized in similar but not identical ways by two quantities: the relative mean temperature of the fluid, $\langle T - \overline{T}_T \rangle$, and the mean temperature difference between the boundaries, $\delta \overline{T}$, which is also the mean conductive transport across the layer. (We could equally well speak of $\langle wT \rangle$ instead of $\delta \overline{T}$ since we know they sum to 1/2.) For $\delta \overline{T}$ we have the uniform upper bound

$$\delta \overline{T} \leqslant \frac{1}{2}.\tag{4.31}$$

A lower bound of zero seems likely, but we have not proven it. The upper bound follows from expressions (4.9) and (4.30). Much like $\langle T - \overline{T}_T \rangle$, the quantity $\delta \overline{T}$ saturates its upper bound of 1/2 only in the static state, and we expect but do not know how to prove that $\delta \overline{T} \to 0$ as $R \to \infty$. In this limit, the net heat transport would be accomplished solely by convection, rather than conduction.

At large R, we expect $\delta \overline{T}$ and $\langle T - \overline{T}_T \rangle$ to be even more similar. Strong convection typically renders $\overline{T}(z)$ profiles roughly isothermal outside of boundary layers, as in the schematic of figure 2(b), and here this would mean $\delta \overline{T} \sim \langle T - \overline{T}_T \rangle$. Even with boundary conditions for which large-scale shear might keep the interior far from isothermal (Goluskin *et al.* 2014; van der Poel *et al.* 2014), we still expect $\delta \overline{T}$ and $\langle T - \overline{T}_T \rangle$ to scale similarly at large R. Thus, since we have proven in §4.1 that $\langle T - \overline{T}_T \rangle$ can decay no faster than $R^{-1/3}$, it seems likely that the same is true of $\delta \overline{T}$.

Proving a parameter-dependent lower bound on $\delta \overline{T}$ remains an open challenge. The challenge is novel because $\delta \overline{T}$ is related to $\langle |\nabla \mathbf{u}|^2 \rangle$, via expressions (4.9) and (4.30), but not to $\langle |\nabla T|^2 \rangle$. The background method would thus require decomposing \mathbf{u} , whereas past applications of the method to convection have decomposed T and bounded quantities related to $\langle |\nabla T|^2 \rangle$.

4.2.2. Nusselt numbers and diagnostic Rayleigh numbers

In convective systems, the relative contributions of conduction and convection to net heat transport are often expressed using dimensionless *Nusselt numbers*, *N*. One particular definition of *N*, together with a *diagnostic Rayleigh number*, *Ra*, works well to reveal the parallels between RB configurations with different thermal boundary conditions (Otero *et al.* 2002; Verzicco & Sreenivasan 2008; Johnston & Doering 2009; Wittenberg 2010). We define *N* and *Ra* in a way that agrees with these RB studies and extends to IH convection:

$$N := \frac{\langle J \rangle}{\langle J_{cond} \rangle}, \qquad \qquad Ra := R \frac{\langle J_{cond} \rangle}{\langle J_{cond} \rangle_{st}}, \qquad (4.32)$$

where $\langle J \rangle$ and $\langle J_{cond} \rangle$ refer to the developed flow, while $\langle J_{cond} \rangle_{st}$ refers to the static state. In our present model,

$$N = \frac{1}{2\delta\overline{T}} = \frac{1}{1 - 2\langle wT \rangle}, \qquad Ra = R/N.$$
(4.33)

The definition (2.6a) of the control parameter R uses the dimensional temperature scale Δ , given in expression (2.2), that is proportional to the temperature difference between the boundaries in the static state. The diagnostic parameter Ra essentially replaces this static temperature difference with that in the developed flow. The two parameters agree in the static state, but Ra < R in sustained convection.

Restated in terms of the N we have defined, the basic features of $\delta \overline{T}$ described in §4.2.1 are: N = 1 in the static state, N > 1 in sustained flows, and we expect N to grow

without bound as $R \to \infty$. These same statements apply to the usual Nusselt number of RB convection. We have further argued (without proof) in §4.2.1 that $\delta \overline{T}$ can decay no faster than $R^{-1/3}$. This would be equivalent to N growing no faster than $Ra^{1/2}$.

Since we have proven an *R*-dependent bound on $\langle T - \overline{T}_T \rangle$, it is natural to ask whether the Nusselt number and diagnostic Rayleigh number could instead be generalized to IH convection in a way that invokes $\langle T - \overline{T}_T \rangle$, rather than $\delta \overline{T}$. This leads us to define quantities that are like *N* and *Ra* but with averages weighted proportionally to height,

$$\widetilde{N} := \frac{\langle zJ \rangle}{\langle zJ_{cond} \rangle}, \qquad \qquad \widetilde{Ra} := R \frac{\langle zJ_{cond} \rangle}{\langle zJ_{cond} \rangle_{st}}. \tag{4.34}$$

Because $\overline{J}(z) = z$ here, weighting by height is equivalent to weighting by the mean vertical heat flux at each height. For our present boundary conditions,

$$\widetilde{N} = \frac{1}{3\left\langle T - \overline{T}_T \right\rangle}, \qquad \qquad \widetilde{Ra} = R/\widetilde{N}. \tag{4.35}$$

Expressed in these terms, our lower bound (4.4) on $\langle T - \overline{T}_T \rangle$ becomes an upper bound on \widetilde{N} ,

$$\widetilde{N} \lesssim 0.132 \, \widetilde{Ra}^{1/2}. \tag{4.36}$$

The above bound has the same scaling as bounds that have been proven in a variety of RB configurations, so long as the RB bounds are expressed using definition (4.32) for N and Ra (Constantin & Doering 1996; Plasting & Kerswell 2003; Otero *et al.* 2002; Wittenberg 2010).

5. Conclusions

This work has addressed internally heated convection beneath a poor conductor, a basic but largely overlooked configuration. We have found differing linear and nonlinear stability thresholds for the static state. Simple exact expressions exist for both thresholds, which is rare in studies of fluid stability, and they have been found here using long-wavelength asymptotics. Beyond the static state, we have bounded the mean temperature of the convecting fluid, relative to that of the top boundary, assuming no-slip velocity conditions on both boundaries. As the heating rate (H) is raised, this dimensional mean temperature can grow no slower than $H^{2/3}$. In terms of a dimensionless Nusselt number (\tilde{N}) and diagnostic Rayleigh number (\tilde{Ra}) that we have defined using the mean temperature, our bound takes the same form as upper bounds on Nusselt numbers in various other convective models.

Many fundamental features of the model studied here are yet to be explored. At Rayleigh numbers between our thresholds for global stability and linear instability, it is not known whether subcritical convection can be sustained, although the answer is affirmative when the upper boundary conducts perfectly instead of poorly (Tveitereid & Palm 1976). While we have proved a parameter-dependent lower bound on the mean temperature of sustained flow, only uniform bounds are known for the mean temperature difference between the top and bottom boundaries. The latter quantity is useful in characterizing heat transport in the fluid, and it is much easier to measure experimentally than the mean fluid temperature. A bound on this temperature difference would amount to a bound on viscous dissipation, rather than on thermal dissipation, and a method for constructing it would likely yield novel results in other internally heated configurations as well (Goluskin 2015). Beyond analytical results, it seems the only studies of our configuration

have been two-dimensional simulations at small-to-moderate Rayleigh numbers (Hewitt *et al.* 1980; Ishiwatari *et al.* 1994). The parameter regimes in which convection is strong and complicated are wide open for numerical simulations and laboratory experiments.

The author thanks Charles Doering and the anonymous referees for some very helpful comments on the manuscript. The author was supported during part of this research by the US National Science Foundation (NSF) Mathematical Physics award PHY-1205219.

Appendix A. Polynomial eigenfunctions

The asymptotic solution of the linear stability eigenproblem in §3.3 makes use of the unique fourth-order polynomials that satisfy $P^{(4)}(z) = 1$ and the velocity boundary conditions (3.7)-(3.10). These polynomials are

$$P(z) = \begin{cases} \frac{1}{24} \left(z^4 - 2z^3 + z^2 \right) & \text{no-slip} \\ \frac{1}{24} \left(z^4 - \frac{5}{2}z^3 + \frac{3}{2}z^2 \right) & \text{free-slip top} \\ \frac{1}{24} \left(z^4 - \frac{3}{2}z^3 + \frac{1}{2}z \right) & \text{free-slip bottom} \\ \frac{1}{24} \left(z^4 - 2z^3 + z \right) & \text{free-slip.} \end{cases}$$
(A1)

The same P(z) are given by Chapman & Proctor (1980), scaled for their domain of $-1 \leq z \leq 1$ rather than our domain of $0 \leq z \leq 1$. The asymptotic solution of the energy stability eigenproblem requires the unique fifth-order polynomials that satisfy $Q_{\gamma}^{(4)}(z) = \frac{1}{2}(1 + \gamma z)$ and the velocity boundary conditions. These polynomials are

$$Q_{\gamma}(z) = \begin{cases} \frac{1}{240} \left[\gamma z^5 + 5z^4 - (3\gamma + 10)z^3 + (2\gamma + 5)z^2 \right] & \text{no-slip} \\ \frac{1}{240} \left[\gamma z^5 + 5z^4 - \left(\frac{9}{2}\gamma + \frac{25}{2}\right)z^3 + \left(\frac{7}{2}\gamma + \frac{15}{2}\right)z^2 \right] & \text{free-slip top} \\ \frac{1}{240} \left[\gamma z^5 + 5z^4 - (2\gamma + \frac{15}{2})z^3 + (\gamma + \frac{5}{2})z \right] & \text{free-slip bottom} \\ \frac{1}{240} \left[\gamma z^5 + 5z^4 - \left(\frac{10}{3}\gamma + 10\right)z^3 + \left(\frac{7}{3}\gamma + 5\right)z \right] & \text{free-slip.} \end{cases}$$
(A 2)

Figure 5 shows that when the energy (3.18) is defined using the optimal coupling parameter γ^* (cf. table 2), each fifth-order $Q_{\gamma}(z)$ closely approximates the corresponding fourth-order P(z). In the $k^2 \to 0$ limit, the linear stability eigenmode has vertical velocity proportional to P(z), the energy stability eigenmode has vertical velocity proportional to $Q_{\gamma}(z)$, and both eigenmodes have constant temperature. Thus, the closeness of the optimal $Q_{\gamma}(z)$ to P(z) means that the long-wavelength solutions to the linear and energy stability eigenproblems are similar not only in their generalized eigenvalues, R_L and R_E , but also in their eigenfunctions.

REFERENCES

- AHLERS, G., GROSSMANN, S. & LOHSE, D. 2009 Heat transfer and large scale dynamics in turbulent Rayleigh-Bénard convection. *Rev. Mod. Phys.* 81 (2), 503–537.
- ASFIA, F. J. & DHIR, V. K. 1996 An experimental study of natural convection in a volumetrically heated spherical pool bounded on top with a rigid wall. Nucl. Eng. Des. 163 (3), 333–348.
- BERLENGIERO, M., EMANUEL, K. A., VON HARDENBERG, J., PROVENZALE, A. & SPIEGEL, E. A. 2012 Internally cooled convection: A fillip for Philip. Commun. Nonlinear Sci. Numer. Simul. 17 (5), 1998–2007.
- BUSSE, F. H. 2014 Remarks on the critical value $P_c = 0.25$ of the Prandtl number for internally heated convection found by Tveitereid and Palm. Eur. J. Mech. B/Fluids 47, 32–34.

D. Goluskin

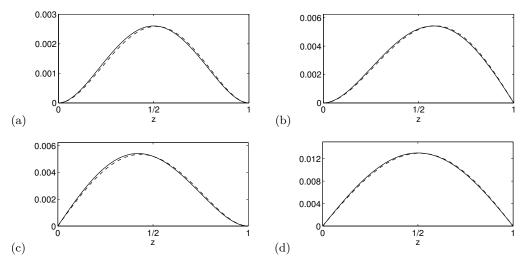


FIGURE 5. The polynomials P(z) (----) and $Q_{\gamma}(z)$ (----), where the latter are evaluated for the optimal coupling parameter γ^* . Top and bottom boundary conditions on the velocity are (a) both no-slip, (b) free-slip only at the top, (c) free-slip only at the bottom, and (d) both free-slip.

- CARTLAND GLOVER, G., FUJIMURA, K. & GENERALIS, S. 2013 Pattern formation in volumetrically heated fluids. *Chaotic Model. Simul.* 1, 19–30.
- CARTLAND GLOVER, G. M. & GENERALIS, S. C. 2009 Pattern competition in homogeneously heated fluid layers. *Eng. Appl. Comput. Fluid Mech.* **3** (2), 164–174.
- CHANDRASEKHAR, S. 1981 Hydrodynamic and Hydromagnetic Stability. Dover Publications.
- CHAPMAN, C. J., CHILDRESS, S. & PROCTOR, M. R. E. 1980 Long wavelength thermal convection between non-conducting boundaries. *Earth Planet. Sci. Lett.* 51, 362–369.
- CHAPMAN, C. J. & PROCTOR, M. R. E. 1980 Nonlinear Rayleigh-Bénard convection between poorly conducting boundaries. J. Fluid Mech. 101 (04), 759–782.
- CHILDRESS, S. & SPIEGEL, E. A. 2004 Pattern formation in a suspension of swimming microorganisms: nonlinear aspects. In A Celebr. Math. Model. (ed. D. Givoli, M. J. Grote & G. C. Papanicolaou). Kluwer Academic Publishers.
- CONSTANTIN, P. & DOERING, C. R. 1996 Variational bounds on energy dissipation in incompressible flows. III. Convection. *Phys. Rev. E* 53 (6), 5957–5981.
- DEPASSIER, M. C. & SPIEGEL, E. A. 1982 Convection with heat flux prescribed on the boundaries of the system. I. The effect of temperature dependence of material properties. *Geo-physical & Astrophysical Fluid Dynamics* 21, 167–188.
- DOERING, C. R. & CONSTANTIN, P. 1992 Energy dissipation in shear driven turbulence. Phys. Rev. Lett. 69 (11), 1648–1651.
- FISHER, P. F., LOTTES, J. W. & KERKEMEIER, S. G. 2013 nek5000 Web page, http://nek5000.mcs.anl.gov.
- GETLING, A. V. 1998 Rayleigh-Bénard convection: structures and dynamics. World Scientific Publishing Co.
- GOLUSKIN, D. 2015 Internally heated convection and Rayleigh–Bénard convection. Springer.
- GOLUSKIN, D., JOHNSTON, H., FLIERL, G. R. & SPIEGEL, E. A. 2014 Convectively driven shear and decreased heat flux. J. Fluid Mech. 759, 360–385.
- GRÖTZBACH, G. & WÖRNER, M. 1999 Direct numerical and large eddy simulations in nuclear applications. Int. J. Heat Fluid Flow 20 (3), 222–240.
- HERRON, I. H. 2001 On the principle of exchange of stabilities in Rayleigh-Bénard convection. SIAM J. Appl. Math. 61 (4), 1362–1368.
- HERRON, I. H. 2003 On the principle of exchange of stabilities in Rayleigh-Bénard convection, II - No-slip boundary conditions. Ann. dell'Università di Ferrara IL, 169–182.

18

- HEWITT, J. M., MCKENZIE, D. P. & WEISS, N. O. 1980 Large aspect ratio cells in twodimensional thermal convection. *Earth Planet. Sci. Lett.* 51, 370–380.
- HOUSEMAN, G. 1988 The dependence of convection planform on mode of heating. *Nature* **332**, 346–349.

HOWARD, L. N. 1963 Heat transport by turbulent convection. J. Fluid Mech. 17 (3), 405–432.

- HUANG, D., CHERNYSHENKO, S., GOULART, P., LASAGNA, D., TUTTY, O. & FUENTES-CAYCEDO, F. 2015 Global stability analysis of periodic rotating Couette flow using sumof-squares of polynomials. In review.
- HURLE, D. T. J., JAKEMAN, E. & PIKE, E. R. 1967 On the solution of the Bénard problem with boundaries of finite conductivity. Proc. R. Soc. London Ser. A 296 (1447), 469–475.
- ICHIKAWA, H., KURITA, K., YAMAGISHI, Y. & YANAGISAWA, T. 2006 Cell pattern of thermal convection induced by internal heating. *Phys. Fluids* **18** (3), 038101.
- INGERSOLL, A. P. & PORCO, C. C. 1978 Solar heating and internal heat flow on Jupiter. *Icarus* 35, 27–43.
- ISHIWATARI, M., TAKEHIRO, S.-I. & HAYASHI, Y.-Y. 1994 The effects of thermal conditions on the cell sizes of two-dimensional convection. J. Fluid Mech. 281, 33–50.
- JOHNSTON, H. & DOERING, C. R. 2009 Comparison of turbulent thermal convection between conditions of constant temperature and constant flux. *Phys. Rev. Lett.* **102** (6), 064501.
- JOSEPH, D. D. 1965 On the stability of the Boussinesq equations. Arch. Ration. Mech. Anal. **20** (1), 59–71.
- JOSEPH, D. D. 1976 Stability of Fluid Motions I-II. Springer-Verlag.
- KAISER, R., TILGNER, A. & VON WAHL, W. 2005 A generalized energy functional for plane Couette flow. SIAM J. Math. Anal. 37 (2), 438–454.
- KASPI, Y., FLIERL, G. R. & SHOWMAN, A. P. 2009 The deep wind structure of the giant planets: results from an anelastic general circulation model. *Icarus* **202** (2), 525–542.
- KIPPENHAHN, R. & WEIGERT, A. 1994 Stellar Structure and Evolution. Springer.
- KULACKI, F. A. & GOLDSTEIN, R. J. 1975 Hydrodynamic instability in fluid layers with uniform volumetric energy sources. *Appl. Sci. Res.* **31** (2), 81–109.
- KULACKI, F. A. & RICHARDS, D. E. 1985 Natural convection in plane layers and cavities with volumetric energy sources. In *Nat. Convect. Fundam. Appl.*, pp. 179–254. New York: Hemisphere.
- LU, L., DOERING, C. R. & BUSSE, F. H. 2004 Bounds on convection driven by internal heating. J. Math. Phys. 45 (7), 2967–2986.
- MALKUS, W. V. R. 1954 Discrete transitions in turbulent convection. Proc. R. Soc. London Ser. A 225 (1161), 185–195.
- NOURGALIEV, R. R., DINH, T. N. & SEHGAL, B. R. 1997 Effect of fluid Prandtl number on heat transfer characteristics in internally heated liquid pools with Rayleigh numbers up to 10¹². Nucl. Eng. Des. 169, 165–184.
- OTERO, J., WITTENBERG, R. W., WORTHING, R. A. & DOERING, C. R. 2002 Bounds on Rayleigh-Bénard convection with an imposed heat flux. J. Fluid Mech. 473, 191–199.
- PARMENTIER, E. M., SOTIN, C. & TRAVIS, B. J. 1994 Turbulent 3-D thermal convection in an infinite Prandtl number, volumetrically heated fluid: implications for mantle dynamics. *Geophys. J. Int.* **116** (2), 241–251.
- PELLEW, A. & SOUTHWELL, R. V. 1940 On maintained convective motion in a fluid heated from below. *Proc. R. Soc. London Ser. A* **176**, 312–343.
- PLASTING, S. C. & KERSWELL, R. R. 2003 Improved upper bound on the energy dissipation rate in plane Couette flow: the full solution to Busse's problem and the Constantin-Doering-Hopf problem with one-dimensional background field. J. Fluid Mech. 477, 363–379.
- VAN DER POEL, E. P., OSTILLA-MÓNICO, R., VERZICCO, R. & LOHSE, D. 2014 Effect of velocity boundary conditions on the heat transfer and flow topology in two-dimensional Rayleigh-Bénard convection. *Phys. Rev. E* **90** (1), 013017.
- RAYLEIGH, LORD 1916 On convection currents in a horizontal layer of fluid, when the higher temperature is on the under side. *Phil. Mag.* **32** (192), 529–546.
- ROBERTS, P. H. 1967 Convection in horizontal layers with internal heat generation. Theory. J. Fluid Mech. **30** (1), 33–49.
- SCHUBERT, G., GLATZMAIER, G. A. & TRAVIS, B. 1993 Steady, three-dimensional, internally heated convection. Phys. Fluids A Fluid Dyn. 5 (8), 1928–1932.

SCHUBERT, G., TURCOTTE, D. L. & OLSON, P. 2001 Mantle convection in the Earth and planets. Cambridge University Press.

SERRIN, J. 1959 On the stability of viscous fluid motions. Arch. Ration. Mech. Anal. 3 (1), 1–13. SIGGIA, E. D. 1994 High Rayleigh number convection. Annu. Rev. Fluid Mech. 26, 137–168.

- SPARROW, E. M., GOLDSTEIN, R. J. & JONSSON, V. K. 1963 Thermal instability in a horizontal fluid layer: effect of boundary conditions and non-linear temperature profile. J. Fluid Mech. 18 (04), 513–528.
- SPIEGEL, E. A. & VERONIS, G. 1960 On the Boussinesq approximation for a compressible fluid. Astrophys. J. 131, 442–447.
- STRAUGHAN, B. 1990 Continuous Dependence on the Heat Source and Non-linear Stability for Convection with Internal Heat Generation. Math. Methods Appl. Sci. 13, 373–383.

STRAUGHAN, B. 2004 The energy method, stability, and nonlinear convection, 2nd edn. Springer.

- TAKAHASHI, J., TASAKA, Y., MURAI, Y., TAKEDA, Y. & YANAGISAWA, T. 2010 Experimental study of cell pattern formation induced by internal heat sources in a horizontal fluid layer. *Int. J. Heat Mass Transf.* 53 (7-8), 1483–1490.
- THIRLBY, R. 1970 Convection in an internally heated layer. J. Fluid Mech. 44 (4), 673–693.
- TRITTON, D. J. & ZARRAGA, M. N. 1967 Convection in horizontal layers with internal heat generation. Experiments. J. Fluid Mech. 30 (1), 21–31.
- TVEITEREID, M. & PALM, E. 1976 Convection due to internal heat sources. J. Fluid Mech. **76** (03), 481.
- VERZICCO, R. & SREENIVASAN, K. R. 2008 A comparison of turbulent thermal convection between conditions of constant temperature and constant heat flux. J. Fluid Mech. 595, 203–219.
- WITTENBERG, R. W. 2010 Bounds on Rayleigh-Bénard convection with imperfectly conducting plates. J. Fluid Mech. 665, 158–198.