

MINIMAL CURVATURE-CONSTRAINED NETWORKS

D. KIRSZENBLAT, K. SIRINANDA, M. BRAZIL, P. GROSSMAN, J. H. RUBINSTEIN,
AND D. THOMAS

ABSTRACT. This paper introduces an exact algorithm for the construction of a shortest curvature-constrained network interconnecting a given set of directed points in the plane and an iterative method for doing so in 3D space. Such a network will be referred to as a minimum Dubins network, since its edges are Dubins paths (or slight variants thereof). The problem of constructing a minimum Dubins network appears in the context of underground mining optimisation, where the aim is to construct a least-cost network of tunnels navigable by trucks with a minimum turning radius. The Dubins network problem is similar to the Steiner tree problem, except that the terminals are directed and there is a curvature constraint. We propose the minimum curvature-constrained Steiner point algorithm for determining the optimal location of the Steiner point in a 3-terminal network. We show that when two terminals are fixed and the third varied, the Steiner point traces out a limaçon.

1. INTRODUCTION

This paper is concerned with the problem of designing a shortest path network for vehicles. The paths in the network are subject to a curvature constraint that accounts for the minimum turning radius of the vehicles. Interest in such networks is motivated by their relevance for designing the access in underground mines [3].

The Dubins network problem can be viewed as a novel combination of two problems that have been well-studied in the optimisation literature: the Steiner problem and the Dubins problem. What follows is a review of these two problems. Some basic geometric and topological concepts primarily drawn from [5] and [9] are presented here in order to prepare the reader for subsequent sections.

First, consider Fermat's problem, which is a 3-terminal special case of the Steiner problem:

Problem 1 (Fermat's problem). Given three points p_1, p_2, p_3 in the plane \mathbb{R}^2 , find the point s which minimises the sum of the distances $\|sp_1\| + \|sp_2\| + \|sp_3\|$.

The uniqueness of s , called the *Steiner point*, is obtained from the convexity of the Euclidean norm. If one of the angles of $\triangle p_1 p_2 p_3$ is at least 120° , then s is located at its vertex. Otherwise, s lies in the interior of $\triangle p_1 p_2 p_3$, whose sides subtend angles of 120°

2010 *Mathematics Subject Classification.* Primary 90C35; Secondary 49Q10.

Key words and phrases. Network optimisation, Optimal mine design, Dubins path, Curvature constraint, Steiner point.

at s . Melzak [10] proposed a ruler and compass construction for finding s in the latter case. Let m be the third vertex of the equilateral triangle with p_1 and p_2 as its other two vertices, and whose interior lies outside that of $\triangle p_1 p_2 p_3$. Let Γ be the circle through p_1, p_2, m . Then s is the intersection of Γ and the *Simpson line* mp_3 as shown in Fig. 1.

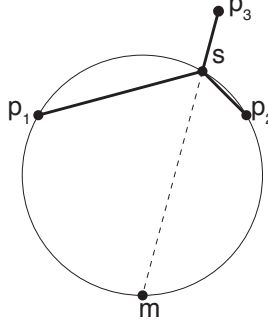


FIGURE 1. Melzak's construction

Based on the above 3-terminal algorithm that substitutes m for p_1 and p_2 , locates s and adds the straight segments $p_1 s$ and $p_2 s$, the Melzak algorithm generalises to n terminals (see [10] for details). The Melzak algorithm yields all the minimising networks of the Steiner problem:

Problem 2 (The Steiner problem). Given n points p_1, \dots, p_n in the plane \mathbb{R}^2 , construct a shortest network interconnecting these n points.

Some basic moves for constructing a shortest network are as follows. Consider a network S interconnecting n points p_1, \dots, p_n , called *terminals*, in the plane \mathbb{R}^2 . A *Steiner point* is any vertex in S other than a terminal. A Steiner point must be of degree at least three. To see this, a degree-1 Steiner point can be deleted along with its incident edge to shorten the network. Also, a degree-2 Steiner point and its two incident edges can be deleted and replaced by a single edge.

Splitting a vertex v_2 is the operation of disconnecting two straight segments $v_1 v_2, v_2 v_3$ and connecting v_1, v_2, v_3 to a newly created Steiner point s . *Shrinking* an edge sv_2 is the reverse operation which returns the original graph. Suppose that two straight segments $v_1 v_2, v_2 v_3$ meet at a vertex v_2 with an angle less than 120° . Then the network can be shortened by splitting at v_2 and solving Fermat's problem for v_1, v_2, v_3 in order to locate the new Steiner point s . Consequently, a Steiner point must be of degree at most three. It follows that a Steiner point must be of degree exactly three.

Gilbert and Pollak [7] called a local minimum network a *Steiner tree*. The network is a local minimum in the sense that it cannot be shortened by small perturbation of the Steiner points, even when splitting is allowed. They called a global minimum network a *Steiner minimal tree*. A simple counting argument shows that a Steiner tree with n terminals has at most $n - 2$ Steiner points [4]. A Steiner tree with $n - 2$ Steiner points is called a *full Steiner tree*.

Now consider the Dubins problem in the plane. It is convenient to introduce some notation. A directed point is a pair (p, \vec{p}) , where p is a point in the plane \mathbb{R}^2 and \vec{p} is a tangent vector in the tangent space $T_p\mathbb{R}^2$ based at p . For simplicity, such a pair is denoted as \mathbf{p} . Given two directed points $\mathbf{p}_1, \mathbf{p}_2$, a path connecting these two directed points is called *admissible* [1] if:

- (i) It is continuously differentiable.
- (ii) It starts at p_1 and finishes at p_2 and has tangent vectors \vec{p}_1 and \vec{p}_2 at these two points respectively.
- (iii) It is piecewise twice differentiable. There is a finite number of points at which the curvature is not defined.
- (iv) Where the curvature exists it is less than or equal to a fixed positive number ρ^{-1} , where ρ is the minimum radius of curvature.

Without loss of generality, for the theory we will set $\rho = 1$ throughout the paper. The Dubins problem can be formulated as follows:

Problem 3 (The Dubins problem). Given an initial directed point \mathbf{p}_1 and a final directed point \mathbf{p}_2 , construct a shortest admissible path connecting these two directed points.

Dubins [5] proved that such a path, called a *Dubins path*, necessarily exists and consists of not more than three components, each of which is either a straight segment, denoted by S , or an arc of a circle of radius ρ , denoted by C . Furthermore, such a path is necessarily a subpath of a path of type *CSC* or of type *CCC*. A well-known result states that if two points p_1 and p_2 are distance at least 4ρ apart, then a shortest Dubins path between any two directed points (p_1, \vec{p}_1) and (p_2, \vec{p}_2) is of type *CSC* (see, for example, [8]).

From now on this paper adopts the convention that given two directed points $\mathbf{p}_1, \mathbf{p}_2$, a path connecting these two directed points is admissible if the conditions (i), (iii) and (iv) stated above are fulfilled and it has tangent vectors \vec{p}_1 and $-\vec{p}_2$ at p_1 and p_2 , respectively, when traveling from point p_1 to point p_2 . We do not specify a starting point, because none of the terminals in a network can be considered as initial or final when the number of terminals n is greater than or equal to 3.

Given three directed points $\mathbf{p}_1, \mathbf{p}_2, \mathbf{p}_3$ in the plane, a network interconnecting these three directed points is called *admissible* if:

- (i) It is continuously differentiable except at any Steiner point.
- (ii) It interconnects p_1, p_2, p_3 and has tangent vectors $\vec{p}_1, \vec{p}_2, \vec{p}_3$ at these three points respectively.
- (iii) It is piecewise twice differentiable. There is a finite number of points at which the curvature is not defined.
- (iv) Where the curvature exists it is less than or equal to a fixed positive number ρ^{-1} , where ρ is the minimum radius of curvature.

A 3-terminal version of the Dubins network problem can be formulated as follows:

Problem 4 (The 3-terminal Dubins network problem). Given three directed points $\mathbf{p}_1, \mathbf{p}_2, \mathbf{p}_3$, construct a shortest admissible network interconnecting these three directed points.

An example of such a network is shown in Fig. 2. By analogy with Steiner trees, a local minimum network is called a *Dubins network*, whereas a global minimum network is called a *minimum Dubins network*.

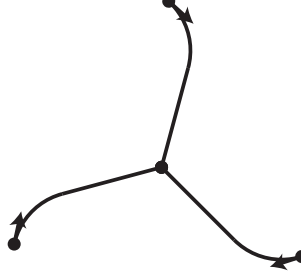


FIGURE 2. A 3-terminal Dubins network

2. DUBINS NETWORKS IN THE PLANE

To simplify the analysis in this paper, we will focus on the full case of the 3-terminal problem. That is, we will focus on the case where the network has three edges of type *CS* meeting at a Steiner point. On the other hand, the degenerate case is not particularly interesting and consists of a concatenation of two Dubins paths, or a slight modification thereof. Determining the conditions under which the degenerate case occurs is beyond the scope of this paper. We begin our analysis with a preliminary proposition. To this end, it will be convenient to adopt the variational approach from the work of Rubinstein and Thomas [11] on Steiner trees.

Proposition 1. Suppose that $p_1p_2p_3$ is a curve of type *CS* and that p_1 is held fixed while p_3 is varied. Then the first variation of length of $p_1p_2p_3$ is the negative of the scalar product between the direction of variation and the outward pointing unit vector $p_3\hat{p}_2$.

Proof. Let $p_1p_2p_3$ be a curve of type *CS* where:

- p_1p_2 is a circular arc of radius 1.
- p_2p_3 is a straight segment.

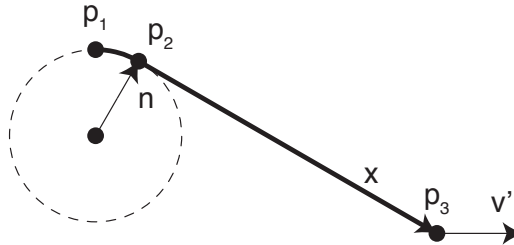


FIGURE 3. A curve of type *CS*

In Figure 3, the point p_3 moves along any smooth curve with derivative at its initial position being the vector \mathbf{v}' . Let L denote the length of $p_1p_2p_3$. The curve p_1p_2 is an arc of a unit circle with centre the origin. The length of p_1p_2 is the angle θ subtended by p_1p_2 at the origin. Let $\hat{\mathbf{n}}$ be the unit vector from the origin to the point p_2 and \mathbf{x} the vector from p_2 to p_3 , with length denoted by x and unit vector in the direction of \mathbf{x} denoted by $\hat{\mathbf{x}}$. Observe that the first variation of the vector \mathbf{x} is equal to the first variation of its head, i.e. \mathbf{v}' , minus the first variation of its tail, i.e. $\hat{\mathbf{n}}'$. If the point p_3 is perturbed in the direction of \mathbf{v}' , then the first variation of length of $p_1p_2p_3$ is

$$\begin{aligned} L' &= \theta' + x' \\ &= \hat{\mathbf{n}}' \cdot \hat{\mathbf{x}} + \mathbf{x}' \cdot \hat{\mathbf{x}} \\ &= \hat{\mathbf{n}}' \cdot \hat{\mathbf{x}} + (\mathbf{v}' - \hat{\mathbf{n}}') \cdot \hat{\mathbf{x}} \\ &= \mathbf{v}' \cdot \hat{\mathbf{x}}. \end{aligned}$$

□

The *weighted Dubins network problem* is analogous to the Fermat-Weber problem (see, for example, [12]). In the 3-terminal case, let L_i denote the length of a CS-path from the i th terminal to the variable Steiner point. The weights w_i are the costs per unit length of the three paths. We seek to minimise the weighted sum of path lengths $\sum_{i=1}^3 w_i L_i$. We may appeal to a local argument in order to show that the angles at the junction are the same as those of a similarly weighted Steiner tree. To that end, consider the 3-terminal case of the Fermat-Weber problem, which is to minimise the weighted sum $\sum_{i=1}^3 w_i \|\mathbf{x}_i\|$. Here \mathbf{x}_i denotes the vector from the i th terminal to the variable Steiner point. We use a variational argument. Noting that $\mathbf{x}'_i = \mathbf{v}'$ and $\mathbf{x}_i \cdot \hat{\mathbf{x}}'_i = 0$ (differentiate $\hat{\mathbf{x}}_i \cdot \hat{\mathbf{x}}_i$) throughout the perturbation in the direction of \mathbf{v}' , we have by the product rule,

$$\begin{aligned} L' &= \sum_{i=1}^3 w_i \|\mathbf{x}_i\|' \\ &= \sum_{i=1}^3 w_i (\mathbf{x}_i \cdot \hat{\mathbf{x}}_i)' \\ &= \sum_{i=1}^3 w_i (\mathbf{x}'_i \cdot \hat{\mathbf{x}}_i + \mathbf{x}_i \cdot \hat{\mathbf{x}}'_i) \\ &= \sum_{i=1}^3 w_i \mathbf{v}' \cdot \hat{\mathbf{x}}_i \\ &= \mathbf{v}' \cdot \sum_{i=1}^3 w_i \hat{\mathbf{x}}_i. \end{aligned}$$

At equilibrium we must have $\sum_{i=1}^3 w_i \hat{\mathbf{x}}_i = 0$. Mechanically speaking, this means that the sum of the forces $\mathbf{f}_i = -w_i \hat{\mathbf{x}}_i$ acting at the Steiner point is zero. An application of the law of cosines gives the angles α_i at the junction in terms of the weights w_i .

Proposition 2. For any 3-terminal Dubins network whose paths are of type CS , the three Dubins paths meet at angles $\alpha_1, \alpha_2, \alpha_3$ determined as in the case of the Fermat-Weber problem.




FIGURE 4. A perturbation in the direction of negative gradient will shorten the network.

Proof. It suffices to work locally. Fix a small disk around the Steiner point (see Fig. 4 (left)). Fix the points of intersection of the Dubins paths with the boundary of the disk. Within the disk, if the three straight segments do not make angles $\alpha_1, \alpha_2, \alpha_3$ with each other, then move the Steiner point in the direction of negative gradient (see Fig. 4 (right)). (Recall that the gradient is the negative of the sum of the three weighted outward pointing unit vectors.) Finally, replace the newly created angles at the boundary of the disk by small arcs of circles of radius ρ . Note that two length-reducing moves have been made. This shows that the three straight segments meet at angles $\alpha_1, \alpha_2, \alpha_3$. \square

We now show that when two terminals are fixed and the third varied, the Steiner point traces out a limaçon. The limaçon itself is not required by the algorithm. However, certain geometric constructions (i.e. lines and circles) found in the derivation of the equation of the limaçon will be used in the algorithm. Assume that all of the paths are of type CS . Choose one Dubins circle for each directed point. (Note that there are eight possible combinations, and that each combination can be considered independently.) Take any two of the Dubins circles. There are two possible Dubins topologies that can arise: an *even* topology arises when the circular arcs are similarly oriented, and an *odd* topology arises when the circular arcs are oppositely oriented. For example, the topology shown in Fig. 5 (right) is even, because both circular arcs, i.e. C components incident to p_1 and p_2 , are clockwise oriented. On the other hand, the topology shown in Fig. 5 (left) is odd.

We first need to construct the following circles (see Figures 6 through 8):

- (i) The auxiliary circle through points c_1, c_2 , and s .

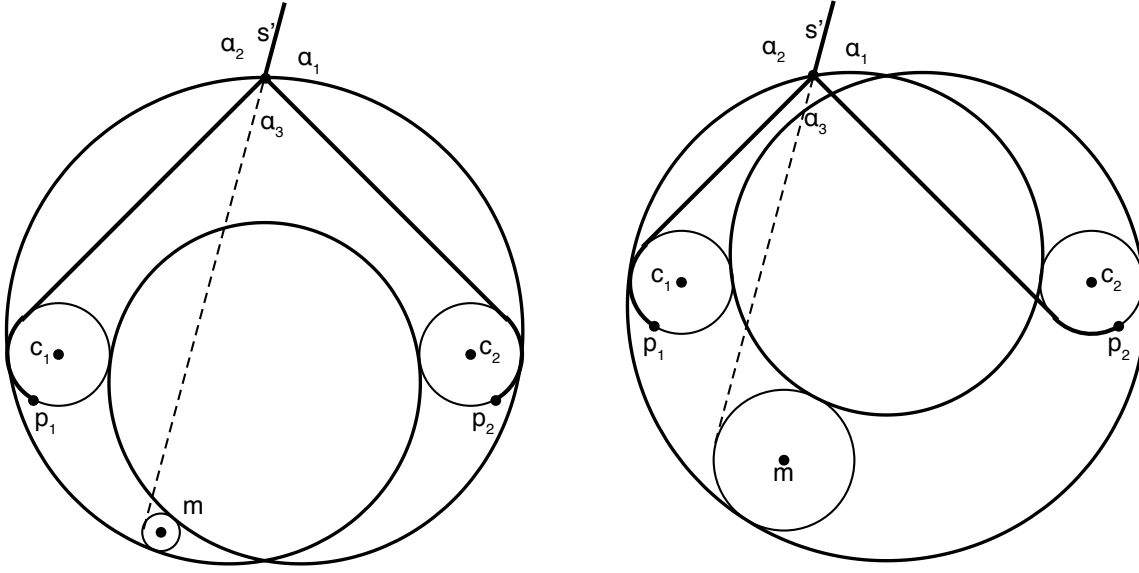


FIGURE 5. The loci of potential Steiner points for two different topologies

- (ii) The Melzak circle with centre m .
- (iii) The circle centred at s and incident to s' .

Only the first and last circles will be used in the derivation of the equation of the limaçon, whereas all three will be used in the algorithm in section 3.

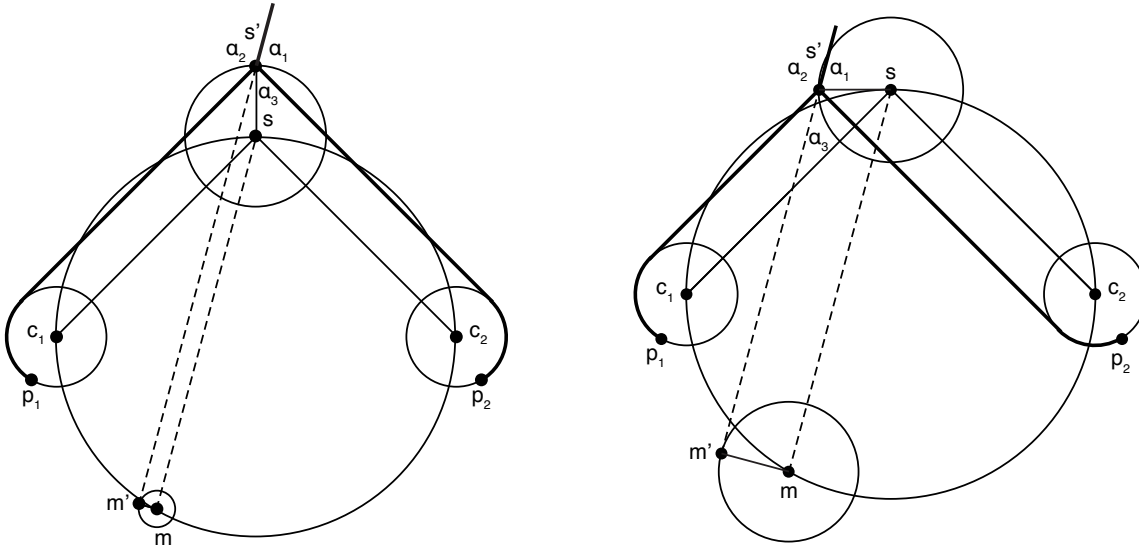


FIGURE 6. The Melzak-like construction for two different topologies

In order to determine the auxiliary circle, consider two segments c_1s and c_2s parallel to the first and second paths, respectively, of the sought-after Dubins network. (Refer to Fig. 6) Since the angle $c_1sc_2 = \alpha_3$, by the Inscribed Angle Theorem, s lies on a circular arc of angle $2\pi - 2\alpha_3$ through c_1 and c_2 . Now let d denote the distance between the two Dubins circles with centres c_1 and c_2 and r the radius of the auxiliary circle through points c_1 , c_2 , and s . Using basic trigonometry, we have $\sin(\pi - \alpha_3) = \frac{d}{2r}$, and hence $r = \frac{1}{2}d \csc \alpha_3$.

For either topology, locating the Melzak point m follows the same procedure as in the Fermat-Weber problem [6]. Note that the exterior angles of the triangle c_1c_2m are $\alpha_1, \alpha_2, \alpha_3$ (see Fig. 7). Then this triangle is similar to that formed by the three force vectors \mathbf{f}_i . Hence the Melzak point m is determined. Let r_m and r_s denote the radii of the Melzak circle and the circle whose radius is equal to the distance between the points s and s' , respectively. In order to determine the radius r_m in the case of the odd topology, refer to Figure 8 (left). Observe that $r_m = r_s \sin(\pi - \alpha_1 - \frac{\alpha_3}{2})$ and $1 = r_s \sin(\frac{\alpha_3}{2})$. Eliminating r_s and solving for r_m we get: $r_m = \sin(\alpha_1) \cot(\frac{\alpha_3}{2}) + \cos(\alpha_1)$. In order to determine the radius r_m in the case of the even topology, refer to Figure 8 (right). Observe that $r_m = r_s \cos(\pi - \alpha_1 - \frac{\alpha_3}{2})$ and $1 = r_s \sin(\frac{\pi}{2} - \frac{\alpha_3}{2})$. Eliminating r_s and solving for r_m we get: $r_m = \sin(\alpha_1) \tan(\frac{\alpha_3}{2}) - \cos(\alpha_1)$.

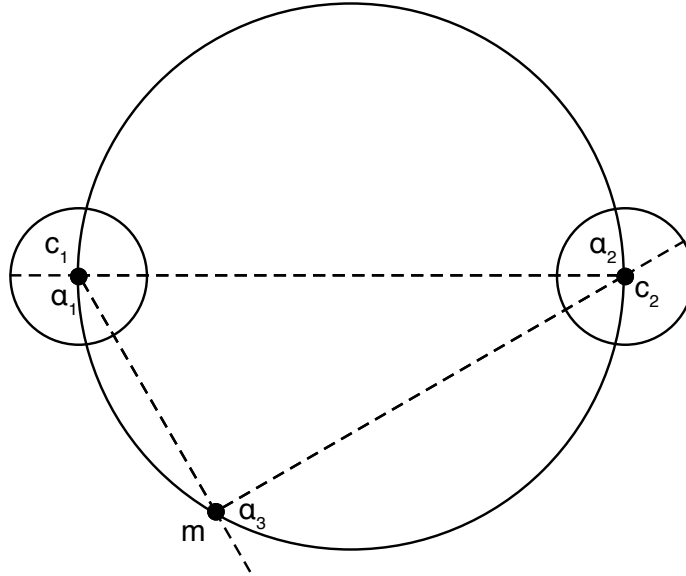
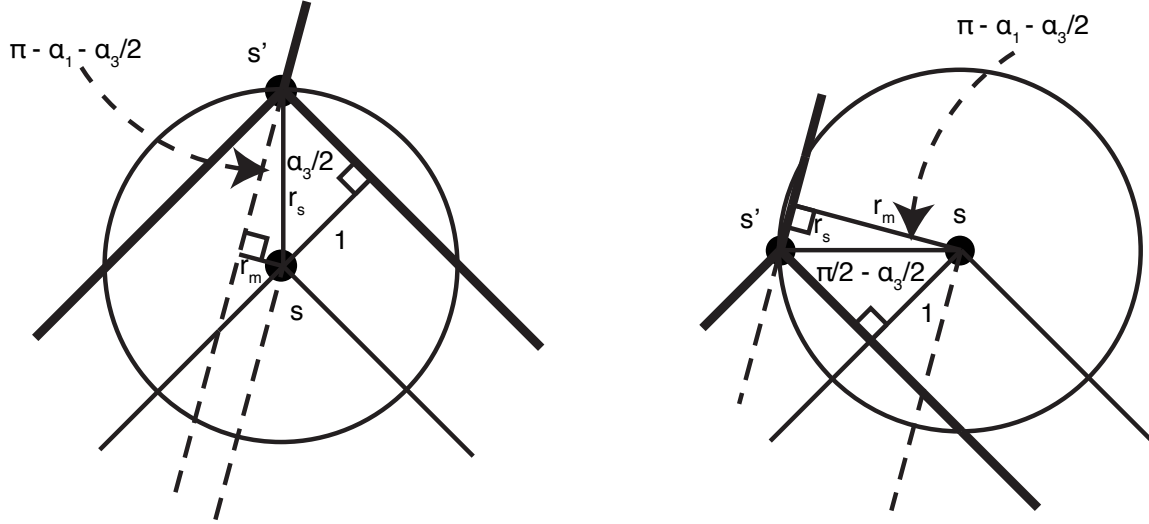


FIGURE 7. Locating the Melzak point

Finally, we need to determine the distance between the points s and s' . Once again, refer to Figure 8. We have $r_s = \csc(\frac{\alpha_3}{2})$ and $r_s = \sec(\frac{\alpha_3}{2})$ in the cases of the odd and even topologies, respectively.

Theorem 1. *Consider a full Dubins network on three terminals. Suppose that two terminals are fixed and the third varied. Then the Steiner point traces out a limaçon.*

FIGURE 8. Determining the radii r_m and r_s

Proof. Suppose we have determined the angles between the paths of a 3-terminal Dubins network. In particular, suppose the angle between the first and second paths is α . The method for determining the limaçon (i.e., the locus of potential Steiner points) is as follows. Beginning with the odd topology, choose a polar coordinate system (r, θ) such that its pole is p and the polar axis points toward q . Refer to Figure 9 (left). The point q constitutes the centre of the auxiliary circle from the Melzak algorithm. The point p is the point of self-intersection of the limaçon. Let d denote the distance between the two Dubins circles. The three phasors $\mathbf{v}_1 = \vec{pq}$, $\mathbf{v}_2(\theta) = \vec{qs}$, and $\mathbf{v}_3(\theta) = \vec{ss'}$ are given by $\frac{1}{2}d \csc \alpha(1, 0)$, $\frac{1}{2}d \csc \alpha(\cos 2\theta, \sin 2\theta)$, and $\csc\left(\frac{\alpha}{2}\right)(\cos \theta, \sin \theta)$, respectively. This is easy to show using basic trigonometry. Then

$$\begin{aligned} \mathbf{r}(\theta) &= \mathbf{v}_1 + \mathbf{v}_2(\theta) + \mathbf{v}_3(\theta) \\ &= \frac{1}{2}d \csc \alpha(1, 0) + \frac{1}{2}d \csc \alpha(\cos 2\theta, \sin 2\theta) + \csc\left(\frac{\alpha}{2}\right)(\cos \theta, \sin \theta). \end{aligned}$$

After computing the norm of both sides and simplifying, we obtain for the equation of the limaçon

$$r(\theta) = \csc\left(\frac{\alpha}{2}\right) + d \csc(\alpha) \cos(\theta).$$

For the odd topology, choose a polar coordinate system (r, θ) such that its pole is p and the polar axis points toward q . The point q constitutes the centre of the auxiliary circle from the Melzak algorithm. The point p is the point of self-intersection of the limaçon. The three phasors $\mathbf{v}_1 = \vec{pq}$, $\mathbf{v}_2(\theta) = \vec{qs}$, and $\mathbf{v}_3(\theta) = \vec{ss'}$ are now given by $\frac{1}{2}d \csc \alpha(-1, 0)$, $\frac{1}{2}d \csc \alpha(\cos 2\theta, \sin 2\theta)$, and $\sec\left(\frac{\alpha}{2}\right)(-\sin \theta, \cos \theta)$, respectively. The resulting equation of

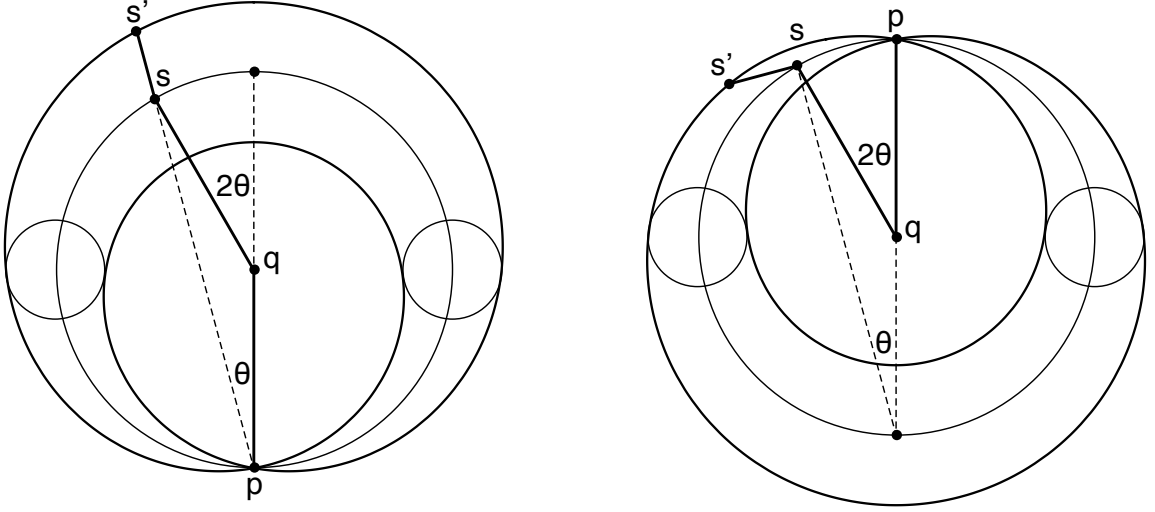


FIGURE 9. The graphs of limaçons for two different topologies

the limaçon is

$$r(\theta) = \sec\left(\frac{\alpha}{2}\right) - d \csc(\alpha) \cos(\theta).$$

□

3. THE MINIMUM CURVATURE-CONSTRAINED STEINER POINT ALGORITHM IN 3D SPACE

We now present the minimum curvature-constrained Steiner point algorithm for determining the optimal location of the Steiner point in a 3-terminal network in 3D space. The optimal location of the Steiner point is obtained so as to minimise the total length of the network. An iterative process is introduced to first solve the projected problem in the horizontal plane before lifting the solution to 3D space. The location of the Steiner point is then determined in a plane in 3D space. This process is iterated till it converges to the optimal location. In what follows, we give a more detailed explanation of how to determine the location of the junction in the weighted planar version of the problem for both the odd and even topologies. We then explain how to lift the solution to 3D space. Finally, we explain how to update the weights when projecting the solution back onto a horizontal plane.

Solving the problem in the horizontal plane.

Determining the optimal location of the Steiner point for the odd topology

We begin with the odd topology. Fig. 10 illustrates all the points that we consider when locating the Steiner point in the horizontal plane.

1. Find the three centres c_1, c_2, c_3 of the three chosen Dubins circles.

These have coordinates $(c_i^x, c_i^y) = (x_i, y_i) \pm (-\sin \theta_i, \cos \theta_i)$ with $i = 1, 2, 3$, as shown

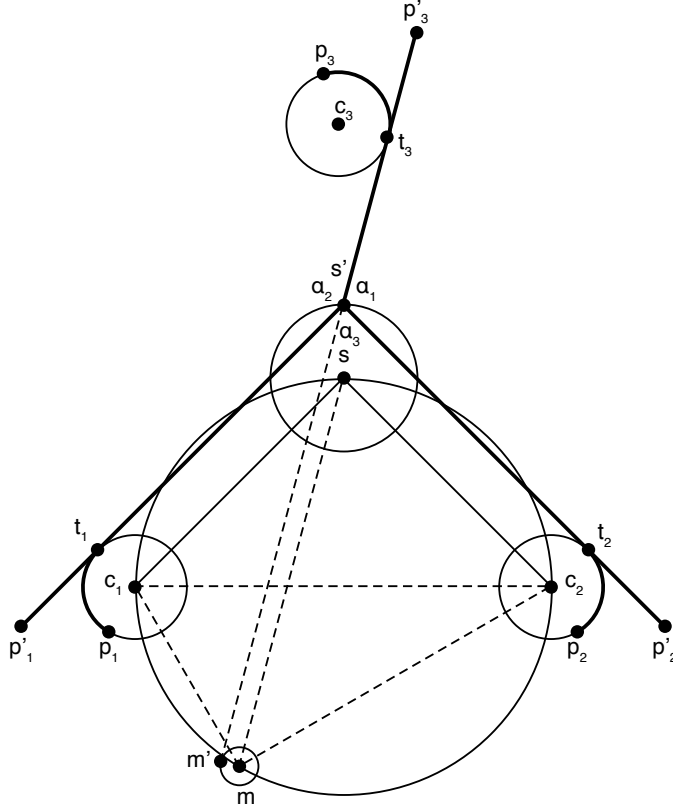


FIGURE 10. Optimal location of the Steiner point for the odd topology

in Fig 11. Note that there are two choices of Dubins circle for each directed point. So we need to keep track of eight possible networks and compare their lengths.

2. Find the Melzak point $m = (m_x, m_y)$.

Consider the centres c_1 and c_2 of two Dubins circles. The distance d_3 between the centres c_1 and c_2 is given by $d_3 = \sqrt{(c_1^x - c_2^x)^2 + (c_1^y - c_2^y)^2}$. At the first iteration, we take the angles α_i with $i = 1, 2, 3$ at the junction to be equal to $2\pi/3$, in which case the weights w_i are equal and $\triangle c_1 c_2 m$ equilateral. However, in subsequent iterations, the angles α_i with $i = 1, 2, 3$ will not in general be equal and will need to be determined from the weights w_i . We will start with the special case in which the weights w_i are equal and return to the issue of computing more general weights later. Since $\triangle c_1 c_2 m$ is an equilateral triangle,

$$(c_i^x - m_x)^2 + (c_i^y - m_y)^2 = d_3^2 \quad (1)$$

for $i = 1, 2$. By solving Equation 1 for $i = 1, 2$, we will get two possible solutions for m . We compare the distances from each of the two possible solutions to p_3 . The point that gives the maximum distance is picked as the location for m .

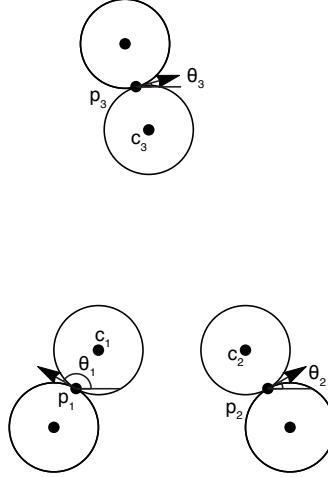


FIGURE 11. Possible Dubins circles incident to the given terminals

3. Find the tangent point t_3 on circle C_3 .

The tangent point $t_3 = (t_3^x, t_3^y)$ is the point where the Simpson line tangent to the Melzak circle with centre m and radius $\sin(\alpha_1) \cot\left(\frac{\alpha_3}{2}\right) + \cos(\alpha_1)$ is tangent to C_3 . At the first iteration, we take the angles α_i with $i = 1, 2, 3$ at the junction to be equal to $2\pi/3$, in which case the weights w_i are equal and the Melzak circle degenerates to a point.

Now consider two vectors \mathbf{u}_3 and \mathbf{r}_3 along the Simpson line and radius of C_3 , respectively, where $\mathbf{u}_3 = (t_3^x - m'_x)\mathbf{i} + (t_3^y - m'_y)\mathbf{j}$ and $\mathbf{r}_3 = (t_3^x - c_3^x)\mathbf{i} + (t_3^y - c_3^y)\mathbf{j}$. We obtain the equations

$$(c_3^x - t_3^x)^2 + (c_3^y - t_3^y)^2 = 1 \quad (2)$$

$$(t_3^x - m'_x)(t_3^x - c_3^x) + (t_3^y - m'_y)(t_3^y - c_3^y) = 0. \quad (3)$$

Equation 2 is the equation of the circle C_3 . The vectors \mathbf{u}_3 and \mathbf{r}_3 are perpendicular, so $\mathbf{u}_3 \cdot \mathbf{r}_3 = 0$, which is expressed in Equation 3.

Similarly, consider two vectors \mathbf{u}_3 and \mathbf{r}_m along the Simpson line and radius of the Melzak circle C_m , respectively, where $\mathbf{u}_3 = (t_3^x - m'_x)\mathbf{i} + (t_3^y - m'_y)\mathbf{j}$ and $\mathbf{r}_m = (m'_x - m_x)\mathbf{i} + (m'_y - m_y)\mathbf{j}$. We obtain the equations

$$(m_x - m'_x)^2 + (m'_y - m_y)^2 = \left(\sin(\alpha_1) \cot\left(\frac{\alpha_3}{2}\right) + \cos(\alpha_1)\right)^2 \quad (4)$$

$$(t_3^x - m'_x)(m'_x - m_x) + (t_3^y - m'_y)(m'_y - m_y) = 0. \quad (5)$$

Equation 4 is the equation of the circle C_m . The vectors \mathbf{u}_3 and \mathbf{r}_m are perpendicular, so $\mathbf{u}_3 \cdot \mathbf{r}_m = 0$, which is expressed in Equation 5. The coordinates of m' and t_3 can be found by solving simultaneous Equations 2, 3, 4 and 5.

4. Find the point $s = (s_x, s_y)$.

First calculate the equation of the circle C through the points c_1, c_2, m , in the form of

$(x - a)^2 + (y - b)^2 = r^2$. We have

$$(c_1^x - a)^2 + (c_1^y - b)^2 = r^2 \quad (6)$$

$$(c_2^x - a)^2 + (c_2^y - b)^2 = r^2 \quad (7)$$

$$(m_x - a)^2 + (m_y - b)^2 = r^2. \quad (8)$$

By solving Equations 6, 7, 8, the coefficients a, b, r can be determined. In addition, we have

$$(s_x - a)^2 + (s_y - b)^2 = r^2 \quad (9)$$

$$\frac{s_y - m_y}{s_x - m_x} = \frac{t_3^y - m'_y}{t_3^x - m'_x}. \quad (10)$$

Equations 9 and 10 are obtained from the fact that the point s lies on the circle C and the line ms is parallel to the Simpson line $m't_3$. The coordinates of $s = (s_x, s_y)$ can be calculated by solving Equations 9 and 10.

5. Find the junction $s' = (s'_x, s'_y)$.

The junction s' lies on the intersection of the Simpson line $m't_3$ and the circle with centre s and radius $\csc(\frac{\alpha_3}{2})$. We have the equations

$$(s_x - s'_x)^2 + (s_y - s'_y)^2 = \csc^2(\alpha_3) \quad (11)$$

$$\frac{s'_y - m'_y}{s'_x - m'_x} = \frac{t_3^y - m'_y}{t_3^x - m'_x}. \quad (12)$$

By solving Equations 11 and 12, the coordinates of s' can be found.

6. Find the points of tangency t_1, t_2 .

The point $t_1 = (t_1^x, t_1^y)$ is the tangent point of the line $s't_1$ and Dubins circle C_1 . Consider two vectors \mathbf{u}_1 and \mathbf{r}_1 along the line $s't_1$ and radius of C_1 , respectively, where $\mathbf{u}_1 = (t_1^x - s'_x)\mathbf{i} + (t_1^y - s'_y)\mathbf{j}$ and $\mathbf{r}_1 = (t_1^x - c_1^x)\mathbf{i} + (t_1^y - c_1^y)\mathbf{j}$. We obtain the equations

$$(c_1^x - t_1^x)^2 + (c_1^y - t_1^y)^2 = 1 \quad (13)$$

$$(t_1^x - s'_x)(t_1^x - c_1^x) + (t_1^y - s'_y)(t_1^y - c_1^y) = 0. \quad (14)$$

Equation 12 is the equation of the circle C_1 . The vectors \mathbf{u}_1 and \mathbf{r}_1 are perpendicular, so $\mathbf{u}_1 \cdot \mathbf{r}_1 = 0$, which is expressed in Equation 14. The coordinates of t_1 can be found by solving Equations 13 and 14.

Similarly, the point $t_2 = (t_2^x, t_2^y)$ is the tangent point of the line $s't_2$ and Dubins circle C_2 . Consider two vectors \mathbf{u}_2 and \mathbf{r}_2 along the line $s't_2$ and radius of C_2 , respectively, where $\mathbf{u}_2 = (t_2^x - s'_x)\mathbf{i} + (t_2^y - s'_y)\mathbf{j}$ and $\mathbf{r}_2 = (t_2^x - c_2^x)\mathbf{i} + (t_2^y - c_2^y)\mathbf{j}$. We obtain the equations

$$(c_2^x - t_2^x)^2 + (c_2^y - t_2^y)^2 = 1 \quad (15)$$

$$(t_2^x - s'_x)(t_2^x - c_2^x) + (t_2^y - s'_y)(t_2^y - c_2^y) = 0. \quad (16)$$

Equation 15 is obtained from the radius of C_2 . The vectors \mathbf{u}_2 and \mathbf{r}_2 are perpendicular, so $\mathbf{u}_2 \cdot \mathbf{r}_2 = 0$, which is expressed in Equation 16. The coordinates of t_2 can be found by solving Equations 15 and 16.

Determining the optimal location of the Steiner point for the even topology

equations

$$(c_3^x - t_3^x)^2 + (c_3^y - t_3^y)^2 = 1 \quad (17)$$

$$(t_3^x - m_x')(t_3^x - c_3^x) + (t_3^y - m_y')(t_3^y - c_3^y) = 0. \quad (18)$$

Equation 17 is obtained from the radius of C_3 . The vectors \mathbf{u}_3 and \mathbf{r}_3 are perpendicular, so $\mathbf{u}_3 \cdot \mathbf{r}_3 = 0$, which is expressed in Equation 18.

Similarly, consider two vectors \mathbf{u}_3 and \mathbf{r}_m along the Simpson line and radius of C_m , respectively, where $\mathbf{u}_3 = (t_3^x - m_x')\mathbf{i} + (t_3^y - m_y')\mathbf{j}$ and $\mathbf{r}_m = (m_x' - m_x)\mathbf{i} + (m_y' - m_y)\mathbf{j}$. We obtain the equations

$$(m_x - m_x')^2 + (m_y' - m_y)^2 = (\sin(\alpha_1) \tan\left(\frac{\alpha_3}{2}\right) - \cos(\alpha_1))^2 \quad (19)$$

$$(t_3^x - m_x')(m_x' - m_x) + (t_3^y - m_y')(m_y' - m_y) = 0. \quad (20)$$

Equation 19 is the equation of the circle C_m . The vectors \mathbf{u}_3 and \mathbf{r}_m are perpendicular, so $\mathbf{u}_3 \cdot \mathbf{r}_m = 0$, which is expressed in Equation 20. The coordinates of m' and t_3 can be found by solving simultaneous Equations 17, 18, 19 and 20.

2. Find the junction $s' = (s_x', s_y')$.

The point s' lies on the intersection of the Simpson line $m't_3$ and the circle with centre s and radius $\sec\left(\frac{\alpha_3}{2}\right)$. We obtain the equations

$$(s_x - s_x')^2 + (s_y - s_y')^2 = \sec^2(\alpha_3) \quad (21)$$

$$\frac{s_y' - m_y'}{s_x' - m_x'} = \frac{t_3^y - m_y'}{t_3^x - m_x'}. \quad (22)$$

The coordinates of s' can be found by solving Equations 21 and 22.

Solving the problem in 3D space.

1. Find the lifted points $p_1' = (x_1', y_1')$, $p_2' = (x_2', y_2')$, $p_3' = (x_3', y_3')$.

The coordinates of terminals $p_1 = (x_1, y_1, z_1)$, $p_2 = (x_2, y_2, z_2)$, $p_3 = (x_3, y_3, z_3)$ are given. The point p_i' with $i = 1, 2, 3$ is such that $|t_i p_i| = |t_i p_i'|$, where $|t_i p_i| = \beta_i$. We have

$$\mathbf{r}_i' \cdot \mathbf{r}_i = \|\mathbf{r}_i'\| \|\mathbf{r}_i\| \cos \beta_i, \quad (23)$$

from which it follows that

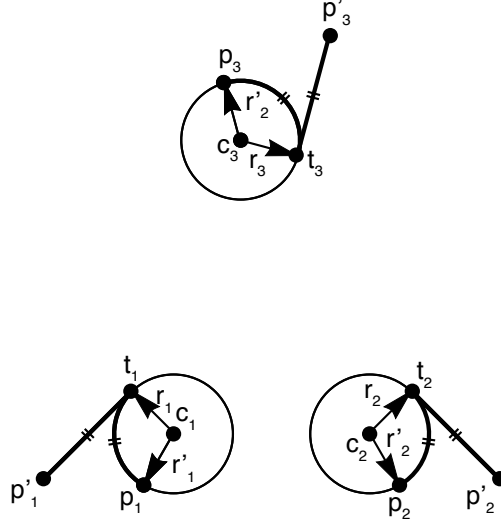
$$\beta_i = \arccos\left(\frac{\mathbf{r}_i' \cdot \mathbf{r}_i}{\|\mathbf{r}_i'\| \|\mathbf{r}_i\|}\right) \quad (24)$$

for $i = 1, 2, 3$, where $\mathbf{r}_i = (t_i^x - c_i^x)\mathbf{i} + (t_i^y - c_i^y)\mathbf{j}$ and $\mathbf{r}_i' = (x_i - c_i^x)\mathbf{i} + (y_i - c_i^y)\mathbf{j}$. In addition, we have

$$(x_i' - t_i^x)^2 + (y_i' - t_i^y)^2 = |t_i p_i'|^2 = \beta_i^2 \quad (25)$$

$$\frac{s_y' - y_i'}{s_x' - x_i'} = \frac{s_y' - t_i^y}{s_x' - t_i^x} \quad (26)$$

for $i = 1, 2, 3$. By solving Equations 25 and 26, the coordinates of p_i' with $i = 1, 2, 3$ can be found.

FIGURE 13. Locations of the points p'_1, p'_2, p'_3

2. Find the plane on which the Steiner point lies.

The equation of a plane is given by $ax + by + cz = d$, where $d = ax_0 + by_0 + cz_0$ for any point (x_0, y_0, z_0) in the plane. The normal vector (a, b, c) is determined by the cross product of two vectors, $p'_0 p'_1 = (x'_1 - x'_0)\hat{i} + (y'_1 - y'_0)\hat{j} + (z_1 - z_0)\hat{k}$ and $p'_0 p'_2 = (x'_2 - x'_0)\hat{i} + (y'_2 - y'_0)\hat{j} + (z_2 - z_0)\hat{k}$. That is, $a = (y'_1 - y'_0)(z_2 - z_0) - (y'_2 - y'_0)(z_1 - z_0)$, $b = (x'_2 - y'_0)(z_1 - z_0) - (x'_1 - x'_0)(z_2 - z_0)$, $c = (x'_1 - x'_0)(y'_2 - y'_0) - (x'_2 - x'_0)(y'_1 - y'_0)$. The Steiner point lies on the intersection of this plane and the vertical line (s'_x, s'_y) , hence

$$a(s'_x - x_0) + b(s'_y - y_0) + c(s'_z - z_0) = 0, \quad (27)$$

from which it follows that

$$s'_z = z_0 - \frac{a(s'_x - x_0) + b(s'_y - y_0)}{c}. \quad (28)$$

By solving Equation 28, the z coordinate of the Steiner point can be obtained.

3. Find the gradients of the line segments $p'_1 s', p'_2 s', p'_3 s'$.

Three gradients g_1, g_2, g_3 [2] are defined for three straight line segments

$p'_1 s', p'_2 s', p'_3 s'$ and given by Equation 29 for $i = 1, 2, 3$ respectively. Thus, for $i = 1, 2, 3$

$$g_i = \frac{|s'_z - z_i|}{\sqrt{(s'_x - x'_i)^2 + (s'_y - y'_i)^2}}. \quad (29)$$

4. Find the weights of edges $p'_1 s', p'_2 s', p'_3 s'$.

The weights w_1, w_2, w_3 are used to project the solution back onto the horizontal plane.

The gradient of a line segment can be used to obtain the weight of the corresponding

edge. The weights for line segments p'_1s', p'_2s', p'_3s' are w_1, w_2, w_3 respectively, where $w_i = 1/\sqrt{1 + g_i^2}$ for $i = 1, 2, 3$.

5. Find the angles $\alpha_1, \alpha_2, \alpha_3$.

The optimum angles between the three edges can be computed as functions of the three weights, that is,

$$\alpha_i = \pi - \arccos \left(w_i \frac{w_0^2 + w_1^2 + w_2^2 - 2w_i^2}{2w_0w_1w_2} \right) \quad (30)$$

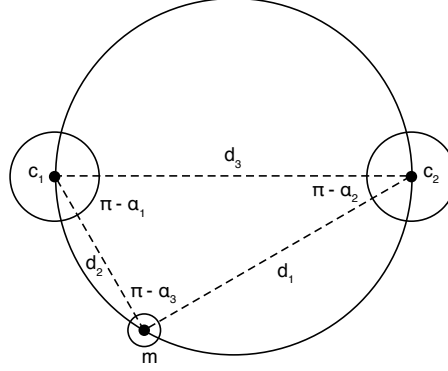


FIGURE 14. Locating the point m

for $i = 1, 2, 3$. Now the triangle c_1c_2m is drawn based on the angles calculated from Equation 30. This is shown in Fig. 14. The coordinates of m can be calculated as follows. By applying the sine rule to the triangle c_1c_2m :

$$d_i = \frac{d_3 \sin(\pi - \alpha_i)}{\sin(\pi - \alpha_3)} \quad (31)$$

for $i = 1, 2$. The distances from c_1 to m and c_2 to m are d_2 and d_1 , respectively, where

$$(c_1^x - m_x)^2 + (c_1^y - m_y)^2 = d_2^2 \quad (32)$$

$$(c_2^x - m_x)^2 + (c_2^y - m_y)^2 = d_1^2. \quad (33)$$

By solving Equations 32 and 33, the coordinates of m can be found.

The steps discussed in the previous section can be expressed in an algorithm.

Algorithm 1: The minimum curvature-constrained Steiner point algorithm

Input: The directed points p_1, p_2, p_3 , the radius of the curvature r and tolerance ϵ
Output: The optimal location of the Steiner point and optimal length of the network

- 1 Calculate the centres c_1, c_2, c_3 of three Dubins circles.
- 2 Initialisation: $\alpha_1(0) = 2\pi/3, \alpha_2(0) = 2\pi/3, \alpha_3(0) = 2\pi/3$
- 3 $i = 0$
- 4 **repeat**
- 5 **In the horizontal plane**
- 6 Find the Melzak point m using two different methods depending on the topology, the tangent points t_3, t_2, t_1 , the junction s' , and lifted the points p'_1, p'_2, p'_3 .
- 7 **In 3D space**
- 8 Find the plane on which p'_1, p'_2, p'_3 lie, the z coordinate of the Steiner point, the gradients of the line segments p'_1s', p'_2s', p'_3s' , the weights of edges p'_1s', p'_2s', p'_3s' .
- 9 Find the angles $\alpha_1, \alpha_2, \alpha_3$ based on the weights.
- 11 $i = i + 1$
- 12 **until** $|length(i) - length(i - 1)| < \epsilon$

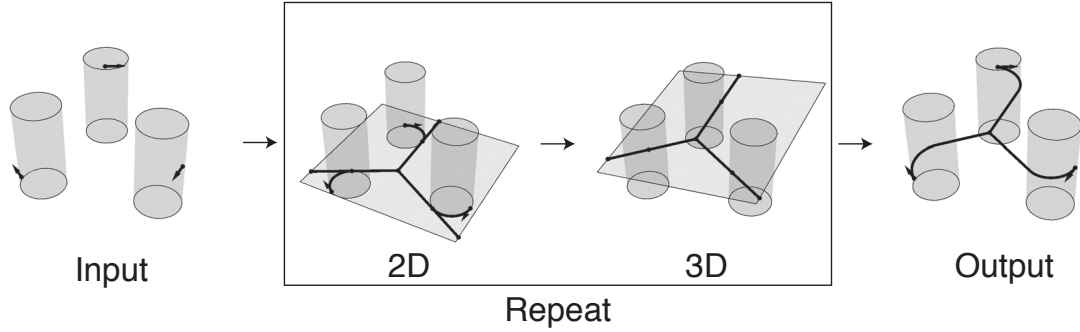


FIGURE 15. The minimum curvature-constrained Steiner point algorithm

4. CONVERGENCE OF THE ALGORITHM

The admissible network converges to the minimum Dubins network with each iteration of the algorithm, because the length of the admissible network is convex with respect to the position of the Steiner point. Here, we show just that.

Proposition 1. The length of an admissible network is convex with respect to the position of the Steiner point.

Proof. Let $p_1p_2p_3$ be a curve of type CS where:

- p_1p_2 is a helical arc of radius 1.
- p_2p_3 is a straight segment.

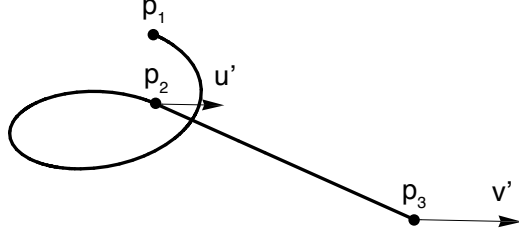


FIGURE 16. An edge of the admissible network

In Figure 16, p_1 is held fixed while the point p_2 moves along the vector \mathbf{u}' and the point p_3 along the vector \mathbf{v}' . Let L denote the length of $p_1p_2p_3$. Note that the helical arc is just a straight line segment wrapped around a cylinder. In other words, we can represent the helical arc by a vector $\overrightarrow{p_1p_2}$ lying in the plane. Then according to Proposition 1, the first variation of length of the helical arc p_1p_2 is given by $\mathbf{u}' \cdot p_1\hat{p}_2$, where the perturbation of p_2 in the direction of \mathbf{u}' is tangent to the cylinder. On the other hand, the first variation of length of the straight line segment p_2p_3 is given by $(\mathbf{v}' - \mathbf{u}') \cdot p_2\hat{p}_3$. Summing these two terms, we obtain for the first variation of length of $p_1p_2p_3$

$$L' = \mathbf{u}' \cdot p_1\hat{p}_2 + (\mathbf{v}' - \mathbf{u}') \cdot p_2\hat{p}_3 = \mathbf{v}' \cdot p_2\hat{p}_3.$$

By the product rule, the second variation of length of $p_1p_2p_3$ is

$$L'' = \mathbf{v}'' \cdot p_2\hat{p}_3 + \mathbf{v}' \cdot p_2\hat{p}_3'.$$

Note that the first term is zero, because the perturbation of p_3 in the direction of \mathbf{v}' is supposed to be linear. It is geometrically obvious that the angle between the vectors \mathbf{v}' and $p_2\hat{p}_3'$ is no greater than $\pi/2$. Hence the second variation of L is nonnegative and L is convex. Since the weighted sum of convex functions is also convex, it follows that the length of the network is convex with respect to the position of the Steiner point. $\square \quad \square$

We note that in the 3-terminal case, a weighted Dubins network (weighted Steiner tree) is the projection of an unweighted Dubins network (an unweighted Steiner tree) in \mathbb{R}^3 . Moreover, the 2D gradient is the projected 3D gradient. Hence, with regards to the algorithm, the projected admissible network converges if and only if the admissible network converges.

5. CONCLUSION

We have given algorithms to find minimal Dubins networks for three directed points in the plane and in 3D space. For applications to mining, it is necessary to also incorporate a gradient constraint so the latter algorithm is only useful if the resulting network has gradient less than the maximum allowed. In [2], there is a discussion of how to find gradient constrained Steiner trees in 3D space. So a challenge is to merge the methods in this paper and [2] to find a full solution for the 3D gradient constrained Dubins problem.

For more directed points in the plane, our 3 directed point method will generalise to find Dubins networks, so long as the points are sufficiently far apart relative to the turning circle constraints. If the points are relatively close together, solutions which look like Steiner trees with arcs of circles near the directed points will not be possible.

REFERENCES

- [1] Ayala Hoffmann, J., M. Brazil, J. H. Rubinstein, and D. Thomas, Extendibility and Path Components of Admissible Paths for the Dubins Problem, Australian Control Conference, 440–444 (2011)
- [2] Brazil, M., J. H. Rubinstein, D. A. Thomas, J. F. Weng, and N. C. Wormald, Gradient-constrained minimum networks. I. Fundamentals, *Journal of Global Optimization*, 139–155 (2001)
- [3] Brazil, M., Grossman, P. A., Lee, J. H. Rubinstein, D. A. Thomas and N. C. Wormald, Constrained path optimisation for underground mine layout, The 2007 International Conference of Applied and Engineering Mathematics (ICAEM07), London, 856–861, (2007),
- [4] Courant, R., and H. Robbins, *What Is Mathematics?* Oxford UP, New York (1941)
- [5] Dubins, L. E., On Curves of Minimal Length with a Constraint on Average Curvature, and with Prescribed Initial and Terminal Positions and Tangents, *American Journal of Mathematics*, 79.3, 497–516 (1957)
- [6] Gilbert, E. N., Minimum Cost Communication Networks, *Bell System Technical Journal*, 46, 2209–2227 (1967)
- [7] Gilbert, E. N., and H. O. Pollak, Steiner Minimal Trees, *SIAM Journal on Applied Mathematics*, 16.1, 1–29 (1968)
- [8] Goaoc, X., H. S. Kim, and S. Lazard, Bounded-Curvature Shortest Paths through a Sequence of Points Using Convex Optimization, *SIAM J. Comput.*, 42.2, 662–684 (2013)
- [9] Hwang, F., D. Richards, and P. Winter, *The Steiner Tree Problem*, North-Holland, Amsterdam (1992)
- [10] Melzak, Z. A., On the Problem of Steiner, *Canadian Mathematical Bulletin*, 4.2, 143–148 (1961)
- [11] Rubinstein, J. H., and D. A. Thomas, A Variational Approach to the Steiner Network Problem, *Annals of Operations Research*, 33.6, 481–499 (1991)
- [12] Volz, M., Gradient-constrained flow-dependent networks for underground mine design, PhD thesis, Engineering – Electrical and Electronic Engineering, The University of Melbourne (2008)