MACHINE LEARNING TECHNIQUES WITH ONTOLOGY FOR SUBJECTIVE ANSWER EVALUATION

M. Syamala Devi and Himani Mittal

Department of Computer Science and Applications, Panjab University, Chandigarh, India

ABSTRACT

Computerized Evaluation of English Essays is performed using Machine learning techniques like Latent Semantic Analysis (LSA), Generalized LSA, Bilingual Evaluation Understudy and Maximum Entropy. Ontology, a concept map of domain knowledge, can enhance the performance of these techniques. Use of Ontology makes the evaluation process holistic as presence of keywords, synonyms, the right word combination and coverage of concepts can be checked. In this paper, the above mentioned techniques are implemented both with and without Ontology and tested on common input data consisting of technical answers of Computer Science. Domain Ontology of Computer Graphics is designed and developed. The software used for implementation includes Java Programming Language and tools such as MATLAB, Protégé, etc. Ten questions from Computer Graphics with sixty answers for each question are used for testing. The results are analyzed and it is concluded that the results are more accurate with use of Ontology.

KEYWORDS

Latent Semantic Analysis (LSA), Maximum Entropy, Domain Ontology, Generalized LSA, BiLingual Evaluation Understudy

1. INTRODUCTION

The manual system for evaluation of Subjective Answers for technical subjects involves a lot of time and effort of the evaluator. Performing evaluation through computers using intelligent techniques ensures uniformity in marking as the same inference mechanism is used for all the students. Subjective answers are evaluated on the basis of content and style of writing. For technical subjects, emphasis is more on content. If standard keywords are found in students' answer then answer is correct. However, we cannot mark the answers by just counting the number of keywords. A more wholesome approach is required, which can evaluate on the basis of not only keyword presence but the semantic relationship between words and concepts.

Several Machine Learning (ML) techniques exist that try to capture the latent relationship between words. The techniques explored in this paper are - Latent Semantic Analysis (LSA), Generalized Latent Semantic Analysis (GLSA), Maximum Entropy (MaxEnt) and BiLingual Evaluation Understudy (BLEU). These techniques are applied to Subjective Evaluation in previous work of other authors. The existing techniques show an accuracy of results from 59 to 93 percent. However, the evaluation is purely on the basis of keyword presence. An evaluation process is required which measures the wholesome relationship between words, words and concepts and among concepts. Ontology is a concept map of domain knowledge. In this paper, we explore the effect of using Ontology with ML techniques. All the above mentioned techniques are implemented both with and without Ontology and tested on common input data. The data was collected by conducting class tests of graduate and post-graduate classes. Then, Human evaluation of these answers was done. Correlations are calculated between human assigned marks and scores of each technique. The use of Ontology with these techniques ensures proper semantic based evaluation as the answers are matched against an exhaustive Knowledge Base. This ensures categorization of answers on the basis of concept category to which the answers belong. Ontology makes the evaluation process holistic as presence of keywords, synonyms, the right word combination and coverage of concepts can be checked. In addition to Subjective Evaluation, Ontology is also used in document categorization, plagiarism detection, sentiment analysis, information retrieval and information extraction.

The paper is organized as follows: Section 2 contains the review of related work. Section 3 and 4 state the algorithm steps followed to apply machine learning techniques to technical answer evaluation with and without Ontology. Section 5 discusses the implementation details of different techniques. In Section 6, testing and results are given. Section 7 includes analysis of results. Section 8 contains the conclusions of this research work.

2. REVIEW OF RELATED WORK

The research for evaluating subjective answers using computers is ongoing for more than a decade. Several Machine Learning techniques are applied to Subjective Answer Evaluation. Table-1 contains a survey of techniques and tools in Subjective evaluation, already used and future techniques that can be used. The techniques are classified in five categories- Clustering techniques, classification techniques, hybrid natural language processing techniques, soft computing techniques and Semantic techniques.

Latent Semantic Analysis (LSA) technique, proposed by Deerwester [23], is used to establish similarity between two contents. Intelligent Essay Assessor (IEA) tool uses LSA [3-7] for subjective evaluation of English essays. IEA was applied to TOEFL exam (ETS) and accuracy of results varies between 59 to 87 percent. Diana Perez [19-20] developed a tool-Atenea, using hybrid of LSA and BiLingual Evaluation Understudy (BLEU). The two techniques are applied independently and the results are combined by a linear equation. However, the coefficient of BLEU and LSA score in the linear equation is left as open question. Author has shown multiple combinations and average success rate is 50 percent of times. Electronic Essay Rater (E-Rater) [17] uses Natural Language Processing techniques to evaluate sentence structure. It is successfully used for AWA test in GMAT and has 84 to 93 percent accuracy. The set of features used are specific to AWA and TOEFL test; its applicability to technical answers is not proven. Discrepant essays are scored like regular essays. Generalized Latent Semantic Analysis (GLSA) [11] extends LSA. Instead of word by document matrix in LSA, phrase (n-gram groups of two or more words) by document matrix is created. Its success rate is 89 percent. C-rater [14-16] uses Maximum Entropy technique (MaxEnt). It has 80 percent agreement with the score assigned by a human-grader for short answers.

Most of the above techniques are information retrieval techniques of Natural Language Processing. However, the new research area in natural language processing is semantic mapping and information extraction. The Knowledge Base, Ontology is used for semantic mapping. Domain Ontology represents knowledge in the form of Subject-Object-Predicate triples. The application of Ontology to document classification is discussed in [1]. It uses bag-of-concepts approach instead of bag-of-words approach. It maps the keyword to its corresponding Ontology concept and calculates mapping score (m). This score (m) is used to make a concept document matrix and given as input to SVM classifier. The use of Ontology to create bag-of-concepts improved the classification of documents. Turney [2] discusses three approaches to document

representation in natural language processing- term document vector (tdv), word context vector (wcv) as used in [9] and pair pattern vector (ppv). The tdv based methods find document similarity on the basis of frequency of terms in document. The wcv uses word context into consideration and accordingly the frequency is calculated. In ppv relationship between words is found along with the context using a text similarity score calculation method and using reasoning methods. In this paper, the domain Ontology is used by constructing concept map and calculating distance between two concepts.

Year	Author	Tool	Technique	Results	References
Clusterin	ng technique	•	-		
2003 Landauer		Inteliigent Essay	Latent Semantic Processing	59-88%	[3],[4]–[7]
		Assessor			
2008	Kakkonen	Automatic	LSA,	LSA better than	[8],[9],
		essay	Probabilistic LSA, Latent	rest	[10]
		Assessor	Dirichlet Allocation		
2010	Islam		Generalized Latent	86-96%	[11]
			Semantic Analysis		
Classific	cation techniq	ues			
2002	Rudner	Betsy	Bays Theorem	80%	[12]
2008	Li bin		K-Nearest Neighbor	ighbor 76%	
2012	Sukkarieh	C-rater	Maximum Entropy	80%	[14]–[16]
Natural	Language Pro	cessing based	Techniques		
1998	Burstein	E-rater	Hybrid of features	84-94%	[17]
2001	Callear	Automated	Conceptual Dependency	None	[18]
		Text			
		Marker			
2005	Perez	Atenea	BiLingual Evaluation Understudy, LSA	50%	[19], [20]
Soft con	nputing techn	iques			
2009	Wang		Neural Network and LSA	Applied to information Retrieval only.	[21]
Semanti	c Techniques	1	I	itenievai oniy.	1
2008-			Ontology Based Methods	Applied to	[1][2][22]
2008-2012			Sincidgy Dased Methods	Information	
2012				Retrieval Only	

Table 1. Survey of Subjective Evaluation techniques

3. Application Of Machine Learning Techniques To Subjective Evaluation Without Ontology

The machine learning techniques as used in implementing this work are discussed below. The input to all the techniques is keywords in the form of Model Answer and all Student Answers. The output is a similarity measure in the range of [0, 1], where a value of 0 indicates no similarity and 1 indicates high similarity. The input is pre-processed before applying techniques. The steps of pre-processing are: tokenization (find all words in all student answers), stop word removal (removing common words like a, the, as, an etc.), synonym search (for each word left after stop word removal, find its synonyms) and stemming (reduce the words to their stem).

Latent Semantic Analysis (LSA): The first step is to construct the Term-Document Frequency (tdf) matrix. To calculate tdf matrix, the complete diction of possible words is found by collecting all unique words in model answer and all student answers- called as masterTermVector. Then, we calculate tdf by counting the number of times each word in masterTermVector appears in each student's answer. Singular Value Decomposition is performed on the tdf matrix. It represents the individual words and all student answers as vectors. The model weight is found by adding the word vectors of all keywords in model answer. Vector Product of model weight and each student's answer vector is the similarity score.

Generalized Latent Semantic Analysis (GLSA): GLSA finds the diction by generating phrases (ngrams) from model answer and all student answers. The phrase length is 2, 3 and 4 neighboring words using sliding window for NGRAM1, NGRAM2 and NGRAM3 respectively. These phrases constitute the masterTermVector. The frequency of each phrase in each student's answer is calculated to generate tdf. The remaining steps are same as in LSA.

BiLingual Evaluation Understudy (BLEU): The technique calculates frequency of each word in each student's answer (sf) and keywords in model answer (kf). Ratio between sf and total number of words in each student's answer is calculated for each word. If sf value is larger than kf, then kf is used in this word average. The ratio is summed up for all the keywords in each student's answer to generate BLEU value.

Maximum Entropy (MAXENT): In MaxEnt, the input is training essays (multiple model answers) and all student answers. No pre-processing steps are performed. It uses a Perceptron to evaluate answers. The training data is used to study the word context – that is words that mostly follow and precede the word under consideration. The entropy is calculated for the current word to appear in a given context. This entropy is calculated for each word in model answer. The entropy for all word pairs in the model answers and corresponding target marks are given to Perceptron for training and then it is used for all student answers evaluation. Then it reads one student's answer at a time and finds if student's answer entails the standard answer concepts.

4. APPLICATION OF MACHINE LEARNING TECHNIQUES TO SUBJECTIVE EVALUATION WITH ONTOLOGY

4.1. DESIGN OF ONTOLOGY

The Domain Ontology of Computer Graphics is prepared using subject-predicate-object representation. The following components of Ontology are defined:

1) Classes: Sets, collections, concepts and types of objects. For example, the main class is Computer_graphics. Then Computer_graphics has computer_graphics applications, Computer_graphics_systems, types_of_media, etc. Then further classification of each is done as depicted in Figure-1.

2) Individuals: The classes have instances or objects as shown in Firgure-2. For example, image_processing class has individuals like color_coding, improve_picture_quality, improve_quality_of_shading, machine_perception and rearrange_picture_parts. The instances then further have properties.

3) Attributes: The classes and individuals have properties as shown in Figure-3. Some of the attributes identified are: isDefinedBy, uses, technique, purpose, standard, created_using, etc.

4) Relations among Classes: Apart from subclass relation, Ontology uses disjoint and equivalence relations.

5) Process representation: There are many processes and algorithms in graphics for example, working_of_CRT, working_of_plasma_panel, etc. These are represented as event class individuals as shown in Figure-4. These have properties like actor, target, output_of_event, input_to_event, part_of_event, predecessor, successor etc.

4.2. USAGE OF ONTOLOGY

When the students' answers for the question are to be evaluated, the details related to the concept are fetched from the Ontology. The level of detail will depend on the type of question as shown in Table-2. When short questions are to be answered then directly related information is fetched. When longer questions are to be answered then more details are fetched. After the information is extracted from Ontology, a Multi-Hash map is created by collecting all the words corresponding to same concept. This Multi-Hash map is then used in evaluation. Apart from fetching the concept information from Ontology, the relation or similarity score between concepts is also fetched. If the concepts have a path between each other, then the length of such path is calculated. The combining of Ontology with the techniques mentioned in Section 3 is done using the design depicted in Figure 5. After performing preprocessing of words, the model answer and students' answers are given as input.

Type of Question	Level of Detail fetched from Ontology		
One-line questions	Properties of Concepts, instances and subclasses.		
Short Length questions	All the concepts under the main concept.		
Long Answer Questions,	All the concepts under the main concept along with equivalent and		
stating facts and phenomenon	inverse classes.		
Essay Length questions,	All the concepts directly under the main concept and related		
reflective and open ended	concepts with inverse, equivalence, part-of, steps in phenomenon,		
	etc. are fetched. All the nodes directly related to main concept and		
	indirectly related are fetched in the form of Triples.		

Table 2. Criteria to fetch information from Ontology

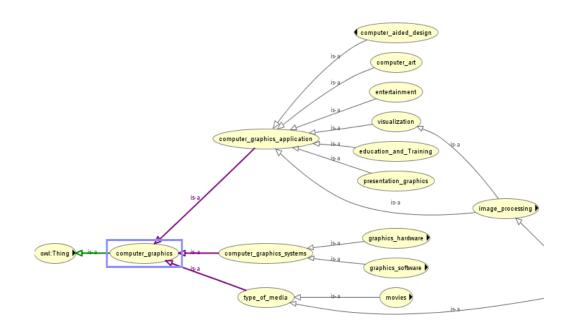


Figure 1. Part-of Hierarchy of classes defined in Computer Graphics Ontology

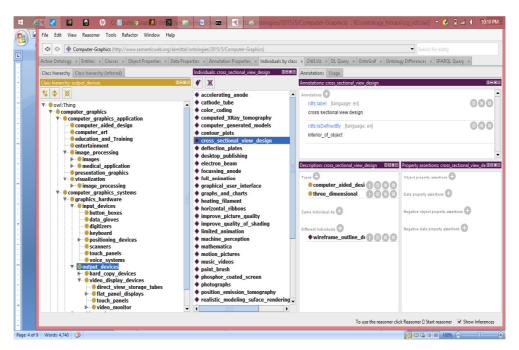


Figure 2. Individuals of Classes in Computer Graphics Ontology

	Computer-Graphics (http://www.semanticweb.org	/akmittal/ontologies/2015/5/Computer-Graphics)	Search for entity
Active 0	Ontology × Entities × Classes × Object Properties ×	Data Properties × Annotation Properties × Individuals by class × OWLViz × DL Query × OntoGraf × Onto	blogy Differences × SPARQL Query ×
Class hi	ierarchy Class hierarchy (inferred)	Annotations Usage	
Class hi	erarchy: direct_view_storage_tubes 008	Annotations: direct_view_storage_tubes	
12 0	X	Annotations	
			080
	computer_graphics_application		60
	• omputer_graphics_systems	no refreshing is required.	
	graphics_hardware	complex picture displayed at high resolution without flicker	
	input_devices	disadvantage	080
	button_boxes data gloves		000
	- digitizers	no display of color and selected part erase.	
	e lightzers	owl:incompatibleWith	08
	positioning devices	alternative to CRT	000
	joystick	alternative to CRT	
	- • light_pens	technique	020
	🖲 mouse		000
	• space_ball	store picture information on inside the CRT instead of refreshing screen	
	• track_ball	uses	88
	canners		000
	voice systems	store picture information as charge distribution just behind the phosphor coated screen.	
	output devices	working	080
	hard copy devices		900
	video_display_devices	two electron guns	
	direct_view_storage_tubes	Description: direct_view_storage_tubes	
	flat_panel_displays	Equivalent To 🛨	
	touch_panels	Equivalent I o	
	video_monitor		
	• graphics_software	SubClass Of 🕀	
	coordinate_representation	video_display_devices	008
	graphics_application_packages		
	graphics_function	General class axioms 🕀	
	graphics_programming_packages		
	software_standards	▼	

Figure 3. Properties of Classes in Computer Graphics Ontology

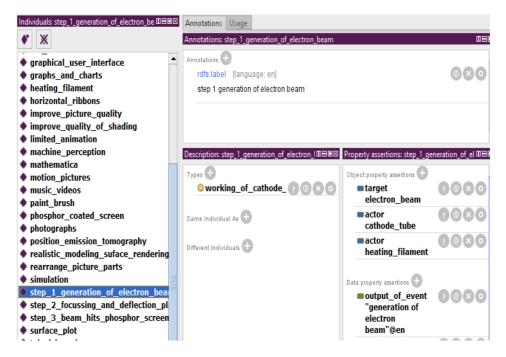


Figure 4. Event representation in Computer Graphics Ontology

The Ontology is extracted for the concept on which question is based. The sentences in model answer are then classified as belonging to these concepts. Then the new extended version of Ontology concept map is used for finding similarity between concept map and students' answers. The path length between various Ontology concepts is used to decide the relative importance of each concept in Ontology and weight to be associated with this concept.

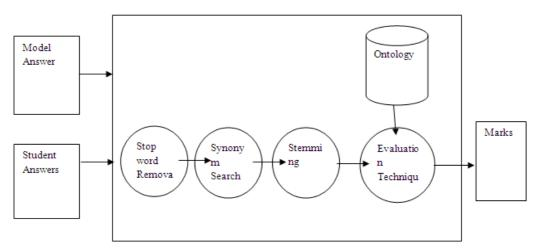


Figure 5. Design of evaluation methodology with ontology

4.3. MODIFICATION TO EXISTING TECHNIQUES

The following steps are performed for each technique discussed in Section-3. The technique takes as input- multi-hash map of Ontology concepts, distance between concepts, model answer and students' answers. First the sentences in model answer are clustered using Ontology concepts and merged with the Ontology map using the machine learning technique in consideration. Then the updated multi-Hash map is used to find correlation between each concept and students' answer

using same machine learning technique. The total number of concepts having positive correlation with students' answers (q) is multiplied by distance between the main concept and current concept. Then this value is divided by total number of concepts in multi-Hash Map to generate final score.

Along with the techniques mentioned in the above section, one more technique is applied with Ontology, the word-weight technique. In word-weight technique, after the words are fetched from Ontology, then words in model answer are combined with Ontology concepts and then weight of each keyword is calculated as – total occurrence of each word in students' answer divided by total number of words in students' answer.

5. IMPLEMENTATION

LSA technique is implemented in Java programming language and MatLab. MatLab is used for performing Singular Value Decomposition (SVD) for LSA. Open source libraries are used for invoking MatLab [24] from java code. Synonym Search is done using WordNet [25];[26]. GLSA is implemented by extending LSA package by incorporating n-grams. All the programming and extension tools used are same as in LSA. BLEU is implemented in java programming language. The Java based Maximum Entropy package is freely available at http://maxent.sourceforge.net. The features and working of this package are understood and it is used for evaluation. Wordweight technique is implemented in Java. The details of tools and techniques used for implementation is given in Table 3. Subject Specific Ontology was implemented for a subject of computer science - Computer Graphics. The format used for Ontology is RDF and tool used to construct Ontology is Protégé 5.0 beta. In order to incorporate Ontology in the techniques, information in Ontology is extracted using Sparql query 1.1 and Apache Jena Library 2.13.0.

Phase	Tool	Library	Technology/ Technique	Purpose
Prototype	Java Development Kit 1.7			It is used for development o Whole application
Subjective Evaluation		Stemmer		Porter's Algorithm implemented by originator o the algorithm
	MatLab 2013	Matlab Control Library	Matrix Operations like singular valued decomposition	Used for LSA matrix calculations.
	WordNet 2.1	JWI 2.2.3	Semantic Networks	Used for finding word Synonyms
		Guava library	Multi Hash Lists	Used for counting frequenc of words
	Protégé 5.0 beta	Apache Jena library	RDF format of Ontology	Subject Specific Ontology Development
		<u>MaxEnt</u> Library	Maximum Entropy	Downloaded package for performing evaluation

Table 3. Tools and Techniques used for subjective evaluation

6. TESTING AND RESULTS

There is no standard database to test subjective answer evaluation. Therefore, the database was created over a period of time by conducting class tests. All the techniques (as implemented above) for answer evaluation have been tested using this common database. The database consists of ten different questions with about sixty answers for each question from the domain of Computer Graphics. The marks are generated for each student's answer using the techniques with and without Ontology. Table-4 contains the correlations between human assigned score and machine generated score using each technique.

	BLEU	MAXENT	LSA	NGRAM1	NGRAM2	OWW	OBLEU	OMAX	OLSA	ONG1	ONG2
Max	0.90	0.54	0.91	0.90	0.88	0.96	0.96	0.93	0.91	0.95	0.93
Min	0.71	0.29	0.69	0.34	0.34	0.29	0.71	0.66	0.61	0.34	0.34

Table 4. Correlations of performance of different techniques with Human

7. ANALYSIS OF RESULTS

In this section, the results of each technique are analyzed. It is clear from the Table-4 that BLEU and LSA give the consistent performance with and without Ontology. With Ontology, Maximum Entropy shows a lot of improvement. LSA and GLSA, both overrate if keywords or phrases are repeated many times. BLEU technique is a word average technique and cannot capture the relationship between words. MaxEnt cannot identify the discrepant essays. BLEU identifies discrepant essays. Comparing NGRAM-1,2,3 with LSA, as they are theoretic improvements over LSA, do not give better results than LSA. Actually, they are giving a minimum performance. The use of n-gram size 1,2,3 gives almost same results. So, increasing the size of n-gram does not give better performance. With use of Ontology, all the techniques OBLEU, OLSA, ONG<1, 2, 3> and OMAX perform as good as original techniques. The improvement is not in the overall correlation but the individual marks assigned to each answer. The techniques discussed and implemented in this paper show a high correlation (upto 90 percent) with Human Performance. This is because human evaluation is by and large influenced by answer length, keyword presence and context of keywords. Without Ontology, only two levels of human mind modeling can be covered. Use of Ontology, on the other hand, looks not just for keywords but the keywords appearing in right context and thus models human mind more accurately.

In Table-5, all the techniques are compared on the basis of a number of parameters as selected from the working and definition of these techniques. A technique should have properties of Semantic study, negative-positive role, syntactic importance and discrepant essay identification; and should not have bag-of-words property. OMAX has best performance in semantic study (builds concept model for training of neural network), negative-positive role (takes care of word order and identifies yes and no roles) and syntactic importance (parses the sentences and finds importance of each word).

8. CONCLUSION AND SCOPE FOR FUTURE WORK

The techniques discussed and implemented in this paper show a high correlation (upto 90 percent) with Human Performance. This is because human evaluation is by and large influenced by answer length. keyword presence and context of keywords. Use of Ontology, checks for not only keywords but for the keywords appearing in right context. This aspect is lacking in techniques used without Ontology. The use of Ontology checks for presence of keywords,

synonyms, right word context and coverage of all concepts. It is concluded that using ML techniques with Ontology gives satisfactory results due to holistic evaluation. This work can be enhanced by using extended Ontology including the concepts of all computer science subjects. It can be further improved to provide students feedback about the missing concepts in their answers.

Criteria	Absolute Yes	YES	Intermediate	NO	
Semantic	OMAX	LSA,OLSA,		BLEU, OBLEU	
study	(builds concept	GLSA, OGLSA,		and OWW (since	
	model)	MAX		they are word	
		(build model of		average techniques)	
		answers on basis			
		of keywords)			
Negative-	MAX, OMAX	GLSA and		BLEU, OBLEU,	
Positive role	(take word order	OGLSA		OWW, LSA, OLSA	
	into consideration	(take word order		(no importance to	
	and negative role	in consideration)		word order and	
	specifically attached			negative role words	
	to the word itself)			are treated	
				independent of	
Suntactio	OMAX, MAX		GLSA,	original words) BLEU, OBLEU,	
Syntactic Importance	(parsing is done)		OLSA, OGLSA	OWW, LSA,	
importance	(parsing is done)		UULSA	OLSA LSA,	
				OLSA	
Bag of words	LSA, OLSA,			MAX, OMAX,	
U	BLEU, OBLEU,			GLSA, OGLSA	
	OWW				
Time taking	OGLSA, GLSA		LSA, OLSA	BLEU, OBLEU,	
	(takes 15 minutes to			OWW, MAX,	
	execute)			OMAX	
Discrepant		BLEU, OBLEU		OWW, MAX,	
Essay				GLSA, OGLSA,	
Identification				LSA, OLSA	

Table 5. Performance comparison of techniques used

9. References

- [1] B. Rujiang and L. Junhua, "Improving documents classification with semantic features," 2nd Int. Symp. Electron. Commer. Secur. ISECS 2009, vol. 1, pp. 640–643, 2009.
- [2] P. D. Turney and P. Pantel, "From frequency to meaning: Vector space models of semantics," J. Artif. Intell. Res., vol. 37, pp. 141–188, 2010.
- [3] T. K. Landauer, "Automatic Essay Assessment," Assess. Educ. Princ. Policy Pract., vol. 10, no. 3, pp. 295–308, 2003.
- [4] T. K. Landauer, P. W. Foltz, and D. Laham, "An introduction to latent semantic analysis," Discourse Process., vol. 25, no. 2–3, pp. 259–284, 1998.
- [5] T. K. Landauer and P. W. Foltz, "An introduction to latent semantic analysis," Discourse Process., no. April 2012, pp. 37–41, 2012.
- [6] P. W. Foltz, W. Kintsch, and T. K. Landauer, "The measurement of textual coherence with latent semantic analysis," Discourse Process., vol. 25, no. 2–3, pp. 285–307, 1998.
- [7] P. W. Foltz, "Latent Semantic Analysis for Text-Based," Behav. Res. Methods, Instruments Comput., vol. 28, no. 2, pp. 197–202, 1996.
- [8] T. Kakkonen, N. Myller, E. Sutinen, and J. Timonen, "Comparison of dimension reduction methods for automated essay grading," Educ. Technol. Soc., vol. 11, no. 3, pp. 275–288, 2008.

- [9] D. M. Blei, A. Y. Ng, and M. I. Jordan, "Latent Dirichlet Allocation," J. Mach. Learn. Res., vol. 3, no. 4–5, pp. 993–1022, 2012.
- [10] T. Hofmann, "Probabilistic latent semantic indexing," Sigir, pp. 50–57, 1999.
- [11] M. Islam, "Automated Essay Scoring Using Generalized," in Proceedings of 13th International Conference on Computer and Information Technology (ICCIT 2010), 2010.
- [12] L. Rudner and T. Liang, "Automated essay scoring using Bayes' theorem," J. Technol. Learn. ..., vol. 1, no. 2, 2002.
- [13] L. Bin, L. Jun, Y. Jian-Min, and Z. Qiao-Ming, "Automated essay scoring using the KNN algorithm," Proc. - Int. Conf. Comput. Sci. Softw. Eng. CSSE 2008, vol. 1, pp. 735–738, 2008.
- [14] C. Leacock and M. Chodorow, "C-rater: Automated scoring of short-answer questions," Comput. Hum., vol. 37, no. 4, pp. 389–405, 2003.
- [15] J. Z. Sukkarieh, "Using a MaxEnt classifier for the automatic content scoring of free-text responses," AIP Conf. Proc., vol. 1305, pp. 41–48, 2010.
- [16] J. Sukkarieh and S. Stoyanchev, "Automating Model Building in c-rater," Proc. 2009 Work. ..., no. August, pp. 61–69, 2009.
- [17] J. Burstein, K. Kukich, S. Wolff, C. Lu, M. Chodorow, L. Braden-Harder, and M. D. Harris, "Automated scoring using a hybrid feature identification technique," Proc. 17th Int. Conf. Comput. Linguist. -, vol. 1, p. 206, 1998.
- [18] D. Callear, J. Jerrams-Smith, and V. Soh, "Bridging gaps in computerised assessment of texts," Proc.
 IEEE Int. Conf. Adv. Learn. Technol. ICALT 2001, pp. 139–140, 2001.
- [19] P. Diana, A. Gliozzo, C. Strapparava, E. Alfonseca, P. Rodr, and B. Magnini, "Automatic Assessment of Students' free-text Answers underpinned by the Combination of a B LEU -inspired algorithm and Latent Semantic Analysis," Mach. Transl., 2005.
- [20] F. Noorbehbahani and a. a. Kardan, "The automatic assessment of free text answers using a modified BLEU algorithm," Comput. Educ., vol. 56, no. 2, pp. 337–345, 2011.
- [21] W. Wang and B. Yu, "Text categorization based on combination of modified back propagation neural network and latent semantic analysis," Neural Comput. Appl., vol. 18, no. 8, pp. 875–881, 2009.
- [22] C. A. Kumar, M. Radvansky, and J. Annapurna, "Analysis of a Vector Space Model, Latent Semantic Indexing and Formal Concept Analysis for Information Retrieval," vol. 12, no. 1, pp. 34– 48, 2012.
- [23] Deerwester, S., Dumais, S.T., Furnas, G.W., Landauer, T.K., & Harshman, R. (1990), Indexing by Latent Semantic Analysis, Journal of the American Society for Information Science, 41, 391-407.
- [24] "Matlab Control." [Online]. Available: https://code.google.com/p/matlabcontrol/. [Accessed: 31-Dec-2015].
- [25] G. A. Miller,(1995) "WordNet: a lexical database for English," Commun. ACM, vol. 38, no. 11, pp. 39–41.
- [26] M. A. Finlayson, (2014) "Java Libraries for Accessing the Princeton Wordnet: Comparison and Evaluation.," .), Proc. 7th Int. Glob. WordNet Conf., pp. 78–85.