Reverse Shock Emission Driven By Post-Merger Millisecond Magnetar Winds: Effects of the Magnetization Parameter

L. D. Liu $^{1,2},$ L. J. Wang 3, Z. G. Dai 1,2*

¹ School of Astronomy and Space Science, Nanjing University, Nanjing 210093, China

² Key Laboratory of Modern Astronomy and Astrophysics (Nanjing University), Ministry of Education, Nanjing 210093, China
 ³ Key Laboratory of Space Astronomy and Technology, National Astronomical Observatories, Chinese Academy of Sciences, Beijing 100012, China

Preprint online version: April 12, 2016

ABSTRACT

The study of short-duration gamma-ray bursts provides growing evidence that a good fraction of double neutron star mergers lead to the formation of stable millisecond magnetars. The launch of Poynting flux by the millisecond magnetars could leave distinct electromagnetic signatures that reveal the energy dissipation processes in the magnetar wind. In previous studies (Wang & Dai 2013b; Wang et al. 2015), we assume that the magnetar wind becomes completely lepton-dominated so that electrons/positrons in the magnetar wind are accelerated by a diffusive shock. However, theoretical modeling of pulsar wind nebulae shows that in many cases the magnetic field energy in the pulsar wind may be strong enough to suppress diffusive shock acceleration. In this paper, we investigate the reverse shock emission as well as the forward shock emission with an arbitrary magnetization parameter σ of a magnetar wind. We find that the reverse shock emission strongly depends on σ , and in particular, $\sigma \sim 0.3$ leads to the strongest reverse shock emission. Future observations would be helpful to diagnose the composition of the magnetar wind.

Key words. gamma-ray burst: general — radiation mechanisms: non-thermal — stars: neutron

1. Introduction

Short-duration gamma ray bursts (SGRBs) are one of the most mysterious phenomena in the universe that have attracted much attention over the past decades. It is generally believed that SGRBs result from compact binary mergers, either double neutron star mergers or neutron star (NS) and black hole (BH) mergers (Paczyński 1986; Eichler et al. 1989; Barthelmy et al. 2005; Fox et al. 2005; Gehrels et al. 2005).

To definitely confirm the compact binary merger nature of SGRBs, next-generation gravitational wave detectors are coming into online recently (Abadie et al. 2010; Bartos et al. 2013). To help localize the gravitational wave sources and determine their redshifts, simultaneous multi-wavelength electromagnetic (EM) detection is crucial. Besides SGRBs, the neutron-rich ejecta unbound during the mergers could power a week-long macronova or kilonova (Li & Paczyński 1998; Kulkarni 2005; Rosswog 2005; Metzger & Berger 2012; Berger et al. 2013; Tanvir et al. 2013). The expansion of the ejecta into its ambient medium could lead to radio afterglows (Nakar & Piran 2011; Metzger & Berger 2012; Piran et al. 2013; Rosswog et al. 2013).

With the discovery of X-ray plateau (Rowlinson et al. 2010, 2013) and extended emission, double neutron star merger is of particular interest because it provides the possibility to inject additional energy (Dai & Lu 1998a,b; Zhang & Mészáros 2001) to the ejecta under the assumption that the merger remnant is a magnetar that avoids collapse for an astrophysically interesting period (Dai et al. 2006; Zhang 2013). Based on the assumption that a stable magnetar is formed following the double neutron star merger, other distinct EM signals could also

be observed, e.g., X-ray transients (Zhang 2013), merger-novae (Yu et al. 2013; Metzger & Piro 2014), and forward-shock afterglows (Gao et al. 2013).

The study of pulsar wind nebulae (PWNe) reveals that an initially Poynting-flux dominated pulsar wind is usually converted to a wind dominated by electron/positron pairs (e^{\pm}) at some large radii. Under the assumption that the Poynting flux becomes completely lepton dominated (Coroniti 1990; Michel 1994; Dai 2004; Yu & Dai 2007) and therefore a reverse shock develops within the pulsar wind, an additional EM signature could be observed (Wang & Dai 2013b; Wang et al. 2015). In this case, e^{\pm} pairs in the pulsar wind are accelerated by a diffusive shock.

In fact, the conversion efficiency of the Poynting flux to kinetic flux cannot be 100%. In consequence, the wind may remain strongly magnetized after the acceleration phase. Kennel & Coroniti (1984) demonstrated that the Crab dynamics and emission can be understood provided that the wind is weakly magnetized. There have been a number of analytic and numerical papers on magnetization. The existence of a reverse shock (RS) in magnetized ejecta was suggested (e.g., Fan et al. 2004; Zhang & Kobayashi 2005; Giannios et al. 2008; Mimica et al. 2009; Lyutikov 2011) and the dynamics of arbitrarily magnetized ejecta-medium interaction were studied (e.g., Zhang & Kobayashi 2005; Mimica et al. 2009; Mizuno et al. 2009; Lyutikov 2011). It was found that the magnetization influences the RS emission (e.g., Mimica et al. 2010; Harrison & Kobayashi 2013).

In the case of magnetization the magnetic field in the shocked wind is determined by the shock jump conditions (Kennel & Coroniti 1984; Fan et al. 2004; Zhang & Kobayashi 2005; Mao et al. 2010). The RS, arising from the interaction of

^{*} dzg@nju.edu.cn(ZGD)

the wind with the merger ejecta and external medium, depends on the magnetization of the magnetar wind (Fan et al. 2004; Zhang & Kobayashi 2005; Mimica et al. 2009, 2010; Mao et al. 2010). The strong magnetic fields would suppress the RS in the magnetized wind (Fan et al. 2004; Zhang & Kobayashi 2005; Giannios et al. 2008; Mimica et al. 2009, 2010).

The aim of this paper is to evaluate effects of the magnetization parameter σ on the resulting EM emission. This paper is organized as follows. In Section 2, we describe the model in details and in Section 3 we show our results in different dynamical cases. Discussion and conclusions are given in Section 4.

2. The Model

We assume that the merger product is a massive rapidly spinning neutron star. The newborn neutron star may be close to its breakup limit, so we take $P_0 = 1$ ms as the initial spin period. Due to rapidly differential rotation of the newborn neutron star, the onset of magneto-rotational instability could amplify the magnetic field of such neutron star to magnetar levels (Duncan & Thompson 1992; Giacomazzo & Perna 2013). Hence, a proto-magnetar may have a magnetic field of ~ $10^{14} - 10^{15}$ G. Its spin-down luminosity can be expressed by

$$L_{\rm sd} = L_{\rm sd,0} \left(1 + \frac{t}{T_{\rm sd}} \right)^{-2},\tag{1}$$

where the magnetar initial spin-down luminosity $L_{sd,0} = 1 \times 10^{49}$ erg s⁻¹ $B_{p,15}^2 R_{s,6}^6 P_{0,-3}^{-4}$, $B_{p,15} = B_p/10^{15}$ G is the polar-cap dipole magnetic field and $R_{s,6} = R_s/10^6$ cm is the stellar radius. Here we take the conventional usage $Q = 10^n Q_n$. The characteristic spin-down timescale of the millisecond magnetar is given by

$$T_{\rm sd} = 2 \times 10^3 \text{ s } I_{\rm s,45} B_{p,15}^{-2} R_{\rm s,6}^{-6} P_{0,-3}^2, \tag{2}$$

where $I_{s,45} = I_s/10^{45}$ g cm² is the magnetar moment of inertia. For a millisecond massive magnetar, the typical values of $I_{s,45}$, $R_{s,6}$ and $P_{0,-3}$ are all close to unity.

Recently numerical simulations show that the ejecta from neutron star binary mergers has a typical velocity $v_{ej} = 0.1$ – 0.3*c* and a typical mass $M_{ej} = 10^{-4}-10^{-2}M_{\odot}$ (Rezzolla et al. 2010; Hotokezaka et al. 2013; Rosswog et al. 2013). The release of millisecond magnetar rotational energy could launch a Poynting-flux-dominated outflow whose luminosity is determined by equation (1). This outflow would quickly catch up and interact with the ejecta at a radius $R_{ca} \sim v_{ej}t_{delay} = 6 \times 10^{10}$ cm $(v_{ej}/0.2c)t_{delay,1}$, where $t_{delay} = 10t_{delay,1}$ s is the delay time between the merger and the launch of Poynting-flux-dominated outflow (Metzger et al. 2011). A forward shock would be driven into the ejecta, because the magnetar wind could push the ejecta to a relativistic speed. The forward shock would cross the ejecta in a short timescale (Gao et al. 2013) and then the forward shock propagates into ambient medium.

Since the fluctuating component of the magnetic field in the outflow can be dissipated by magnetic reconnection, the Poynting flux is converted to the kinetic energy of the outflow, and the magnetar wind eventually becomes leptonic-matterdominated (Dai 2004; Coroniti 1990; Michel 1994). In this scenario, a reverse shock develops and produces additional radiation signals (Dai 2004; Yu & Dai 2007; Mao et al. 2010; Wang & Dai 2013b; Wang et al. 2015). In some cases, however, the magnetar wind may remain rather strongly magnetized at large radii. The magnetar wind in these cases is more likely to be a mixture of Poynting flux and ultra-relativistic e^{\pm} pairs. To quantify the magnetic field component in the outflow, the magnetization parameter σ , i.e. the ratio of the Poynting flux $F_{\rm P}$ to the matter flux $F_{\rm m}$, is introduced

$$\sigma \equiv \frac{F_{\rm P}}{F_{\rm m}} = \frac{B^2}{4\pi\Gamma\rho c^2} = \frac{B^{\prime 2}}{4\pi\rho' c^2},\tag{3}$$

where *B* and ρ are the magnetic field strength and matter density in the observer frame, and *B*' and ρ ' are the corresponding quantities in the comoving frame of the outflow.

If the magnetar wind is leptonic-matter-dominated, its bulk Lorentz factor Γ_w is typically taken to be in the range of 10^4 to 10^7 (Atoyan 1999; Michel & Li 1999). In principle, the value of Γ_w depends on the magnetization parameter σ . For simplicity, we here adopt $\Gamma_w \sim 10^4$ as a fiducial value.

The basic physical picture of our model is schematized in Figure 1 of Gao et al. (2013) and Figure 1 of Wang et al. (2015). The interaction of the magnetar wind with the ejecta and ambient medium would give rise to a relativistic wind bubble (Dai 2004; Yu & Dai 2007; Mao et al. 2010; Wang & Dai 2013b; Wang et al. 2015). Two shocks are formed: a reverse shock that propagates into the cold magnetar wind and a forward shock propagates into the ambient medium. Thus, the relativistic wind bubble includes four different regions separated by a contact discontinuity surface and two shocks. The four regions are (1) the unshocked ambient medium, (2) the forward-shocked ambient medium. (3) the reverse-shocked magnetar wind, and (4) the unshocked cold wind. Regions 2 and 3 are divided by a contact discontinuity surface. The shocked regions produce synchrotron emission. Hereafter, we denote the quantities of Region i as follows: n'_i, B'_i, e'_i and P'_i are particle number density, magnetic field strength, energy density and pressure, where the primes refer to the quantities in the comoving frame, and subscript *i* represents Region 1-4.

In general, the ambient medium is unmagnetized so that $\sigma_1 = 0$. The magnetization degree of the magnetar wind could be quantified by the magnetization parameter

$$\sigma \equiv \sigma_4 = \frac{B_4^{\prime 2}}{4\pi n_4^\prime m_e c^2},\tag{4}$$

Assuming that the magnetar wind is isotropic, the comoving electron density of the unshocked cold wind is given by

$$n_{4}^{\prime} = \frac{L_{0}}{4\pi R^{2}\Gamma_{4}^{2}m_{e}c^{3}\left(1+\sigma\right)},\tag{5}$$

where $L_0 = \xi L_{sd,0}$ with ξ denoting the fraction of the spin-down power injected into the shocks, R is the radius of the wind bubble, Γ_4 is the Lorentz factor of Region 4 and in our calculation we take $\Gamma_4 = \Gamma_w$. Under ideal MHD conditions, due to the induction equation the magnetic field in the wind is dominated by its toroidal component (Fan et al. 2004; Zhang & Kobayashi 2005; Mao et al. 2010). Both n'_4 and B'_4^2 would decrease as R^{-2} , as a result the magnetization parameter σ can be regarded as a constant.

The connection of the two sides of shocks can be described by the shock jump conditions (Coroniti 1990;

Zhang & Kobayashi 2005; Mao et al. 2010)

$$\frac{e'_2}{n'_2 m_p c^2} = \Gamma_2 - 1,$$

$$\frac{n'_2}{n_1} = 4\Gamma_2 + 3,$$

$$\frac{e'_3}{n'_3 m_e c^2} = (\Gamma_{34} - 1) f_a,$$

$$\frac{n'_3}{n'_4} = (4\Gamma_{34} + 3) f_b,$$

$$\frac{B'_3}{B'_4} = (4\Gamma_{34} + 3) f_b, \text{ for } \sigma > 0,$$
(6)

where m_p is the proton rest mass, $\Gamma_{34} \approx \frac{1}{2} (\Gamma_3 / \Gamma_4 + \Gamma_4 / \Gamma_3)$ is the bulk Lorentz factor of Region 3 measured in the comoving frame of Region 4, f_a and f_b are the correction factors for $e'_3 / n'_3 m_e c^2$ and n'_3 / n'_4 with respect to the $\sigma = 0$ case. When $\Gamma_{34} \gg 1$, f_a and f_b can be expressed as (Zhang & Kobayashi 2005; Mao et al. 2010)

$$f_a \approx 1 - \frac{6}{2 \left[u_{3s}^2 + u_{3s} \left(u_{3s}^2 + 1 \right)^{1/2} \right]},$$

$$f_b \approx \frac{1}{4} \left[1 + \left(1 + \frac{1}{u_{3s}^2} \right)^{1/2} \right],$$
(8)

where $f_a \rightarrow 1$ and $f_b \rightarrow 1$ when $\sigma \rightarrow 0$, and $u_{3s} = \Gamma_3\beta_3$ is the four-velocity of Region 3 measured in the rest frame comoving with the reverse shock. When $\Gamma_{34} \gg 1$, u_{3s} can be easily solved analytically from(Fan et al. 2004; Zhang & Kobayashi 2005)

$$B(\sigma+1)u_{3s}^4 - (8\sigma^2+10\sigma+1)u_{3s}^2 + \sigma^2 = 0.$$

Equal speed and pressure equilibrium across the contact discontinuity surface give

$$\Gamma_2 = \Gamma_3,
 (9)
 P'_3 = P'_{\text{th},3} + P'_{\text{B},3} = P'_2,
 (10)$$

where $P'_{\text{th},3}$ is the thermal pressure and $P'_{\text{B},3}$ is the magnetic pressure of Region 3. According to the jump conditions we can obtain $P'_{\text{th},3} = \frac{1}{3}e'_3 \approx \frac{4}{3}\Gamma_{34}^2n'_4m_ec^2f_af_b$ and $P'_{\text{B},3} = \frac{B'_3}{8\pi} \approx 8\Gamma_{34}^2n'_4m_ec^2\sigma f_b^2$. The total kinetic energy of Region 2 is approximated by

$$E_{k,2} = (\Gamma_2 - 1) \left(M_{ej} + M_{sw} \right) c^2 + \Gamma_2 \left(\Gamma_2 - 1 \right) M_{sw} c^2, \tag{11}$$

where M_{sw} is the swept-up medium mass. Due to energy conservation, any increase of $E_{k,2}$ should be equal to the work done by Region 3,

$$dE_{\mathbf{k},2} = \delta W = 4\pi R^2 P_3' dR. \tag{12}$$

Then we can obtain

$$\frac{d\Gamma_2}{dR} = \frac{4\pi R^2}{M_{\rm ej} + 2\Gamma_2 M_{\rm sw}} \left[\frac{P'_3}{c^2} - (\Gamma_2^2 - 1)n_1 m_p\right].$$
(13)

The evolutions of the swept-up mass M_{sw} and the radius *R* of the shock can be described as (Huang et al. 1999)

$$\frac{dM_{\rm sw}}{dR} = 4\pi R^2 n_1 m_p, \tag{14}$$

$$\frac{dR}{dt} = \frac{\beta c}{1-\beta}.$$
(15)

The energy injected by the magnetar is deposited both in the forward shock and the reverse shock. In the non-magnetized case, the energy contained in the forward shock is

$$E_{\rm fs} \approx \left(\Gamma^2 - 1\right) M_{\rm sw} c^2,\tag{16}$$

which is determined by the shock jump conditions. The energy deposited in reverse shock $E_{\rm rs}$ is comparable to $E_{\rm fs}$ (Blandford & McKee 1976; Wang & Dai 2013b; Wang et al. 2015). In an arbitrarily magnetized wind, the total energy of the wind is in kinetic (electron-positron pairs) and magnetic forms. Their fractions are $\frac{1}{1+\sigma}$ and $\frac{\sigma}{1+\sigma}$, respectively. The pairs in the magnetar wind will be reverse-shocked upon interaction with the ambient medium to gain an energy $\frac{1}{\sigma+1} (\Gamma^2 - 1) M_{\rm sw} c^2$. Consequently, the total energy contained in the blast wave is $(\frac{1}{\sigma+1}+1) (\Gamma^2-1) M_{\rm sw} c^2$. The dynamics of the blast wave could be determined by

$$L_0 \min(t, T_{\rm sd}) = \left(\Gamma - \Gamma_{\rm ej,0}\right) M_{\rm ej} c^2 + \left(\frac{\sigma + 2}{\sigma + 1}\right) \left(\Gamma^2 - 1\right) M_{\rm sw} c^2 (17)$$

where Γ is the Lorentz factor of the ejecta with initial Lorentz factor $\Gamma_{ej,0}$. The dynamic equation in Wang & Dai (2013b) does not take the magnetization into account. Wang & Dai (2013b) adopted the factor of 2 in the second term on the right hand side. The factor $\frac{\sigma+2}{\sigma+1}$ is reduced to the non-magnetized case when the magnetization parameter σ approaches zero. For the Poynting flux-dominated magnetar wind, σ is high enough so that there is no reverse shock into the wind. The factor is reduced to the Gao et al. (2013) situation. Therefore, this factor can be used in more general cases.

Initially, $(\Gamma - \Gamma_{ej,0}) M_{ej}c^2 \gg (\frac{\sigma+2}{\sigma+1}) (\Gamma^2 - 1) M_{sw}c^2$, so that the ejecta would be accelerated linearly with time until $t = \min(T_{sd}, T_{dec})$. The deceleration timescale T_{dec} is defined by the condition $(\Gamma - \Gamma_{ej,0}) M_{ej}c^2 = (\frac{\sigma+2}{\sigma+1}) (\Gamma^2 - 1) M_{sw}c^2$. The dynamical evolution of the ejecta depends strongly on the mass of the ejecta M_{ej} . By setting $T_{sd} \sim T_{dec}$, we can obtain a critical ejecta mass (Gao et al. 2013; Wang & Dai 2013b; Wang et al. 2015)

$$M_{\rm ej,c} \sim 10^{-3} M_{\odot} n^{1/8} I_{45}^{5/4} L_{0,47}^{-3/8} P_{0,-3}^{-5/2} \xi^{5/4} \left(\frac{\sigma+2}{\sigma+1}\right)^{1/8}.$$
 (18)

It is this critical mass that divides the dynamics of the ejecta into three cases (Gao et al. 2013; Wang & Dai 2013b; Wang et al. 2015): Case I for $M_{ej} < M_{ej,c}$, which is equivalent to $T_{dec} < T_{sd}$, Case II for $T_{dec} = T_{sd}$, and Case III for $T_{dec} > T_{sd}$. With the propagation of the shocks, the bulk kinetic energy of the ejecta and the rotational energy of the magnetar wind would be gradually transformed into internal energy of the shocked matter. Both the forward shock and the reverse shock could heat the cold materials, and particles could be accelerated by these relativistic shocks. We consider synchrotron radiation of the accelerated electrons in the shocked regions. It is similar to the standard model of gamma-ray burst afterglows, whose spectrum includes four power-law segments separated by three break frequencies, i.e., the self-absorption frequency v_a , the characteristic frequency v_m , and the cooling frequency v_c , with peak flux $F_{v,max}$ (Sari et al. 1998). We obtain the self-absorption frequency v_a according to Wu et al. (2003).

The forward shock emission is calculated quantitatively in a way similar to Gao et al. (2013). For the reverse-shocked wind, the energy density and the magnetic field can be determined by the shock jump conditions for an arbitrary magnetization parameter σ . The minimum Lorentz factor of e^{\pm} pairs in the shocked

wind is

$$\gamma_m = \frac{p-2}{p-1} \frac{e'_3}{n'_3 m_e c^2},\tag{19}$$

where p is the power-law index of the electron energy distribution in Region 3. To find the maximum Lorentz factor of electrons, two timescales are considered here. The first is the particle acceleration timescale

$$t_{\rm acc} = \frac{\gamma_e m_e c}{q_e B'}.$$
 (20)

The other one is the electron cooling time

$$t_{\rm cool} = \frac{\gamma_e m_e c^2}{P_{\rm rad}'},\tag{21}$$

where the radiation power is given by

$$P_{\rm rad}' = \frac{4}{3} \sigma_T c \gamma_e^2 \frac{B^{\prime 2}}{8\pi}.$$
 (22)

Identifying these two timescales then we have the maximum Lorentz factor

$$\gamma_{\rm max} \approx \left(\frac{6\pi q_e}{\sigma_T B'}\right)^{1/2}.$$
 (23)

The cooling Lorentz factor of the electrons accelerated by the reverse shock is given by

$$\gamma_c = \frac{6\pi m_e c}{\sigma_T \Gamma_3 B_3^{\prime 2} t},\tag{24}$$

where σ_T is the Thompson cross section. Due to the braking caused by the ejecta, at the beginning the magnetar wind can only drive the ejecta in a small radius, leading to a high energy density and a strong magnetic field in Region 3. Consequently, the cooling of e^{\pm} pairs is so quick that the cooling Lorentz factor $\gamma_c \approx 1$, and this Lorentz factor dose not deviate significantly from unity until after T_{ct} (Wang & Dai 2013b). The fast cooling feature of the reverse shock before T_{ct} seems to be a concern about the validity of Equation (19) because this equation is only correct if the upper energy cutoff γ_{max} is much larger than γ_m . It is found that in our calculation $\gamma_{\text{max}} \gg \gamma_m$ is always satisfied. Thus our results are almost independent of γ_{max} . This is true because here we have three timescales: the dynamical timescale t, the cooling timescale t_{cool} , and the acceleration timescale t_{acc} . When $t < T_{ct}$, we have $t_{acc} \ll t_{cool} \ll t$. That is, the electrons can be accelerated to high energy before they are cooled by synchrotron radiation.

At the spin down time $T_{\rm sd}$, the central engine would turn off and the unshocked wind (Region 4) would disappear and thereafter Region 3 begins to spread linearly. Assume that the width of the reverse-shocked wind in the comoving frame $\Delta_{\rm RS} \propto R$. Before the spin down time of the magnetar, the total number of swept-up e^{\pm} pairs in the shocked wind is $N_{3,e} = \frac{L_0 t}{\Gamma_4 m_e c^2 (1+\sigma)}$. After $T_{\rm sd}$, Region 4 does not exist and there are no new accelerated electrons. Hence, the total number of particles in the emission region is a constant. Due to spread of the width of Region 3, the number density and energy density would decrease. When $t > T_{\rm sd}$,

$$n'_{3} = n'_{3,\mathrm{sd}} \frac{\Gamma_{\mathrm{sd}}}{\Gamma_{3}} \left(\frac{R_{\mathrm{sd}}}{R}\right)^{3},\tag{25}$$

where $n'_{3,sd}$, Γ_{sd} and R_{sd} are the number density, Lorentz factor and radius at the spin down time T_{sd} , respectively. Furthermore, since the e^{\pm} pairs are in the slow cooling regime after T_{sd} , γ_m should keep a constant.

3. Results

For a quantitative analysis, we show analytical results of the reverse shock based on the dynamic equation (17) for the three cases mentioned above. Numerical results including the dynamics, evolution of typical frequencies of the reverse shock, and light curves of emission from the shocked regions, obtained by the fourth-order Runge-Kutta method to the dynamic evolution Equations (13) – (15), are presented in Figures 1 to 3.

Case I: $M_{\rm ej} < M_{\rm ej,c}$, or $T_{\rm dec} < T_{\rm sd}$. According to equation (18) $M_{\rm ej,c} \propto L_0^{-3/8}$, so we consider a small L_0 and a small $M_{\rm ej}$ to satisfy $M_{\rm ej} < M_{\rm ej,c}$. We take the same parameters as Gao et al. (2013) $L_0 = 10^{47}$ erg s⁻¹ and $M_{\rm ej} = 10^{-4}M_{\odot}$. In order to describe the dynamics in this case, we need list the characteristic timescales of the blast wave dynamics and the Lorentz factor at the deceleration time (Gao et al. 2013; Wang & Dai 2013b; Wang et al. 2015)

$$T_{\rm N1} = 2.07 \times 10^{-2} \, {\rm days} \, L_{0,47}^{-1} M_{\rm ej,-4},$$

$$T_{\rm dec} = 0.29 \, {\rm days} \, L_{0,47}^{-7/10} M_{\rm ej,-4}^{4/5} n^{-1/10} \left(\frac{\sigma+2}{\sigma+1}\right)^{7/10},$$

$$T_{\rm sd} = 2.3 \, {\rm days} \, L_{0,47}^{-1},$$

$$T_{\rm N2} = 28.58 \, {\rm days} \, L_{0,47}^{1/3} T_{\rm sd,5}^{1/3} n^{-1/3},$$

$$\Gamma_{\rm dec} = 7.17 L_{0,47}^{3/10} M_{\rm ej,-4}^{-1/5} n^{-1/10} \left(\frac{\sigma+2}{\sigma+1}\right)^{-3/10} + 1,$$
(26)

where T_{N1} is the timescale of the blast wave evolving from the non-relativistic to relativistic phase due to energy injection, which is defined by $\gamma - 1 = 1$, and T_{N2} is the timescale of the blast wave evolving from the relativistic to non-relativistic phase due to deceleration by the ambient medium.

Although the dynamical evolution is almost insensitive to the magnetization parameter σ , the magnetic field in Region 3 is predominantly due to the compression of the upstream magnetic field so that the σ of the unshocked wind would determine the magnetic field strength of the reverse shock. In consequence, the σ value could affect the characteristic timescales and the break frequencies of the synchrotron radiation.

$$T_{\rm ct} = 3.2 \times 10^{-3} \, {\rm days} \, L_{0,49}^{-2/3} M_{\rm ej,-4}^{5/6} f_b^{1/3} \left(\frac{\sigma}{1+\sigma}\right)^{1/6},$$

$$T_{ac} = 4.1 \times 10^{-3} \, {\rm days} \, c_1^{1/23} L_{0,49}^{-31/46} n_1^{1/23} \qquad (27)$$

$$\times M_{\rm ej,-4}^{20/23} f_b^{9/23} \left(\frac{\sigma}{1+\sigma}\right)^{9/46},$$

$$T_{mc} = 6.6 \times 10^{-3} \, {\rm days} \, L_{0,49}^{-5/7}$$

$$\times M_{\rm ej,-4}^{6/7} \varepsilon_e^{1/7} \Gamma_{4,4}^{1/7} f_b^{2/7} \left(\frac{\sigma}{1+\sigma}\right)^{1/7},$$

where T_{ac} and T_{mc} are two critical times, when the cooling frequency v_c crosses the self-absorption frequency v_a and the characteristic frequency v_m , respectively.

The break frequencies and peak flux of Region 3 at T_{dec} are derived as

$$\begin{split} \mathbf{v}_{a,\text{dec}} &= 2.5 \times 10^9 \text{ Hz } c_1^{3/5} L_{0,47}^{33/50} M_{\text{ej},-4}^{-6/25} \Gamma_{4,4}^{-1} n^{19/50} f_a^{-1} f_b^{2/5} \\ &\times \left(\frac{p-1}{p-2}\right) \left(\frac{\sigma}{1+\sigma}\right)^{1/5} \left(\frac{\sigma+1}{\sigma+2}\right)^{67/200}, \\ \mathbf{v}_{m,\text{dec}} &= 3.14 \times 10^{13} \text{ Hz } \Gamma_{4,4}^2 n^{1/2} f_a^2 f_b \left(\frac{p-2}{p-1}\right)^2 \\ &\times \sqrt{\frac{\sigma}{(1+\sigma)^5}} \left(\frac{\sigma+1}{\sigma+2}\right)^{1/8}, \\ \mathbf{v}_{c,\text{dec}} &= 1.1 \times 10^{13} \text{ Hz } L_{0,47}^{1/5} M_{\text{ej},-4}^{-4/5} n^{-9/10} f_b^{-3} \\ &\times \left(\frac{1+\sigma}{\sigma}\right)^{3/2} \left(\frac{\sigma+1}{\sigma+2}\right)^{23/40}, \\ F_{\text{v,max,dec}} &= 2.2 \times 10^4 \text{ mJy } L_{0,47}^{9/10} M_{\text{ej},-4}^{2/5} \Gamma_{4,4}^{-1} n^{1/5} D_{27}^{-2} f_b \\ &\times \frac{\sqrt{\sigma}}{(1+\sigma)^{3/2}} \left(\frac{\sigma+2}{\sigma+1}\right)^{9/40}, \end{split}$$

where $c_1 = \frac{16 \times 2^{2/3}}{3\Gamma(1/3)} \frac{p+2}{3p+2}$ (Wu et al. 2003) and D_{27} is the luminosity distance to the source in units of 10^{27} cm.

Case II: $M_{\rm ej} = M_{\rm ej,c}$, or $T_{\rm dec} = T_{\rm sd}$. We adopt $L_0 = 10^{49}$ erg s⁻¹ and $M_{\rm ej} = 10^{-4}M_{\odot}$, which satisfies $T_{\rm dec} = T_{\rm sd}$. The characteristic timescales of the blast wave dynamics and the Lorentz factor at the spin-down time (Gao et al. 2013; Wang & Dai 2013b; Wang et al. 2015)

$$T_{N1} = 2.07 \times 10^{-4} \operatorname{days} L_{0,49}^{-1} M_{ej,-4},$$

$$T_{dec} = T_{sd} = 2.3 \times 10^{-2} \operatorname{days} L_{0,49}^{-1},$$

$$T_{N2} = 28.58 \operatorname{days} L_{0,49}^{1/3} T_{sd,3}^{1/3} n^{-1/3},$$

$$\Gamma_{dec} = 55.9 L_{0,49} T_{sd,3} M_{ej,-4}^{-1} + 1,$$

$$T_{ct} = 3.2 \times 10^{-3} \operatorname{days} L_{0,49}^{-2/3} M_{ej,-4}^{5/6} f_b^{1/3} \left(\frac{\sigma}{1+\sigma}\right)^{1/6},$$

$$T_{ac} = 4.1 \times 10^{-3} \operatorname{days} c_1^{1/23} L_{0,49}^{-31/46} n_1^{1/23} M_{ej,-4}^{20/23} f_b^{9/23} \left(\frac{\sigma}{1+\sigma}\right)^{1/7},$$

$$T_{mc} = 6.6 \times 10^{-3} \operatorname{days} L_{0,49}^{-5/7} M_{ej,-4}^{6/7} \Gamma_{4,4}^{1/7} f_a^{1/7} f_b^{2/7} \left(\frac{\sigma}{1+\sigma}\right)^{1/7},$$

The characteristic frequencies of the reverse shock and observed peak flux in Case II are

$$\begin{split} \mathbf{v}_{a,\mathrm{sd}} &= 1.9 \times 10^{11} \,\mathrm{Hz} \, c_1^{3/5} L_{0,49}^{11/5} M_{\mathrm{ej},4}^{-2} \Gamma_{4,4} n^{19/50} \\ &\times f_a^{-1} f_b^{2/5} \left(\frac{\sigma}{1+\sigma}\right)^{1/5}, \\ \mathbf{v}_{m,\mathrm{sd}} &= 2.8 \times 10^{12} \,\mathrm{Hz} \, L_{0,49}^{-7/2} T_{\mathrm{sd},3}^{-5} M_{\mathrm{ej},4}^4 \Gamma_{4,4}^2 n^{1/2} \\ &\times \left(\frac{p-2}{p-1}\right)^2 f_a^2 f_b \sqrt{\frac{\sigma}{(1+\sigma)^5}}, \\ \mathbf{v}_{c,\mathrm{sd}} &= 5.5 \times 10^{15} \,\mathrm{Hz} \, L_{0,49}^{13/2} T_{\mathrm{sd},3}^9 M_{\mathrm{ej},4}^8 n^{-9/10} \\ &\times f_b^{-3} \left(\frac{1+\sigma}{\sigma}\right)^{3/2}, \\ F_{\mathrm{v},\mathrm{max,sd}} &= 3.6 \times 10^5 \,\mathrm{mJy} \, L_{0,49}^{-1/2} T_{\mathrm{sd},3}^{-2} M_{\mathrm{ej},-4}^2 \Gamma_{4,4}^{-1} D_{27}^{-2} \\ &\times f_b \frac{\sqrt{\sigma}}{(1+\sigma)^{3/2}}. \end{split}$$

Case III: $M_{\rm ej,c} < M_{\rm ej}$, or $T_{\rm sd} < T_{\rm dec}$. We take $L_0 = 10^{49}$ erg s⁻¹ and $M_{\rm ej} = 10^{-3} M_{\odot}$. Similar to Case I and Case II, we have (Gao et al. 2013; Wang & Dai 2013b; Wang et al. 2015)

$$T_{\rm N1} = 2.07 \times 10^{-3} \text{ days } L_{0,49}^{-1} M_{\rm ej,-3},$$

$$T_{\rm sd} = 2.3 \times 10^{-2} \text{ days } L_{0,49}^{-1},$$

$$T_{\rm dec} = 5.76 \text{ days } L_{0,49}^{-7/3} T_{\rm sd,3}^{-7/3} M_{\rm ej,-3}^{8/3} n^{-1/3} \left(\frac{\sigma+2}{\sigma+1}\right)^{7/3}, \quad (31)$$

$$T_{\rm N2} = 28.58 \text{ days } L_{0,49}^{1/3} T_{\rm sd,3}^{1/3} n^{-1/3} \left(\frac{\sigma+2}{\sigma+1}\right)^{-1/3},$$

$$\Gamma_{\rm dec} = 5.59 L_{0,49} T_{\rm sd,3} M_{\rm ej,-4}^{-1} \left(\frac{\sigma+2}{\sigma+1}\right)^{-1} + 1,$$

And the break frequencies and peak flux of Region 3 at T_{dec} are derived as

$$\begin{aligned} \mathbf{v}_{a,\text{sd}} &= 1.7 \times 10^9 \text{ Hz } c_1^{3/5} L_{0,49}^{11/5} T_{\text{sd},3}^{-1} M_{\text{ej},-3}^{-2} \Gamma_{4,4} n^{3/5} \\ &\times f_a^{-1} f_b^{2/5} \left(\frac{p-1}{p-2} \right) \left(\frac{\sigma}{1+\sigma} \right)^{1/5}, \\ \mathbf{v}_{m,\text{sd}} &= 2.2 \times 10^{16} \text{ Hz } L_{0,49}^{-7/2} T_{\text{sd},3}^{-5} M_{\text{ej},-3}^4 \Gamma_{4,4}^2 n^{1/2} \\ &\times f_a^2 f_b \left(\frac{p-2}{p-1} \right)^2 \sqrt{\frac{\sigma}{(1+\sigma)^5}}, \end{aligned} \tag{32}$$

$$\begin{aligned} \mathbf{v}_{c,\text{sd}} &= 2.7 \times 10^{10} \text{ Hz } L_{0,49}^{-3/2} T_{\text{sd},3}^{-3} M_{\text{ej},-3}^2 f_b \left(\frac{\sigma}{1+\sigma} \right)^{1/2}, \\ f_{\nu,\text{max,sd}} &= 3.5 \times 10^7 \text{ mJy } L_{0,49}^{-1/2} T_{\text{sd},3}^{-2} M_{\text{ej},-3}^2 \Gamma_{4,4}^{-1} n^{1/5} D_{27}^{-2} \\ &\times f_b \frac{\sqrt{\sigma}}{(1+\sigma)^{3/2}}. \end{aligned}$$
In Figures 1 to 3, we can find that the dynamic evolutions

In Figures 1 to 3, we can find that the dynamic evolutions
of the shocks are only slightly dependent on the magnetar wind
9/ffagnetization, but the characteristic frequencies and light curves
of the reverse shock would be affected by the
$$\sigma$$
-value. The other
parameters such as M_{ej} , *n* and L_0 could also play an important
role in the brightness and evolution of the afterglow. In our cal-
culation, we take the external medium density $n = 1 \text{ cm}^{-3}$.

4. Discussions and Conclusions

Long-lasting energy injection from a post-merger millisecond magnetar wind has been proposed to drive multicomponent electromagnetic counterparts to gravitational wave bursts (Gao et al. 2013; Wang & Dai 2013b; Wang et al. 2015; Yu et al. 2013; Metzger & Piro 2014; Gao et al. 2015). Current models concentrate on two extreme cases. In the first case, a pure Poynting flux drives the forward shock into the ambient medium (Gao et al. 2013; Wu et al. 2014). This is the $\sigma \rightarrow \infty$ extreme case. In the other extreme case, i.e. $\sigma \rightarrow 0$, the Poynting flux within the magnetosphere of the magnetar is transformed into kinetic energy of leptons by magnetic reconnection (Wang & Dai 2013b; Wang et al. 2015). In this paper, we suggest that in most cases the magnetar wind is more likely to be a mixture of Poynting flux and ultra-relativistic e^{\pm} pairs.

The comoving magnetic field strength in the emission regions is a critical parameter for the synchrotron radiation. For Region 2 (the forward shocked medium), because the ambient medium is usually unmagnetized, the downstream magnetic field may be produced by the relativistic two-stream instability (Medvedev & Loeb 1999). This magnetic field strength is quantified by the equipartition parameter $\varepsilon_{B,f}$, i.e. the ratio of magnetic energy density to the total energy density behind the forward shock. The strength of this magnetic field is quite low for $\varepsilon_{B,f}$ in the range 10^{-4} - 10^{-2} , as inferred by fitting multiwavelength afterglows of GRBs (Panaitescu & Kumar 2002; Yost et al. 2003). In addition, this magnetic field may be smallscale and random.

The magnetic field in the reverse-shocked region could be quite different because its origin depends on the magnetization of the upstream cold wind. Wang & Dai (2013b) and Wang et al. (2015) assumed that the upstream fluid of the reverse shock is unmagnetized. To calculate synchrotron radiation from Region 3, a random magnetic field is introduced through the equipartition parameter $\varepsilon_{B,r}$, which can be written as

$$B'_{3,\mathrm{ra}} = \sqrt{8\pi\varepsilon_{B,r}e_3} = \sqrt{8\pi\varepsilon_{B,r}(4\Gamma_{34}+3)(\Gamma_{34}-1)n'_4m_ec^2}(33)$$

In this paper, we suggest that the magnetization of the unshocked wind could be so large that the magnetic field in the reverse-shocked region is amplified by compressing the upstream magnetic field. The strength of this magnetic field is dependent on the magnetization parameter σ . Because the field of shock-compressed upstream magnetic field is globally structured, the reverse shock emission may have a high polarization.

In all dynamical cases, when $t > T_{dec}$ the dynamic evolution of the blast wave obeys the self-similar solution of Blandford & McKee (1976). The evolution of the blast wave depends on the total energy *E* and the external medium density *n* and is almost independent of the magnetar wind magnetization when $t > T_{dec}$ (See Figures 1-3). Such a result has been found in the previous works (Emmering & Chevalier 1987; Bucciantini 2002; Mimica et al. 2009, 2010; Mao et al. 2010).

The reverse shock emission is influenced by the degree of magnetization. On the one hand, a weak magnetic field (in the low- σ regime case) would suppress the synchrotron radiation. The formation of a reverse shock always takes place in a weakly magnetized wind as long as the shocked wind could move supersonically with respect to the unshocked wind. On the other hand, a strong magnetic field (in the high- σ regime case) would reduce the energy fraction of the shock-accelerated electrons. As shown in Figure 4, the peak flux of reverse shock emission is a function of σ . We find that $\sigma \sim 0.3$ leads to the strongest reverse shock emission.

It is important to note the difference between the magnetized wind and the magnetized ejecta. For the later case, in which the composition is baryons, Mimica et al. (2010) showed that the RS emission peaks for $\sigma \sim 0.1$ (their Figures 3 and 6). It is also shown that for $\sigma \sim 1$ the RS emission should disappear, while Giannios et al. (2008) shows that even for $\sigma \sim 0.3$ the RS may vanish for some combinations of the wind luminosity and the external medium density. The disappearance of RS in this case is linked to the low relative Lorentz factor between Region 3 and Region 4, as can be seen in the lower panel of Figure 3 in Mimica et al. (2009). For the magnetized magnetar wind we focus on in this paper, for typical parameters of the ejecta and the magnetar, e.g. $\Gamma_w > 10^4$, the maximum Lorentz factor of the blast wave is $\Gamma \sim 10$, which means that $\Gamma_{34} \approx \Gamma_w/2\Gamma \gg 1$ is always satisfied. This is also true for the prerequisite $\Gamma_{34} \gg f_a f_b f_c$ as determined by Zhang & Kobayashi (2005) because $f_a < 1$, $f_b < 1$, and $f_c \sim 10$. A strong reverse shock would therefore exist even in the high magnetization regime.

Figures 1-3 shows that the light curves for different values of the magnetization parameter are quite similar. Consequently it is not easy to measure magnetization directly from light curves. To measure the magnetization, polarization should be measured. The successful polarization measurement of the optical afterglow emission of GRB090102 obtain a linear polarization degree about 10% (Steele et al. 2009). It indicates large scale magnetic fields in the emission region (Steele et al. 2009; Mimica et al. 2010; Harrison & Kobayashi 2013).

Acknowledgements. This work is supported by the National Basic Research Program ("973" Program) of China under Grant No. 2014CB845800 and the National Natural Science Foundation of China (grant Nos. 11573014 and 11473008).

References

- Abadie, J., Abbott, B. P., Abbott, R., et al. 2010, CQGra, 27, 173001 Atoyan, A. M. 1999, A&A, 346, L49 Barthelmy, S. D., Chincarini, G., Burrows, D. N., et al. 2005, Natur, 438, 994 Bartos, I., Brady, P., & Márka, S. 2013, CQGra, 30, 123001 Berger, E., Fong, W., & Chornock, R. 2013, ApJL, 774, L23 Blandford, R. D., & McKee, C. F. 1976, Physics of Fluids, 19, 1130 Bucciantini, N. 2002, A&A, 387, 1066 Coroniti, F. V. 1990, ApJ, 349, 538 Dai, Z. G. 2004, ApJ, 606, 1000 Dai, Z. G., & Lu, T. 1998a, A&A, 333, L87 Dai, Z. G., & Lu, T. 1998b, PhRvL, 81, 4301 Dai, Z. G., Wang, X. Y., Wu, X. F., & Zhang, B. 2006, Sci, 311, 1127 Duncan, R. C., & Thompson, C. 1992, ApJL, 392, L9 Eichler, D., Livio, M., Piran, T., & Schramm, D. N. 1989, Nature, 340, 126 Emmering, R. T., & Chevalier, R. A. 1987, ApJ, 321, 334 Fan, Y. Z., Wei, D. M., & Wang, C. F. 2004, A&A, 424, 477 Fox, D. B., Frail, D. A., Price, P. A., et al. 2005, Natur, 437, 845 Gao, H., Ding, X., Wu, X. F., Zhang, B., & Dai, Z. G. 2013, ApJ, 771, 86 Gao, H., Ding, X., Wu, X.-F., Dai, Z.-G., & Zhang, B. 2015, ApJ, 807, 163 Gehrels, N., Sarazin, C. L., O'Brien, P. T., et al. 2005, Natur, 437, 851 Giacomazzo, B., & Perna, R. 2013, ApJL, 771, L26 Giannios, D., Mimica, P., & Aloy, M. A. 2008, A&A, 478, 747 Harrison, R., & Kobayashi, S. 2013, ApJ, 772, 101 Hotokezaka, K., Kiuchi, K., Kyutoku, K., et al. 2013, PhRvD, 87, 024001 Huang, Y. F., Dai, Z. G., & Lu, T. 1999, MNRAS, 309, 513 Kennel, C. F., & Coroniti, F. V., 1984, ApJ, 283, 694 Kulkarni, S. R. 2005, arXiv:astro-ph/0510256 Li, L.-X., & Paczyński, B. 1998, ApJL, 507, L59 Lyutikov, M. 2011, MNRAS, 411, 422 Mao, Z., Yu, Y. W., Dai, Z. G., Pi, C. M., & Zheng, X. P. 2010, A&A, 518, A27 Medvedev, M. V., & Loeb, A. 1999, ApJ, 526, 697 Metzger, B. D., & Berger, E. 2012, ApJ, 746, 48
- Metzger, B. D., Giannios, D., Thompson, T. A., Bucciantini, N., & Quataert, E. 2011, MNRAS, 413, 2031
- Metzger, B. D., & Piro, A. L. 2014, MNRAS, 439, 3916
- Michel, F. C. 1994, ApJ, 431, 397

- Michel, F. C., & Li, H. 1999, Phys. Rep., 318, 227
- Mimica, P., Giannios, D., & Aloy, M. A. 2009, A&A, 494, 879
- Mimica, P., Giannios, D., & Aloy, M. A. 2010, MNRAS, 407, 2501
- Mizuno, Y., Zhang, B., Giacomazzo, B., et al. 2009, ApJ, 690, L47 Nakar, E., & Piran, T. 2011, Natur, 478, 82
- Paczyński, B. 1986, ApJL, 308, L43
- Panaitescu, A, & Kumar, P. 2002, ApJ, 571, 779
- Piran, T., Nakar, E., & Rosswog, S. 2013, MNRAS, 430, 2121
- Rezzolla, L., Baiotti, L., Giacomazzo, B., et al. 2010, CQGra, 27, 114105
- Rosswog, S. 2005, ApJ, 634, 1202
- Rosswog, S., Piran, T., & Nakar, E. 2013, MNRAS, 430, 2585
- Rowlinson, A., O'Brien, P. T., Metzger, B. D., et al. 2013, MNRAS, 430, 1061
- Rowlinson, A., O'Brien, P. T., Tanvir, N. R., et al. 2010, MNRAS, 409, 531
- Sari, R., Piran, T., & Narayan, R. 1998, ApJ, 497, L17
- Steele, Steele, I. A., Mundell, C. G., Smith, R. J., Kobayashi, S., & Guidorzi, C. 2009, Natur, 462, 767
- Tanvir, N. R., Levan, A. J., Fruchter, A. S., et al. 2013, Nature, 500, 547
- Wang, F. Y., & Dai, Z. G. 2013a, NatPh, 9, 465
- Wang, L. J., & Dai, Z. G. 2013b, ApJL, 774, L33
- Wang, L. J., Dai, Z. G. Yu, Y. W. 2015, ApJ, 800, 79 Wu, X. F., Dai, Z. G., Huang, Y. F., & Lu, T. 2003, MNRAS, 342, 1131
- Wu, X.-F., Gao, H., Ding, X., et al. 2014, ApJL, 781, L10
- Yost, S., Harrison, F. A., Sari, R., & Frail, D. A. 2003, ApJ, 597, 459
- Yu, Y. W., & Dai, Z. G. 2007, A&A, 470, 119
- Yu, Y. W., Zhang, B., & Gao, H. 2013, ApJL, 776, L40
- Zhang, B. 2013, ApJL, 763, L22
- Zhang, B., & Kobayashi, S. 2005, ApJ, 628, 315
- Zhang, B., & Mészáros, P., 2001, ApJ, 552, L35

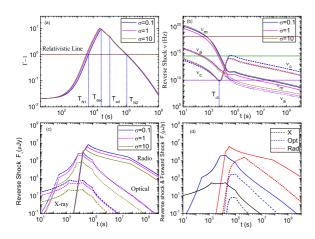


Fig. 1: Calculation results for Case I: $L_0 = 10^{47}$ erg s⁻¹, $M_{ej} =$ $10^{-4}M_{\odot}$, $\xi = 0.5$, p = 2.3. (a) The evolution of the Lorentz factor of the blast wave with different values of σ as labeled. (b) The break frequencies v_a (dotted), v_m (solid) and v_c (dashed) of the reverse shock emission. The three dashed to dotted lines mark the X-ray, optical (R) and radio (10 GHz) bands, respectively.(c) Light curves of the reverse shock in X-ray, optical (R) and radio (10 GHz) bands. (d) The solid lines represent the reverse shock light curves for $\sigma = 0.1$, and the dashed lines are light curves for the forward shock. In panels (a), (b) and (c), blue, magenta and dark yellow lines represent $\sigma = 0.1, 1$ and 10, respectively. In panel (d), we can obtain that in Case I the reverse shock emission is stronger than forward shock emission. It can be seen that the X-ray flux lasts for several tens seconds while the optical flux maintain a high level until the spin down time T_{sd} , and then the radio emission becomes dominant.

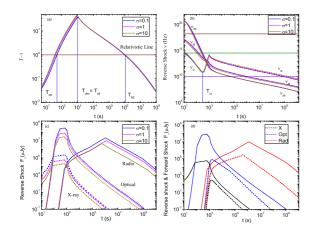


Fig. 2: Calculation results for Case II: $L_0 = 10^{49}$ erg s⁻¹, $M_{\rm ej} = 10^{-4}M_{\odot}$. Descriptions of panels are the same as in Figure 1. In panel (a), the blast wave decelerates immediately after linearly accelerating. In panes (c) and (d), due to more energy injection to the blast wave than Case I, both reverse shock and forward shock emission is stronger than that in Case I.

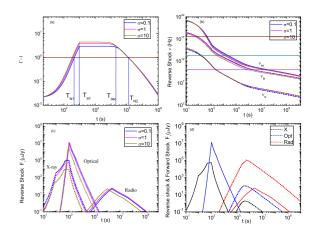


Fig. 3: Calculation results for Case III: $L_0 = 10^{49} \text{ erg s}^{-1}$, $M_{\text{ej}} = 10^{-3} M_{\odot}$. Descriptions of panels are the same as in Figure 1. In panel (a), the dynamic of blast wave shows a coasting phase between T_{sd} and T_{dec} . In panes (b), the break frequencies v_a , v_m and v_c without any intersections each other.

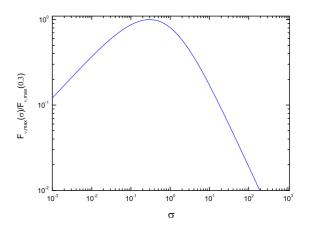


Fig. 4: Peak flux of the reverse shock emission as a function of σ . It can be seen that the $\sigma \sim 0.3$ leads to the strongest reverse shock emission. The emission of magnetized lepton-dominated wind as a function of magnetization is quite different from that of magnetized baryon-dominated ejecta. See the main text for more detail.