# Exploiting nodes symmetries to control synchronization and consensus patterns in multiagent systems

Davide Fiore, Student Member, IEEE, Giovanni Russo, Member, IEEE, and Mario di Bernardo, Fellow, IEEE

Abstract—We present new conditions to obtain synchronization and consensus patterns in complex network systems. The key idea is to exploit symmetries of the nodes' vector fields to induce a desired synchronization/consensus pattern, where nodes are clustered in different groups each converging towards a different synchronized evolution. We show that the new conditions we present offer a systematic methodology to design a distributed network controller able to drive a network of interest towards a desired synchronization/consensus pattern.

Index Terms—Network analysis and control, Distributed control, Control of networks

## I. INTRODUCTION

**N** ETWORK control is of utmost importance in many application areas, from computer science to power engineering, the emerging "Internet of Things" and computational biology [1], [2]. Over the past few years there has been considerable interest in the problem of steering the dynamics of network agents towards some coordinated collective behavior, see e.g. [3] and references therein. Synchronization and consensus are two examples of such collective behavior where all the agents *cooperate* in order for a common asymptotic behavior to emerge [4].

Often, in applications, interactions between neighboring network nodes are not all collaborative as there might be certain nodes that have antagonistic relationships with neighbors. This is the case, for example, of social networks, where network agents might have different opinions [5], or biochemical and gene regulatory networks, where interactions between nodes are either activations or inhibitions [6]. A convenient way to model the presence of collaborative and antagonistic relationships among nodes in a network is to use signed graphs [7]. Motivated by applications, an increasing number of papers in the literature is focusing on the study of the collective dynamics emerging in this type of networks. For example, in [8] partial synchronization of Rössler oscillators over a ring is studied via the Master Stability Function (MSF), while in [9] the same phenomenon is studied within the broader framework of symmetries intrinsic to the network structure (see also

D. Fiore started this work while being at University of Naples Federico II.

[10] for a discussion on the interplay between symmetries and synchronization). Symmetries in the network topology have also been exploited in [11], where the MSF is used to study local stability of synchronized clusters of nodes. A particularly interesting problem is the one considered in [12], where sufficient conditions are given for a signed network of integrators to achieve a form of "agreed upon dissensus". The model proposed in [12] has been used in a number of applications, like flocking [13] and extended to the case of LTI systems and time-varying topologies, see e.g. [14]–[17]. More recently, bipartite synchronization in a network of scalar nonlinear systems whose vector fields are odd functions has been studied in [18].

In this paper, we focus on studying the dynamics of networks of *n*-dimensional nonlinear nodes after performing a suitable transformation of the state variables. The specific transformation depends on the symmetries available at the nodes, rather than the symmetries of the network topology, and on the specific desired synchronization/consensus pattern. We show that studying the dynamics of the network in the new state variables simplifies the stability and convergence analysis yielding a set of sufficient conditions for the onset of synchronization/consensus patterns that can be straightforwardly verified. Finally, using these conditions, we present an intuitive systematic methodology to design distributed control algorithms, which exploit the symmetries at the nodes to achieve some desired synchronization pattern. The effectiveness of the theoretical results are illustrated via a set of representative examples.

#### II. MATHEMATICAL PRELIMINARIES

We denote by  $I_n$  the  $n \times n$  identity matrix and by  $O_n$  the  $n \times n$  matrix with all zero elements. The orthogonal symmetry group will be denoted by  $\mathbb{O}(n)$  (see e.g. [19]).

## A. Networks of interest

We consider undirected networks of N>1 smooth *n*-dimensional dynamical systems

$$\dot{x}_{i} = f(t, x_{i}) + k \sum_{j=1}^{N} a_{ij} \left( g_{ij}(x_{j}) - x_{i} \right), \qquad (1)$$

with initial conditions  $x_{i,0} := x_i(t_0), t_0 \ge 0$ , where  $x_i \in \mathbb{R}^n$ , i = 1, ..., N, is the state vector of node  $i, f : \mathbb{R}^+ \times \mathbb{R}^n \to \mathbb{R}^n$  describes the intrinsic dynamics all nodes share, k > 0

G. Russo and D. Fiore are with the Optimization and Control Group of IBM Research Ireland, IBM Technology Campus, Mulhuddart, Dublin 15, Ireland (email: dvd.fiore@gmail.com; grusso@ie.ibm.com).

M. di Bernardo is with the Department of Electrical Engineering and Information Technology, University of Naples Federico II, Via Claudio 21, 80125 Naples, Italy, and also with the Department of Engineering Mathematics, University of Bristol, University Walk, BS8 1TR Bristol, U.K. (email: mario.dibernardo@unina.it).

is the coupling strength,  $a_{ij} \in \{0, 1\}$  are the elements of the adjacency matrix, the functions  $g_{ij}(\cdot)$  are the coupling functions that will be designed in this paper to obtain a specific synchronization pattern (as defined in Section III-A). We assume that well-posedness conditions are satisfied so that a solution of (1) exists for all  $t \ge t_0$ .

Note that, if in (1) we set  $g_{ij}(x) = x$ ,  $\forall i, j = 1, ..., N$ , then (1) describes a network of diffusively coupled nodes, whose dynamics can be written in compact form as:

$$\dot{X} = F(t, X) - k \ (L \otimes I_n) X, \tag{2}$$

where  $X := \begin{bmatrix} x_1^T, \ldots, x_N^T \end{bmatrix}^T \in \mathbb{R}^{nN}$ ,  $F(t, X) := \begin{bmatrix} f(t, x_1)^T, \ldots, f(t, x_N)^T \end{bmatrix}^T$ , and *L* is the  $N \times N$  Laplacian matrix. In the rest of the paper we will refer to networks of the form (2) as *auxiliary networks* associated to (1). Specifically, we will provide conditions for the onset of synchronization patterns for network (1) which correspond to achieving synchronization of network (2), as defined below.

**Definition 1.** Let  $\dot{s} = f(t, s)$ . We say that (2) achieves synchronization if  $\lim_{t\to+\infty} |x_i(t) - s(t)| = 0$ ,  $\forall i = 1, ..., N$ .

In the case where nodes' dynamics are integrators, Definition 1 becomes a definition for consensus.

## B. Equivariant dynamics

The symmetries of a system of ODEs are described in terms of a group of linear transformations of the variables that preserves the structure of the equation and its solutions (see [19]–[21] for a detailed discussion and proofs of the material reported in this Section). In this paper, we will consider symmetries of ODEs specified in terms of compact Lie groups acting on  $\mathbb{R}^n$ . These groups can be identified as a subgroup of orthogonal matrices  $\mathbb{O}(n)$ , i.e. matrices  $\gamma$  such that  $\gamma^{-1} = \gamma^T$ .

Consider a dynamical system of the form

$$\dot{x} = f(t, x), \quad x \in \mathbb{R}^n.$$
(3)

where  $f : \mathbb{R}^+ \times \mathbb{R}^n \to \mathbb{R}^n$  is a smooth vector field. We will use the following standard definitions [19].

**Definition 2.** The group element  $\gamma \in \mathbb{O}(n)$  is a symmetry of (3) if for every solution x(t) of (3),  $\gamma x(t)$  is also a solution.

**Definition 3.** Let  $\Gamma$  be a compact Lie group acting on  $\mathbb{R}^n$ . Then, f is  $\Gamma$ -equivariant if  $f(t, \gamma x) = \gamma f(t, x)$  for all  $\gamma \in \Gamma$ ,  $x \in \mathbb{R}^n$ .

Essentially,  $\Gamma$ -equivariance means that the orthogonal matrix  $\gamma$  commutes with f and it implies that  $\gamma$  is a symmetry of (3). In fact, let  $y(t) = \gamma x(t)$ , we have that  $\dot{y} = \gamma \dot{x} = \gamma f(t, x) = f(t, \gamma x) = f(t, y)$ . We now introduce the following Lemma which will be used later in the paper.

**Lemma 1.** Assume that, for system (3), f(t,x) is  $\Gamma$ -equivariant. Let

$$D := \operatorname{diag}\{\sigma_1, \dots, \sigma_N\},\tag{4}$$

be a block diagonal matrix with blocks  $\sigma_i \in \Gamma$ , i = 1, ..., N. Then, for all X, DF(t, X) = F(t, DX). *Proof.* The proof can be immediately obtained from [20] and is omitted here for the sake of brevity.  $\Box$ 

Lemma 1 implies that whenever a function f(t, x) is  $\Gamma$ equivariant, then the stack F commutes with D. Recently, symmetries of dynamical systems have been investigated in several application fields, ranging from chaos and bifurcation theory to synchronization [19]. It has been suggested that the interplay between symmetries and dynamics plays a major role in opinion formation models and biological applications [10], [21], [22]. A possible justification for this might be that system behaviors induced by symmetries are *rigid* i.e. are robust with respect to certain perturbations of the vector field, [21], [23].

#### **III. BIPARTITE SYNCHRONIZATION**

# A. Problem Statement

Let  $\mathcal{G}_N := \{1, \ldots, N\}$  be the set of all network nodes and let  $\mathcal{G}$  and  $\mathcal{G}^*$  be two subsets (or *cluster*) such that:  $\mathcal{G} \cap \mathcal{G}^* = \{\emptyset\}, \mathcal{G} \cup \mathcal{G}^* = \mathcal{G}_N$ , with the cardinality of  $\mathcal{G}$ being equal to  $\ell$  and the cardinality of  $\mathcal{G}^*$  being  $N - \ell$ . Clearly, the two sets above generate a partition of the network nodes. Throughout this paper, no hypotheses will be made on the network partition, i.e. nodes can be partitioned arbitrarily, furthermore nodes belonging to the same cluster do not necessarily need to be directly interconnected.

**Definition 4.** Consider network (1) and let  $s(t) = \gamma s^*(t)$ , with  $\gamma \in \mathbb{O}(n)$ . We say that (1) achieves a  $\gamma$ -bipartite synchronization pattern if: (i)  $\lim_{t\to+\infty} |x_i(t) - s(t)| = 0$ ,  $\forall i \in \mathcal{G}$ ; and (ii)  $\lim_{t\to+\infty} |x_i(t) - s^*(t)| = 0$ ,  $\forall i \in \mathcal{G}^*$ .

Definition 4 implies that the collective behavior emerging from the network dynamics will encompass two clusters of nodes synchronized onto two different common solutions related via the symmetry  $\gamma$ . Note that this is a more general definition than that presented in [12] where the scalar asymptotic solutions considered therein agree in modulus but differ in sign. In our case the two solutions s and s<sup>\*</sup> still share the same norm but are related by the more generic symmetry transformation  $\gamma$ .

# B. Main Result

The following result provides a sufficient condition for network (1) to achieve a  $\gamma$ -bipartite synchronization pattern.

**Theorem 2.** Network (1) achieves a  $\gamma$ -bipartite synchronization pattern if:

- **H1** the intrinsic node dynamics f is  $\gamma$ -equivariant, with  $\gamma \in \mathbb{O}(n)$ ;
- **H2**  $g_{ij}$  is chosen as follows:

$$g_{ij}\left(x_{j}\right) := \begin{cases} x_{j}, & i, j \in \mathcal{G} \text{ or } i, j \in \mathcal{G}^{*} \\ \gamma x_{j}, & i \in \mathcal{G} \text{ and } j \in \mathcal{G}^{*} \\ \gamma^{T} x_{j}, & i \in \mathcal{G}^{*} \text{ and } j \in \mathcal{G} \end{cases}$$

H3 the associated auxiliary network (2) synchronizes.

*Proof.* Without loss of generality, let us consider the first  $\ell$  nodes belonging to the subset  $\mathcal{G}$ , that is  $\mathcal{G} = \{1, \dots, \ell\}$ , and

the remaining nodes to  $\mathcal{G}^*$ , that is  $\mathcal{G}^* = \{\ell + 1, \ldots, N\}$ . Hypothesis **H2** implies that the dynamics of network (1) can be written as follows.

$$\dot{x}_{i} = f(t, x_{i}) - k \left[ l_{ii}x_{i} + \sum_{\substack{j=1\\j\neq i}}^{\ell} l_{ij}x_{j} + \sum_{\substack{j=\ell+1\\j\neq i}}^{N} l_{ij}\gamma x_{j} \right],$$
  
$$if \ i \in \mathcal{G};$$
  
$$\dot{x}_{i} = f(t, x_{i}) - k \left[ l_{ii}x_{i} + \sum_{\substack{j=1\\j\neq i}}^{\ell} l_{ij}\gamma^{T}x_{j} + \sum_{\substack{j=\ell+1\\j\neq i}}^{N} l_{ij}x_{j} \right],$$
  
$$if \ i \in \mathcal{G}^{*},$$

where  $l_{ij}$  are the elements of the Laplacian matrix. Now, let *D* be the  $nN \times nN$  block-diagonal matrix having on its main block-diagonal

$$\sigma_i = \begin{cases} I_n & \text{if node } i \text{ belongs to } \mathcal{G} \\ \gamma & \text{if node } i \text{ belongs to } \mathcal{G}^* \end{cases}$$
(5)

Then the above dynamics can be rewritten in compact form as  $\dot{X} = F(t, X) - k D^T (L \otimes I_n) DX$  (recall that  $D^T = D^{-1}$ ). Now, let Z = DX, we have:

$$\dot{Z} = DF(t, X) - k DD^{T}(L \otimes I_{n})DX =$$
$$= F(t, DX) - k (L \otimes I_{n})DX,$$

where we used H1 and Lemma 1. Therefore, in the new state variables Z, the network dynamics can be recast as

$$\dot{Z} = F(t, Z) - k(L \otimes I_n)Z, \tag{6}$$

that has the same form as the auxiliary network (2). Now, from hypothesis **H3**, since the auxiliary network synchronizes, then so does network (6) which shares the same network dynamics. Therefore, there exists some  $\dot{s} = f(t, s)$  such that  $\lim_{t\to+\infty} |z_i(t) - s(t)| = 0, \forall i = 1, ..., N$ .

Now,  $X = D^T Z$  yields

$$\lim_{t \to +\infty} x_i(t) = \begin{cases} I_n z_i(t) = s(t), & \text{if } i \in \mathcal{G}; \\ \gamma^T z_i(t) = \gamma^T s(t), & \text{if } i \in \mathcal{G}^* \end{cases}$$

Finally, from Definition 4 we know that  $s(t) = \gamma s^*(t)$ , thus  $\gamma^T s(t) = \gamma^T \gamma s^*(t) = s^*(t)$ , since  $\gamma^T = \gamma^{-1}$  from H1.

**Remark 1.** In the proof of Theorem 2, we used a transformation matrix D which is a generalization of the one used in [12], where only the set of gauge transformations  $D = \text{diag}\{\pm 1, \ldots, \pm 1\}$  was considered for a network of (scalar) integrators. Indeed, when n = 1 the orthogonal group, and therefore every possible  $\gamma$ , is  $\mathbb{O}(1) = \{1, -1\}$ .

Note that Theorem 2 reduces the problem of proving convergence to a  $\gamma$ -bipartite synchronization pattern to that of ensuring synchronization of an auxiliary network which is diffusively coupled. In general, this latter problem is much simpler to solve than the former (see e.g. [24]–[26]). Also, notice that our result is somewhat complementary to the one given in [9] where the stability is analyzed of synchronization patterns arising from symmetries of the network structure. Here, instead, we use symmetries in the nodes' dynamics to induce synchronization patterns in the network.

#### IV. APPLICATION TO LINEAR SYSTEMS

Consider a set of N > 1 LTI agents described by

$$\dot{x}_i = Ax_i + Bu_i \tag{7}$$

where i = 1, ..., N,  $x_i \in \mathbb{R}^n$ ,  $A \in \mathbb{R}^{n \times n}$ ,  $B \in \mathbb{R}^{n \times m}$ , and assume they are networked through the interconnection protocol  $u_i \in \mathbb{R}^m$  given by

$$u_i = K \sum_{j=1}^{N} a_{ij}(g_{ij}(x_j) - x_i)$$
(8)

where  $K \in \mathbb{R}^{m \times n}$  is the control gain matrix,  $a_{ij} \in \{0, 1\}$  and  $g_{ij}$  is the coupling function defined as before. Substituting (8) into (7), we obtain

$$\dot{x}_i = Ax_i + BK \sum_{j=1}^N a_{ij}(g_{ij}(x_j) - x_i)$$
 (9)

for i = 1, ..., N. As noted in Section III, if we select the coupling functions as  $g_{ij}(x) = x$ , then we obtain a diffusively coupled network that can be written in compact form as [15]

$$\dot{X} = (I_N \otimes A)X - (L \otimes BK)X \tag{10}$$

where L is the Laplacian matrix. Again, we will refer to network (10) as the *auxiliary network* associated to (9).

**Corollary 3.** A  $\gamma$ -bipartite consensus pattern arises for network (9) if Theorem 2 holds for some  $\gamma \in \mathbb{O}(n)$  such that  $A\gamma = \gamma A$ .

*Proof.* The proof follows the same steps as in Theorem 2. In particular, using hypothesis **H2**, we can rewrite (9) as

$$\dot{X} = (I_N \otimes A)X - D^T (L \otimes BK)DX$$

where D is defined as in (4) and (5). Now, note that when f(x) = Ax, f being  $\gamma$ -equivariant (H1) means that the matrices A and  $\gamma$  commute. Moreover, note that  $D(I_N \otimes A) = (I_N \otimes A)D$ , since D and  $(I_N \otimes A)$  are block diagonal matrices whose respective diagonal blocks commute with each other. Therefore, taking Z = DX we obtain

$$\dot{Z} = (I_N \otimes A)Z - (L \otimes BK)Z,$$

that has the same form of the auxiliary network (10). From **H3**, this latter network achieves consensus and therefore, as in the proof of Theorem 2, we can conclude that network (9) achieves  $\gamma$ -bipartite consensus.

**Remark 2.** In [15] the authors studied bipartite consensus in diffusive networks, which, in the context of our results, corresponds to the case where  $\gamma = -I_n$ . Note that the matrix  $-I_n$  commutes with every square matrix A and therefore the result of [15] is a special case of Corollary 3.

As a specific application, we consider a connected undirected network of N > 1 *n*-dimensional integrators  $y_i^{(n)} = u_i$ , where  $y_i$  is a scalar and  $y_i^{(h)}$  denotes  $d^h y_i/dt^h$ . The model can be written in compact form as (9), where  $x_i := [y_i, \dot{y}_i, \dots, y_i^{(n-1)}]^T$ ,

$$A = \begin{bmatrix} 0 & 1 & 0 & \dots & 0 & 0 \\ 0 & 0 & 1 & \dots & 0 & 0 \\ \vdots & \vdots & \vdots & \ddots & \vdots & \vdots \\ 0 & 0 & 0 & \dots & 1 & 0 \\ 0 & 0 & 0 & \dots & 0 & 1 \\ 0 & 0 & 0 & \dots & 0 & 0 \end{bmatrix}; \quad B = \begin{bmatrix} 0 \\ 0 \\ \vdots \\ 0 \\ 0 \\ 1 \end{bmatrix}$$
(11)

and  $K \in \mathbb{R}^{1 \times n}$  is the control gain matrix. Given the special structure of A, Corollary 3 implies that the only possible  $\gamma$ -bipartite consensus pattern for (11) is with  $\gamma = -I_n$ .

## V. MULTIPARTITE SYNCHRONIZATION

We present a generalization of the results of Section III to the case of ODEs having more than one symmetry. Let  $\mathcal{G}_N := \{1, \ldots, N\}$  be the set of nodes and let  $\mathcal{G}_1, \ldots, \mathcal{G}_r$  be  $r \geq 2$  non-empty subsets forming a partition for  $\mathcal{G}_N$ , that is  $\mathcal{G}_i \cap \mathcal{G}_j = \{\emptyset\}$ , for all i, j, with  $i \neq j$ , and  $\bigcup_{i=1}^r \mathcal{G}_i = \mathcal{G}_N$ .

**Definition 5.** Consider network (1) and let  $\{\gamma_1, \ldots, \gamma_r\} \in \mathbb{O}(n)$ . We say that (1) achieves a  $\Gamma$ -multipartite synchronization pattern *if* 

$$\begin{split} \lim_{t \to +\infty} |x_i(t) - s_1(t)| &= 0, \qquad \forall i \in \mathcal{G}_1; \\ \vdots \\ \lim_{t \to +\infty} |x_i(t) - s_r(t)| &= 0, \qquad \forall i \in \mathcal{G}_r, \end{split}$$

where

$$s_1(t) = \gamma_1 s_1(t) = I_n s_1(t)$$
$$\vdots$$
$$s_1(t) = \gamma_r s_r(t).$$

**Theorem 4.** Network (1) achieves a  $\Gamma$ -multipartite synchronization pattern if:

- **H1** the intrinsic node dynamics f is  $\Gamma$ -equivariant, and there exist r symmetries  $\{\gamma_1, \ldots, \gamma_r\} \in \Gamma$ ;
- **H2**  $g_{ij}$  is defined as: (i)  $g_{ij}(x_j) = \gamma_h^T \gamma_k x_j$  if  $i \in \mathcal{G}_h$  and  $j \in \mathcal{G}_k$ ; (ii)  $g_{ij}(x_j) = x_j$  if i and j belong to the same cluster;
- H3 the associated auxiliary network (2) synchronizes.

*Proof.* Without loss of generality, relabel the network nodes such that the first  $\ell_1$  nodes belong to  $\mathcal{G}_1$ , i.e.  $\mathcal{G}_1 = \{1, \ldots, \ell_1\}$ , then the other  $\ell_2 - \ell_1$  nodes belong to  $\mathcal{G}_2$ , i.e.  $\mathcal{G}_2 = \{\ell_1 + 1, \ldots, \ell_2\}$ , and so on until  $\mathcal{G}_r = \{\ell_{r-1} + 1, \ldots, \ell_r\}$ , with  $\ell_r = N$ . From hypothesis **H2** the network dynamics (1) can then be written as

$$\dot{x}_{i} = f(t, x_{i}) - k \left[ l_{ii}x_{i} + \sum_{\substack{j=1\\j\neq i}}^{\ell_{1}} l_{ij} \gamma_{h}^{T} \gamma_{1} x_{j} + \sum_{\substack{j=\ell_{1}+1\\j\neq i}}^{\ell_{2}} l_{ij} \gamma_{h}^{T} \gamma_{2} x_{j} + \dots + \sum_{\substack{j=\ell_{r-1}+1\\j\neq i}}^{\ell_{r}} l_{ij} \gamma_{h}^{T} \gamma_{r} x_{j} \right],$$

for any  $i \in \mathcal{G}_h$  and  $h \in \{1, \ldots, r\}$ , where  $l_{ij}$  are the elements of the Laplacian matrix. Now, let D be the  $nN \times nN$  blockdiagonal matrix defined in (4) having on its main diagonal the blocks  $\sigma_i = \gamma_h$  if node *i* belongs to  $\mathcal{G}_h$ , with  $h \in \{1, \ldots, r\}$ . Then, the above dynamics can be rewritten as (recall that  $D^T = D^{-1}$ ):

$$\dot{X} = F(t, X) - k D^T (L \otimes I_n) DX.$$
(12)

Now, let Z = DX, we have:

$$\dot{Z} = DF(t, X) - k DD^{T} (L \otimes I_{n}) DX =$$
$$= F(t, Z) - k (L \otimes I_{n}) Z,$$

where we used **H1** and Lemma 1. Now, note that in the new state variables the network dynamics can recast as

$$\dot{Z} = F(t, Z) - k \left( L \otimes I_n \right) Z, \tag{13}$$

that has the same form as the auxiliary network (2).

Since by hypothesis **H3**, the auxiliary network synchronizes, then also does network (13). Therefore, there exists some  $\dot{s}_1 = f(t, s_1)$  such that,  $\forall i = 1, ..., N$ :  $\lim_{t \to +\infty} |z_i(t) - s_1(t)| = 0$ ,  $\forall i$ . Since  $X = D^T Z$ , we finally have that

$$\lim_{t \to +\infty} x_i(t) = \begin{cases} \gamma_1^T s_1(t) = I_n s_1(t) = s_1(t), & \text{if } i \in \mathcal{G}_1; \\ \gamma_2^T s_1(t) = s_2(t), & \text{if } i \in \mathcal{G}_2; \\ \vdots \\ \gamma_r^T s_1(t) = s_r(t), & \text{if } i \in \mathcal{G}_r. \end{cases}$$

## VI. A DESIGN METHODOLOGY

We show how the results of this paper can be used to design distributed control strategies ensuring that a generic network of interest attains a desired synchronization/consensus pattern. The methodology considers a *local nonlinear controller*,  $v_i(x_i)$ , at the node level inducing a symmetry in its closedloop vector field and a *communication protocol* that exploits this symmetry to attain the desired synchronization pattern. The resulting closed loop network dynamics takes the form

$$\dot{x}_i = f(t, x_i) + v_i(x_i) + k \sum_{j=1}^N a_{ij} (g_{ij}(x_j) - x_i).$$

The control task in this case is to ensure that a desired  $\Gamma$ multipartite pattern is achieved by the network. Typical target patterns can include

- anti-synchronization, where nodes belonging to different clusters synchronize onto two different trajectories, say  $s_1(t)$  and  $s_2(t)$ , with  $s_2(t) = -s_1(t)$ . In this case, the synchronous evolution of the two clusters are related via the symmetry  $\gamma = -I_n$ , i.e.  $s_1(t) = \gamma s_2(t)$ ;
- *partial anti-synchronization*, where nodes belonging to different clusters have a subset of state variables which are synchronized and a subset of state variables which are anti-synchronized. In this case, the synchronous evolution of the different clusters are related via the symmetry  $\gamma = \text{diag}\{\pm 1, \dots, \pm 1\}$ ;
- phase-shift synchronization, also called discrete rotating wave, where nodes belonging to different clusters synchronize on the same T-periodic solution s(t) but with a different phase-shift  $\theta \in [0, 1)$ . In this case,  $\gamma x_i(t) = x_j(t + \theta T)$ .

Our procedure to ensure that a desired  $\Gamma$ -multipartite pattern is achieved consists of the following steps:

- 1) Choose the symmetry group  $\Gamma = \{\gamma_1, \dots, \gamma_r\}$  associated to the desired synchronization pattern that the network should achieve;
- 2) Determine the desired partition  $\mathcal{G}_1, \ldots, \mathcal{G}_r$  identifying nodes in each clusters that should exhibit a different synchronous solution;
- 3) For all the nodes belonging to the cluster G<sub>i</sub>, check if f(t, x) is γ<sub>i</sub>-equivariant, with γ<sub>i</sub> ∈ Γ. If this condition is verified, then set v<sub>i</sub>(x) = 0. Otherwise, design the local nonlinear control input such that the closed-loop vector field f̂<sub>i</sub>(t, x) := f(t, x) + v<sub>i</sub>(x) is γ<sub>i</sub>-equivariant. For example, if the desired pattern is anti-synchronization, then the local controller v<sub>i</sub>(x) has to be designed such that the vector field f̂<sub>i</sub>(t, x) is an odd function (see Section VII-A). Analogously, in the case where phase-shift is the desired pattern, then v<sub>i</sub>(x) has to be designed such that f̂<sub>i</sub>(t, x) commutes with a matrix belonging to the group SO<sub>2</sub> (see Section VII-B);
- 4) Design the communication protocols in accordance to H2 of Theorem 4 and set the coupling gain k so that the corresponding auxiliary network (2) synchronizes, in accordance to H3.

## VII. EXAMPLES

# A. Anti-synchronization of FitzHugh-Nagumo oscillators

We address the problem of generating an antisynchronization pattern for a network of FitzHugh-Nagumo (FN) oscillators [27]. The network is described by

$$\dot{v}_{i} = c \left( v_{i} + w_{i} - \frac{1}{3} v_{i}^{3} \right) + k \sum_{j=1}^{N} a_{ij} \left( v_{j} - v_{i} \right), \dot{w}_{i} = -\frac{1}{c} \left( v_{i} + b w_{i} \right) + k \sum_{j=1}^{N} a_{ij} \left( w_{j} - w_{i} \right),$$
(14)

where  $v_i$  and  $w_i$  are the membrane potential and the recovery variable for the *i*-th FN oscillator (i = 1, ..., N). In terms of the formalism introduced in Definition 4, antisynchronization will correspond to the case where  $s(t) = -s^*(t)$  so that  $\gamma = -I_2$ . Now, let  $x = [v, w]^T$ . Then,  $f(t, x) = \left[c\left(v + w - \frac{1}{3}v^3\right), -\frac{1}{c}(v + bw)\right]^T$  fulfills hypothesis **H1** of Theorem 2. Consider now the network structure shown in Figure 1 (left panel) and its partition (right panel), obtained by dividing nodes into the two clusters  $\mathcal{G} = \{1, 3\}$ and  $\mathcal{G}^* = \{2, 4, 5\}$ . The nodes' dynamics can then be written according to (1) as

$$\begin{split} \dot{x}_1 &= f\left(x_1\right) + k\left(g_{12}\left(x_2\right) + g_{13}\left(x_3\right) - 2x_1\right) \\ \dot{x}_2 &= f\left(x_2\right) + k\left(g_{21}\left(x_1\right) - x_2\right) \\ \dot{x}_3 &= f\left(x_3\right) + k\left(g_{31}\left(x_1\right) + g_{34}\left(x_4\right) + g_{35}\left(x_5\right) - 3x_3\right) \\ \dot{x}_4 &= f\left(x_4\right) + k\left(g_{43}\left(x_3\right) - x_4\right) \\ \dot{x}_5 &= f\left(x_5\right) + k\left(g_{53}\left(x_3\right) - x_5\right) \end{split}$$

It is well know from the literature that the auxiliary network (2) associated to the above dynamics synchronizes if k is sufficiently large [28]. Therefore, by choosing the coupling gain k sufficiently high, hypothesis **H3** of Theorem 2 will also be fulfilled. Finally, **H2** of Theorem 2 is fulfilled by choosing the coupling functions  $g_{ij}$  as: (i)  $g_{ij}(x_j) = x_j$ , if  $i, j \in \mathcal{G}$ , or if  $i, j \in \mathcal{G}^*$ ; (ii)  $g_{ij}(x_j) = -x_j$ , if  $i \in \mathcal{G}$  and  $j \in \mathcal{G}^*$  or

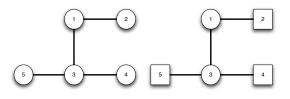


Fig. 1. Left panel: a network of diffusively coupled identical oscillators. Right panel: an arbitrary network partition. Nodes 1 and 3 belong to cluster  $\mathcal{G}$ , nodes 2, 4 and 5 belong to cluster  $\mathcal{G}^*$ .

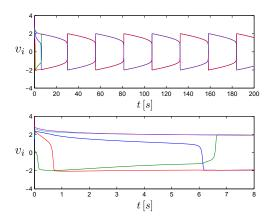


Fig. 2. Top panel: time behavior of (14), with k = 1. Note that two clusters of anti-synchronized nodes arise. Bottom panel: transient behavior of network nodes. Initial conditions are randomly taken from the standard distribution.

if  $i \in \mathcal{G}^*$  and  $j \in \mathcal{G}$ . With this choice of the functions  $g_{ij}$ 's, in accordance to Theorem 2, anti-synchronization is attained with nodes 1 and 3 converging onto the same trajectory s(t), while nodes 2, 4 and 5 onto  $s^* = -s(t)$  (see Figure 2).

#### B. Generating wave patterns

In order to illustrate the application of Theorem 4, we consider the problem of generating a *discrete rotating wave* pattern for a network of harmonic oscillators. Specifically, we consider a network of N = 10 identical harmonic oscillators with topology as in Figure 3 (left panel). The harmonic oscillator dynamics is described by

$$\dot{x} = Ax = \begin{bmatrix} 0 & -\omega \\ \omega & 0 \end{bmatrix} x.$$
(15)

The symmetries of (15) are those described by rotations by an angle  $\phi \in [0, 2\pi)$ . That is,  $\gamma$  belongs to the special orthonormal group  $\mathbb{SO}(2)$  or, in matrix form,  $\gamma = \begin{bmatrix} \cos \phi & -\sin \phi \\ \sin \phi & \cos \phi \end{bmatrix}$ . It is important to note that a set of weakly coupled nonlinear oscillators can be transformed via the so-called *phase reduction* [29] into a new set of ODEs that is equivariant with respect to the circle group  $\mathbb{S}^1$ , which is isomorphic to  $\mathbb{SO}(2)$ . To satisfy hypothesis **H1** of Theorem 4, consider, for example, three symmetries  $\gamma_1$ ,  $\gamma_2$  and  $\gamma_3$  associated to rotations by  $\phi_1 = 0^\circ$ ,  $\phi_2 = 120^\circ$  and  $\phi_3 = 240^\circ$ , respectively, and consider the network nodes partitioned into  $\mathcal{G}_1 = \{2, 5, 7, 10\}$ ,  $\mathcal{G}_2 = \{1, 4, 6, 9\}$  and  $\mathcal{G}_3 = \{3, 8\}$  associated to the respective symmetries, as reported in Figure 3 (right panel).

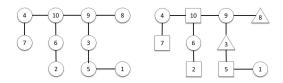


Fig. 3. Left panel: a network of diffusively coupled harmonic oscillators (15). Right panel: a network partition:  $\mathcal{G}_1$  (squares),  $\mathcal{G}_2$  (circles),  $\mathcal{G}_3$  (triangles).

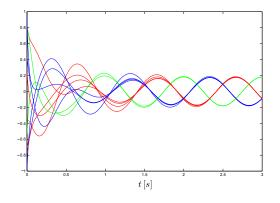


Fig. 4. Time behavior of  $x_1$  of the nodes in  $\mathcal{G}_1$  (blue),  $\mathcal{G}_2$  (red) and  $\mathcal{G}_3$  (green), with  $\omega = 1$  and k = 10. Initial conditions are randomly taken from the uniform distribution on the unit circle.

Applying the coupling functions in accordance to **H2** of Theorem 4, the network dynamics is described by (12) where  $F(X) = (I_N \otimes A)X$  and the matrix D is the diagonal matrix  $D = \text{diag} \{\gamma_2, \gamma_1, \gamma_3, \gamma_2, \gamma_1, \gamma_2, \gamma_1, \gamma_3, \gamma_2, \gamma_1\}$ . Furthermore, following Theorem 5.1 in [30], it can be shown that the auxiliary network (13) synchronizes for any k > 0, and therefore all hypotheses of Theorem 4 are verified. As expected (see Figure 4) the nodes belonging to the same cluster synchronize with each others, with a phase delay of  $120^{\circ}$  between the clusters.

#### VIII. CONCLUSIONS

We showed that symmetries of the nodes' dynamics can be exploited to guarantee the onset of synchronization/consensus patterns in networks. After presenting a set of sufficient conditions ensuring emergence of both bipartite and multipartite synchronization/consensus patterns, we demonstrated the effectiveness of our methodology through a set of representative examples. Our results generalize those presented in [12] to higher dimensional and nonlinear settings. Future work will be aimed at relaxing the assumptions of identical node dynamics and linear coupling. Also, the investigation of the link between our results and the theory of equivariant dynamics in [2], [21], [23] deserves further attention.

#### REFERENCES

- Y. Y. Liu, A. L. Barabasi, and J.-J. E. Slotine, "Controllability of complex networks," *Nature*, vol. 473, pp. 167–173, 2011.
- [2] A. J. Whalen, S. N. Brennan, T. D. Sauer, and S. J. Schiff, "Observability and controllability of nonlinear networks: The role of symmetry," *Physical Review X*, vol. 5, no. 1, p. 011005, 2015.
- [3] G. Chen, "Problems and challenges in control theory under complex dynamical network environments," *Acta Automatica Sinica*, vol. 39, pp. 321–321, 2013.

- [4] F. Dorfler and F. Bullo, "Synchronization in complex networks of phase oscillators: a survey," *Automatica*, vol. 50, pp. 1539–1564, 2014.
- [5] S. Galam, "Fragmentation versus stability in bimodal coalitions," *Physica A*, vol. 230, pp. 174–188, 1996.
- [6] Z. Szallasi, J. Stelling, and V. Periwal, System Modeling in Cellular Biology: From Concepts to Nuts and Bolts. The MIT Press, 2006.
- [7] F. Heider, "Attitudes and cognitive organization," *Journal of Physchol*ogy, vol. 21, pp. 107–112, 1946.
- [8] Y. Zhang, G. Hu, H. A. Cerdeira, S. Chen, T. Braun, and Y. Yao, "Partial synchronization and spontaneous spatial ordering in coupled chaotic systems," *Physical Review E*, vol. 63, no. 2, p. 026211, 2001.
- [9] A. Pogromsky, G. Santoboni, and H. Nijmeijer, "Partial synchronization: from symmetry towards stability," *Physica D: Nonlinear Phenomena*, vol. 172, no. 1–4, pp. 65 – 87, 2002.
- [10] G. Russo and J.-J. E. Slotine, "Symmetries, stability and control in nonlinear systems and networks," *Physical Review E*, vol. 84, p. 041929, 2011.
- [11] L. M. Pecora, F. Sorrentino, A. M. Hagerstrom, T. E. Murphy, and R. Roy, "Cluster synchronization and isolated desynchronization in complex networks with symmetries," *Nature communications*, vol. 5, 2014.
- [12] C. Altafini, "Consensus problems on networks with antagonistic interactions," *IEEE Transactions on Automatic Control*, vol. 58, no. 4, pp. 935–946, 2013.
- [13] M.-C. Fan and H.-T. Zhang, "Bipartite flock control of multi-agent systems," in *Chinese Control Conference (CCC)*, 2013. IEEE, 2013, pp. 6993–6998.
- [14] H. Zhang and J. Chen, "Bipartite consensus of general linear multiagent systems," in American Control Conference (ACC), 2014, 2014, pp. 808–812.
- [15] ——, "Bipartite consensus of multi-agent systems over signed graphs: State feedback and output feedback control approaches," *International Journal of Robust and Nonlinear Control*, 2016.
- [16] M. E. Valcher and P. Misra, "On the consensus and bipartite consensus in high-order multi-agent dynamical systems with antagonistic interactions," *Systems & Control Letters*, vol. 66, pp. 94–103, 2014.
- [17] A. Proskurnikov, A. Matveev, and M. Cao, "Consensus and polarization in Altafini's model with bidirectional time-varying topoloties," in *IEEE Conference on Decision and Control*, 2014, pp. 2112–2117.
- [18] S. Zhai and Q. Li, "Pinning bipartite synchronization for coupled nonlinear systems with antagonistic interactions and switching topologies," *Systems & Control Letters*, vol. 94, pp. 127–132, 2016.
- [19] M. Golubitsky and I. Stewart, *The symmetry perspective: from equilibrium to chaos in phase space and physical space*. Birkhäuser Verlag, 2002, vol. 200.
- [20] B. Dionne, M. Golubitsky, and I. Stewart, "Coupled cells with internal symmetry: I. Wreath products," *Nonlinearity*, vol. 9, no. 2, pp. 559–574, 1996.
- [21] M. Golubitsky and I. Stewart, "Recent advances in symmetric and network dynamics," *Chaos: An Interdisciplinary Journal of Nonlinear Science*, vol. 25, no. 9, p. 097612, 2015.
- [22] E. D. Sontag, "Dynamic compensation, parameter identifiability, and equivariances," *PLOS Computational Biology*, vol. 13, no. 4, pp. 1–17, 04 2017.
- [23] K. Josić and A. Török, "Network architecture and spatio-temporally symmetric dynamics," *Physica D: Nonlinear Phenomena*, vol. 224, no. 1, pp. 52–68, 2006.
- [24] G. Russo and M. di Bernardo, "How to synchronize biological clocks," *Journal of Computationa Biology*, vol. 16, pp. 379–393, 2009.
- [25] P. de Lellis, M. di Bernardo, and G. Russo, "On QUAD, Lipschitz and contracting vector fields for consensus and synchronization of networks," *IEEE Transactions on Circuits and Systems I*, vol. 58, pp. 576–583, 2011.
- [26] L. M. Pecora and T. L. Carroll, "Master Stability Function for synchronize coupled systems," *Physical Review E*, vol. 80, pp. 2019–2112, 1998.
- [27] R. Fitzhugh, "Mathematical models of threshold phenomena in the nerve membrane," *Bulletin of Mathematical Biophysics*, 1955.
- [28] S. H. Strogatz, "Exploring complex networks," *Nature*, vol. 410, pp. 268–276, 2001.
- [29] Y. Kuramoto, Chemical oscillations, waves, and turbulence. Springer, 1984.
- [30] M. di Bernardo, D. Liuzza, and G. Russo, "Contraction analysis for a class of non differentiable systems with applications to stability and network synchronization," *SIAM Journal on Control and Optimization*, vol. 52, pp. 3203–3227, 2014.