Ultrastrong coupling phenomena beyond the Dicke model

Tuomas Jaako,¹ Ze-Liang Xiang,¹ Juan José Garcia-Ripoll,² and Peter Rabl¹

¹Vienna Center for Quantum Science and Technology,

Atominstitut, TU Wien, Stadionallee 2, 1020 Vienna, Austria

²Instituto de Física Fundamental, IFF-CSIC, Calle Serrano 113b, Madrid E-28006, Spain

(Dated: September 8, 2016)

We study effective light-matter interactions in a circuit QED system consisting of a single *LC* resonator, which is coupled symmetrically to multiple superconducting qubits. Starting from a minimal circuit model, we demonstrate that in addition to the usual collective qubit-photon coupling the resulting Hamiltonian contains direct qubit-qubit interactions, which have a drastic effect on the ground and excited state properties of such circuits in the ultrastrong coupling regime. In contrast to a superradiant phase transition expected from the standard Dicke model, we find an opposite mechanism, which at very strong interactions completely decouples the photon mode and projects the qubits into a highly entangled ground state. These findings resolve previous controversies over the existence of superradiant phases in circuit QED, but they more generally show that the physics of two- or multi-atom cavity QED settings can differ significantly from what is commonly assumed.

PACS numbers: 42.50.Pq, 05.30.Rt, 85.25.-j

I. INTRODUCTION

The Dicke model (DM) is frequently used in atomic and solid-state systems as a minimal model to describe phenomena related to the collective coupling of many emitters to a single radiation mode [1, 2]. When extended to the ultrastrong coupling regime, where the collective coupling becomes comparable to the atomic and optical frequencies, the ground state of the DM undergoes a phase transition into a superradiant state [3-5]. This state is characterized by a non-vanishing field expectation value and a uniform atomic polarization and is commonly considered the hallmark of ultrastrong coupling physics. While this superradiant phase transition (SRT) is well understood and has been observed with engineered Hamiltonians in driven atomic systems [6-8], the validity of the Dicke model for describing also the ground states of equilibrium cavity QED systems is still subject of ongoing debates [9–14]. This question has regained considerable interest with the development of circuit QED systems [15-18], where superconducting twolevel systems are strongly coupled to microwave photons. In particular, it has been argued [19] that the equivalent of the so-called A^2 term—which supposedly prevents the SRT in atomic systems [9]—does not play a crucial role in these artificial circuit QED devices. However, these predictions have also been questioned on very general grounds [20], or based on concrete models [21]. While recently the ultrastrong coupling regime for single qubits has been experimentally achieved [22-26], the nature of the ground states of collective circuit QED systems still remains open.

In this work we investigate a multiqubit generalization of a circuit QED system, where N charge qubits are coupled symmetrically to a single microwave mode. In the limit of weak coupling the system reduces to the standard DM and thus such circuits have been proposed for studying the superradiant phase transition [19, 27, 28], which is expected to occur when either the coupling strength or the number of qubits is increased. The important finding of this work is that the full Hamiltonian for this circuit necessarily contains additional direct qubit-qubit interactions, which have been ignored in many previous studies, but become non-negligible as one approaches the ultrastrong coupling regime. The analysis of the ground state properties of this extended Dicke model (EDM) reveals surprising new effects, which completely contradict our existing intuition about light-matter interaction. Instead of undergoing a transition into a superradiant phase with increasing coupling strength, the system first gradually evolves into a hybridized gubit-photon state, but without broken symmetry. At even higher interaction strengths, an opposite effect can take place, where the photonic component of the ground state completely decouples, while the qubits collapse into a highly entangled Dicke state with vanishing dipole moment. We explain these findings with an effective low-energy theory, which reveals the existence of separate manifolds with an exponentially large number of nearly degenerate states. Together with the high degree of entanglement, this feature makes the EDM considerably more involved than the well-studied DM and imposes many new challenges for theoretical and experimental research on ultrastrong coupling physics.

The analysis presented in this work is primarily focused on a minimal model for a charge-coupled circuit, which is motivated by previous studies on this subject and allows a simple physical interpretation of the predicted effects. It also establishes a direct connection to the single-mode Hopfield model that is used to describe ultrastrong coupling effects in other electrically coupled cavity QED settings [29–31], or related models for coupled quantum dots [32], and shows the broader scope of our findings. However, the EDM can also be derived for inductively coupled circuits (although not for all [33]) based on the flux qubit design. For this type of a qubit,

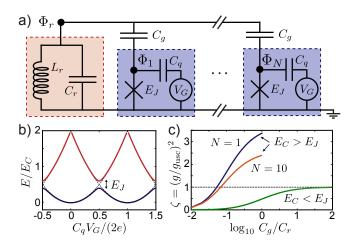


FIG. 1. a) Circuit model for N charge qubits coupled to a single lumped-element resonator. b) Sketch of the energy levels of a single charge qubit as a function of the applied gate voltage and for $E_C \gg E_J$. c) Plot of the coupling parameter $\zeta = (g/g_{\rm usc})^2$ as a function of C_g/C_r and a specific set of circuit parameters $C_r = 10$ fF, $C_q = 0.5$ fF, and $L_r = 1$ nH. For the two upper lines $E_J/h = 2$ GHz and the condition $E_J/E_C < 1$ is fulfilled over the whole range of plotted values. The lowest line represents the transmon limit $(E_J/E_C > 1)$ given in Eq. (7) for N = 1.

the ultrastrong coupling regime is already experimentally accessible today [25, 26] and using the tuneability of the coupling [25, 26, 34] in these setups, it should be possible to dynamically test the predicted new effects for N = 2 or more qubits, over a wide range of coupling strengths, including the scaling of the qubit-qubit interaction strength, light-matter decoupling and ground state properties.

The remainder of the paper is structured as follows. In Sec. II we derive the exact Hamiltonian for a minimal collective circuit QED systems and discuss in Sec. III the meaning of superradiant states, first for the example of a single qubit. In Sec. IV we then analyze the ground state properties of the collective model and explain the origin of the light-matter-decoupling effect. In Sec. V we briefly describe alternative circuit implementations based on the flux qubit design and demonstrate the robustness of the observed effects with respect to experimental imperfections. Finally, Sec. VI summarizes the main conclusions of this work.

II. COLLECTIVE CIRCUIT QED

We consider a superconducting circuit as depicted in Fig. 1 a), where N charge qubits [18, 35] are coupled symmetrically to a single mode lumped element resonator with capacitance C_r and inductance L_r . Each qubit is represented by a Cooper pair box with capacitance C_q and Josephson energy E_J and coupled to the *LC* resonator via an additional capacitance C_q . The whole circuit is described by the Lagrangian

$$\mathcal{L} = \frac{C_r \dot{\Phi}_r^2}{2} - \frac{\Phi_r^2}{2L_r} + \sum_{i=1}^N \left[\mathcal{L}_q(\Phi_i, \dot{\Phi}_i) + \frac{C_g}{2} \left(\dot{\Phi}_r - \dot{\Phi}_i \right)^2 \right],$$
(1)

where $\Phi_{\eta}(t) = \int_{-\infty}^{t} V_{\eta}(s) ds$ is the generalized flux [36] associated with the voltage V_{η} at each node, $\eta = r, 1, \ldots, N$ [see Fig. 1 a)]. The Lagrangian for each qubit is

$$\mathcal{L}_q(\Phi, \dot{\Phi}) = \frac{C_q}{2} (\dot{\Phi} - V_G)^2 + E_J \cos\left(\frac{\Phi}{\Phi_0}\right), \quad (2)$$

where V_G is the applied gate voltage and $\Phi_0 = \hbar/(2e)$ is the reduced flux quantum. We emphasize that apart from the coupling of each individual qubit to the cavity, our model in Eq. (1) does not contain any direct capacitive interactions among the qubits themselves.

To obtain a quantized circuit model, we follow the standard quantization procedure and replace the Φ_{η} and the conjugate node charges $Q_{\eta} = \partial \mathcal{L} / \partial \dot{\Phi}_{\eta}$ by operators obeying $[\Phi_{\eta}, Q_{\eta'}] = i\hbar \delta_{\eta\eta'}$. For the resulting Hamilton operator $H = \sum_{\eta} Q_{\eta} V_{\eta} - \mathcal{L}$ we then obtain (see App. A)

$$H = \frac{Q_r^2}{2\bar{C}_r} + \frac{\Phi_r^2}{2L_r} + \sum_{i=1}^N \left[H_q^i + \frac{Q_r \mathcal{Q}_i}{\bar{C}_g} \right] + \sum_{i \neq j} \frac{\mathcal{Q}_i \mathcal{Q}_j}{2\bar{C}_{qq}}, \quad (3)$$

where $Q_i = Q_i + C_q V_G$ is the displaced charge and

$$H_q^i = \frac{\mathcal{Q}_i^2}{2\bar{C}_q} - E_J \cos\left(\frac{\Phi}{\Phi_0}\right) \tag{4}$$

is the Hamiltonian for an individual qubit. The modified capacitances that appear in Eqs. (3) and (4) are given by $\bar{C}_q = \bar{C}^2/[C_r + C_g + (N-1)C_gC_q/(C_q + C_g)], \bar{C}_r = \bar{C}^2/(C_q + C_g), \bar{C}_g = \bar{C}^2/C_g, \bar{C}_{qq} = (C_g + C_q)\bar{C}^2/C_g^2$ and $\bar{C}^2 = C_gC_r + C_q(C_r + NC_g).$

Equation (3) first of all shows that the coupling of individual qubits to a common resonator mode renormalizes the bare resonator and qubit energies. This is analogous to the effect of the A^2 -term, which in atomic cavity QED systems increases the photonic field energy proportional to the number of atoms and can thereby prevent a SRT [9]. Interestingly, here the coupling *lowers* the charging energies, i.e., $\bar{C}_{r,q} > C_{r,q}$, which is exactly the opposite effect and would at first sight favor a SRT. However, from the last term in Eq. (3) we also see that the Legendre transformation from voltage to charge variables introduces additional direct qubit-qubit interactions, the effect of which we will analyze in the following.

In a final step we express $Q_r = Q_0^r(a^{\dagger} + a)$ and $\Phi_r = iQ_0^r/(\bar{C}_r\bar{\omega}_r)(a^{\dagger} - a)$ in terms of annihilation and creation operators, a and a^{\dagger} , where $\bar{\omega}_r = 1/\sqrt{L_r\bar{C}_r}$ and $Q_0^r = \sqrt{\hbar\bar{C}_r\bar{\omega}_r/2}$. We further restrict each qubit to the two lowest states $|0\rangle$ and $|1\rangle$ (at this stage without further justification), which are separated by an energy $\hbar\bar{\omega}_q$. For the examples considered below we can then write $H_q^i \simeq \hbar\bar{\omega}_q \sigma_z^i/2$ and $Q_i \simeq Q_0^q \sigma_x^i$, where $Q_0^q = \langle 1|Q|0\rangle$ and the σ_k are the usual Pauli operators. Under these assumptions and by introducing collective spin operators $S_k = \frac{1}{2} \sum_i \sigma_k^i$, we finally obtain $(\hbar = 1)$

$$H \simeq \bar{\omega}_r a^{\dagger} a + \bar{\omega}_q S_z + g(a + a^{\dagger}) S_x + DS_x^2, \qquad (5)$$

where $g = 2Q_0^r Q_0^q / (\hbar \bar{C}_g)$ and $D = 2(Q_0^0)^2 / (\hbar \bar{C}_{qq})$. Eq. (5) thus represents the minimal model for $N \ge 2$ qubits that are coupled capacitively to a single microwave mode. Below we will show that identical models can be derived for basic flux-coupled circuits, these models are also discussed in other cavity QED implementations [30, 31]. In the absence of the last term, Eq. (5) reduces to the standard DM, which exhibits a superradiant ground state for couplings $\sqrt{Ng} \ge g_{\rm usc}$ [5], where we use $g_{\rm usc} = \sqrt{\bar{\omega}_r \bar{\omega}_q}$ to define the onset of the ultrastrong coupling regime for a single qubit. However, since they have the same physical origin the qubit-qubit interaction strength D and the qubit-resonator coupling g are not independent. In view of $\bar{C}_{qq} = \bar{C}_g^2/\bar{C}_r$ in Eq. (3), we obtain the exact relation

$$D = \frac{g^2}{\bar{\omega}_r},\tag{6}$$

which demonstrates the significance of this additional term in the limit of very strong interactions.

III. ULTRASTRONG COUPLING

Before we proceed with the multi-qubit model let us first evaluate the value of the single-qubit coupling parameter $\zeta = (g/g_{\rm usc})^2$ that can actually be achieved for a specific circuit design. We first do so for the frequently used transmon qubit [37], which is operated in the regime $E_J \gg E_C = e^2/(2\bar{C}_q)$ and $V_G = 0$. In this case the two lowest eigenstates are well approximated by harmonic oscillator states with $\bar{\omega}_q \simeq \sqrt{8E_CE_J}$ and $Q_0^q \simeq \sqrt{\hbar \bar{C}_q \bar{\omega}_q/2}$ and we obtain

$$\zeta = \frac{C_g^2}{C_r(C_g + C_q) + C_g(C_g + NC_q)} < 1.$$
(7)

This shows that independently of the circuit parameters the single-qubit ultrastrong coupling regime cannot be reached. Such a limit on the coupling parameter is consistent with more general no-go theorems discussed in Ref. [20] or the absence of a SRT found in other explicit multi-qubit circuit QED models [21]. It can be traced back to the fact that in harmonic or weakly nonlinear systems the coupling $g \sim \sqrt{\omega_q \omega_r}$ is directly related to the qubit and the resonator frequency. To break this relation we now consider instead the charge qubit limit $E_J \ll E_C$ and $C_q V_G/(2e) = 1/2$ [see Fig. 1 b)]. In this case the qubit states are superpositions of charge states, i.e. $|0\rangle = (|0e\rangle + |-2e\rangle)/\sqrt{2}$ and $|1\rangle = (|0e\rangle - |-2e\rangle)/\sqrt{2}$, where $|0e\rangle$ and $|-2e\rangle$ denote the states with zero and one excess Cooper pair on the island, respectively. Then

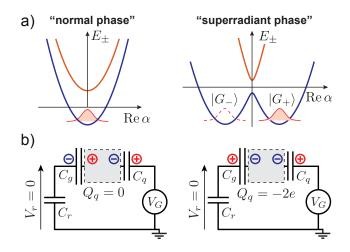


FIG. 2. a) Plot of the two energy levels $E_{\pm}(\alpha)$ obtained from the diagonalization of the semiclassical qubit Hamiltonian $H_{\rm sc}(\alpha)$ for N = 1. b) Illustration of the classical charge configurations, which correspond to the two superradiant ground states $|G_{\pm}\rangle$.

 $Q_0^q \approx e$ is approximately independent of $\bar{\omega}_q \simeq E_J$ and we obtain

$$\zeta = \frac{4C_g^2}{C_r(C_g + C_q) + C_g(C_g + NC_q)} \times \frac{E_C}{E_J}.$$
 (8)

Therefore, while in practice there might be additional constraints on the achievable parameters, there is no fundamental limit that prevents one from reaching the ultrastrong coupling regime even for a single qubit, for example, by simply lowering E_J . This is explicitly shown in Fig. 1 c) for a concrete set of realistic parameters and is in agreement with many previously analyzed circuits [34, 38, 39] based on the highly nonlinear flux qubit design [18, 40].

A. Superradiant charge states

Given the ability to reach the ultrastrong coupling regime $g > g_{\rm usc}$ for a single qubit, it is instructive to develop a physical picture for the ground state in this regime. To do so we consider a semiclassical model $H_{\rm sc}(\alpha) = \langle \alpha | H | \alpha \rangle$, where a and a^{\dagger} are replaced by classical field amplitudes α and α^* . For N = 1 this model reads

$$H_{\rm sc}(\alpha) = \bar{\omega}_r |\alpha|^2 + \frac{\bar{\omega}_q}{2} \sigma_z + \frac{g}{2} (\alpha + \alpha^*) \sigma_x. \tag{9}$$

In Fig. 2 a) we plot the two eigenenergies $E_{\pm}(\alpha)$ of $H_{\rm sc}(\alpha)$, which can be interpreted as Born-Oppenheimer potentials for a classical resonator with amplitude α . For g = 0 the lowest potential curve is simply quadratic with a minimum at $\alpha = 0$. This corresponds to the normal phase, where both the qubit and the resonator state are

in the ground state. For values $g \gg g_{\rm usc}$ the lowest potential curve exhibits two minima at $\alpha \approx \pm g/(2\bar{\omega}_r)$. The two essentially degenerate ground states $|G_{\pm}\rangle = |\pm \alpha\rangle |\mp\rangle$, where $|\pm\rangle = (|0\rangle \pm |1\rangle)/\sqrt{2}$, then correspond to the superradiant states with a non-vanishing field expectation value.

The physical interpretation of the abstract states $|G_{+}\rangle$ is given in Fig. 2 b), which shows the corresponding classical charge configurations in the limit where all the inductive energies can be neglected. In this limit the charge expectation values for these states are given by $\langle G_{\pm}|Q_r|G_{\pm}\rangle \simeq \pm e, \ \langle G_{-}|Q_q|G_{-}\rangle \simeq 0 \ \text{and} \ \langle G_{+}|Q_q|G_{+}\rangle \simeq$ -2e. Most importantly, this simple electrostatic picture clearly illustrates that the main difference in the two configurations is the sign of the polarization charge on the coupling capacitance C_g . Although the system is in a superradiant state, the voltage across the resonator capacitance C_r vanishes. Thus the meaning of a finite field expectation value $\langle a \rangle \neq 0$ in the ground state of a capacitively-coupled circuit QED system is that of a finite polarization charge, while the voltage state of the resonator is unchanged. A closely related observation about the difference between the electric field and the polarization field has previously been pointed out in Ref. [11] for atomic cavity QED systems, but it can be understood here in terms of even simpler electrostatic arguments.

IV. GROUND STATES OF THE EXTENDED DICKE MODEL

Let us now return to the full circuit QED Hamiltonian (5). Note that for $N \gg 1$ neither Eq. (7) nor Eq. (8) prevents one from reaching the collective ultrastrong coupling regime, $N\zeta > 1$, but now the additional qubit-qubit interactions $\sim D$ must be taken into account. Following the standard approach [5], we first consider the limit $N \gg 1$, and use the Holstein-Primakoff approximation to replace spins by harmonic operators, i.e. $S_z \rightarrow b^{\dagger}b - N/2$ and $S_x \rightarrow \sqrt{N}(b + b^{\dagger})/2$, where $[b, b^{\dagger}] = 1$. In this case we obtain the quadratic Hamiltonian (see App. B)

$$H_{\rm HP} = \bar{\omega}_r a^{\dagger} a + \bar{\omega}_q b^{\dagger} b + G(a + a^{\dagger})(b + b^{\dagger}) + D_N (b + b^{\dagger})^2,$$
(10)

where $G = g\sqrt{N}/2$ and $D_N = ND/4$. This Hamiltonian can be diagonalized by a Bogoliubov transformation [5, 30, 31], from which we obtain the two eigenmode frequencies

$$\omega_{\pm}^{2} = \frac{1}{2} \bigg[\bar{\omega}_{r}^{2} + \Omega_{q}^{2} \pm \sqrt{(\bar{\omega}_{r}^{2} - \Omega_{q}^{2})^{2} + 16G^{2}\bar{\omega}_{r}\bar{\omega}_{q}} \bigg], \quad (11)$$

where $\Omega_q^2 = \bar{\omega}_q(\bar{\omega}_q + 4D_N)$. The SRT occurs, when the ground state of $H_{\rm HP}$ becomes unstable, i.e., when ω_- vanishes. This requires $G^2 > \bar{\omega}_c \Omega_q/4$, or equivalently, $N(g^2/\bar{\omega}_r) > ND + \bar{\omega}_q$, and for D = 0 we recover the usual transition point mentioned above. However, in view of relation (6), the excitation frequencies of the EDM remain

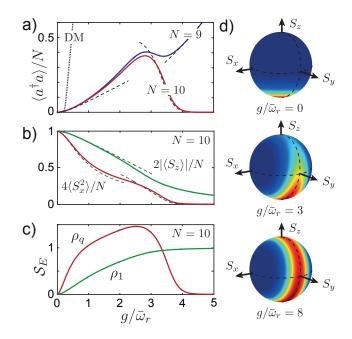


FIG. 3. Ground-state expectation values of a) the photon number and b) the collective spin operators as a function of the coupling g. The dotted line indicates the prediction from the Dicke model (DM) and the dashed lines the results obtained from $H_{\rm HP}$ in Eq. (10) and $H_{\rm eff}$ in Eq. (15) in the weak and strong coupling limit, respectively. c) Entanglement entropy $S_E(\rho) = -\text{Tr}\{\rho \log_2(\rho)\}$ in the ground state $|G\rangle$ of Hamiltonian (5) evaluated for the reduced density matrix of the qubit subsystem, $\rho_q = \text{Tr}_r\{|G\rangle\langle G|\}$, and for the reduced density matrix of a single qubit, $\rho_1 = \text{Tr}_{N-1}\{\rho_q\}$. d) Plot of the Q-function $Q(\vec{n}) = \langle \vec{n} | \rho_q | \vec{n} \rangle$, where \vec{n} is a unit vector on the Bloch sphere and $| \vec{n} \rangle$ is the corresponding coherent spin state. Note that in b)-d) only the results for N = 10 are shown and for all plots $\bar{\omega}_q/\bar{\omega}_r = 0.5$ and $\delta = 0$ have been assumed.

positive for all parameter values. This means that in the present circuit QED setup a SRT in the conventional sense does not occur, and it is prevented by a mechanism, which is analogous to the effect of polarization interactions discussed, for example, in the context of intersubband polariton systems [30, 31]. Since this effect is absent for a single qubit, there is a fundamental difference between single- and multi-qubit cavity QED settings, which does not follow from otherwise closely related studies of the A^2 -term [9, 19, 20].

A. Light-matter decoupling

Having established the absence of a SRT in the linearized regime, we are now interested in the actual ground state of Hamiltonian (5) under the constraint $D = g^2/\bar{\omega}_r + \delta$, but for otherwise arbitrary coupling parameters. The inclusion of an additional offset $\delta \geq 0$ is motivated by more general circuits discussed in Sec. V below. In Fig. 3 a) and b) we plot the expectation values of the mean photon number $\langle a^{\dagger}a \rangle$ and the spin expectation values $\langle S_z \rangle$ and $\langle S_x^2 \rangle$ as a function of the coupling g and for N = 9 and N = 10 qubits. The plot shows a gradual increase of the photon number, which—as expected from the analysis above—varies smoothly across the SRT point $g = \sqrt{\bar{\omega}_r \bar{\omega}_q / N}$. This behavior can be fully understood from the linearized Hamilton $H_{\rm HP}$, from which we derive the approximate initial scaling (see App. B)

$$\langle a^{\dagger}a \rangle \simeq \frac{Ng^2 \bar{\omega}_q}{4(\bar{\omega}_r + \bar{\omega}_q)^2 [\bar{\omega}_q + N(D - g^2/\bar{\omega}_r)]}.$$
 (12)

The validity of this results requires a low excited-state population of each individual qubit, i.e. $g \ll \bar{\omega}_r + \bar{\omega}_q$. Beyond this point nonlinear effects start to play a significant role and surprisingly, for an even number of qubits we observe a sudden decrease of the photon number and $\lim_{g\to\infty} \langle a^{\dagger}a \rangle = 0$. At the same time the qubits remain in a highly excited state, i.e. $\langle S_z \rangle \approx 0$, with a vanishing polarization along x, i.e. $\langle S_x \rangle, \langle S_x^2 \rangle \to 0$. In Fig. 3 c) we also plot the entanglement entropy, $\mathcal{S}_E(\rho) = -\text{Tr}\{\rho \log_2(\rho)\}$, for the reduced qubit density operator and for the density operator of a single qubit. It shows that while the spin and cavity subsystems become decoupled at large g, the qubits remain highly entangled among themselves.

We remark that other light-matter decoupling mechanisms have recently been described in extended multimode systems [12, 41, 42]. There the inclusion of A^2 -like terms expels the relevant field modes from the coupling region, an effect which can already be described within a linearized model. In the present single-mode setup such a mechanism is not possible, and the above observations already indicate that here the field decoupling is a highly nonlinear and nonclassical effect. A heuristic explanation for this behavior can be obtained by considering the limit $D \gg q, \bar{\omega}_{r,q}$, where the qubit-qubit interaction is the dominant energy and therefore favors the state $|m_x = 0\rangle$, where $S_x | m_x \rangle = m_x | m_x \rangle$, as the ground state. Since the coupling to the field $\sim S_x$, it then also vanishes and the resonator mode decouples. This is visualized in Fig. 3 d), in terms of the Q-function of the reduced qubit state on the Bloch sphere, which approaches a circle in the x = 0plane for large g. For odd N, there is no $m_x = 0$ state, which explains why this decoupling mechanism does not take place for the example of N = 9 qubits.

B. Effective low energy model

Let us now develop a more accurate description of the system in the regime $g/\bar{\omega}_r > 1$. We write $H = H_0 + H_1$, where $H_1 = \bar{\omega}_q S_z$. The first term, H_0 , commutes with S_x and therefore it can be diagonalized exactly, $H_0 |\Psi_{s,m_x,n}\rangle = E_{m_x,n} |\Psi_{s,m_x,n}\rangle$ (see App. C). The eigenstates are given by

$$|\Psi_{s,m_x,n}\rangle = e^{-\frac{g}{\omega_r}(a^{\dagger}-a)S_x}|s,m_x\rangle|n\rangle, \qquad (13)$$

where $|n\rangle$ are photon number states and $|s, m_x\rangle$ are collective spin states of given total spin $s = 0, \ldots, N/2$ and

5

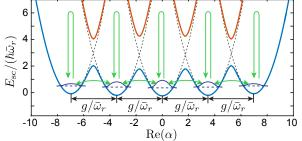


FIG. 4. Plot of the lowest two energy levels $E_{\rm sc}$ obtained from the diagonlization of the semiclassical qubit Hamiltonian $H_{\rm sc}(\alpha) = \langle \alpha | H | \alpha \rangle$, and for $g/\bar{\omega}_r = 3.5$, $\bar{\omega}_q/\bar{\omega}_r = 1$ and N = 4. The arrows indicate first and second order processes induced by $H_1 = \bar{\omega}_q S_z$ on the otherwise degenerate ground state manifold.

projection quantum number $m_x = -s, \ldots, s$. Therefore, the eigenstates of H_0 are simply harmonic oscillator states, which are displaced by an amount $-m_x g/\bar{\omega}_r$. The corresponding eigenenergies are

$$E_{m_x,n} = \delta m_x^2 + \bar{\omega}_r n, \qquad (14)$$

which for $\delta \to 0$ become independent of the spin quantum numbers. This means that in this limit each *n*-manifold contains a set of 2^N degenerate qubit states. The energy penalty from the S_x^2 -term is exactly compensated by a lowering of the interaction energy when the resonator mode is displaced. This is illustrated in Fig. 4, where we plot the lowest two eigenvalues of the semiclassical qubit Hamiltonian, $H_{\rm sc}(\alpha)$, for s = N/2. Compared to the double-well potential structure for the single qubit case, the lowest Born-Oppenheimer potential now displays a multi-well potential landscape with (2s + 1)nearly degenerate minima. Again this large degree of degeneracy can be understood from the corresponding classical charge configurations, as illustrated in Fig. 5 for the case N = 2. For both qubit configurations, which correspond to different values of m_x the electrostatic energy is concentrated only in the gate and coupling capacitances C_q and C_g , and it is therefore identical. Note that the DM with D = 0 would energetically favor states with $|m_x| = 1$ over a $m_x = 0$ state and lead to inconsistencies with basic electrostatic considerations.

To model the low energy properties of H we now focus on the ground state manifold, n = 0, and include quantum corrections due to H_1 . This term first of all couples neighboring m_x levels within this manifold, i.e., $\langle \Psi_{s,m_x,0}|S_z|\Psi_{s,m_x\pm 1,0}\rangle = e^{-g^2/2\bar{\omega}_r^2}\langle s,m_x|S_z|s,m_x\pm 1\rangle$. In addition, H_1 also couples to states in energetically higher manifolds, n > 0. This effect can be treated in second order perturbation theory as detailed in App. C. These second order corrections predominately lead to an energy shift $\sim [m_x^2 - s(s+1)]\bar{\omega}_q^2\bar{\omega}_r/(2g^2)$, which singles out the s = N/2 states as the lowest energy manifold. By defining operators \tilde{S}_k via the relation $\langle \Psi_{s,m'_x,0}|\tilde{S}_k|\Psi_{s,m_x,0}\rangle = \langle s,m'_x|S_k|s,m_x\rangle$, we obtain

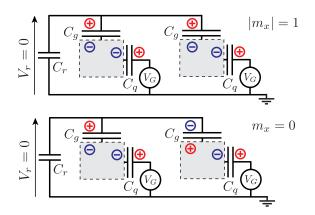


FIG. 5. Illustration of the classical charge configurations, which correspond to two different qubit states with different values of m_x . In both cases the capacitive energies are the same, which when generalized to N qubits explains the existence of 2^N -fold degenerate manifolds in the limit $g \to \infty$. As in the single qubit case, the average voltage across the resonator capacitance C_r vanishes for all those states.

within this manifold the effective collective spin Hamiltonian

$$H_{\text{eff}} \simeq \left(\delta + \frac{\bar{\omega}_q^2 \bar{\omega}_r}{2g^2}\right) \tilde{S}_x^2 + \bar{\omega}_q e^{-g^2/2\bar{\omega}_r^2} \tilde{S}_z.$$
(15)

From this model we immediately see that for $g/\bar{\omega}_r \gg 1$ the coupling to neighboring m_x states is exponentially suppressed and for even N the ground state is indeed $|G\rangle = |\Psi_{N/2,m_x=0,n=0}\rangle$ with a vanishing photon number. By taking into account first order corrections from states $|\Psi_{N/2,m_x=\pm 1,n=0}\rangle$ we obtain the approximate scalings

$$\langle a^{\dagger}a \rangle \approx \frac{N(N+2)g^6}{2\bar{\omega}_r^4 \bar{\omega}_q^2} e^{-g^2/\bar{\omega}_r^2}, \qquad \Delta E \approx \frac{\bar{\omega}_r \bar{\omega}_q^2}{2g^2}, \quad (16)$$

where $\Delta E = E_1 - E_0$ is the gap between the ground and the first excited state. Note that this non-exponential closing of the energy gap is very atypical for qubitresonator models in the ultrastrong coupling regime. For an odd number of qubits there is no $m_x = 0$ state and the ground state is $|G\rangle \simeq (|\Psi_{N/2,m_x=-1/2,n=0}\rangle +$ $|\Psi_{N/2,m_x=1/2,n=0}\rangle)/\sqrt{2}$ and $\langle a^{\dagger}a\rangle \simeq g^2/(4\bar{\omega}_r^2)$ simply increases in the large g limit. The next higher state is the corresponding antisymmetric superposition and therefore the energy splitting now exhibits the usual exponential scaling, i.e., $\Delta E \simeq (N+1)\bar{\omega}_q e^{-g^2/2\bar{\omega}_r^2}$. Although for certain quantities the admixture of higher n-levels must be taken into account (see App. C), we find that within its range of validity, $\sqrt{s(s+1)} < g^2/(\bar{\omega}_r \bar{\omega}_q)$ and $g/\bar{\omega}_r > 1$, the effective model $H_{\rm eff}$ provides an accurate description of the low energy properties of an ultrastrongly coupled collective circuit QED system.

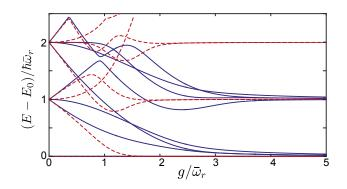


FIG. 6. The lowest excitation energies $\Delta E_n = E_n - E_0$ of the EDM (5) for N = 2 qubits are plotted as a function of the coupling strength g and for $\bar{\omega}_r = \bar{\omega}_q$. The dashed lines show the corresponding excitation energies for the standard DM, where D = 0.

C. Energy spectrum

Apart from the above described changes of the ground state properties, the appearance of the DS_x^2 term will also change the excitation spectrum of multi-qubit circuit QED systems in the ultrastrong coupling regime. This is exemplified in Fig. 6 for the case N = 2, where the lowest few excitation energies $\Delta E_n = E_n - E_0$ are plotted as function of the coupling g and compared with the corresponding results for the DM. One clearly sees the emergence of the 2^N -fold degenerate manifolds for large g, which already for two qubits is in clear contrast to the two-fold degenerate energy manifolds known from the DM. Spectroscopically, the difference between the two models becomes most significant in the region $1 < g/\bar{\omega}_r < 2$, where the crossover from the strong to the ultrastrong coupling regime takes place.

V. FLUX QUBIT CIRCUITS AND EXPERIMENTAL IMPLEMENTATIONS

The results presented so far have been explicitly derived for a charge coupled circuit, but the appearance of a DS_x^2 term in multi-qubit circuits is a more general phenomenon. In Fig. 7 a) we show an equivalent circuit model for N flux qubits coupled inductively to a single LC resonator. The Lagrangian for this circuit is

$$\mathcal{L} = \frac{C_r \dot{\Phi}_r^2}{2} - \frac{\Phi_r^2}{2L_r} - \frac{(\Phi_r - \Phi_N)^2}{2L_g} + \sum_{i=1}^N \mathcal{L}_q(\Delta \Phi_i, \Delta \dot{\Phi}_i).$$
(17)

Here \mathcal{L}_q denotes the Lagrangian for a single flux qubit, which is a function of the phase difference $\Delta \Phi_i = \Phi_i - \Phi_{i-1}$, and depending on the exact design, of additional local degrees of freedom [18, 34, 38–40]. Since for this circuit there are no capacitive couplings between the individual components, the derivation of the corresponding circuit Hamiltonian can be performed in a straight for-

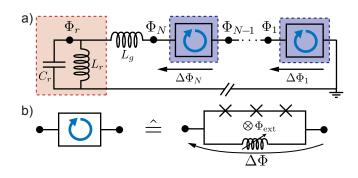


FIG. 7. Circuit model for a collective QED system with inductively coupled flux qubits. When expressed in terms of the flux across each qubit, $\Delta \Phi_i = \Phi_i - \Phi_{i-1}$, the magnetic energy $(\Phi_r - \sum \Delta \Phi_i)^2/(2L_g)$ associated with the inductance L_g leads to qubit-resonator as well as qubit-qubit interactions, with the relation $D = g^2/\bar{\omega}_r + \delta$, where $\delta > 0$. b) Specific realization of a flux qubit based on the design used in Refs. [25, 26] to reach the ultrastrong coupling regime.

ward manner. In particular, by writing $\Phi_N = \sum_i \Delta \Phi_i$, one immediately sees that the resulting inductive interaction between Φ_r and Φ_N can be grouped as

$$\frac{(\Phi_r - \Phi_N)^2}{2L_g} = \frac{\Phi_r^2}{2L_g} - \sum_i \frac{\Delta \Phi_i \Phi_r}{L_g} + \sum_{i,j} \frac{\Delta \Phi_i \Delta \Phi_j}{2L_g}.$$
(18)

The first A^2 -like term leads to a renormalization of the resonator inductance $L_r \rightarrow \bar{L}_r = (L_r L_g)/(L_r + L_g)$, which however does not scale with N. The other two terms represent the collective qubit-photon coupling and the collective qubit-qubit interactions, respectively. By writing $\Phi_r = \sqrt{\hbar/2C_r\bar{\omega}_r}(a^{\dagger} + a)$ and within the validity of the two-level approximation, i.e. $\Delta \Phi_i = \Phi_q^0 \sigma_x^i$, we recover the EDM (5) with the more general relation

$$D = \frac{g^2}{\bar{\omega}_r} \left(1 + \frac{L_g}{L_r} \right) = \frac{g^2}{\bar{\omega}_r} + \delta, \tag{19}$$

where $\delta > 0$, as assumed in the analysis above.

The flux qubit circuit shown in Fig. 7 a) is also very promising for first experimental realizations of the described models. Compared to capacitive interactions, where $g/\bar{\omega}_r \sim \sqrt{\bar{Z}_r/R_K}$ $(R_K = h/(e^2)$ is the quantum resistance), the inductive coupling $g/\bar{\omega}_r \sim \sqrt{R_K/\bar{Z}_r}$ scales more favorable with the resonator impedance $\bar{Z}_r =$ \bar{L}_r/\bar{C}_r [17]. Fig. 7 b) shows a sketch of a three-junction flux qubit with an additional tunable inductance. This design has been used in recent experiments to demonstrate ultrastrong coupling conditions in a single mode setup [25] as well as for an open transmission line [26]and exhibits a large degree of tuneability. The addition of a second qubit in such setups, would already allow the observation of the described decoupling effect, by either looking at the excitation spectrum shown in Fig. 6, or by measuring the predicted anti-correlations of the qubit flux-states in the ground state of the system.

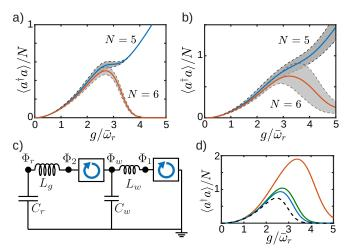


FIG. 8. a) The ground-state photon number $\langle a^{\dagger}a \rangle$ is plotted for disordered system, where the qubit frequencies $\bar{\omega}_q^i$ are randomly chosen from a uniform distribution in the interval $[\bar{\omega}_q - 0.5\bar{\omega}_q, \bar{\omega}_q + 0.5\bar{\omega}_q]$. b) The same as in a), but with a random distribution of coupling constants g_i chosen from the interval [g - 0.3g, g + 0.3g]. The other parameters for this plot are the same as in Fig. 3. c) Circuit model for two fluxqubits, which are connected via a wire of finite inductance L_w and capacitance C_w . The frequencies $\bar{\omega}_r$ and ω_{ex} are identified with the lower and higher resonator frequencies and q is identified with the coupling of the first qubit with the lower resonator mode. Other coupling constants are identified as g_{ik} where i = 1, 2 stands for the qubits and k = 1, 2 for the modes, k = 1 is the lower and k = 2 the higher. Thus, with this naming convention $g \equiv g_{11}$. All of the parameters can be derived from the circuit by diagonalizing the harmonic part of the circuit's Hamiltonian. d) Ground-state photon number in the presence of a higher mode. For the plot we use $L_w = L_g/3, C_w = C_r/87, \ \omega_{\rm ex}/\bar{\omega}_r = 21.56, \ g_{12}/g = 2.69,$ $g_{21}/g = 1.00, g_{22}/g = -8.04$ (blue), $L_w = L_g, C_w = C_r/29, \omega_{\text{ex}}/\bar{\omega}_r = 10.86, g_{12}/g = 3.35, g_{21}/g = 1.02, g_{22}/g = -3.30$ (green) and $L_w = 3L_g$, $C_w = 3C_r/29$, $\omega_{ex}/\bar{\omega}_r = 7.61$, $g_{12}/g = 5.15$, $g_{21}/g = 1.08$, $g_{22}/g = -1.59$ (red). For all curves we have chosen $L_g = 1.5 \text{ nH}$ and $C_r = 0.25 \text{ pF}$. Dotted line displays the single-mode result. The values for ${\cal L}_w$ and C_w in the three curves correspond approximately to a $\sim 200 \,\mu\mathrm{m}$ (blue), $\sim 500 \,\mu\mathrm{m}$ (green) and $\sim 1 \,\mathrm{mm}$ (red) long wire between the qubits. For all curves the qubit parameters have been adjusted to give the same frequency $\bar{\omega}_q = \bar{\omega}_r/2$.

A. Other experimental considerations

In our analysis so far we have assumed identical couplings $g_i = g$ and identical qubit frequencies $\bar{\omega}_q^i = \bar{\omega}_q$, which can be hard to realize in practice [43, 44]. However, in Fig. 8 we re-evaluate the light-matter decoupling effect for a disordered system, where we allow for individual variations of the g_i and $\bar{\omega}_q^i$. We see that even at a very high level of disorder there are small quantitative differences, but almost no qualitative changes of the predicted features. Surprisingly, even the parity oscillations, which we explained above in terms of a fully symmetric coupling, are very robust with respect to variations in the coupling constants and all curves are still clearly distinct from the sharp increase of $\langle a^{\dagger}a \rangle$ expected from the DM. Therefore, the predicted effects should be observable even in systems with only a limited amount of tuneability.

Finally, our model assumes the coupling of all qubits to a single resonator mode. This is in general a good approximation for lumped element resonators, where the fundamental electromagnetic mode can be well separated from all higher excitations. For example, considering a typical LC resonator of spatial extent $d \sim 500 \,\mu\text{m}$ and a fundamental mode of $\bar{\omega}_r/(2\pi) \sim 5$ GHz [23, 25] one expects higher order modes at a frequency $\omega_{\rm ex}/(2\pi) \sim$ $c/(6d) \sim 100$ GHz [46]. At the same time such a circuit can incorporate tens of flux qubits of size $\sim 10 \,\mu\text{m}$. To understand the validity of the single mode approximation more quantitatively, we investigate a two mode setup shown in Fig. 8 c), where the ideal wire connecting two flux qubits is replaced by a finite inductance L_w and capacitance C_w . This circuit is used to model an higher excited mode with frequency $\omega_{\rm ex} \sim 1/\sqrt{L_w C_w}$. Fig. 8 d) shows the dependence of the photon number $\langle a^{\dagger}a \rangle$ in the ground state for varying ratios $\omega_{\rm ex}/\bar{\omega}_r$. Again we observe a robustness of the decoupling effect and for experimentally relevant regime $\omega_{\rm ex}/\bar{\omega}_r \geq 20$ (approximately corresponding to a $\sim 200 \,\mu \text{m}$ long wire) there is no significant influence of the higher mode. This ability to realize a single mode setup in the ultrastrong coupling is also one of the key advantages of circuit QED, since such a separation of modes cannot be achieved in the optical regime.

VI. CONCLUSIONS

In summary we have analyzed collective interactions in circuit QED systems in the ultrastrong coupling regime. Going beyond the previously discussed A^2 -corrections, we have identified the important role of qubit-qubit interactions, which generically appear in the fundamental description of such circuits. In particular, we have shown that the ground state of the resulting EDM exhibits many features that are exactly opposite to what is expected from the often considered DM physics. Apart from the absence of a superradiant phase, this includes light-matter decoupling at very strong interactions, a high degree of entanglement between the qubits and the existence of manifolds with an exponentially large number of nearly degenerate states. These predictions can already be tested with a minimal setup consisting of two flux qubits coupled to a lumped element resonator, similar to existing experimental setups [25, 26].

On a broader scope, we have presented in this work a fully microscopic derivation of a minimal model describing multiple (artificial) atoms coupled to a single radiation mode, where compared to optical systems the single mode or two level approximations can be rigorously justified by an appropriate circuit design. The resulting model is identical to the single-mode Hopfield model, which is usually derived for macroscopic dielectrics and has been successfully applied to describe collective ultrastrong coupling effects in solid-state cavity QED systems [30]. Our analysis reveals for the first time the highly nontrivial quantum mechanical features of this fundamental model in the regime where each individual atom is coupled ultrastrongly to the radiation field.

ACKNOWLEDGMENTS

We thank J. Majer and S. Putz for stimulating discussions. This work was supported by the Austrian Science Fund (FWF) through SFB FOQUS F40, DK Co-QuS W 1210 and the START grant Y 591-N16 and by the European Commission through the FP7/ITC Project SIQS (600645) and the Marie Sklodowska-Curie Grant IF 657788. J.J.G.R. acknowledges support from the Spanish Mineco Project FIS2012-33022 and the CAM Research Network QUITEMAD+.

Appendix A: Circuit QED Hamiltonian

In this Appendix we provide additional details on the derivation of the charge Hamiltonian (3). To perform the Legendre transformation we write the circuit Lagrangian (1) as

$$\mathcal{L} = \frac{1}{2} \dot{\boldsymbol{\Phi}}^{\mathrm{T}} \mathcal{C} \dot{\boldsymbol{\Phi}} - \dot{\boldsymbol{\Phi}}^{\mathrm{T}} \boldsymbol{a} + \frac{N C_q V_G^2}{2} - V_{\mathrm{pot}}(\{\Phi_\eta\}), \quad (A1)$$

where $\dot{\mathbf{\Phi}} = (\dot{\Phi}_r, \dot{\Phi}_1, \dots, \dot{\Phi}_N)^{\mathrm{T}}, V_{\mathrm{pot}}(\{\Phi_\eta\})$ is the potential energy and $\mathbf{a} = (0, C_q V_G, \dots, C_q V_G)^{\mathrm{T}}$. For the circuit shown in Fig. 1 a) the capacitance matrix is

$$C = \begin{pmatrix} C_r + NC_g & -C_g & -C_g & \dots & -C_g \\ -C_g & C_q + C_g & 0 & \dots & 0 \\ -C_g & 0 & C_q + C_g & \dots & 0 \\ \vdots & \vdots & \vdots & \ddots & \vdots \\ -C_g & 0 & 0 & \dots & C_q + C_g \end{pmatrix}.$$
(A2)

The Hamiltonian function is obtained from the Lagrangian via a Legendre transformation and can be written in vector notation as

$$\mathcal{H} = \frac{1}{2} \left(\boldsymbol{Q} + \boldsymbol{a} \right)^{\mathrm{T}} \mathcal{C}^{-1} \left(\boldsymbol{Q} + \boldsymbol{a} \right) + V_{\mathrm{pot}}(\{ \Phi_{\eta} \}), \quad (A3)$$

where $\boldsymbol{Q} = (Q_r, Q_1, \dots, Q_N)^T$ is the vector of conjugate charges $\boldsymbol{Q} = \partial \mathcal{L} / \partial \dot{\boldsymbol{\Phi}}$. The inverse of the capacitance matrix is of the form

$$\frac{1}{\overline{C}} = \frac{1}{\overline{C}^2} \begin{pmatrix} C_q + C_g & C_g & C_g & \dots & C_g \\ C_g & X & Y & \dots & Y \\ C_g & Y & X & \dots & Y \\ \vdots & \vdots & \vdots & \ddots & \vdots \\ C_g & Y & Y & \dots & X \end{pmatrix},$$
(A4)

where $\bar{C}^2 = C_r C_q + C_g (C_r + NC_q)$ and we used the abbreviations $X = C_r + C_g + (N-1)C_g C_q / (C_g + C_q), Y = C_g^2 / (C_g + C_q)$. The result for the charge Hamiltonian (3) then follows directly from Eqs. (A3) and (A4).

Appendix B: Holstein-Primakoff Approximation

The Holstein-Primakoff approximation is based on an exact mapping of collective spin operators $S_{\pm} = S_x \pm i S_y$ and S_z onto a bosonic mode with annihilation operator b [5, 45],

$$S_{+} = b^{\dagger} \sqrt{N - b^{\dagger} b}, \qquad (B1)$$

$$S_{-} = \sqrt{N - b^{\dagger} b} \, b, \tag{B2}$$

$$S_z = \left(b^{\dagger}b - \frac{N}{2}\right). \tag{B3}$$

Under the assumption that $N \gg 1$ and the total number of excitations remains small, i.e. $\langle b^{\dagger}b \rangle/N \ll 1$ we can approximate $S_x \simeq \sqrt{N}(b^{\dagger}+b)/2$ in the EDM (5), and we obtain the quadratic Hamiltonian $H_{\rm HP}$ given in Eq. (10). This Hamiltonian can be diagonalized and written as [5]

$$H_{\rm HP} = \sum_{\alpha=\pm} \hbar \omega_{\alpha} c_{\alpha}^{\dagger} c_{\alpha}, \qquad (B4)$$

where the excitation frequencies are given by

$$\omega_{\pm}^2 = \frac{1}{2} \left[\bar{\omega}_r^2 + \Omega_q^2 \pm \sqrt{\left(\bar{\omega}_r^2 - \Omega_q^2 \right)^2 + 16G^2 \bar{\omega}_r \bar{\omega}_q} \right]$$
(B5)

and $\Omega_q^2 = \bar{\omega}_q (\bar{\omega}_q + 4D_N)$. By using the relation $D = g^2/\bar{\omega}_r + \delta$ we find that both excitation frequencies are positive as long as $\delta \geq 0$ and $\bar{\omega}_q > 0$.

The ground state $|G\rangle$ of this Hamiltonian is characterized by $c_{\pm}|G\rangle = 0$. Using this property we can calculate the average photon number in the ground state. We obtain

$$\langle a^{\dagger}a \rangle = \frac{\cos\left(2\theta\right)A_{-} + A_{+} - 4}{8},\tag{B6}$$

where we used the short-hand notation

$$\cos\left(2\theta\right) = \frac{\bar{\omega}_r^2 - \Omega_q^2}{\sqrt{\left(\bar{\omega}_r^2 - \Omega_q^2\right)^2 + 16G^2\bar{\omega}_c\bar{\omega}_q}},\qquad(B7)$$

$$A_{\pm} = \frac{\left(\omega_{\pm}\omega_{-} \pm \bar{\omega}_{r}^{2}\right)\left(\omega_{\pm} \pm \omega_{-}\right)}{\bar{\omega}_{r}\omega_{\pm}\omega_{-}}.$$
 (B8)

For small g the result for $\langle a^{\dagger}a \rangle$ can be further simplified to the expression given in Eq. (12) in the main text.

Appendix C: Ultrastrong coupling perturbation theory

In this Appendix we summarize the details of the perturbation theory used to describe the ground state properties in the ultrastrong coupling regime $g > \bar{\omega}_r, \bar{\omega}_q$. In this regime the full Hamiltonian can be written as $H = H_0 + H_1$, where

$$H_0 = \hbar \bar{\omega}_r a^{\dagger} a + \hbar g (a^{\dagger} + a) S_x + \hbar D S_x^2, \qquad (C1)$$

and $H_1 = \bar{\omega}_q S_z$. We see that H_0 commutes with S_x and it can be diagonalized by a *polaron* transformation, $H'_0 = U^{\dagger} H_0 U$, where $U = \exp\left(-\gamma(a^{\dagger} - a)S_x\right)$ and $\gamma = g/\bar{\omega}_r$. We obtain

$$H'_{0} = \hbar \bar{\omega}_{r} a^{\dagger} a + \hbar \underbrace{\left(D - \frac{g^{2}}{\bar{\omega}_{r}}\right)}_{\delta} S_{x}^{2}.$$
(C2)

Therefore, in this new frame the eigenstates are $|s, m_x\rangle |n\rangle$, where s is the total spin quantum number, m_x is the spin projection along x and $|n\rangle$ is the number state of the resonator mode. The corresponding energies are $E_{m_x,n} = \hbar \bar{\omega}_r n + \hbar \delta m_x^2$. After transforming back into the original frame we obtain the eigenstates $|\Psi_{s,m_x,n}\rangle$ defined in Eq. (13).

For $\delta \to 0$ the eigenspectrum of H_0 consists of a set of highly degenerate manifolds separated by multiples of $\hbar \bar{\omega}_r$. This degeneracy is lifted by the qubit Hamiltonian H_1 and in the following we are interested in the effect of H_1 on the ground-state manifold spanned by the states with n = 0. To do so we need the matrix elements

$$\langle \Psi_{s,m'_{x},n} | H_{1} | \Psi_{s,m_{x},0} \rangle =$$
 (C3)

$$\hbar \bar{\omega}_{q} e^{-\frac{\gamma^{2}(m_{x}-m'_{x})^{2}}{2}} \frac{\gamma^{n} (m'_{x}-m_{x})^{n}}{\sqrt{n!}} \langle s,m'_{x} | S_{z} | s,m_{x} \rangle.$$

To first order in H_1 we obtain a tunneling between neighboring m_x states within the n = 0 manifold, i.e.,

$$\langle \Psi_{s,m'_x,0} | H_1 | \Psi_{s,m_x,0} \rangle = \hbar \bar{\omega}_q e^{-\frac{\gamma^2}{2}} \langle s, m'_x | S_z | s, m_x \rangle.$$
(C4)

In terms of the effective spin operators \tilde{S}_k we can write the first order correction to the effective ground state Hamiltonian as

$$H_{\text{eff}}^{(1)} = \hbar \bar{\omega}_q e^{-\frac{\gamma^2}{2}} \tilde{S}_z.$$
 (C5)

To second order in $\bar{\omega}_q$ the states in the ground state manifold are coupled to higher *n*-states, which are separated by an energy $\hbar \bar{\omega}_r n$. These processes can be treated in second order perturbation theory and we obtain

$$H_{\rm eff}^{(2)} = \sum_{s=0}^{N/2} \sum_{m_x, m'_x = -s}^{s} M(s, m'_x, m_x) |\Psi_{s, m'_x, 0}\rangle \langle \Psi_{s, m_x, 0}|,$$
(C6)

where

$$M(s, m'_{x}, m_{x}) = -\sum_{n=1}^{\infty} \frac{\langle \Psi_{s,m'_{x},0} | H_{1} | \Psi_{s,m_{x}+1,n} \rangle \langle \Psi_{s,m_{x}+1,n} | H_{1} | \Psi_{s,m_{x},0} \rangle}{(2m_{x}+1)\hbar\delta + \hbar\bar{\omega}_{r}n} -\sum_{n=1}^{\infty} \frac{\langle \Psi_{s,m'_{x},0} | H_{1} | \Psi_{s,m_{x}-1,n} \rangle \langle \Psi_{s,m_{x}-1,n} | H_{1} | \Psi_{s,m_{x},0} \rangle}{(-2m_{x}+1)\hbar\delta + \hbar\bar{\omega}_{r}n}.$$
(C7)

As a main contribution we obtain a diagonal term, which for small δ and $\gamma \gtrsim 2$ is approximately given by

$$M(s, m_x, m_x) = \frac{\hbar \bar{\omega}_q^2}{2\bar{\omega}_r} \left[m_x^2 - s(s+1) \right] e^{-\gamma^2} \sum_{n=1}^{\infty} \frac{\gamma^{2n}}{n!n}$$
$$\simeq \frac{\hbar \bar{\omega}_q^2}{2\bar{\omega}_r \gamma^2} \left[m_x^2 - s(s+1) \right],$$
(C8)

and we obtain the second order contribution

$$H_{\text{eff}}^{(2)} = \frac{\hbar \bar{\omega}_q^2 \bar{\omega}_r}{2g^2} \left[\tilde{S}_x^2 - \vec{\tilde{S}}^2 \right]. \tag{C9}$$

Since these energy shifts are not exponentially suppressed, $H_{\text{eff}}^{(2)}$ dominates over $H_{\text{eff}}^{(1)}$ and determines the basic ordering of the energy levels for $g \to \infty$. In particular, this result shows that for given m_x the maximal angular momentum state with s = N/2 is lowest in energy. Since H preserves the total angular momentum, it is enough to evaluate the low excitation properties within this s = N/2 manifold.

- R. H. Dicke, Coherence in Spontaneous Radiation Processes, Phys. Rev. 93, 99 (1954).
- [2] T. Brandes, Coherent and collective quantum optical effects in mesoscopic systems, Physics Reports 408, 315 (2005).
- [3] K. Hepp and E. H. Lieb, On the superradiant phase transition for molecules in a quantized radiation field: the dicke maser model, Ann. Phys. 76, 360 (1973).
- [4] Y. K. Wang and F. T. Hioe, Phase Transition in the Dicke Model of Superradiance, Phys. Rev. A 7, 831 (1973).
- [5] C. Emary and T. Brandes, Chaos and the quantum phase transition in the Dicke model, Phys. Rev. E 67, 066203 (2003).
- [6] K. Baumann, C. Guerlin, F. Brennecke, and T. Esslinger, Dicke quantum phase transition with a superfluid gas in an optical cavity, Nature 464, 1301 (2010).
- [7] M. P. Baden, K. J. Arnold, A. L. Grimsmo, S. Parkins, M. D. Barrett, Realization of the Dicke Model Using Cavity-Assisted Raman Transitions, Phys. Rev. Lett. 113, 020408 (2014).
- [8] J. Klinder, H. Keßler, M. Wolke, L. Mathey, and A. Hemmerich, Dynamical phase transition in the open Dicke model, PNAS 112, 3290 (2015).
- [9] K. Rzazewski, K. Wodkiewicz, and W. Zakowicz, Phase Transitions, Two-Level Atoms, and the A² Term, Phys. Rev. Lett. 35, 432 (1975).
- [10] J. M. Knight, Y. Aharonov, and G. T. C. Hsieh, Are super-radiant phase transitions possible?, Phys. Rev. A 17, 1454 (1978).
- [11] J. Keeling, Coulomb interactions, gauge invariance, and phase transitions of the Dicke model, J. Phys: Cond. Mat. 19, 295213 (2007).
- [12] S. De Liberato, Light-Matter Decoupling in the Deep Strong Coupling Regime: The Breakdown of the Purcell Effect, Phys. Rev. Lett. **112**, 016401 (2014).

Note that in addition to the energy correction we also obtain a correction to the state vectors. For most quantities these corrections are not essential, but they can lead to additional contributions in the expectation values, that are not taken into account in the analysis in the main text. A significant correction occurs, for example, for the qubit polarization $\langle \Psi_{N/2,0,0} | S_z | \Psi_{N/2,0,0} \rangle$, which according to H_{eff} would decay exponentially at large g, but in reality decays algebraically, i.e., $\langle \Psi_{N/2,0,0} | S_z | \Psi_{N/2,0,0} \rangle \approx$ $-N(N+2)\bar{\omega}_{q}\bar{\omega}_{r}/(4g^2)$.

Finally, we emphasize that the validity of the effective Hamiltonian $H_{\rm eff}$ requires that for each n the matrix elements given in Eq. (C3) are small compared to the energy difference $\hbar \bar{\omega}_r n$. The matrix elements are exponentially suppressed for small n and reach maximal value for $n_0 \approx \gamma^2$. Therefore, the validity of the perturbation theory is restricted to parameters

$$\frac{\sqrt{s(s+1)}\bar{\omega}_q}{2} < \frac{g^2}{\bar{\omega}_r}.$$
(C10)

- [13] A. Vukics, T. Griesser, and P. Domokos, Elimination of the A-Square Problem from Cavity QED, Phys. Rev. Lett. **112**, 073601 (2014).
- [14] T. Grießer, A. Vukics, and P. Domokos, Depolarization shift of the superradiant phase transition, arXiv:1604.03531 (2016).
- [15] A. Blais, R. S. Huang, A. Wallraff, S. M. Girvin, and R. J. Schoelkopf, Cavity quantum electrodynamics for superconducting electrical circuits: An architecture for quantum computation, Phys. Rev. A 69, 062320 (2004).
- [16] A. Wallraff, D. I. Schuster, A. Blais, L. Frunzio, R. S. Huang, J. Majer, S. Kumar, S. M. Girvin, and R. J. Schoelkopf, Strong coupling of a single photon to a superconducting qubit using circuit quantum electrodynamics, Nature (London) 431, 162 (2004).
- [17] M. H. Devoret, S. Girvin, and R. Schoelkopf, Circuit-QED: How strong can the coupling between a Josephson junction atom and a transmission line resonator be?, Ann. Phys. (NY) 16, 767 (2007).
- [18] J. Q. You and F. Nori, Atomic physics and quantum optics using superconducting circuits, Nature (London) 474, 589 (2011).
- [19] P. Nataf and C. Ciuti, No-go theorem for superradiant quantum phase transitions in cavity QED and counterexample in circuit QED, Nature Commun. 1, 72 (2010).
- [20] O. Viehmann, J. von Delft, and F. Marquardt, Superradiant Phase Transitions and the Standard Description of Circuit QED, Phys. Rev. Lett. **107**, 113602 (2011).
- [21] M. Leib and M. J. Hartmann, Synchronized Switching in a Josephson Junction Crystal, Phys. Rev. Lett. 112, 223603 (2014).
- [22] T. Niemczyk, et al., Circuit quantum electrodynamics in the ultrastrong-coupling regime, Nature Phys. 6, 772 (2010).
- [23] P. Forn-Diaz, J. Lisenfeld, D. Marcos, J. J. Garcia-Ripoll,

E. Solano, C. J. P. M. Harmans, and J. E. Mooij, Observation of the Bloch-Siegert Shift in a Qubit-Oscillator System in the Ultrastrong Coupling Regime, Phys. Rev. Lett. **105**, 237001 (2010).

- [24] Z. Chen, Y. Wang, T. Li, L. Tian, Y. Qiu, K. Inomata, F. Yoshihara, S. Han, F. Nori, J. S. Tsai, and J. Q. You, Multi-photon sideband transitions in an ultrastrongly-coupled circuit quantum electrodynamics system, arXiv:1602.01584 (2016).
- [25] F. Yoshihara, T. Fuse, S. Ashhab, K. Kakuyanagi, S. Saito, and K. Semba, Superconducting qubitoscillator circuit beyond the ultrastrong-coupling regime, arXiv:1602.00415 (2016).
- [26] P. Forn-Diaz, J. J. Garcia-Ripoll, B. Peropadre, M. A. Yurtalan, J.-L. Orgiazzi, R. Belyansky, C. M. Wilson, and A. Lupascu, Ultrastrong coupling of a single artificial atom to an electromagnetic continuum, arXiv:1602.00416 (2016).
- [27] G. Chen, Z. Chen, and J. Liang, Phys. Rev. A 76, 055803 (2007).
- [28] N. Lambert, Y.-N. Chen, R. Johansson, and F. Nori, Quantum chaos and critical behavior on a chip, Phys. Rev. B 80, 165308 (2009).
- [29] J. J. Hopfield, Theory of the Contribution of Excitons to the Complex Dielectric Constant of Crystals, Phys. Rev. 112, 1555 (1958).
- [30] Y. Todorov, A. M. Andrews, R. Colombelli, S. De Liberato, C. Ciuti, P. Klang, G. Strasser, and C. Sirtori, Ultrastrong Light-Matter Coupling Regime with Polariton Dots, Phys. Rev. Lett. **105**, 196402 (2010).
- [31] Y. Todorov and C. Sirtori, Few-Electron Ultrastrong Light-Matter Coupling in a Quantum LC Circuit, Phys. Rev. X 4, 041031 (2014).
- [32] A. Cottet, T. Kontos, and B. Doucot, Electron-photon coupling in mesoscopic quantum electrodynamics, Phys. Rev. B 91, 205417 (2015).
- [33] M. Bamba, K. Inomata, and Y. Nakamura, Superradiant phase transition in superconducting circuit in thermal equilibrium, arXiv:1605.01124 (2016).
- [34] B. Peropadre, D. Zueco, D. Porras, and J. J. Garcia-Ripoll, Nonequilibrium and Nonperturbative Dynamics

of Ultrastrong Coupling in Open Lines, Phys. Rev. Lett. **111**, 243602 (2013).

- [35] Y. Makhlin, G. Schön, and A. Shnirman, Quantum-state engineering with Josephson-junction devices, Rev. Mod. Phys. 73, 357 (2001).
- [36] M. H. Devoret, Quantum Fluctuations in Electrical Circuits, Les Houches, Session LXIII, (1997).
- [37] J. Koch, T. M. Yu, J. Gambetta, A. A. Houck, D. I. Schuster, J. Majer, A. Blais, M. H. Devoret, S. M. Girvin, and R. J. Schoelkopf, Charge-insensitive qubit design derived from the Cooper pair box, Phys. Rev. A 76, 042319 (2007).
- [38] J. Bourassa, J. M. Gambetta, A. A. Abdumalikov, O. Astafiev, Y. Nakamura, and A. Blais, Ultrastrong coupling regime of cavity QED with phase-biased flux qubits, Phys. Rev. A 80, 032109 (2009).
- [39] P. Nataf and C. Ciuti, Vacuum Degeneracy of a Circuit QED System in the Ultrastrong Coupling Regime, Phys. Rev. Lett. 104, 023601 (2010).
- [40] T. P. Orlando, J. E. Mooij, L. Tian, C. H. van der Wal, L. S. Levitov, S. Lloyd, and J. J. Mazo, Superconducting persistent-current qubit, Phys. Rev. B 60, 15398 (1999).
- [41] J.J. Garcia-Ripoll, B. Peropadre, and S. De Liberato, Light-matter decoupling and A2 term detection in superconducting circuits, Scientific Reports 5, 16055 (2015).
- [42] M. Malekakhlagh and H. E. Türeci, Origin and implications of an A²-like contribution in the quantization of circuit-QED systems, Phys. Rev. A 93, 012120 (2016).
- [43] P. Macha, et al., Implementation of a quantum metamaterial using superconducting qubits, Nature Commun. 5, 5146 (2104).
- [44] K. Kakuyanagi, Y. Matsuzaki, C. Deprez, H. Toida, K. Semba, H. Yamaguchi, W. J. Munro, and S. Saito, Observation of collective coupling between an engineered ensemble of macroscopic artificial atoms and a superconducting resonator, arXiv:1606.04222 (2016).
- [45] T. Holstein and H. Primakoff, Field Dependence of the Intrinsic Domain Magnetization of a Ferromagnet, Phys. Rev. 58, 1098 (1940).
- [46] Pol Forn-Diaz, private communications.