Quantum Capacities for Entanglement Networks

Shawn X Cui*, Zhengfeng Ji^{†‡}, Nengkun Yu^{‡§}, and Bei Zeng^{‡§¶}

*Department of Mathematics, University of California, Santa Barbara, CA 93106, USA

[†]Centre for Quantum Computation & Intelligent Systems, School of Software,

Faculty of Engineering and Information Technology, University of Technology, Sydney, NSW 2007, Australia

[‡]Institute for Quantum Computing, University of Waterloo, Waterloo, Ontario, N2L 3G1, Canada

[§]Department of Mathematics & Statistics, University of Guelph, Guelph, ON, N1G 2W1, Canada

[¶] Canadian Institute for Advanced Research, Toronto, Ontario, M5G 1Z8, Canada

Abstract—We discuss quantum capacities for two types of entanglement networks: Q for the quantum repeater network with free classical communication, and \mathcal{R} for the tensor network as the rank of the linear operation represented by the tensor network. We find that Q always equals \mathcal{R} in the regularized case for the same network graph. However, the relationships between the corresponding one-shot capacities Q_1 and \mathcal{R}_1 are more complicated, and the min-cut upper bound is in general not achievable. We show that the tensor network can be viewed as a stochastic protocol with the quantum repeater network, such that \mathcal{R}_1 is a natural upper bound of Q_1 . We analyze the possible gap between \mathcal{R}_1 and Q_1 for certain networks, and compare them with the one-shot classical capacity of the corresponding classical network.

Index Terms—quantum capacity, entanglement network, tensor network, network coding

I. INTRODUCTION

The study of quantum information transmission via a quantum repeater network is of both theoretical and practical relevance [1], [2], [3], [4]. Given an undirected graph G = (V, E)with a dimension function $d: E \to \mathbb{N}_{\geq 2}$ and a set of sources $S \subset V$ (resp. sinks $T \subset V$), a quantum repeater network associated to (G, d, S, T) can be viewed as an entanglement network, where each pair of connected nodes of $e \in E$ share a maximally entangled state $|\psi_e\rangle = \sum_{i=1}^{d_e} |ii\rangle/\sqrt{d_e}$. Quantum information is transmitted from some source vertex $s_i \in S$ to some sink vertex $t_j \in T$ through the network via local quantum operations and classical communications. In this work we focus on networks with one source vertex s and one sink vertex t. The general case for transmitting information from S to T reduces to this simple case by viewing all s_i/t_j as one source/sink.

Usually, the dimension d_e of the maximally entangled state $|\psi_e\rangle$ is chosen to be the same on each edge e. However, the more general case, where the d_e 's may be different, is also known to be interesting, which has demonstrated connections to the topological quantum field theory and the theory of quantum gravity [5], [6], [7], [8]. In this work, we will discuss the general case where d_e 's may be different, and show that this 'inharmony' of these dimensions may have interesting effects on the one-shot capacities of the corresponding networks.

An example of quantum repeater network is shown in Fig 1(a). The graph G has four vertices (a source s, a sink

t and two nodes n_1 , n_2), and five edges with dimensions d_i (i = 1, 2, 3, 4, 5) respectively.

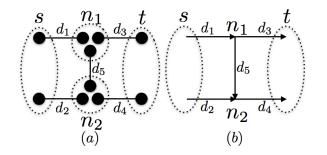


Fig. 1. (a) A repeater network with four vertices (a source s, a sink t and two nodes n_1, n_2) and five edges (each associated with a maximal entangled state of dimension d_i). (b) A corresponding quantum network with a directed graph. The directed edges represent noiseless quantum channels.

We consider the case where arbitrary quantum operations are allowed at each vertex, and classical communications are free (other kinds of quantum networks are also considered in literature, see e.g. [9] and references therein). In other words, we allow protocols given by local operations and classical communications (LOCC). The goal is then to establish maximum bipartite entanglement between S and T via LOCC. The capacities of this network can hence be defined accordingly.

Definition 1: Given the network $\mathcal{N} = (G, d, S, T)$, the one-shot capacity $\mathcal{Q}_1(\mathcal{N})$ of the quantum repeater network associated with \mathcal{N} is given by the maximum dimension d_{\max} of the maximally entangled state that can be created between S and T via LOCC. The capacity $\mathcal{Q}(\mathcal{N})$ of this network is the regularized version of $\mathcal{Q}_1(\mathcal{N})$,

$$\mathcal{Q}(\mathcal{N}) = \lim_{n \to \infty} \left[\mathcal{Q}_1(\mathcal{N}^{\boxtimes n}) \right]^{1/n}, \tag{1}$$

where $\mathcal{N}^{\boxtimes n}$ is the network (G, d^n, S, T) .

We remark that usually we should view $\log_2 \mathcal{Q}(\mathcal{N})$ ' as the capacity in terms of 'bits'. For the discussion of this work, we simply omit the 'log₂' and directly use the dimension $\mathcal{Q}(\mathcal{N})$ as the capacity.

Since we allow unlimited classical communications, the capacity Q(N) is in fact the same as any quantum network, where each maximally entangled state associated with an edge *e* is replaced by a directed quantum channel with an

arbitrarily chosen direction and this channel has the capacity to transmit a quantum state of dimension d_e [10], [11], [12], [3]. Denote by \tilde{G} a directed graph obtained from the quantum network corresponding to the quantum repeater (G, d, S, T). So \tilde{G} is the same as G when the directions are ignored. Notice that the direction of each edge does not matter for the values of $\mathcal{Q}/\mathcal{Q}_1$, since one can always reverse the direction by quantum teleportation. In other words, for any network $\tilde{\mathcal{N}} = (\tilde{G}, d, S, T)$, the quantum capacities are the same as the network $\mathcal{N} = (G, d, S, T)$. For example, one of the corresponding quantum networks of the quantum repeater network in Fig 1(a) is given in Fig 1(b), where the graph is directed arbitrarily.

For a directed graph G that corresponds to G, we also define the classical capacities C/C_1 of the network $\mathcal{N} = (\tilde{G}, d, S, T)$ as below. Different from the quantum case, the choice of directions of the edges may effect values of C/C_1 , in general.

Definition 2: Given the network $\tilde{\mathcal{N}} = (\tilde{G}, d, S, T)$, the oneshot capacity $C_1(\tilde{\mathcal{N}})$ of the classical network associated with $\tilde{\mathcal{N}}$ is given by the maximum cardinality l_{\max} of the alphabet that can be transmitted from S to T via network coding. The capacity $C(\tilde{\mathcal{N}})$ of this network is hence the regularized version of $C_1(\tilde{\mathcal{N}})$, i.e.

$$\mathcal{C}(\tilde{\mathcal{N}}) = \lim_{n \to \infty} \left[\mathcal{C}_1(\tilde{\mathcal{N}}^{\boxtimes n}) \right]^{1/n}, \qquad (2)$$

where $\tilde{\mathcal{N}}^{\boxtimes n}$ is the network (\tilde{G}, d^n, S, T) .

as follows:

Another interesting type of entanglement networks we focus on is the tensor network, which transports linear algebraic things like rank and entanglement [13], [5]. An example of the tensor network is given in Fig 2. Given a network $\mathcal{N} = (G, d, S, T)$, let $\tilde{V} = V \setminus (S \sqcup T)$, and for each $v \in V$, let $E(v) \subset E$ be the set of edges containing v. Also define V(S) = \mathbb{C}^{d_e} , and define V(T) analogously. One \otimes $e \in E(v), v \in S$ can assign a set of tensors $\mathcal{T} = \{\mathcal{T}_u : u \in \tilde{V}\}$ to \mathcal{N} , where \mathcal{T}_u is an arbitrary tensor in $\bigotimes_{i \in \mathcal{F}^{(u)}} \mathbb{C}^{d_e}$, i.e., each index of $e \in \widetilde{E}(u)$ \mathcal{T}_u corresponds to an edge containing u. Then contracting the tensors along all internal edges results in a linear map $\beta_{\mathcal{T}}: V(S) \to V(T)$. The maximal rank of β_T is considered to be the capacity of the tensor network. Explicitly, it is defined

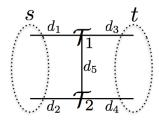


Fig. 2. A tensor network

Definition 3: The one-shot capacity $\mathcal{R}_1(\mathcal{N})$ associated with \mathcal{N} is defined to be the maximal rank of $\beta_{\mathcal{T}}$ over all tensor assignments \mathcal{T} . And similarly, the capacity $\mathcal{R}(\mathcal{N})$ is defined

as the regularized version of $\mathcal{R}_1(\mathcal{N})$, namely,

$$\mathcal{R}(\mathcal{N}) = \lim_{n \to \infty} \left[\mathcal{R}_1(\mathcal{N}^{\boxtimes n}) \right]^{1/n}.$$
 (3)

This work studies Q/Q_1 , C/C_1 , $\mathcal{R}/\mathcal{R}_1$, and their relationships.

II. THE MIN-CUT UPPER BOUND

We start from the natural upper bound for all the capacities given by the min-cut of the graph.

Definition 4: For a network $\mathcal{N} = (G, d, S, T)$ with G = (V, E) an undirected graph, a cut $C = (\tilde{S}, \tilde{T})$ is a partition $V = \tilde{S} \sqcup \tilde{T}$, such that $S \subset \tilde{S}$ and $T \subset \tilde{T}$. The min-cut, $MC(\mathcal{N})$, associated with \mathcal{N} is defined as the minimum, over all possible cuts $C = (\tilde{S}, \tilde{T})$, of the value

 $\prod_{(u,v)\in E, u\in\tilde{S}, v\in\tilde{T}} d_{(u,v)}.$

Similarly, for a network $\tilde{\mathcal{N}} = (\tilde{G}, d, S, T)$ with $\tilde{G} = (V, E)$ a directed graph, $MC(\tilde{\mathcal{N}})$ is defined in the same way as the undirected case except in the product above one only considers directed edges.

It is obvious that for any directed graph \tilde{G} corresponding to the undirected G, $MC(\tilde{\mathcal{N}}) \leq MC(\mathcal{N})$. And there always exists some \tilde{G} , which may have directed cycles, such that $MC(\tilde{\mathcal{N}}) = MC(\mathcal{N})$. One such simple possibility is that we choose every edge of \tilde{G} to be 'bidirectional' (which essentially corresponds to a directed cycle of length 2).

Given the network $\tilde{\mathcal{N}} = (\tilde{G}, d, S, T)$, it is well known that $\mathcal{C}_1(\tilde{\mathcal{N}})$ is upper bounded by the min-cut $\mathrm{MC}(\tilde{\mathcal{N}})$ of the graph. That is, $\mathcal{C}_1(\tilde{\mathcal{N}}) \leq \mathrm{MC}(\tilde{\mathcal{N}})$. And this upper bound is achievable for \mathcal{C} , i.e. $\mathcal{C}(\tilde{\mathcal{N}}) = \mathrm{MC}(\tilde{\mathcal{N}})$, which is given by the famous max-flow/min-cut theorem [14], [15], [16], [17].

For the quantum network, one also naturally has $Q_1(\mathcal{N}) \leq MC(\mathcal{N})$, for both directed and undirected graphs. It is also known that for any directed acyclic graph, there is a quantum network coding protocol that simulates the classical network coding protocol on the same network [18], [19], [20], [21]. This then gives $Q(\mathcal{N}) \geq MC(\tilde{\mathcal{N}})$ for all directed acyclic graph \tilde{G} such that $\tilde{\mathcal{N}} = (\tilde{G}, d, S, T)$.

Similarly, it is straightforward to show that \mathcal{R}_1 is also upper bounded by the min-cut of the graph, i.e., $\mathcal{R}_1(\mathcal{N}) \leq \mathrm{MC}(\mathcal{N})$. It is known that under certain circumstances, this upper bound is not achievable by \mathcal{R}_1 [5]. That is, there exists some network \mathcal{N}_0 , such that $\mathcal{R}_1(\mathcal{N}_0)$ is strictly smaller than $\mathrm{MC}(\mathcal{N}_0)$. It remains open whether $\mathrm{MC}(\mathcal{N})$ is achievable by $\mathcal{R}(\mathcal{N})$. We show $\mathrm{MC}(\mathcal{N})$ is indeed also achievable by tensor networks, as given by the following theorem.

Theorem 5:

$$\mathcal{R}(\mathcal{N}) = \mathrm{MC}(\mathcal{N}) \tag{4}$$

Proof: To prove this theorem, we begin with the following observations:

1. For two networks $\mathcal{N}_l = (G, d^{(l)}, S, T), \mathcal{N}_u = (G, d^{(u)}, S, T)$ with the same underline graph but different dimension functions satisfying $d^{(l)} \leq d^{(u)}$ for all edges, we have $\mathcal{R}_1(\mathcal{N}_l) \leq \mathcal{R}_1(\mathcal{N}_u)$, and $\mathrm{MC}(\mathcal{N}_l) \leq \mathrm{MC}(\mathcal{N}_u)$.

2. MC(\mathcal{N}) is multiplicative, that is MC(\mathcal{N}) = MC($\mathcal{N}^{\boxtimes n}$)^{1/n}.

3. $\mathcal{R}_1(\mathcal{N}) = \mathrm{MC}(\mathcal{N})$ if the dimension on each edge is a power of some fixed integer r. This is Theorem 5.2 of [5].

For any integer n > 0 and a quantum network $\mathcal{N} = (G, d, S, T)$, we define two other networks $\mathcal{N}_l = (G, d^{(l)}, S, T)$, $\mathcal{N}_u = (G, d^{(u)}, S, T)$ corresponding to the network $\mathcal{N}^{\boxtimes n}$, with $d_e^{(l)} = 2^{\lfloor n \log_2 d_e \rfloor}$, $d_e^{(u)} = 2^{\lceil n \log_2 d_e \rceil}$ for any edge e. According to the first and the third observation, we have

$$MC(\mathcal{N}_l) = \mathcal{R}_1(\mathcal{N}_l) \le \mathcal{R}_1(\mathcal{N}^{\boxtimes n}) \le \mathcal{R}_1(\mathcal{N}_u)$$

= MC(\mathcal{N}_u). (5)

On the other hand, notice that $d_e^{(l)} \ge d_e^n/2$ and $d_e^{(u)} \le 2d_e^n$ for any edge e. Then,

$$2^{-c_1} \operatorname{MC}(\mathcal{N}^{\boxtimes n}) \leq \operatorname{MC}(\mathcal{N}_l) \leq \mathcal{R}_1(\mathcal{N}^{\boxtimes n})$$
$$\leq \operatorname{MC}(\mathcal{N}_u) \leq 2^{c_2} \operatorname{MC}(\mathcal{N}^{\boxtimes n}), \quad (6)$$

where c_1 and c_2 are the number of edges in the min cut of \mathcal{N}_l and $\mathcal{N}^{\boxtimes n}$, respectively, which are both bounded above by the total number of edges of \mathcal{N} .

Then we can conclude that,

$$2^{-c_1} \operatorname{MC}(\mathcal{N}^{\boxtimes n}) \le \mathcal{R}_1(\mathcal{N}^{\boxtimes n}) \le 2^{c_2} \operatorname{MC}(\mathcal{N}^{\boxtimes n}).$$
(7)

That is,

$$\lim_{n \to \infty} 2^{-c_1/n} \operatorname{MC}(\mathcal{N}) \leq \lim_{n \to \infty} \left[\mathcal{R}_1(\mathcal{N}^{\boxtimes n}) \right]^{1/n} \leq \lim_{n \to \infty} 2^{c_2/n} \operatorname{MC}(\mathcal{N}).$$
(8)

Therefore,

$$\mathcal{R}(\mathcal{N}) = \mathrm{MC}(\mathcal{N}) \tag{9}$$

The following observation clarifies the relation between the quantum repeater network and the tensor network.

Lemma 6: For any network \mathcal{N} , the tensor network is a stochastic local operation assisted by classical communication (SLOCC) protocol with the quantum repeater network.

Proof: Notice that for any network $\mathcal{N} = (G, d, S, T)$, the tensor network can be obtained from a rank one projection Π_i at each internal node n_i (vertex of G that is not a source or a sink), which is given by the so-called 'projective entanglement pairs' (PEPS) representation of tensor networks [22]. Each rank one projection Π_i can be viewed as a local measurement with two outcomes $\{\Pi_i, I - \Pi_i\}$, where I is the identity operator, with finite probability to obtain the measurement outcome Π_i . This then corresponds to an SLOCC protocol.

Theorem 7: For any network \mathcal{N} , we have

$$\mathcal{Q}_1(\mathcal{N}) \le \mathcal{R}_1(\mathcal{N}). \tag{10}$$

And hence $\mathcal{Q}(\mathcal{N}) \leq \mathcal{R}(\mathcal{N})$.

Proof: We need to show some kind of converse of Lemma 6. If the one-shot capacity of the network is $Q_1(\mathcal{N}) = r$, then there is an LOCC protocol that can distill a maximally

entangled state of rank r between the source and sink. The stochastic version of such an LOCC protocol can be given by a linear transformation on each node [23]. Since the output is a maximally entangled state, the SLOCC can then be realized by a rank one projection on each node, which corresponds to a tensor network as given by Lemma 6.

We remark that a combination of the above theorem and results from [24] gives rise to an alternative proof of the statement in Theorem 5.

Another viewpoint on Theorem 5 is to think about network coding as a protocol of measurement-based quantum computation [18], which can then be realized as a tensor network [25].

III. ONE-SHOT CAPACITIES

The inequality $\mathcal{R}_1(\mathcal{N}) \leq \mathrm{MC}(\mathcal{N})$ is known to be strict for some tensor networks. For instance, see the tensor network in Fig. 2 with $d_1 = d_4 = 5, d_2 = d_3 = 3, d_5 = 2$. In this network, $\mathrm{MC}(\mathcal{N}) = 15$, but $\mathcal{R}_1(\mathcal{N}) = 14$, [5].

Thus the min-cut upper bound $MC(\mathcal{N})$ is in general not achievable by the one-shot capacity $\mathcal{R}_1(\mathcal{N})$ of tensor networks. Theorem 7 then indicates that $MC(\mathcal{N})$ is also in general not achievable by the one-shot capacity $\mathcal{Q}_1(\mathcal{N})$ of quantum repeater networks.

It remains open if it is always true that $Q_1(\mathcal{N}) = \mathcal{R}_1(\mathcal{N})$. We discuss the possible gap between them in this section. Before doing so, we first discuss how to simulate the classical network coding protocol for directed graphs with directed cycles.

A. Directed graph with directed cycles

If the directed graph \tilde{G} has cycles of length 2, with some d_i being a composite number, there is a way to change the quantum repeater network into an equivalent network with directed acyclic graph by separating the vertices with cycles. To demonstrate our idea, we use the network given in Fig 1(a) as an example, which can be naturally generalized to other cases for directed graphs with directed cycles of length 2.

As demonstrated in Fig 3, where $d_5 = d_5^a d_5^b$ for some $d_5^a > 1$, $d_5^b > 1$, we can split each node (e.g. n_1) into two nodes that are connected by a maximally entangled state with infinite dimension (i.e., the two nodes can transfer information from one to the other as they are essentially one node). Since $d_5 = d_5^a d_5^b$, we can then think that one connection of n_1 and n_2 is a maximally entangled state with dimension d_5^a and the other of n_1 and n_2 is a maximally entangled state with dimension d_5^a .

In terms of quantum networks, one of the equivalent networks is shown in Fig. 4. Again, since we allow unlimited classical communications between nodes, the choices of the direction of the edge with dimension d_5^a and the edge with dimension d_5^b are in fact arbitrary. For example, the network shown in Fig. 4(a) is equivalent to the network shown in Fig. 4(b), which corresponds to a graph with a cycle (between the nodes n_1 and n_2).

In case of quantum networks, different choices of the edge directions are all equivalent. However, this does have an effect

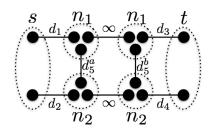


Fig. 3. An equivalent repeater network of Fig. 1(a) with $d_5^a d_5^b = d_5$. Each node $(n_1 \text{ or } n_2)$ is split into two nodes that are connected by a maximally entangled state with infinite dimension. The left two nodes of n_1 and n_2 are connected by a maximally entangled state with dimension d_5^a . The right two nodes of n_1 and n_2 are connected by a maximally entangled state with dimension d_5^b .

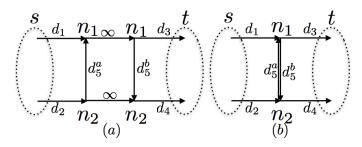


Fig. 4. (a) One of the equivalent networks of Fig. 3, where the the arrow direction of the edge with dimension d_5^a is chosen to be up, and the the arrow direction of the edge with dimension d_5^b is chosen to be down. (b) An equivalent network of (a), which corresponds to a graph with cycle (between the notes n_1 and n_2 .

in the corresponding classical network for the capacities $C(\tilde{N})$ and $C_1(\tilde{N})$, as we will discuss below. Since the graph of the network in Fig. 4(b) has a directed cycle of length 2, Fig. 4(a) demonstrates a way to transform it into an equivalent network with an acyclic graph. This then provides a general method to transform networks with directed graphs (with cycles of length 2) into networks with directed acyclic graphs.

As an example, we consider the quantum repeater network given by Fig. 1(a). The corresponding tensor network is given by Fig. 2. For this network $\mathcal{N} = (G, d, S, T)$, where d is given by the five dimensions d_i (i = 1, 2, 3, 4, 5), we fix $d_1 = d_4 = 2$ and $d_2 = d_3 = 3$. So the only variable left is d_5 , and we denote the corresponding network by \mathcal{N}_{d_5} .

Notice that in fact $MC(\mathcal{N}_{d_5}) = 6$ for all $d_5 > 1$. And it is obvious that $\mathcal{Q}_1(\mathcal{N}_6) = 6$, which achieves the min-cut upper bound.

Based on the discussion of the relations between acyclic/cyclic networks, we can show that in fact we only need $d_5 = 4$ to achieve the upper bound, as shown in the following theorem.

Theorem 8:

$$\mathcal{Q}_1(\mathcal{N}_4) = 6. \tag{11}$$

Proof: We use the equivalent network \tilde{N}_4 in Fig. 4(a), where $d_5^a = d_5^b = 2$. Since the corresponding directed graph $\tilde{\mathcal{N}}_4$ is acyclic, we have $\mathcal{Q}_1(\mathcal{N}_4) = \mathcal{C}_1(\tilde{\mathcal{N}}_4)$. So we only need to find a classical network coding protocol that realizes $\mathcal{C}_1(\tilde{\mathcal{N}}_4) = 6$.

We have the classical protocol as follows. We denote the alphabet to be input into the channel labeled by d_1 as $\{0, 1\}$, and the alphabet to be input into the channel labeled by d_2 as $\{0, 1, 2\}$. Recall that $d_1 = d_4 = 2$, $d_2 = d_3 = 3$, and $d_5 = 4$.

Now at the node n_2 with arrow up, we transmit one bit information from n_2 to n_1 depending on whether the input to the edge d_2 is 0/1 or 2. If it is 0/1, the node n_2 sends 0 to n_1 through d_5^a , and both nodes n_1 and n_2 send their input to t. If it is 2, then the node n_2 sends 1 to n_1 through d_5^a , node n_1 sends 2 to t, and at the node n_1 with arrow down, one bit of information is transmitted from node n_1 to node n_2 depending on the input to the edge d_1 . If the input is 0, node n_2 sends 0 to t; if the input is 1, node n_2 sends 1 to t.

We remark that the classical network coding protocol that achieves the min-cut upper bound as given in the proof above depends heavily on the fact that the network of Fig. 4(a) has a cycle. It is straightforward to check that any acyclic graph with $d_5 = 4$, cannot achieve $C_1(\tilde{\mathcal{N}}_4) = 6$. In fact, it is even not possibly achievable by any acyclic graph with $d_5 > 4$, although the quantum network $Q_1(\mathcal{N}_4) = 6$ holds since the directions of the arrows do not matter in the quantum case. This reveals a subtle difference between C_1 and Q_1 .

B. The gap between $Q_1(\mathcal{N})$ and $\mathcal{R}_1(\mathcal{N})$

To study the gap between $Q_1(N)$ and $\mathcal{R}_1(N)$, we consider the networks \mathcal{N}_2 and \mathcal{N}_3 .

Lemma 9:

$$\mathcal{R}_1(\mathcal{N}_{d_5}) = 6 \tag{12}$$

for all $d_5 > 1$.

Proof: For $d_5 = 2$, this can be verified by direct calculations. Then the statement for the general case $d_5 \ge 2$ follows as a consequence.

However, there are indeed gaps between Q_1 and \mathcal{R}_1 , for some of the networks \mathcal{N}_{d_5} , as given by the following theorem. *Theorem 10:*

$$\mathcal{Q}_1(\mathcal{N}_2) = \mathcal{Q}_1(\mathcal{N}_3) = 5. \tag{13}$$

Proof: We first show that there exists a directed graph \hat{G} , such that $C_1(\tilde{\mathcal{N}}_2) = 5$. We choose the directed graph to be the one in Fig. 4(b) with $d_5^a = d_5 = 2$, and $d_5^b = 1$. That is, the direction of the edge d_5 is up. Now we denote the alphabet to be input into the channel labeled by d_1 as $\{0, 1\}$, and the alphabet to be input into the channel labeled by d_2 as $\{0, 1, 2\}$.

We then show that the input pairs of $\{(0,0), (0,1), (1,0), (1,1), (0,2)\}$ can be transmitted from the source to the sink, via the following protocol. At the node n_2 , we transmit one bit information from n_2 to n_1 depending on whether the input to the edge d_2 is 0/1 or 2. If it is 0/1, the node n_2 sends 0 to n_1 through d_5 , both nodes n_1 and n_2 send whatever input to t. If it is 2, then the node n_2 sends 1 to n_1 through d_5 , 0 to t, and node n_1 sends 2 to t.

This shows that $Q_1(\mathcal{N}_3) \geq Q_1(\mathcal{N}_2) \geq 5$. That $Q_1(\mathcal{N}_3)$ cannot go above 5 can be verified by computer searches.

IV. The Network (G, kd, S, T)

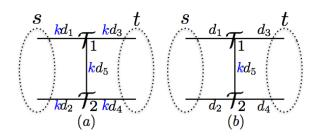
The following conjecture is given in [5].

Conjecture 11: For any tensor network $\mathcal{N} = (G, d, S, T)$, denote by $\mathcal{N}^{\odot k}$ the network (G, kd, S, T). Then

$$\mathcal{R}_1(\mathcal{N}^{\odot k}) = \mathrm{MC}(\mathcal{N}^{\odot k}), \tag{14}$$

for sufficiently large k > 0.

In this section, we show that Conjecture 11 holds for the network given by Fig. 2, for arbitrary choices of d_1, d_2, d_3, d_4 and $d_5 > 1$. First, notice that the tensor network corresponding to $\mathcal{N}^{\odot k}$ is given in Fig. 5(a). We then show that it can be reduced to the tensor network as given in Fig. 5(b).



(a) Multiplying every edge of Fig. 1(a) by a factor k. (b) The Fig. 5. equivalent tensor network of Fig. 6(b).

To see how this works, consider the equivalent quantum repeater network of Fig. 5(a), which is shown in Fig. 6(a). Now consider a quantum teleportation protocol for two qudits, each of dimension k, from the source s to the sink t. Now we teleport the first qudit from s to t by the upper two maximally entangled states. Similarly, we teleport the second qudit from s to t by the lower two maximally entangled states. We are then left with a quantum repeater network as given in Fig. 6(b).

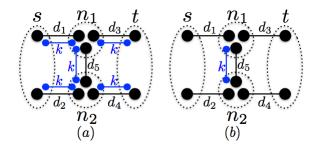


Fig. 6. (a) The equivalent quantum repeater network of Fig. 5(a). (b) The equivalent quantum repeater network of Fig. 5(b).

Since quantum teleportation is an LOCC protocol, it can surely be realized by an SLOCC protocol. Therefore, for the tensor network of Fig. 5(a), we can transmit rank k^2 from s to t, with the residual network shown in Fig. 5(b). For this tensor network with any given d_1, d_2, d_3, d_4 , sufficiently large k will hence make the min-cut upper bound achievable by \mathcal{R}_1 , based on a similar method as discussed in Sec. III-A. Tensoring the two pieces together, we see that the original network achieves the min-cut upper bound.

Although the idea discussed above does not seem to suffice for proving Conjecture 11 in the most general cases, it may still be useful to study this conjecture for some other networks. We leave this as future work.

V. ACKNOWLEDGEMENT

ZJ and NY's research is supported by NSERC, NSERC DAS, CRC, and CIFAR. BZ is supported by NSERC. Most of the present work was done through discussions among the authors via the interactive platform SciChat (www.scichat.com).

REFERENCES

- [1] H.-J. Briegel, W. Dür, J. I. Cirac, and P. Zoller, "Quantum repeaters: The role of imperfect local operations in quantum communication," Physical Review Letters, vol. 81, no. 26, p. 5932, 1998.
- [2] H. J. Kimble, "The quantum internet," Nature, vol. 453, no. 7198, pp. 1023-1030, 2008.
- T. Satoh, F. Le Gall, and H. Imai, "Quantum network coding for quantum [3] repeaters," Physical Review A, vol. 86, no. 3, p. 032331, 2012.
- [4] L.-M. Duan and C. Monroe, "Colloquium: Quantum networks with trapped ions," Reviews of Modern Physics, vol. 82, no. 2, p. 1209, 2010.
- S. X. Cui, M. H. Freedman, O. Sattath, R. Stong, and G. Minton, [5] "Quantum max-flow/min-cut," arXiv preprint arXiv:1508.04644, 2015.
- [6] S. Ryu and T. Takayanagi, "Holographic derivation of entanglement entropy from the anti-de sitter space/conformal field theory correspondence," Physical review letters, vol. 96, no. 18, p. 181602, 2006.
- M. Headrick, V. E. Hubeny, A. Lawrence, and M. Rangamani, "Causality [7] & holographic entanglement entropy," Journal of High Energy Physics, vol. 2014, no. 12, pp. 1-36, 2014.
- [8] P. Hayden, S. Nezami, X.-L. Qi, N. Thomas, M. Walter, and Z. Yang, "Holographic duality from random tensor networks," arXiv:1601.01694, 2016.
- [9] H. Nishimura, "Quantum network coding and the current status of its studies," in Information Theory and its Applications (ISITA), 2014 International Symposium on. IEEE, 2014, pp. 331-334.
- [10] M. Hayashi, K. Iwama, H. Nishimura, R. Raymond, and S. Yamashita, Quantum network coding. Springer, 2007.
- [11] D. Leung, J. Oppenheim, and A. Winter, "Quantum network communication-the butterfly and beyond," Information Theory, IEEE Transactions on, vol. 56, no. 7, pp. 3478-3490, 2010.
- [12] A. Jain, M. Franceschetti, and D. A. Meyer, "On quantum network coding," Journal of Mathematical Physics, vol. 52, no. 3, p. 032201, 2011.
- [13] R. B. Bauer, "Tensor network states," Ph.D. dissertation, ETH ZURICH, 2011.
- [14] R. Ahlswede, N. Cai, S.-Y. R. Li, and R. W. Yeung, "Network information flow," Information Theory, IEEE Transactions on, vol. 46, no. 4, pp. 1204-1216, 2000.
- [15] E. Lawler, "4.5. combinatorial implications of max-flow min-cut theorem, 4.6. linear programming interpretation of max-flow min-cut theorem." Dover, 2001, pp. 117-120.
- [16] C. Papadimitriou and K. Steiglitz, "4.5. combinatorial implications of max-flow min-cut theorem, 4.6. linear programming interpretation of max-flow min-cut theorem." Dover, 1998, p. 120C128. V. Vazirani, "12. introduction to lp-duality," 2004, pp. 93–100.
- [17]
- N. de Beaudrap and M. Roetteler, "Quantum linear network coding as [18] one-way quantum computation," arXiv preprint arXiv:1403.3533, 2014.
- [19] H. Kobayashi, F. Le Gall, H. Nishimura, and M. Rötteler, "General scheme for perfect quantum network coding with free classical communication," in Automata, Languages and Programming. Springer, 2009, pp. 622-633.
- [20] -, "Perfect quantum network communication protocol based on classical network coding," in Information Theory Proceedings (ISIT), 2010 IEEE International Symposium on. IEEE, 2010, pp. 2686-2690.
- "Constructing quantum network coding schemes from classical [21] nonlinear protocols" in Information Theory Proceedings (ISIT) 2011 IEEE International Symposium on. IEEE, 2011, pp. 109-113.
- [22] F. Verstraete, V. Murg, and J. I. Cirac, "Matrix product states, projected entangled pair states, and variational renormalization group methods for quantum spin systems," Advances in Physics, vol. 57, no. 2, pp. 143-224, 2008.
- [23] W. Dür, G. Vidal, and J. I. Cirac, "Three qubits can be entangled in two inequivalent ways," Physical Review A, vol. 62, no. 6, p. 062314, 2000.

- [24] J. A. Smolin, F. Verstraete, and A. Winter, "Entanglement of assistance and multipartite state distillation," *Phys. Rev. A*, vol. 72, p. 052317, Nov 2005. [Online]. Available: http://link.aps.org/doi/10.1103/PhysRevA.72. 052317
- [25] D. Gross, J. Eisert, N. Schuch, and D. Perez-Garcia, "Measurementbased quantum computation beyond the one-way model," *Physical Review A*, vol. 76, no. 5, p. 052315, 2007.