One Thousand New Dwarf Novae from the OGLE Survey

P. Mróz¹, A. Udalski¹, R. Poleski^{1,2}, P. Pietrukowicz¹, M. K. Szymański¹, I. Soszyński¹, Ł. Wyrzykowski¹, K. Ulaczyk^{1,3}, S. Kozłowski¹ and J. Skowron¹

¹ Warsaw University Observatory, Al. Ujazdowskie 4, 00-478 Warsaw, Poland e-mail: pmroz@astrouw.edu.pl

² Department of Astronomy, Ohio State University, 140 W. 18th Ave., Columbus, OH 43210, USA

³Department of Physics, University of Warwick, Coventry CV4 7AL, UK

Received Month Day, Year

ABSTRACT

We present one of the largest collections of dwarf novae (DNe) containing 1091 objects that have been discovered in the long-term photometric data from the Optical Gravitational Lensing Experiment (OGLE) survey. They were found in the OGLE fields toward the Galactic bulge and the Magellanic Clouds. We analyze basic photometric properties of all systems and tentatively find a population of DNe from the Galactic bulge. We identify several dozen of WZ Sge-type DN candidates, including two with superhump periods longer than 0.09 d. Other interesting objects include SU UMa-type stars with "early" precursor outbursts or a Z Cam-type star showing outbursts during standstills. We also provide a list of DNe which will be observed during the K2 Campaign 9 microlensing experiment in 2016. Finally, we present the new OGLE-IV real-time data analysis system: CVOM, which has been designed to provide continuous real time photometric monitoring of selected CVs.

Key words: novae, cataclysmic variables

1. Introduction

Dwarf nova (DN) outbursts are one of the most common groups of Galactic transients. They are caused by instabilities in accretion disks in cataclysmic binary systems (CVs, *e.g.*, Warner 1995). During outbursts that last from a few to several days, DNe can increase their brightness by 8 mag. Outbursts recur on time scales from days to several years. Properties of DN outbursts (frequency, amplitude, duration, etc.) depend on physical parameters of the underlying binary, such as orbital period, mass-transfer rate, or magnetic field of the white dwarf. Thus, if one wants to unravel statistical properties of CV population, a large sample of objects with well-defined selection criteria is necessary.

Vol. 58

For many years, however, such a sample was not present. Most of the known objects were relatively close (and bright) or had large outburst amplitudes. A large number of transients, including DNe, is recently announced by large-scale sky surveys, such as the Catalina Real-time Transient Survey (CRTS, Drake *et al.* 2009, 2014), the Panoramic Survey Telescope and Rapid Response System (PanSTARRS, Hodapp *et al.* 2004), the Intermediate Palomar Transient Factory (iPTF, Kulkarni 2013), or the All-Sky Automated Survey for Supernovae (ASAS-SN, Shappee *et al.* 2014). However, because of technical and seeing limitations those surveys cannot observe the densest regions of the Galactic disk and bulge, where the majority of observable CVs is believed to be located.

The Optical Gravitational Lensing Experiment (OGLE, Udalski *et al.* 2015) is one of the largest sky variability surveys. During its fourth phase (OGLE-IV, since 2010), an area of over 3500 square degrees (the Galactic bulge and disk, the Magellanic System) is regularly monitored. Up to now, dozens of CVs were reported from the OGLE-II data (Cieslinski *et al.* 2003) and the OGLE-III Galactic disk fields (Mróz *et al.* 2013). Poleski *et al.* (2011) presented the study of three systems located in the high-cadence OGLE-IV fields. In this paper we present one of the largest uniform samples of DN candidates which were detected in the OGLE photometric data up to 2013 December 31st. The time span of analyzed OGLE observations is up to twenty years and the cadence as short as twenty minutes. We analyze the basic properties of these systems (outburst frequency, amplitude, duration, orbital and superhump periods etc.), and present several intriguing objects. We also provide a list of CVs which will be observed during the K2 Campaign 9 microlensing experiment in 2016.

2. Data

Photometric data that were analyzed in this paper were collected in the course of two phases of the OGLE survey: OGLE-III (2001-2009, Udalski *et al.* 2008) and OGLE-IV (since 2010, Udalski *et al.* 2015). Additionally, light curves of several dozens of objects are supplemented by photometry from the OGLE-I (1992-1995, Udalski *et al.* 1992) and OGLE-II (1997-2000, Udalski *et al.* 1997). For thirty objects our photometry spans over twenty years. The cadence of observations varies from 20 min in the central Galactic bulge regions to 2–5 d in the Magellanic Clouds. The majority of measurements were taken through the *I*-band filter, closely resembling that of the standard Cousins system. The photometry was carried out with the Difference Image Analysis (DIA) algorithm (Alard and Lupton 1998, Woźniak 2000). The photometry of faint objects was improved by re-determining their centroids on the subtracted images and then re-reducing the data with the standard pipeline. For some faint objects in crowded fields, there might a small (up to 0.1-0.2 mag) systematic shift between photometry from different phases of the project, which is likely caused by different blending on the reference images. The photometry

etry reaches $I \approx 20.5 - 21.7$ mag, depending on the stellar crowding of the field.

2.1. Sample Selection

The final sample consists of 1059 objects in the Galactic bulge fields and 32 stars located toward the Magellanic System (the latter stars belong to the Milky Way, DNe from the Magellanic Clouds would be much fainter). They were selected using two methods. 789 stars were detected as DN candidates by the Early Warning System (EWS, Udalski 2003) which has been used for the detection of microlensing events. DN outbursts are easily distinguishable from microlensing events because they brighten faster and sharper than the fading part. However, DNe with frequent outbursts cannot be detected by the EWS. Hence, we additionally analyzed light curves of all objects from the OGLE Galactic bulge and Magellanic Clouds' fields with an algorithm presented in Mróz *et al.* (2013). In short, we searched for brightenings by at least 1.0 mag for at least three consecutive nights and the selected candidates were visually inspected. We found 679 DNe (377 were identified both by the above algorithm and the EWS). In Table 1, we present basic parameters of all DN candidates (the full table is available online). Exemplary light curves are shown in Fig. 1.

We cross-matched our list with the International Variable Star Index (VSX) database (Watson 2006): 98 objects were previously known, most ($\approx 80\%$) of which were discovered in data from the MACHO (Cieslinski *et al.* 2004) and OGLE (Cieslinski *et al.* 2003, Poleski *et al.* 2011, Udalski *et al.* 2012) surveys. A few other systems were listed in Downes *et al.* (2001) catalog. The complete list of cross-identifications and references is available online.

2.2. Online Data

The final long-term *I*-band light curves of all of the objects presented in this paper are available to the astronomical community from the OGLE Internet Archive:

http://ogle.astrouw.edu.pl ftp://ftp.astrouw.edu.pl/ogle/ogle4/OCVS/CV/

The objects are arranged according to increasing right ascension¹ and named as OGLE-BLG-DN-NNNN (stars in the Galactic bulge fields) or OGLE-MC-DN-NNNN (stars toward the Magellanic Clouds), where NNNN is a consecutive number.

The real-time photometry of selected objects brighter than $I_{\text{max}} < 17$ mag will be available via the OGLE Cataclysmic Variable Monitoring System (see Section 6).

¹With the exception of OGLE-BLG-DN-0001, OGLE-BLG-DN-0002, and OGLE-BLG-DN-0003, which were previously reported by Poleski *et al.* (2011).

Tabl	e 1
------	-----

OGLE DN candidates (first 25 objects).

Name	RA	Decl.	Field	Star ID	Field	Star ID	Field	Star ID	Imax	ΔI	ν_{obs}	$\langle D \rangle$
	J2000.0	J2000.0	(OGLE-IV)	(OGLE-IV)	(OGLE-III)	(OGLE-III)	(OGLE-II)	(OGLE-II)	[mag]	[mag]	$[yr^{-1}]$	[d]
OGLE-BLG-DN-0001	17 ^h 53 ^m 10.04	-29°21′20.″4	BLG501.27	190803	BLG195.7	36348	-	-	15.71	2.65	3.89	10.3
OGLE-BLG-DN-0002	17 ^h 53 ^m 18 ^s 72	-29°17′17.″5	BLG501.27	145001	BLG195.7	145559	-	-	16.18	2.53	0.49	14.4
OGLE-BLG-DN-0003	17 ^h 56 ^m 07 ^s 29	-27°48′47.′′4	BLG504.23	109722	-	-	-	-	16.06	2.17	0.38	16.3
OGLE-BLG-DN-0004	17 ^h 13 ^m 59.69	-29°20′00″0	BLG617.32	35044	BLG363.4	84924	-	-	18.69	1.54	3.15	9.2
OGLE-BLG-DN-0005	17 ^h 14 ^m 11.52	-29°29′43″0	BLG617.24	23320	BLG363.3	90335	-	-	17.73	3.02	7.32	6.9
OGLE-BLG-DN-0006	17 ^h 14 ^m 37.09	-29°37′19.″4	BLG617.23	23N	-	-	-	-	18.02	2.17	3.31	9.1
OGLE-BLG-DN-0007	17 ^h 14 ^m 42 ^s .64	-29°43′45″1	BLG617.14	58505	BLG363.2	23794	-	-	14.34	2.40	0.48	50.0
OGLE-BLG-DN-0008	17 ^h 15 ^m 48.83	-29°31′10.″9	BLG617.21	114347	-	-	-	-	17.19	2.32	6.61	5.4
OGLE-BLG-DN-0009	17 ^h 16 ^m 02 ^s 98	-29°10′10″1	BLG617.29	55358	BLG359.8	118520	-	-	16.47	1.67	0.73	16.0
OGLE-BLG-DN-0010	17 ^h 17 ^m 17. ^s 93	-29°50′25.″2	BLG617.10	75166	BLG362.1	56666	-	-	18.07	1.96	1.84	12.6
OGLE-BLG-DN-0011	17 ^h 17 ^m 26.03	-28°33′25.″1	BLG616.10	55156	-	-	-	-	17.75	2.53	7.61	8.6
OGLE-BLG-DN-0012	17 ^h 21 ^m 19 ^s 07	-30°04′25″0	BLG615.16	86358	-	-	-	-	17.46	2.43	11.88	7.2
OGLE-BLG-DN-0013	17 ^h 22 ^m 01 ^s 55	-29°18′43″0	BLG615.32	93733	-	-	-	-	17.14	3.04	12.62	6.4
OGLE-BLG-DN-0014	17 ^h 24 ^m 59 ^s 44	-30°06′39‼3	BLG615.11	79005	-	-	-	-	18.66	1.89	3.73	12.7
OGLE-BLG-DN-0015	17 ^h 25 ^m 00 ^s 02	-29°21′29.″2	BLG615.28	96289	BLG331.2	156662	-	-	18.73	0.76	3.01	9.7
OGLE-BLG-DN-0016	17 ^h 25 ^m 52 ^s 71	-29°56′12.″7	BLG615.10	49978	-	-	-	-	15.84	2.82	22.76	7.6
OGLE-BLG-DN-0017	17 ^h 26 ^m 21 ^s 17	-28°15′58.″0	BLG614.26	58992	-	-	-	-	14.72	2.40	10.18	6.1
OGLE-BLG-DN-0018	17 ^h 26 ^m 28. ^s 16	-29°24′49.′′3	BLG615.26	74186	-	-	-	-	18.20	0.81	2.60	9.0
OGLE-BLG-DN-0019	17 ^h 26 ^m 53 ^s 38	-30°15′16.″4	BLG615.01	15248	-	-	-	-	15.59	3.67	0.60	14.1
OGLE-BLG-DN-0020	17 ^h 26 ^m 59 ^s 81	-29°07′58.″5	BLG613.25	99667	-	-	-	-	15.57	0.58	0.37	7.8
OGLE-BLG-DN-0021	17 ^h 27 ^m 02 ^s 77	-40°09′12″1	-	-	BLG200.1	26109	BUL_SC47	334377	17.43	4.48	1.73	18.7
OGLE-BLG-DN-0022	17 ^h 27 ^m 52.65	-29°48′38.″3	BLG613.07	38625	-	-	-	-	17.37	2.51	0.37	19.9
OGLE-BLG-DN-0023	17 ^h 28 ^m 04.58	-27°43′04.″3	BLG612.24	68N	-	-	-	-	18.25	1.94	7.11	6.8
OGLE-BLG-DN-0024	17 ^h 28 ^m 50 ^s 69	-27°24′14.″4	BLG612.31	13827	-	-	-	-	18.75	1.53	1.12	15.4
OGLE-BLG-DN-0025	17 ^h 29 ^m 03.05	-29°30′57.″3	BLG613.13	409N	-	-	-	-	17.81	2.39	0.37	24.6

The full table is available online. For each object, we list designation (Col. 1), equatorial coordinates (for the epoch J2000.0, Cols. 2-3), OGLE database identifiers (Cols.

4-9), peak magnitude I_{max} (Col. 10), amplitude ΔI of outbursts (Col. 11), outburst frequency v_{obs} (Col. 12), and mean outburst duration $\langle D \rangle$ (Col. 13).

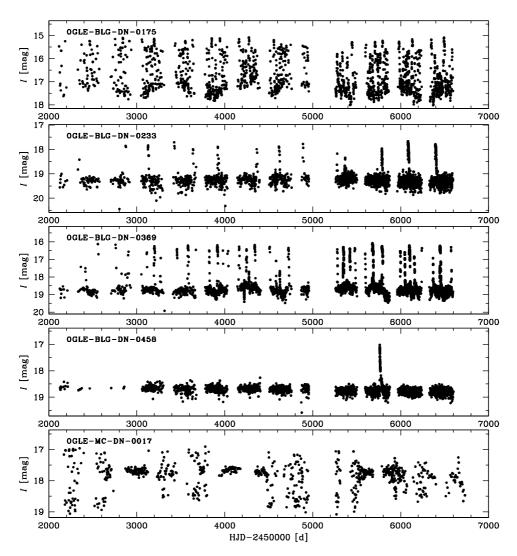


Fig. 1. Examples of long-term light curves of dwarf novae.

3. Results

First, we have to address the question of purity of our sample. Because outbursts are generally well-covered (from a few to several dozen data points per outburst) and DNe have characteristic light curves, the chance of misclassification is small. However, our classification might be ambiguous for faint, low-amplitude objects that have sparse temporal sampling, but their number does not exceed 5–10 per cent of the total sample. There are several transient classes that may contaminate this collection:

- extragalactic transients (supernovae, AGNs, etc.): they are generally not expected at low Galactic latitudes, because of crowding and high interstellar reddening, although we have seen a few bright supernovae (*I* ≈ 17 mag at the peak) at |*b*| ≤ 5°;
- classical novae: bright and easy to distinguish, although some distant and/or heavily reddened (fainter than ≈ 18 mag at the peak) novae might have been mistaken with DNe;
- X-ray binaries: amplitudes of optical outbursts can reach up to a few magnitudes (*e.g.*, Chen *et al.* 1997);
- young stars: which show a wide range of light curve amplitudes and morphologies, including quasi-periodic outbursts (*e.g.*, Cody *et al.* 2014);
- Be stars: they exhibit low-amplitude variability (up to ~ 1.2 mag in extreme cases, *e.g.*, Keller *et al.* 2002);
- microlensing events: single microlenses have characteristic symmetric light curves, which are easy to recognize; binary lensing events with the second caustic crossing not covered may be mistaken with DNe.

Figure 2 shows the spatial distribution of DN candidates (with outburst amplitudes of at least one mag). As expected, the number of discovered objects depends strongly on cadence and time span of observations. Fields in the southern Galactic hemisphere were monitored with high cadence (up to 30 times per night), while those along the Galactic equator were observed occasionally. Thus, for possible DN outbursts we have only single data points, which prevents robust detection and characterization.

Figure 3 shows the distribution of peak magnitudes and outburst amplitudes. Similarly as for DNe in the OGLE-III Galactic disk fields (Mróz *et al.* 2013), outburst amplitudes seem to be somewhat lower than measured in other surveys (for example the histogram of outburst amplitudes for CRTS CVs is symmetric with the mean of ≈ 3 mag and the FWHM of ≈ 3 mag; see Fig. 9 of Drake *et al.* 2014 for comparison). First, because CVs are intrinsically faint in quiescence, we might not observe "true" quiescence because of blending. This is supported by measured amplitudes (average amplitude of 3.58 mag with dispersion of 1.04 mag) of DNe toward the Magellanic Clouds, where the density of stars is much lower and the blending becomes unimportant. Moreover, because the spectral energy distribution of DNe in outburst resemble that of early-type stars and our observations are taken in the *I*-band, amplitudes will be slightly smaller than in visual bands. Finally, some of "stunted" outbursts might be real (*e.g.*, Honeycutt *et al.* 1998, Schreiber *et al.* 2000).

We point out that the number of stars with low-amplitude outbursts increases significantly when $I_{\text{max}} > 17$ mag, as shown in the left panel of Figure 3. That

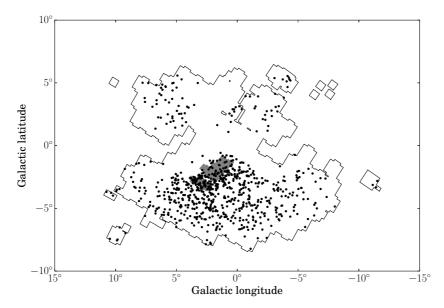


Fig. 2. Distribution of DN candidates with outbursts amplitudes larger than 1 mag in Galactic coordinates. Black lines show contours of the OGLE fields toward the Galactic bulge. Fields along the Galactic equator were observed at low cadence which prevents robust detection of DN outbursts. Shaded area is the K2 Campaign 9 superstamp (Section 5).

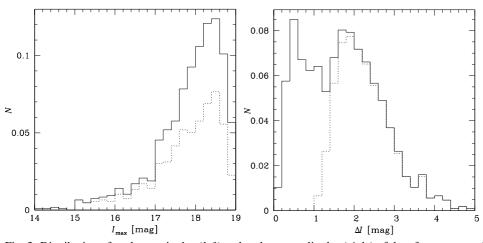


Fig. 3. Distribution of peak magnitudes (*left*) and outburst amplitudes (*right*) of dwarf novae toward the Galactic bulge. DNe discovered by the algorithm of Mróz *et al.* (2013) are given by the dotted line. Note that the number of faint, low-amplitude DNe increases significantly when $I_{\text{max}} > 17$ mag – these may be Galactic bulge objects.

excess may be produced by DNe located in the Galactic bulge, for which only outburst peaks may be observed.

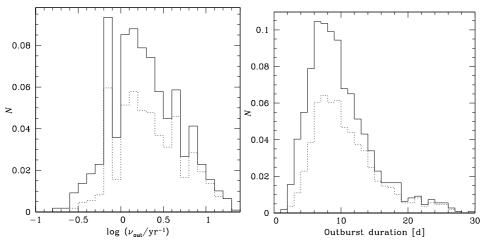


Fig. 4. *Left panel:* Distribution of the outburst frequency (for objects with at least two outbursts recorded). The peak at 0.7 yr⁻¹ is produced by DNe with two outbursts recorded in years 2010–2013 (OGLE-IV). *Right panel:* Distribution of the mean outburst duration. DNe discovered by the algorithm of Mróz *et al.* (2013) are given by the dotted line.

3.1. Outburst Statistics

Light curves of all of the objects were automatically analyzed in order to investigate properties of individual outbursts. We assumed that the outburst starts/ends when the star is 3σ brighter than the mean brightness in quiescence (σ is the dispersion of measurements in quiescence). If only one data point per outburst was detected, it had to be 5σ brighter than the mean. We visually inspected results of this automatic procedure for each star and found the very high success rate (>95%). The procedure failed to identify properly outbursts for a few faint, low-amplitude objects (in that case we manually lowered the detection thresholds). For each star, we measured the number of observed outbursts, outburst frequency v_{obs} (corrected for seasonal gaps), and mean outburst duration $\langle D \rangle$. We show these numbers in Table 1, however, for faint low-amplitude objects they should be treated with caution.

We detected over a hundred outbursts for several U Gem-type DNe. Because objects have been observed for different time intervals, they should be compared using the outburst frequency v_{obs} , corrected for seasonal gaps in the light curves (see left panel of Fig. 4). The outburst frequency can reach up to $\sim 20 - 25$ yr⁻¹ for some U Gem-type DNe. On the other hand, only one outburst was recorded for over 200 DNe with duty cycles as short as 0.5%.

The distribution of the mean outburst duration is shown in the right panel of Fig. 4. In 90% of cases $3.8 < \langle D \rangle < 22$ d with a median value of 9.0 d. The majority of objects with outbursts longer than 20 d are WZ Sge-type DNe (Section 4.1).

3.2. Orbital and Superhump Periods

We analyzed quiescent light curves of all DN candidates from our sample to search for periodic variations (orbital humps, eclipses, etc). We searched periods in a range 0.003 - 10 d using the Lomb-Scargle algorithm (Scargle 1982) and the analysis of variance method (Schwarzenberg-Czerny 1996). Orbital periods were measured for 26 objects. We also measured superhump periods for another several SU UMa-type DNe. A list of orbital and superhump periods is available online.

3.3. X-ray Counterparts

CVs, particularly systems with magnetic white dwarfs, may be strong sources of an X-ray emission. We cross-matched our objects with catalogs of X-ray sources from *Chandra* and *XMM-Newton* satellites, which are characterized by high angular resolution. For a search radius of 10", X-ray counterparts were found for 36 DNe. In 85 per cent of cases the offset is smaller than 3."0. X-ray counterparts were found in the *Chandra* Galactic bulge survey catalog (Jonker *et al.* 2011, 2014), *XMM-Newton* serendipitous source catalog (Rosen *et al.* 2015), and *XMM-Newton* slew survey catalog (Saxton *et al.* 2008). A full list is available online. DNe with X-ray counterparts are on average 1 mag brighter compared to other systems, which suggests they are relatively close systems.

4. Interesting Objects

4.1. WZ Sge-type Dwarf Novae

WZ Sge-type dwarf novae form a subclass of SU UMa-type objects with rare (once per several years) large-amplitude superoutbursts. They usually have small mass ratios ($q \leq 0.1$) indicating that the secondary is a low-mass red dwarf or even a brown dwarf. Hence, some members of this class are believed to be period bouncers (Kato *et al.* 2013; Nakata *et al.* 2014), which are evolved CVs past the period minimum. According to Kato (2015), one of the best distinguishing characteristics of WZ Sge-type dwarf novae is the presence of early superhumps during early stages of superoutbursts (although their amplitude depends on the system geometry and they were not observed in some systems). In many cases the cadence of our observations prevents us from detecting this phenomenon. And thus, we classify as WZ Sge-type candidates objects fulfilling at least three of the following criteria: 1) rare (often only one), long (at least ≈ 20 d), trapezoidal-shape superoutbursts, 2) lack of normal outbursts (except rebrightenings), 3) the presence of rebrightenings ("echo" outbursts), and 4) large outburst amplitude.

In Table 2, we summarize basic properties of each system: maximal brightness I_{max} , amplitude ΔI , rebrightening type (following Imada *et al.* (2006) classification system), number of rebrightenings N_{reb} , number of normal outbursts N_n , duration of superoutbursts ΔT , superhump period P_{sh} (if measured). Example light curves are shown in Fig. 5.

Two systems with multiple "echo" outbursts have long superhump periods: OGLE-BLG-DN-0174 (0.14474(4) d) and OGLE-BLG-DN-0595 (0.0972(1) d),

17. OGLE-BLG-DN-0171 OGLE-BLG-DN-0174 18.0 1' 18. I [mag] [[mag] 19.0 19. 19 20.0 20.321.0**L** 5360 5400 6080 6090 HJD - 2450000 [d] HJD - 2450000 [d] 16.5 OGLE-BLG-DN-0274 OGLE-BLG-DN-0279 17.0 17.318.0 [B 18.5 19.0 [[mag] 18 19.0 19.3 19 20.0 20 20.5 21.0 L 6320 21 **–** 6050 6060 6070 6080 6090 6100 61 HJD - 2450000 [d] 6110 6120 6130 6340 6360 6380 6400 HJD 2450000 [d] 16 13 OGLE-BLG-DN-0312 OGLE-BLG-DN-0526 14 16 I [mag] mag 19 2 21 5370 21 U 6340 6460 6480 5390 5400 5410 5420 54406360 6380 6400 6420 6440 6500 5380 5430 HJD - 2450000 [d] HJD - 2450000 [d]

longer than in other similar objects. They might host an unusual, evolved secondary (Thorstensen *et al.* 2002; Nakata *et al.* 2013).

Fig. 5. Examples of light curves of WZ Sge-type dwarf novae which show different types of outbursts: A - with long duration rebrightening (-0274), B - with multiple rebrightenings (-0174, -0279, -0526), C - with single short rebrightening (-0171), D - no rebrightenings (-0312).

4.2. SU UMa-type Stars with "Early" Precursors

For several SU UMa-type objects, we observed "early" precursor outbursts, preceding superoutbursts by 5–10 days (Fig. 6). In some objects (like OGLE-BLG-DN-0185) they were present before each superoutburst. Osaki and Kato (2014) noticed similar features in the *Kepler* light curves of V1504 Cyg and V344 Lyr. They observed that superhumps appeared during the descending branch of the precursor outburst, which supports the thermal-tidal instability model of accretion disks in SU UMa-type DNe. Light curves of SU UMa-type stars with "early" precursors from our sample can be used to study the development of superhumps and to test the thermal-tidal instability model (Osaki and Kato 2013, 2014, Smak 2013, and references therein).

Name	RA	Decl.	Imax	ΔI	Туре	N _{reb}	Nn	ΔT	P _{sh}
	J2000.0	J2000.0	[mag]	[mag]		100		[d]	[d]
OGLE-BLG-DN-0009	17 ^d 16 ^m 02 ^s 98	-29°10′10″1	16.47	1.67	А	1	0	11	
OGLE-BLG-DN-0050	17 ^d 37 ^m 18.60	-29°41′32.″3	15.11	4.80	В	5	0	27	
OGLE-BLG-DN-0055	17 ^d 38 ^m 28.01	-34°53′20.″7	17.92	2.17	-	-	0	25	
OGLE-BLG-DN-0087	17 ^d 43 ^m 08.01	-34°19′28.″4	17.09	2.18	D	0	0	20	
OGLE-BLG-DN-0088	17 ^d 43 ^m 08. ^s 34	-27°44′38.″8	17.08	3.24	С	1	0	19	
OGLE-BLG-DN-0109	17 ^d 45 ^m 31 ^s 91	-22°21′45″1	16.69	3.68	D	0	0	14	
OGLE-BLG-DN-0114	17 ^d 46 ^m 07. ^s 03	-33°30′42″8	16.56	3.22	А	1	0	22	
OGLE-BLG-DN-0115	17 ^d 46 ^m 15. ^s 97	-35°12′04.″3	17.29	1.12	AB	-	0	24	
OGLE-BLG-DN-0132	17 ^d 47 ^m 46. ^s 47	-23°56′44.″8	16.90	3.51	AB	-	0	26	
OGLE-BLG-DN-0145	17 ^d 49 ^m 15.82	-22°45′34.″9	16.33	3.81	А	1	0	24	
OGLE-BLG-DN-0156	17 ^d 49 ^m 49. ^s 34	-21°22′11.″4	16.63	3.80	D	0	0	27	
OGLE-BLG-DN-0168	17 ^d 50 ^m 24. ^s 49	-29°51′27.″1	17.98	2.18	AB	-	0	24	
OGLE-BLG-DN-0171	17 ^d 50 ^m 28. ^s 71	-30°46′36.″8	16.50	3.94	С	1	0	22	
OGLE-BLG-DN-0174	17 ^d 50 ^m 43. ^s 71	-28°35′00.″5	18.03	2.36	В	3	1	22	0.14474(4)
OGLE-BLG-DN-0181	17 ^d 51 ^m 01 ^s 17	-29°14′39.″7	18.14	2.16	С	1	0	23	

Table 2

Photometric data on the WZ Sge type candidates (first 15 objects).

The full table is available online.

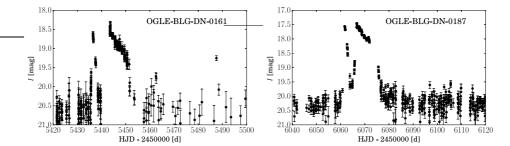


Fig. 6. Examples of light curves of SU UMa-type dwarf novae with "early" precursor outbursts.

4.3. Z Camelopardalis-type Stars

Z Camelopardalis-type dwarf novae² are characterized by standstills, during which outbursts cease and the brightness remains practically constant. This is attributed to variations of the mass-transfer rate in these systems: during standstills mass-transfer rate exceeds the critical value and the accretion disk is in stable configuration (no outbursts). If the mass-transfer rate drops, instabilities in the disk cause quasi-periodic outbursts (*e.g.*, Warner 1995).

Five Z Cam-type objects were identified in our sample (Tab. 3). Among them, OGLE-BLG-DN-0219 (Fig. 7) seems to be particularly interesting, it showed low-amplitude outbursts during standstills. Such behavior is very rare, it was observed only in a few other systems (Simonsen 2011; Szkody *et al.* 2013). According to

²sites.google.com/site/thezcamlist/the-list

Hameury & Lasota (2014) it might be caused by mass transfer outbursts, although their origin remains unknown. The quiescent brightness varies (by $\Delta V = 1.2$ mag), suggesting significant mass-transfer rate variations in the unstable state.

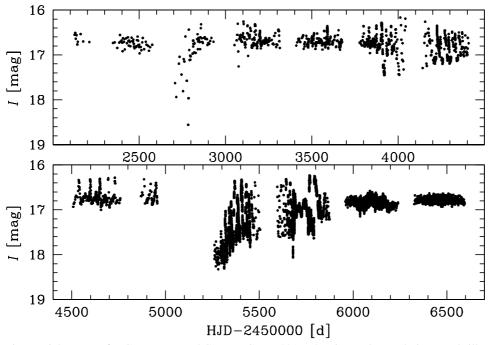


Fig. 7. Light curve of Z Cam-type star OGLE-BLG-DN-0219, showing outbursts during standstills. The quiescence brightness varies with time, suggesting significant variations of the mass-transfer rate.

Т	а	b	1	e	3

Photometric data on the Z Cam type stars.

Name	RA	Decl.	I _{min}	Imax	Istand	Tout	Dout
	J2000.0	J2000.0	[mag]	[mag]	[mag]	[d]	[d]
OGLE-MC-DN-0017	04 ^h 46 ^m 53.58	-67°23′57′5	18.76	16.90	17.70	15	10
OGLE-BLG-DN-0219	17 ^h 52 ^m 36 ^s 05	-29°19′39′9	17.10-18.03	16.17	16.80	20	8-12
OGLE-BLG-DN-0304	17 ^h 55 ^m 57. ^s 11	-29°13′35′6	19.20	17.90	18.60	15	8-10
OGLE-BLG-DN-0326	17 ^h 56 ^m 52 ^s 89	-30°02′07′1	20.15	18.80	19.68	22	5-10
OGLE-BLG-DN-0502	18 ^h 02 ^m 06. ^s 60	$-32^{\circ}19'04'1$	21.35	18.66	20.44	53	5-10

4.4. OGLE-BLG504.12.201843

Although the light curve of OGLE-BLG504.12.201843 (Fig. 8) does not clearly resemble that of DN, we dedicate a section to this object, because it seems to be a compact binary system as inferred from the variability in quiescence. High ampli-

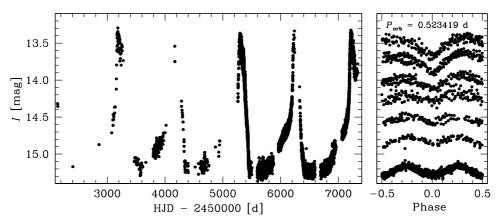


Fig. 8. Light curve of OGLE-BLG504.12.201843. Right panel shows light curve chunks phased with the orbital period $P_{\text{orb}} = 0.523419(1) \text{ d}$ – their shape evolves as the outburst progresses.

tude (almost two mag in *I*) outbursts recur on a timescale of 950–1020 d, but they are not strictly periodic. The outbursts shape is quite peculiar: in many transients, the rise to the maximum is very fast, while the decline to quiescence is several times longer. In OGLE-BLG504.12.201843, we observe slow, gradual brightening (lasting ~ 1 year), followed by quick (\sim several days) rise to maximum, and then quite fast (~ 150 d) decline to quiescence. Subsequent outbursts are very similar, but not identical.

In quiescence, the source lies blueward of the main-sequence on the colormagnitude diagram (V - I = 1.10, I = 15.20 mag), which may indicate the presence of an accretion disk. During outbursts the source becomes slightly bluer (V - I = 0.68 mag). The interstellar reddening in the object direction (RA = $17^{h}57^{m}19^{s}65$, Decl. = $-28^{\circ}08'15''.7$ for the epoch J2000.0) is moderate: $E(V - I) = 1.56 \pm 0.16$ (Nataf *et al.* 2013), $E(J - K_s) = 0.52 \pm 0.12$ (Gonzalez *et al.* 2012) as measured from the centroid of the red giant clump. However, the object has to be much closer than red clump stars (Galactic bulge), because the de-reddened color $(V - I)_0 \approx -0.5$ is unphysical.

Both in quiescence and during outbursts, we detected photometric variability with the period of 0.523419(1) d, which we interpret as the orbital period. The shape of the light curve evolves as the outburst progresses (Fig. 8). It resembles a small-amplitude sinusoid in quiescence (which might be caused by ellipsoidal variability) and then minima ("eclipses") change both shape and depth.

We speculate that this system might be a triple: a contact binary with the orbital period of 0.523419 d and a third body on a larger (~ 2.7 yr) orbit. However, an O-C analysis implies that the orbital period does not change at a level of 1-2%.

5. K2 Campaign 9

A field of view of $\approx 3.4 \text{ deg}^2$ toward the Galactic bulge will be extensively monitored during the repurposed *Kepler* satellite mission (K2, Howell *et al.* 2014, Henderson *et al.* 2015) Campaign 9. The main goal of the Campaign 9 is the gravitational microlensing experiment, which with simultaneous ground-based observations should allow the measurement of microlensing parallaxes, and hence distances and masses of lenses. This campaign will differ from other K2 campaigns, because of specifications of the microlensing experiment. All pixels from a $\approx 3.4 \text{ deg}^2$ region ("superstamp", the shaded area in Fig. 2) will be downloaded. The campaign will start in April 2016 and will last for 85 days. The cadence of *Kepler* observations will be 30 min. The K2C9 superstamp will also be monitored by a number of ground-based facilities, including the OGLE-IV Survey. Details can be found in Henderson *et al.* (2015).

130 DNe from our sample are located within the K2C9 superstamp (version of December 31st, 2015). First, they might contaminate microlensing detections, as outbursts of frequently erupting DNe can sometimes mimic microlensing events. Our list will allow rejecting obvious DNe at an early stage of an outburst. Secondly, studies of individual targets located within the K2C9 superstamp will be possible (as in the case of V344 Lyr and V1504 Cyg, which were observed during the main *Kepler* mission, *e.g.*, Osaki & Kato 2013). The complete list of CVs which will be observed during the K2 Campaign 9 is available online.

6. CVOM: OGLE-IV Real Time Monitoring of Cataclysmic Variables

We present the new OGLE-IV real-time data analysis system: CVOM, which has been designed to provide continuous real time photometric monitoring of selected CVs. The system is based on the XROM and RCOM, which have been used to monitor in the real-time optical counterparts of X-ray sources and R CrB-type variables, respectively (Udalski 2008).

CV outbursts are unpredictable and the OGLE CVOM system can be used to trigger full variety of follow-up observations. The initial sample contains forty objects: the brightest SU UMa-type DNe from this paper and several old novae. The list of monitored objects can be easily extended.

The interactive access to the CVOM objects is provided via:

http://ogle.astrouw.edu.pl/ogle4/cvom/cvom.html

The photometry can be downloaded from the OGLE archive:

ftp://ftp.astrouw.edu.pl/ogle/ogle4/cvom

Acknowledgements. We would like to thank Profs. M. Kubiak and G. Pietrzyński, former members of the OGLE team, for their contribution to the collection of the

OGLE photometric data over the past years. We thank T. Mazewski for his initial work on DNe in OGLE data. P.M. is supported by the "Diamond Grant" No. DI2013/014743 funded by the Polish Ministry of Science and Higher Education. The OGLE project has received funding from the National Science Center, Poland, grant MAESTRO 2014/14/A/ST9/00121 to A.U. This work has been supported by the Polish Ministry of Science and Higher Education through the program "Ideas Plus" award No. IdP2012 000162.

REFERENCES

- Alard, C. and Lupton, R. H. 1998, ApJ, 503, 325.
- Chen, W., Shrader, C. R., and Livio, M. 1997, ApJ, 491, 312.
- Cieslinski, D., Diaz, M. P., Drake, A. J., and Cook, K. H. 2004, PASP, 116, 610.
- Cieslinski, D., Diaz, M. P., Mennickent, R. E., and Pietrzyński, G. 2003, PASP, 115, 193.
- Cody, A. M., Stauffer, J., Baglin, A., et al. 2014, AJ, 147, 82.
- Downes, R. A., Webbink, R. F., Shara, M. M., et al. 2001, PASP, 113, 764.
- Drake, A. J., Djorgovski, S. G., Mahabal, A., et al. 2009, ApJ, 696, 870.
- Drake, A. J., Gänsicke, B. T., Djorgovski, S. G., et al. 2014, MNRAS, 441, 1186.
- Gonzalez, O. A., Rejkuba, M., Zoccali, M., et al. 2012, A&A, 543, 13.
- Hameury, J.-M. and Lasota, J.-P. 2014, A&A, 569, A48.
- Henderson, C. B., Penny, M., Street, R. A., et al. 2015, ArXiv:1512.09142.
- Hodapp, K. W., Siegmund, W. A., Kaiser, N., et al. 2004, Proc. SPIE, 5489, 667.
- Honeycutt, R. K., Robertson, J. W., and Turner, G. W. 1998, AJ, 115, 2527.
- Howell, S. B., Sobeck, C., Haas, M., et al. 2014, PASP, 126, 398.
- Imada, A., Kubota, K., Kato, T., et al. 2006, PASJ, 58, 23.
- Jonker, P. G., Bassa, C. G., Nelemans, G., et al. 2011, ApJS, 194, 18.
- Jonker, P. G., Torres, M. A. P., Hynes, R. I., et al. 2014, ApJS, 210, 18.
- Kato, T. 2015, PASJ, 67, 108.
- Kato, T., Monard, B., Hambsch, F., Kiyota, S., and Maehara, H. 2013, PASJ, 65, 11.
- Keller, S. C., Bessell, M. S., Cook, K. H., Geha, M., and Syphers, D. 2002, AJ, 124, 2039.
- Kulkarni, S. R. 2013, ATel, 4807, 1.
- Mróz, P., Pietrukowicz, P., Poleski, R., et al. 2013, Acta Astron., 63, 135.
- Nakata, C., Kato, T., Nogami, D., et al. 2014, PASJ, 66, 116.
- Nakata, C., Ohshima, T., Kato, T., et al. 2013, PASJ, 65, 117.
- Nataf, D. M., Gould, A., Fouqué, P., et al. 2013, ApJ, 769, 88.
- Osaki, Y. and Kato, T. 2013, PASJ, 65, 50.
- Osaki, Y. and Kato, T. 2014, PASJ, 66, 15.
- Poleski, R., Udalski, A., Skowron, J., et al. 2011, Acta Astron., 61, 123.
- Rosen, S. R., Webb, N. A., Watson, M. G., et al. 2015, arXiv:1504.07051.
- Saxton, R. D., Read, A. M., Esquej, P., et al. 2008, A&A, 480, 611.
- Scargle, J. 1982, ApJ, 263, 835.
- Schreiber, M. R., Gänsicke, B. T., and Cannizzo, J. K. 2000, A&A, 362, 268.
- Schwarzenberg-Czerny, A. 1996, ApJ, 460, L107.
- Shappee, B. J., Prieto, J. L., Grupe, D., et al. 2014, ApJ, 788, 48.
- Simonsen, M. 2011, JAAVSO, 39, 66.
- Smak, J. 2013, Acta Astron., 63, 109.
- Szkody, P., Albright, M., Linnell, A. P., et al. 2013, PASP, 125, 1421.
- Thorstensen, J. R., Fenton, W. H., Patterson, J., et al. 2002, PASP, 114, 1117.
- Udalski, A. 2003, Acta Astron., 53, 219.
- Udalski, A. 2008, Acta Astron., 58, 187.

- Udalski, A., Kowalczyk, K., Soszyński, I., et al. 2012, Acta Astron., 62, 133.
- Udalski, A., Kubiak, M., and Szymański, M. K. 1997, Acta Astron., 47, 319.
- Udalski, A., Szymański, M. K., Kaluzny, J., Kubiak, M., and Mateo, M. 1992, Acta Astron., 42, 253.
- Udalski, A., Szymański, M. K., Soszyński, I., and Poleski, R. 2008, Acta Astron., 58, 69.
- Udalski, A., Szymański, M. K., and Szymański, G. 2015, Acta Astron., 65, 1.
- Warner, B. 1995, *Camb. Astrophys. Ser.*, 28, "Cataclysmic Variable Stars", Cambridge University Press.
- Watson, C. L. 2006, SASS, 25, 47.
- Woźniak, P. 2000, Acta Astron., 50, 421.