SOPHIE velocimetry of Kepler transit candidates

XVII. The physical properties of giant exoplanets within 400 days of period*

A. Santerne^{1,2}, C. Moutou^{2,3}, M. Tsantaki¹, F. Bouchy^{2,4}, G. Hébrard^{5,6}, V. Adibekyan¹, J.-M. Almenara^{7,8},
L. Amard^{9,4}, S. C. C. Barros^{1,2}, I. Boisse², A. S. Bonomo¹⁰, G. Bruno², B. Courcol², M. Deleuil², O. Demangeon²,
R. F. Díaz⁴, T. Guillot¹¹, M. Havel^{11,12}, G. Montagnier^{5,6}, A. S. Rajpurohit², J. Rey⁴, and N. C. Santos^{1,13}

² Aix Marseille Université, CNRS, LAM (Laboratoire d'Astrophysique de Marseille) UMR 7326, F-13388, Marseille, France

³ CNRS, Canada-France-Hawaii Telescope Corporation, 65-1238 Mamalahoa Hwy., Kamuela, HI-96743, USA

- ⁴ Observatoire Astronomique de l'Université de Genève, 51 chemin des Maillettes, CH-1290 Versoix, Switzerland
- ⁵ Institut d'Astrophysique de Paris, UMR7095 CNRS, Université Pierre & Marie Curie, 98bis boulevard Arago, F-75014 Paris, France
- ⁶ Observatoire de Haute-Provence, Université d'Aix-Marseille & CNRS, F-04870 Saint Michel l'Observatoire, France
- ⁷ Univ. Grenoble Alpes, IPAG, F-38000 Grenoble, France
- ⁸ CNRS, IPAG, F-38000 Grenoble, France
- ⁹ LUPM, Université Montpellier II, CNRS, UMR 5299, Place E. Bataillon, F-34095 Montpellier, France
- ¹⁰ INAF Osservatorio Astrofisico di Torino, via Osservatorio 20, I-10025 Pino Torinese, Italy
- ¹¹ Laboratoire Lagrange, UMR7239, Université de Nice Sophia-Antipolis, CNRS, Observatoire de la Cote d'Azur, F-06300 Nice, France
- ¹² Department of Astronomy, Columbia University, Pupin Physics Laboratory, 550 West, 120th Street, New York, NY 10027, USA
- ¹³ Departamento de Física e Astronomia, Faculdade de Ciências, Universidade do Porto, Rua do Campo Alegre, P-4169-007 Porto, Portugal

Received TBD; accepted TBD

ABSTRACT

While giant extrasolar planets have been studied for more than two decades now, there are still some open questions such as their dominant formation and migration process, as well as their atmospheric evolution in different stellar environments. In this paper, we study a sample of giant transiting exoplanets detected by the *Kepler* telescope with orbital periods up to 400 days. We first defined a sample of 129 giant-planet candidates that we followed up with the SOPHIE spectrograph (OHP, France) in a 6-year radial velocity campaign. This allow us to unveil the nature of these candidates and to measure a false-positive rate of 54.6 ± 6.5 % for giant-planet candidates orbiting within 400 days of period. Based on a sample of confirmed or likely planets, we then derive the occurrence rates of giant planets in different ranges of orbital periods. The overall occurrence rate of giant planets within 400 days is 4.6 ± 0.6 %. We recovered, for the first time in the *Kepler* data, the different populations of giant planets reported by radial velocity surveys. Comparing these rates with other yields, we find that the occurrence rate of brown dwarfs in the brown-dwarf desert with a value of 0.29 ± 0.17 %. Finally, we discuss the physical properties of the giant planets in our sample. We confirm that giant planets receiving a moderate irradiation are not inflated but we find that they are in average smaller than predicted by formation and evolution models. In this regime of low-irradiated giant planets, we find a possible correlation between their bulk density and the Iron abundance of the host star, which needs more detections to be confirmed.

Key words. Planetary systems; binaries: spectroscopic; Techniques: radial velocities; Techniques: spectroscopic; Techniques: photometric

1. Introduction

Twenty years after the discovery of the first extrasolar giant planet around a main sequence star (Mayor & Queloz 1995), not all questions about extrasolar giant planets (EGPs) have been answered. Their formation, migration and evolution are far from being fully understood. As an example, both the well-adopted core – accretion model (e.g. Mordasini et al. 2009b) and the latest results from the disk – instability model (e.g. Nayakshin 2014, 2015) are able to reproduce the observed correlation of giant-planet formation rates with the metallicity of host star (Santos et al. 2001), hence reopening the question about their dominant formation process. Another example is the inflation of some giant, highly irradiated planets that could not be modelled with reasonable physical ingredients (e.g. Almenara et al. 2015). Different physical processes are currently proposed to explain their large inflation (see e.g. Baraffe et al. 2014, for a review) but this question is still not completely solved. Even the definition of what is a giant planet is still an open question, in both borders: towards the lower mass planets (Hatzes & Rauer subm.) and the brown dwarf regime (Schneider et al. 2011; Chabrier et al. 2014). When the orbital obliquity is put in the picture, it raises

¹ Instituto de Astrofísica e Ciências do Espaço, Universidade do Porto, CAUP, Rua das Estrelas, P-4150-762 Porto, Portugal

^{*} Based on observations made with SOPHIE on the 1.93-m telescope at Observatoire de Haute-Provence (CNRS), France

even more questions and complexity in the planet formation and evolution (Winn et al. 2010; Hébrard et al. 2010; Triaud 2011; Dawson 2014).

At a time when small planets in the habitable zone are found (e.g. Jenkins et al. 2015), the characterisation of EGPs is still of high importance to answer the aforementioned questions. Moreover, their formation process being tightly connected, it is important to understand the formation processes of the large planets before exploring the one of the smallest ones. A lot of constraints about EGPs have already been brought by radial velocity (RV) surveys (e.g. Santos et al. 2001; Udry et al. 2003; Howard et al. 2010; Mayor et al. subm.; Adibekyan et al. 2013; Dawson & Murray-Clay 2013). However, these planets do not have radius measurement (except for a few of them, e.g. Moutou et al. 2009), which does not allow one to understand their density diversity, nor their atmospheric physical properties.

The regime of transiting EGPs receiving a moderate or low irradiation is still poorly explored, with only five objects well characterised (mass and radius significantly measured) with orbital periods longer than a month (Santerne et al. 2014). These planets rarely seen in transit¹, paving the way between the hot jupiters and the solar system giants can bring unprecedented constraints to understand the physics of the atmosphere, the formation, and the migration of such planets. In this context, the *Kepler* space telescope (Borucki et al. 2009) has detected giant-planet candidates with orbital periods as long as several hundreds of days (Coughlin et al., in prep.), hence probing this population of low-irradiation planets.

Giant transiting exoplanets are easily mimicked by false positives (e.g. Brown 2003; Torres et al. 2005; Cameron 2012), making difficult the interpretation of the candidates without the establishment of their nature. Spectroscopic follow-up can easily reveal blended multiple stellar systems (Santerne et al. 2012b; Kolbl et al. 2015), and high-resolution imaging (e.g. Lillo-Box et al. 2014) can unveil close-by companions. However, to firmly establish their planetary nature, one has to detect their Doppler signature or use statistical (also known as planet-validation) methods (see Santerne et al. 2014, for an illustration of both methods). To correctly interpret the transit detections it is therefore needed to performed follow-up observations, especially for the population of giant exoplanets.

In this paper, we present the result and the interpretation of a 6-year RV campaign with the SOPHIE spectrograph (Observatoire de Haute-Provence, France) of a complete sample of giant transiting candidates detected by Kepler within 400 days of orbital periods. This paper completes and extends the work presented in Santerne et al. (2012b). In Section 2, we define the giant-planet candidates sample detected by Kepler and selected for our RV follow-up programme. In Section 3, we present the performed spectroscopic observations, their analysis and the nature of the candidates that are discussed case by case in the Appendix A. In Section 4, we computed the false-positive rate of Kepler exoplanet giant-planet (EGP) candidates within 400 days and compare it with previous estimations. In Section 5, we measure the occurrence rates of EGPs and brown dwarfs (BD) in different ranges of orbital periods that we compare with the values determined in other stellar populations (e.g. the solar neighborhood). In Section 6, we discuss some physical properties of these EGPs and the ones of their host stars. Finally, we make a summary of the main results of this paper and draw our conclusions in Section 7. The spectroscopic data are listed in the appendices B and C.

2. The giant-planet candidates sample

To select the EGP candidates, we used the list of Kepler objects of interest (KOI) successively published in Borucki et al. (2011a), Borucki et al. (2011b), Batalha et al. (2013), Burke et al. (2014), Rowe et al. (2015), Mullally et al. (2015), and Coughlin et al. (in prep.). The latest release corresponds to the candidates detected based on the full dataset of the Kepler prime mission (from quarter Q1 to Q17). These candidates are listed in the NASA exoplanet archive², together with their orbital and transit parameters. We used the cumulative KOI table as of 2015-06-05. In this table, there are 8826 KOIs. We first removed all the KOIs that were already identified as false positives using the Kepler data. These false positives are mostly background eclipsing binaries (EBs) and background transiting planets that produce an in-transit astrometric signal, called centroid effect (Batalha et al. 2010; Bryson et al. 2013). Among all the KOIs, 4661 are not obvious false positives and are labelled as planet candidates in the catalog. These candidates have a host star magnitude in the Kepler bandpass (K_p) ranging from 8.2 to 19.5, with a median of 14.6.

From this list of 4661 candidates, we kept only the 2481 ones that transit a host star with a magnitude $K_p < 14.7$. This was chosen to match the maximum magnitude for which the SOPHIE spectrograph (see Section 3) could reach a RV photon noise better than 20 m.s⁻¹ for slow-rotating stars, in a maximum of 3600s of exposure time (Santerne et al. 2013b). Such precision is the minimum needed to significantly detect the RV signal of a Jupiter-mass planet with orbital periods of up to a few tens of days (e.g. Santerne et al. 2011b, 2014).

To select the candidates that are compatible with an EGP, we kept the KOIs that have a reported transit depth (δ) between 0.4% and 3%. Very few EGPs have been found so far with a transit depth below 0.4% and most of them are transiting evolved stars, e.g. KOI-428 (Santerne et al. 2011a), WASP-72 (Gillon et al. 2013), WASP-73 (Delrez et al. 2014). On the other limit, only one EGP has been found with a transit depth greater than 3%, KOI-254 (Johnson et al. 2012), which M dwarf host represents a small fraction of the KOIs (Dressing & Charbonneau 2013). We are therefore confident that those criteria select the majority of the EGPs transiting FGK dwarfs. We did not select the giantplanet candidates based on their estimated radius because this value strongly depends on the 40% uncertain estimated radius of the host (Huber et al. 2014). The complete selection of candidates based on their estimated radius is therefore uncertain. Moreover, the transit depth is a directly measured observable, and as such more reliable than the estimated planetary radius. By selecting candidates based on their transit depth, however, one might have some contamination from low-mass EBs or small planets transiting small stars.

We finally select among the giant-planet candidates all the ones with an orbital period (P) of less than 400 days. This insures that at least three transits were observed during the entire duration of the *Kepler* prime mission. By applying the three selection criteria ($K_p < 14.7, 0.4\% < \delta < 3\%$, and P < 400 d), we find 129 KOIs on 125 target stars. They are displayed in Fig. 1 and listed in Table 1, together with their various ID, their main orbital and transit parameters (period, depth, and scaled distance to star), as well as their host properties as determined by Huber et al. (2014).

Santerne et al. (2012b) used the same criteria in terms of magnitude limits and transit depths, but the candidate periods were limited to 25 days. The new sample extends the sample for

¹ Their transit probability is at the level of 1% or below.

² http://exoplanetarchive.ipac.caltech.edu

periods up to 400 days and contains three times more candidates than the previous study.

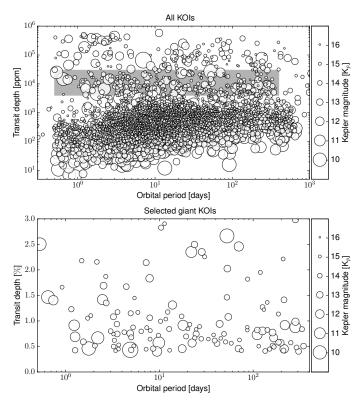


Fig. 1. Planet candidates detected by the *Kepler* telescope in the Q1 - Q17 dataset. Their transit depth is displayed here as a function of their orbital period. The size of the marker is relative to the magnitude of the host. The grey region in the upper panel represents the selection criteria used to define the giant-planet candidate sample (see text). The lower panel is a zoom to this selected population of candidates.

3. Unveiling the nature of the candidates

3.1. SOPHIE observations and reduction

We observed the candidate sample with the SOPHIE spectrograph (Bouchy et al. 2009c) mounted on the 1.93 m telescope at the Observatoire de Haute-Provence (France). SOPHIE is a fibre-fed high-resolution stable spectrograph dedicated to highprecision radial velocity (RV) measurements (Perruchot et al. 2008; Bouchy et al. 2009c, 2013). The observations were done as part of a large programme dedicated to *Kepler* targets and funded by the French Program of Planetology³ from 2010-07-14 to 2015-07-15.

During these six observing campaigns, this programme collected more than 1000 spectra on 154 different targets, spread over more than 370 night, cumulating more than 640 hours of open-shutter time. Each target was observed between two and 51 different epochs, with a typical precision of about 20 m.s⁻¹.

Most observations were performed using the high-efficiency (HE) mode of SOPHIE with an instrumental resolution of ~ 39,000. For a few targets brighter than $K_p = 12$, we observed

them using the high-resolution mode (HR), which has an instrumental resolution of ~ 75,000 and a better light scrambling (Perruchot et al. 2011), providing a better precision. All spectra were reduced using the online pipeline. We computed the weighted cross-correlation function (CCF) using a G2 mask (Baranne et al. 1996; Pepe et al. 2002). This mask has been optimised for solar-type stars which is the main population observed by *Kepler*.

When necessary, we corrected the CCFs affected by the Moon background light following the procedure described in Baranne et al. (1996). We then measured the RV, bisector span and full width half maximum (FWHM). All the measurements are reported in Tables B.1, B.2, and B.3 and analysed in the Appendix A. The errors on the RV are estimated using the method explained in Bouchy et al. (2001) and in the appendix A of Boisse et al. (2010). For the bisector and FWHM, we used the photon noise factors listed in Santerne et al. (2015). These spectroscopic diagnostics are used to reveal the presence of contaminating stars, therefore likely false positives that might be the source of the transit event (Santos et al. 2002; Torres et al. 2005). Several stars presenting a $\sim 100 \text{m.s}^{-1}$ scatter in FWHM, including the RV constant star HD185144 (Santerne et al. 2014), we concluded it is due to the insufficient thermal control of the instrument which introduces slight changes in focus (Courcol et al. 2015). For this reason, we used the FWHM as a vetting tool only if the variation is much larger than 100 m.s^{-1} .

We corrected the RV from the CCD charge transfer inefficiency (Bouchy et al. 2009a) using the calibration described in Santerne et al. (2012b). Following Santerne et al. (2014), we also correct instrumental drifts in the RV using the ones measured on the constant star HD185144 on the same nights. The RV we used for this correction are listed in Table C.1. This allowed us to reach a *rms* down to 13 m.s⁻¹ over more than two years, on stars as faint as $K_p = 14.5$, which is equivalent to the photon noise.

3.2. Stellar atmospheric analyses

3.2.1. Stellar atmospheric parameters

To support the determination of the nature of the candidates showing no significant RV variation (within 3- σ , see section (3.3.3), we performed a detailed spectral analysis of the targets⁴. This allowed us to improve the upper limits on the candidate mass and to identify evolved stars, that are hosts of false positives. Some spectra have a signal-to-noise ratio (S/N) too low for a detailed spectral analysis. Among the 125 candidates hosts, we selected 12 stars with no significant RV variation and a S/N high enough to analyse their SOPHIE spectra. We derived the atmospheric parameters of those 12 stars after correcting for their RV shifts and the cosmic-ray impacts. We subtracted the sky contamination (using the spectra of fiber B) from the target spectra (in fiber A), after correcting for the relative efficiency of the two fibers. To derive the atmospheric parameters, namely the effective temperature (T_{eff}) , surface gravity (log g), metallicity ([Fe/H]), and microturbulence (ξ_t) , we followed the methodology described in Sousa et al. (2008) and Tsantaki et al. (2013). This method relies on the measurement of the equivalent widths (EWs) of Fe1 and Fe11 lines and by imposing excitation and ionization equilibrium.

The analysis was performed assuming local thermodynamic equilibrium using a grid of model atmospheres (Kurucz 1993)

³ programme IDs: 10A.PNP.CONS, 10B.PNP.MOUT, 11A.PNP.MOUT, 11B.PNP.MOUT, 12A.PNP.MOUT, 12B.PNP.MOUT, 13A.PNP.MOUT, 13B.PNP.HEBR, 14A.PNP.HEBR, 14B.PNP.HEBR, 15A.PNP.HEBR.

⁴ The spectral analysis of *bona-fide* exoplanets are presented in dedicated papers.

and the radiative transfer code MOOG (Sneden 1973). The iron lines lists for this analysis were taken from Sousa et al. (2008) for the hotter stars (>5200 K) and from Tsantaki et al. (2013) for the cooler ones. The EWs were measured automatically with the ARES 2.0 code (Sousa et al. 2015). To ensure accurate measurements of the EWs, we excluded any lines with errors larger than 20% of their absolute values. We corrected the observed log g using the asteroseismic calibration of Mortier et al. (2014). The derived parameters are reported in Table 2 and discussed case by case in the Appendix A. We finally updated the stellar fundamental parameters using the Dartmouth stellar evolution tracks of Dotter et al. (2008).

In Table 2, we also list the spectroscopic parameters of 25 planet hosts derived by our team and published in previous papers (e.g. Almenara et al. 2015; Bonomo et al. 2015). These stellar parameters were derived using either the MOOG (as described above) or the VWA software. Comparison between the two on some targets have shown no significant differences (e.g. Santerne et al. 2014). These stellar parameters are also available in SWEET-Cat⁵ (Santos et al. 2013). For the other candidates or planet hosts, we used the spectroscopic parameters found in the literature (e.g. Huber et al. 2014). For some targets we used an ESPaDOnS⁶ (Bonomo et al. 2015) or HARPS-N⁷ co-added spectrum (Hébrard et al. 2014). In total, we thus have 37 stars from our sample for which we could derive precise parameters from a spectroscopic analysis.

We determined the $v \sin i_{\star}$ of the single-line spectra using the average width of the SOPHIE CCF and the relations in the Appendix B of Boisse et al. (2010). We estimated the (B-V) of the host stars based on their atmospheric parameters reported by Huber et al. (2014) and the calibration from Pecaut & Mamajek (2013). We did not use the observed (B-V) because it is affected by unknown interstellar extinction, which would introduce systematic noise. The method of Boisse et al. (2010) finds an uncertainty of 1 km.s⁻¹ that we conservatively increased by 20% to account for the errors in the T_{eff} and in the (B-V) calibration. For fast rotating stars ($v \sin i_{\star} \gtrsim 10 \text{ km.s}^{-1}$), we fitted the CCF with a rotation profile as described in Santerne et al. (2012a) to determine their $v \sin i_{\star}$. We list their measured values and uncertainties in the Table 3.

3.2.2. Comparison with Huber et al. (2014)

We compared the results from the spectral analyses we performed in the context of this spectroscopic follow-up of *Kepler* giant-planet candidates with the ones of Huber et al. (2014), derived based on color photometry. In Fig. 2, we compare the T_{eff} , log g, and [Fe/H] of the 37 stars, derived by spectroscopy with the ones independently reported by Huber et al. (2014).

We find an agreement between the spectroscopic and photometric $T_{\rm eff}$ with a systematic offset of $\Delta T_{\rm eff} = T_{\rm eff}^{\rm Spectro} - T_{\rm eff}^{\rm Huber+14} = -51 \pm 29^8$ K. The log g values are very noisy and no systematic offset is found, with $\Delta \log g = \log g^{\rm Spectro} - \log g^{\rm Huber+14} = -0.01 \pm 0.04$ cm.s⁻². However, for the [Fe/H]

⁸ The values and errors reported in this paragraph correspond to the mean and its uncertainty computed as $\sigma / \sqrt{N - k_f}$, with σ the standard deviation, *N* the number of points, and k_f the number of free parameters (Gott et al. 2001). Here, $k_f = 1$.

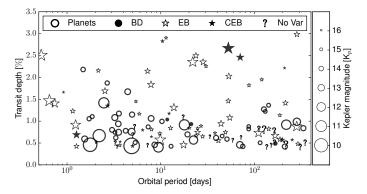


Fig. 3. Same as lower panel of Fig. 1 but the marks indicate the nature of the candidates: BD stands for brown dwarfs, EB for eclipsing binaries, CEB for contaminating binaries and No Var for the unsolved cases that show no significant variation in radial velocity.

some stars seems to have a lower photometric metallicity compared with the spectroscopic one. The systematic offset is Δ [Fe/H] = [Fe/H]^{Spectro} – [Fe/H]^{Huber+14} = 0.17 ± 0.04 dex. This systematic offset perfectly agrees with the value found by the massive low-resolution spectroscopic survey of the *Kepler* fields performed with LAMOST (Dong et al. 2014). We find that this offset in the stellar metallicity seems to depend on the stellar effective temperature. If we divided our list of targets in two subsamples (see Fig. 2), one for stars cooler or hotter than the Sun, this systematic offset is Δ [Fe/H]^{cool} = 0.09 ± 0.06 dex and Δ [Fe/H]^{hot} = 0.22 ± 0.05 dex. Stellar rotation, higher for the hot stars, might be one of the reasons of this discrepancy.

This T_{eff} – [Fe/H] trend might also be an artifact of the spectroscopic method, either used for our analyses or to calibrate the photometric values in Huber et al. (2014). Torres et al. (2012) already pointed out some systematic effects in the determination of the spectroscopic parameters, especially for stars hotter than 6000 K. We expect these systematics to be particularly strong at relatively low S/N (typically < 50), which is the regime of S/N for the spectra of most of the *Kepler* targets.

Note that Wang & Fischer (2015) proposed a correction of the metallicities from the *Kepler* input catalog (Brown et al. 2011) using the spectroscopic data from Buchhave et al. (2014). Since Huber et al. (2014) used the same spectroscopic data to calibrate their metallicities, this correction is no longer valid.

3.3. Nature of the candidates

The nature of the candidates is unveiled in the case by case in the Appendix A, reported in Table 1 and displayed in Fig. 3. We present below a summary of the different populations of candidates.

3.3.1. Bona-fide planets and brown dwarfs

In the sample of 129 giant-planet candidates, 30 of them are bona-fide planets already established and characterised by other spectroscopic facilities (e.g. Latham et al. 2010; Endl et al. 2011; Gandolfi et al. 2013), by transit timing variation analyses (e.g. Ofir et al. 2014), and by the "multiplicity-boost" validation (Rowe et al. 2014). Except for a few cases, we did not observe them with SOPHIE, relying on the candidate nature that has been secured in the respective papers. In this sample, our team estab-

⁵ The SWEET-Cat is available at: http://www.astro.up.pt/ resources/sweet-cat/

⁶ CFHT programme 12BF24 (PI: Deleuil)

⁷ OPTICON programme IDs: OPT12B_13, OPT13A_8, OPT13B_30 (PI: Hébrard) ; TNG programme IDs: A28DD2 (PI: Santerne)

lished and characterised 18 EGPs and brown dwarfs that were already published in previous papers of this series.

The distinction between EGPs and brown dwarfs has been widely discussed (e.g. Chabrier et al. 2014), and remains uncertain except if we would know the formation history of these objects. With a mass of ~ 18 M₂, Kepler-39 b (Bouchy et al. 2011) is somewhat arbitrarily considered as a brown dwarf. Considering it as a planet would not change significantly the results of this paper, except for Section 5.3. The two other massive substellar companions in our sample (KOI-205 b (~ 40 M₂) and KOI-415 b (~ 62 M₂): Díaz et al. 2013; Moutou et al. 2013) are very likely to be brown dwarfs. Finally, the case of the 78 M₂-companion to KOI-189 has been classified as a very-low-mass star by Díaz et al. (2014b). This leads to a total number of bonafide EGPs in our candidate sample of 45 and 3 brown dwarfs. All the references are provided in Table 1.

3.3.2. Eclipsing binaries and contaminating eclipsing binaries

Among the 129 candidates, we detected 63 EBs showing up to three different sets of lines in the spectra. The spectroscopic observations, analyses and conclusions are described in the Appendix A or in Santerne et al. (2012b). When 2 or 3 sets of lines is detected in the spectra, we fitted the cross-correlation function with two or three Gaussian profiles. For these cases, we estimated the RV photon noise using the following equation:

$$\sigma_{RV} [\text{km.s}^{-1}] = A_i \times \frac{\sqrt{FWHM} [\text{km.s}^{-1}]}{CTRS [\%] \times S/N},$$
(1)

with $A_{HE} = 3.4$ and $A_{HR} = 1.7$ for both instrumental modes of SOPHIE. The *S*/*N* is the signal-to-noise ratio per pixel computed by averaging the flux in the 200 pixels at the center of the spectral order #26 (i.e. at about 550nm) and CTRS is the contrast of the averaged line profile. This photon noise estimate has been calibrated on a set of standard stars, following the same procedure as described in Bouchy et al. (2005).

Among those 63 EBs, 48 are spectroscopic binaries showing one or two set(s) of lines (hence an SB1 or SB2). In most cases, we observed them only two or three times, which is not enough to fully characterise the mass and eccentricity of these binaries. To estimate the companion mass of an SB1, we assumed a circular orbit at the transit ephemeris and no significant RV drift. Several caveats in our analyses might significantly change the reported companion masses. First, the circular orbit assumption is not reasonable for binaries with an orbital period longer than about 10 days (Halbwachs et al. 2003; Raghavan et al. 2010). Second, the primary mass estimate from Huber et al. (2014) that we used might be affected by the presence of a stellar companion. Finally, if the orbital periods of these binary are twice the ones detected by *Kepler*, the reported masses are also wrong.

For SB2 binaries, we used the slope of their RV correlation to measure the binary mass ratio (Wilson 1941). As for the SB1, we observed most of them only very few times which limits the possibility of determining their mass and eccentricity.

These spectroscopic binaries are stars eclipsing the target. Their eclipse depth is likely not diluted by a substantial third light, otherwise, we would have detected it in our spectroscopic data. They are able to mimic a giant-planet candidate because they have a grazing eclipse with a depth compatible with the one of an EGP. A few binaries are stars with an EGP-like radius, which identification is impossible from the light curve only, unless they present a deep secondary eclipse (as in Zhou & Huang 2013) or a large beaming, ellipsoidal, or reflection effect. In this sample of EBs, we detected 16 eccentric systems (2 already characterised in Santerne et al. 2012b, and 14 new ones described in the Appendix A) that present only a secondary eclipse, the primary eclipse invisible from Earth (Santerne et al. 2013a). Two other candidates are secondary-only EBs in more complex multiple stellar systems. These numbers are fully compatible with the predictions of Santerne et al. (2013a).

We also found 15 stellar systems that either present three stellar components in the spectra, or SB2 with RV that are not anti-correlated, revealing the presence of a third, unseen star in the system. Those candidates, most likely triple systems, have an eclipse depth severely diluted by the target star. In these cases, even a relatively deep eclipse might mimic the transit depth of a planet. Moreover, if the EB is eccentric, only the primary or secondary eclipse could be visible. Triple systems might be difficult to identify by spectroscopy because the brightest star in the system is not the eclipsed star. Moreover, if the eclipsing system is physically bound with the target star, they are most likely blended in both photometry and spectroscopy. Using the variation of line-profile (the bisector and the FWHM, see Santerne et al. 2015), we identified some triple systems with relatively faint companions compared with the target star. However, if the eclipse host contributes to less than about 5% of the total flux of the system (magnitude difference more than 3, or mass ratio smaller than ~ 0.5), we would not be able to detect the second set of lines in the cross-correlation functions, nor its impact on the target line-profile shape. If such systems are present in our sample, we would not be able to identify them as false positives. Therefore, the actual number of diluted EBs might exceed what we found.

In the Table 1 and in the rest of the paper, we will refer to "eclipsing binaries" (or EB) the 48 systems with an undiluted eclipse depth. We will also refer to "contaminating eclipsing binaries" (or CEB) the 15 ones with a diluted eclipse depth, which are either triple systems or background EBs.

Note that, among the 63 EBs we detected, 54 are already included in the *Kepler* EB catalog $(v3)^9$ of Kirk et al. (in prep). The other 9 are unveiled by our observations and were not previously identified as such based on the *Kepler* light curve. In this catalog, we found two candidates listed as EB but our observations do not support this statement. In previous versions of the catalog, some bona-fide exoplanets were also listed (as discussed already in Santerne et al. 2012b).

3.3.3. No variation cases

For 18 giant-planet candidates, we found no significant RV, bisector, nor FWHM variation. The nature of these candidates remains uncertain: they might be planets that have too low a mass for our RV precision or they might be diluted EBs with a large flux ratio between the eclipse host and the target star, which make them undetectable in our spectroscopic data.

Assuming these candidates are planets, we derived their upper-limits in mass. For that, we analysed the data with the MCMC algorithm of the PASTIS software (Díaz et al. 2014a). We used an uniform prior for the RV amplitudes (between 0 and 100 km.s⁻¹), for the systemic RV (between -100 km.s⁻¹ and +100 km.s⁻¹), and for the argument of periastron (between 0 ° and 360 °). For the eccentricity, we used a Beta distribution as prior as recommended by Kipping (2013). We fixed the periods and epochs of transit to the ones found by *Kepler*. When only

⁹ The *Kepler* EB catalog is available at: http://keplerebs.villanova.edu

two or three different observed epochs were available, we fixed the eccentricity to zero. When enough RV were available, we fitted a Keplerian orbit. If sub-giant planet candidates were detected in the light-curve of the same system, we also included them in the model, even if their RV contribution is expected to be negligible. The choice of the model (circular vs eccentric) as well as the number of planets are described in the Appendix A together with the derived upper-limits. We report these upperlimits on the mass of the candidates, assuming they are planets, in the Table 4.

Among the 18 unsolved cases, one has a mass constraint which is still compatible with a brown dwarf (KOI-2679.01) and another one has a mass constraint compatible with a low-mass star (KOI-3783.01). Those two cases are giant-planet candidates transiting fast rotating stars for which precise RV measurements are difficult to obtain.

3.3.4. Particular cases

Some candidates we observed have masses that were already constrained by spectroscopy or TTV analysis. Our mass constraints are fully compatible except in two cases. The first case is KOI-1353.01. Assuming a circular orbit, we find a planet mass of $1.55 \pm 0.34 \text{ M}_{2}$ while Schmitt et al. (2014b) reported a mass of $0.42 \pm 0.05 \text{ M}_{2}$ for the same planet based on a TTV analysis. Our mass constrain is therefore significantly higher (at the $3.3 - \sigma$) than the one found by TTVs. At least three reasons could explain this discrepancy: first, we find a host which is also more massive at the $3.7 - \sigma$ level, second, the star is active which might have impacted significantly our RV or the transit times (Barros et al. 2013; Oshagh et al. 2013), and finally this planet might be significantly eccentric even if a low eccentricity has been reported by Schmitt et al. (2014b). For this case, more data and a better precision are needed to firmly conclude.

The second case is KOI-372.01 for which the mass was recently reported in Mancini et al. (2015) based on RV observations with the CAFE spectrograph. They found a RV amplitude of $132 \pm 6 \text{ m.s}^{-1}$ while our SOPHIE HR RV show no significant variation with a *rms* of 24 m.s⁻¹. The analysis of the SO-PHIE spectra and their comparison with the CAFE observations will be presented in a forthcoming paper (Demangeon et al., in prep.). We considered this case as unsolved.

Lastly, KOI-3663 b / Kepler-86 b, previously validated statistically by Wang et al. (2013), reveals some line-profile variations correlated with the RV data (See appendix A.41). More observations are needed to conclude on this case, and KOI-3663 b might not be a planet but a triple system. Without further evidence, we consider it as a planet in the rest of this article.

4. The false-positive rate

Based on the results of our spectroscopic survey, we can measure the false-positive rate of the *Kepler* giant-planet candidates, an extension of the previous rate $34.8 \pm 6.5 \%$ measured by Santerne et al. (2012b) for EGPs within 25 days orbital period.

4.1. The giant-planet false-positive rate

Among the 129 selected KOIs, we identified $34.9 \pm 5.2 \%$ of planets, $2.3 \pm 1.3 \%$ of brown dwarfs, $37.1 \pm 5.4 \%$ of EBs, $11.6 \pm 3.0 \%$ of CEBs, and $14.0 \pm 3.2 \%$ of unsolved cases, assuming a Poisson noise (see Fig. 4).

The unsolved cases are not EBs nor brown dwarfs, otherwise a large RV variation would have been detected. They could be either planets with a mass lower than what can be detected with SOPHIE or a stellar or planetary companion eclipsing a different star than the target one. In this later case, if the flux ratio between the target and the eclipse host is low enough, it is not possible to detect its contribution on the spectra, either by detecting its impact on the target line-profile shape (Santerne et al. 2015), or by detecting directly its line in the spectrum. This CEB could be either bound or chance-aligned with the target star. Following Santerne et al. (2012b), we assumed that the unsolved cases are composed by planets and CEBs with the same ratio as the observed one. This means that $75 \pm 11 \%$ of these unsolved cases are assumed to be planets, and $25 \pm 6 \%$ are likely faint CEBs.

We then find that the giant-planet candidates sample is composed by $45.3 \pm 5.9 \%$ of planets, $2.3 \pm 1.3 \%$ of brown dwarfs, $37.2 \pm 5.4 \%$ of EBs, and $15.1 \pm 3.4 \%$ of CEBs. This repartition of the nature of the giant-planet candidates is displayed in (Fig. 4). This gives a giant-planet false-positive rate of $54.6 \pm 6.5 \%$. Depending on the nature of the unsolved cases, the false-positive rate has a lower limit of $51.2 \pm 6.3 \%$ (if all unsolved cases are planets), and an upper limit of $65.1 \pm 7.1 \%$ (if they are false positives). Note that this value does not account for the false positives (about 50% of the total number of EGP transit detection) already identified by *Kepler* team.

If we repeat this analysis by dividing the sample in two, one for candidates with periods of less than 25 days (i.e. an updated value for the sample of Santerne et al. 2012b) and one for the candidates with periods longer than 25 days, we find that the false-positive rate is 53.4 ± 8.5 % and 56.4 ± 10.1 %, respectively. Note that the value for the short-period sample is higher than the one reported in Santerne et al. (2012b) for two reasons: (1) new candidates have been found on stars that were not observed by *Kepler* in 2012 and (2) we included in this study the candidates that were flagged with a poor vetting flag in Borucki et al. (2011b) and rejected from the Santerne et al. (2012b) sample.

The false-positive rate is however not uniform over orbital periods. If we split the sample in three for candidates with periods of less than 10 days, between 10 and 85 days, and between 85 and 400 days (see Section 5 for the reasons of this subsamples selection), we find false-positive rates of $46.7 \pm 9.3 \%$, $68.6 \pm 12.9 \%$, and $50.2 \pm 12.1 \%$ (respectively). The false-positive rate is therefore the lowest for short-period candidates and the highest for intermediate period ones.

4.2. Comparison with other false-positive rate estimates

The false-positive rate of the *Kepler* mission is a key element that describes the reliability of the *Kepler* candidates catalog for statistical analyses. Together with the pipeline completeness (Christiansen et al. 2013, 2015), this information is needed to accurately assess the underlying occurrence of planets, down to Earth-size planets in the habitable zone. The latter is the main objective of the *Kepler* prime mission (Borucki et al. 2009; Batalha 2014).

By modelling the expected distribution of planets and binaries in the *Kepler* field of view, Morton & Johnson (2011) found that the median false-positive probability among the Borucki et al. (2011b) candidates was as low as 5%. This value was not supported by spectroscopic observations of a sample of 44 giant candidates which revealed a false-positive rate as high as $34.8 \pm$ 6.5% (Santerne et al. 2012b), nor by the narrow-band GTC photometry of four small candidates in which two were found to be false positives (Colón et al. 2012).

Later on, Fressin et al. (2013) performed a new modelling of the expected population of planets and EBs in the *Kepler* field of view, based on the Batalha et al. (2013) candidate list. They found a median value of 9.4%, with a higher rate (29.3 \pm 3.1% within 25 days) for the giant-planet candidates which is compatible with the measurement of 34.8 \pm 6.5% (Santerne et al. 2012b). This median value was then revised by Santerne et al. (2013a) from 9.45% to 11.3% by accounting for secondary-only false positives.

Recently, Désert et al. (2015) found a false-positive rate as low as 1.3% (upper-limit of 8.8% at $3-\sigma$) based on the *Spitzer* near-infrared photometry of 51 candidates. However, this small set of candidates were selected to be representative of the KOI list from Borucki et al. (2011b), and not a well defined sample. As pointed out by the authors, the extrapolation of the falsepositive rate, from this small sample which represents 1.1% only of the planet candidates known today, to the entire sample of candidates, should be done with caution. Note that among these 51 *Spitzer* targets, 33 of them are orbiting in multiple systems that are known to have a very low a-priori probability of being false positives (Lissauer et al. 2012, 2014). The 18 remaining ones are relatively small planets, and only two are EGPs¹⁰.

Using high-resolution spectroscopy and RV, we find that more than half of the giant-planet candidates are actually not planets. This value is significantly higher than all the other values reported so far. This value is however difficult to compare with the previous ones for two main reasons: (1) the list of candidates are different – we used the Q1 - Q17 candidate list from Coughlin et al., in prep., while most of the aforementioned studies used the Q1 - Q6 candidate list from Batalha et al. (2013), with half as many candidates - and (2) the selection criteria are also different. As an example, Fressin et al. (2013) selected as giant-planet candidates all transit detections with an expected radius between 6 and 22 $R_\oplus,$ while our selection criteria is based on the observed transit depth (see Section 2). Therefore, we will not compare directly the numbers, but qualitatively discuss the differences and similarities found. Since the work of Fressin et al. (2013) is the most up-to-date simulation of the entire catalog of candidates, we will focus on the comparison between our observations and their results.

Fressin et al. (2013) predicted a false-positive rate of $17.7 \pm 2.9 \%$ for all the giant planet candidates within 418 days¹¹. This value is significantly lower than our observational value. However, Fressin et al. (2013) did not consider the fact that EBs might mimic the transit of an EGP. The underlying reason is that such false positives have a V-shaped transit (i.e. an impact parameter $b \ge 1$) and can be easily rejected. Some grazing planets, like CoRoT-10 b (Bonomo et al. 2010) or KOI-614 b (Almenara et al. 2015), also present the same V-shaped transit. Since those V-shaped candidates actually are in the catalogs, this scenario of false positive should be considered, as it is done in Morton (2012).

By not considering EBs as an important source of false positives, Fressin et al. (2013) overestimated the occurrence rate of EGPs in the *Kepler* field of view. Since they used this occurrence rate of EGPs to estimate the amount of planets transiting a physical companion to the target star, they also overestimated the abundance of this false-positive scenario. This scenario being the main source of false positives in the *Kepler* list of candidates (according to Fressin et al. 2013), it has an impact on all the population of planets.

Not all the EBs we identified are member of the *Kepler* EB catalog (14% are missing - Kirk et al., in prep) and two (KOI-1271.01 and KOI-6132.01) members of this catalog were not confirmed by our data to be EBs. The completeness of this catalog, used to estimate the fraction of false positives involving stellar systems, is thus lower than expected and the fraction of false positives composed by stellar systems is underestimated in the Fressin et al. (2013) analysis.

As an illustration, Fressin et al. (2013) predicted that among all target stars observed by *Kepler*, there are 4.7 triple systems, 8.0 background EB, and about 24.5 planets transiting physical companion to the target star that mimic EGPs. By observing only 125 stars among the bright half of the candidates, we found 15 candidates that we considered as CEBs. They are likely bound with the target stars (hence triple systems) because they have a systemic RV similar to the target one¹². This number of triple systems is three times larger than the one predicted by Fressin et al. (2013), for all the candidates. Hence, we predict roughly six times more triple systems than predicted¹³. On the other hand, we found no clear evidence for planets transiting a physical companion to the target star. They might be however among the unsolved cases. Therefore we observe a higher rate of triple systems than false positives made of planets, which is the opposite of what Fressin et al. (2013) predicted. The aforementioned reasons might explain this discrepancy. Note that only 66% of the EGP candidates were released in Batalha et al. (2013), which might also explain this difference with Fressin et al. (2013).

4.3. Extrapolation towards smaller planet candidates

Even if our spectroscopic observations bring no constraints to the large sample of small-planet candidates detected by *Kepler*, we can use the EGPs as a reference to qualitatively extrapolate the false-positive rate of small planets.

4.3.1. Undiluted-depth eclipsing binaries

The populations of small-planet candidates should be much less contaminated by EBs. Grazing eclipses (by stars or the rare brown dwarfs) can produce any transit depth but their occurrence rate is expected to decrease for transit depths below 1% (Santerne et al. 2013a). Therefore, this source of false positives should completely disappear towards shallower candidates.

4.3.2. Diluted-depth eclipsing binaries and transiting planet

Shallower transits produce lower S/N events at a given stellar magnitude, and the false-positive diagnoses are expected to be less efficient for shallow transits, e.g., the duration of the transit ingress and egress or the presence of a secondary eclipse is poorly constrained if the primary transit S/N is low. Therefore, false positives that mimic small planets are more difficult to screen out compared to the large ones.

¹⁰ These two EGPs are KOI-12 b and KOI-13 b. None of them is a false positive.

¹¹ Note that no giant-planet candidate has been found between 400 and 418 days.

¹² As discussed in Bognár et al. (2015), this seems not to be the case of KOI-3783.01.

¹³ This assumes that there is the same rate of triple systems mimicking giant-planet candidates around targets brighter and fainter than $K_p = 14.7$, and there are ~equal numbers of stars in these categories.

In addition, the dilution ratio also impacts the analysis. A planet candidate transiting a star of magnitude m_t with an observed depth of δ_t can be mimicked by an eclipse of depth δ_c on a contaminating star of magnitude m_c such as:

$$m_t - m_c = 2.5 \log_{10} \left(\frac{\delta_t}{\delta_c} \right) \tag{2}$$

Decreasing δ_t is achieved by decreasing δ_c and/or increasing m_c : i.e. fainter false-positive hosts and/or smaller companions. Those fainter hosts could be either smaller or farther away stars that are, in both cases, more common, as previously discussed by Brown (2003).

4.3.3. The false-positive rate of small planets

By combining both effects discussed in Section 4.3.2, we thus expected that the total number of false positives invoking diluted-depth transits or eclipses increases towards smaller candidates and that we should be less efficient to rule them out. However, the false-positive rate is defined as the relative fraction of false positives against bona-fide planets among the candidates. Thus, decreasing the transit depth of the candidates corresponds to explore smaller planet populations that are more common according to planet-formation synthesis (e.g. Mordasini et al. 2009b; Nayakshin 2014) and the results from radial velocity surveys (e.g. Howard et al. 2010; Mayor et al. subm.). Therefore, even if the absolute number of false positive increases by decreasing the transit depths, the relative value (i.e the false-positive rate) might not necessarily increase.

We discussed previously that the absolute number of false positives is expected to increase towards smaller planet candidates. As pointed out by Latham et al. (2011) and Lissauer et al. (2011), however, about one third of the candidates smaller than Jupiter are found in multiple systems, in agreement with the first results of RV surveys (e.g. Bouchy et al. 2009b; Mayor et al. subm.). Furthermore, those multiple candidates have a very low *apriori* probability of being false positives (Lissauer et al. 2012, 2014). Therefore, our predicted increase of false positives towards small planet candidates should be mostly concentrated on the candidates that are not in multiple systems. Any physical interpretation on the nature of these small-and-single, unconfirmed candidates might thus lead to wrong conclusions.

4.4. Comparison between giant-planet and false-positive host properties

Several studies have tried to infer some planet – star properties correlation, such as with the effective temperature of the host star (e.g. Howard et al. 2012), or its metallicity (e.g. Buchhave et al. 2014; Wang & Fischer 2015), as they provide direct tests to planet-formation theories. However, if the false positives are not accounted for and have a different host parameters distribution, they might alter the underlying correlation. To test this, we display in Fig. 5 the cumulative distributions of the effective temperature and iron abundance of the planets and false positives hosts as well as all the *Kepler* targets observed during Q1 – Q16. Note that we considered here as planets only the 45 ones that have been well established in our sample. The stellar parameters are from Huber et al. (2014).

We find that most stars hotter than 6500 K host false positives and very few host EGPs. This might be an observational bias since planets around hot, fast-rotating, and active stars are more difficult to find and characterise than those around Sun-like

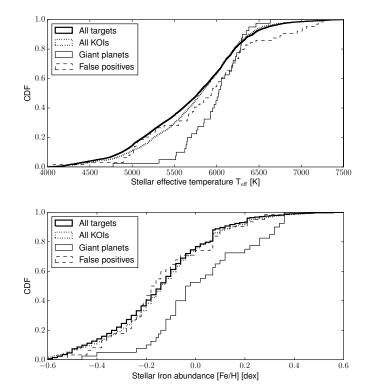


Fig. 5. Cumulative distribution functions (CDF) of the effective temperature (top panel) and the iron abundance (bottom panel) for all the *Kepler* targets (solid and thick line), the secured EGPs in our sample (solid line), and the false positives identified by our spectroscopic surveys (dashed line). The stellar parameters are from Huber et al. (2014).

stars. We also find relatively few EGPs orbiting stars cooler than the Sun and that the giant planets preferentially orbit metal-rich stars, which confirms the RV results (e.g. Sousa et al. 2011, see also Section 6.3).

We computed the Anderson – Darling (AD) test¹⁴ between the distributions of the giant-planet and the false-positive hosts with the *Kepler* targets and candidates host (*p*-values listed in Table 5). We find that the distributions of stellar effective temperature and iron abundance between the target stars and candidate hosts (all KOIs) are different¹⁵. This is also the case between the giant-planet hosts and both the target stars and the candidate hosts. However, the distributions of [Fe/H] and T_{eff} are not significantly different between the false-positive hosts and the target stars. Those results are expected since the fraction of binaries is relatively constant in the regime of stars we are the most sensitive to (T_{eff} between 5000 K and 6500 K and [Fe/H] between -0.4 dex and 0.4 dex ; Raghavan et al. 2010).

By comparing the distributions of stellar properties for different samples of stars hosting either EGPs, false positives, candidates or just field stars, we show that the presence of false positives have two main implications. First, the determination of the occurrence rate of EGPs as a function of the stellar properties

¹⁴ The Anderson – Darling test is recommended by Hou et al. (2009)to estimate the probability that two random variables are drawn from the same underlying distribution. It is more sensitive to the differences in the wings of the distribution, whereas the Kolmogorov – Smirnov (KS) test is mostly sensitive to its median. Both tests are non parametric and distribution free. The AD test is more computational expensive than the KS test.

¹⁵ We consider as significantly different all p-values smaller than 1%.

based on the candidates list cannot be correct with ~ 55% false positives. Then, one may overestimate the occurrence of small planets orbiting metal-rich stars, if a significant fraction of the false positives are made of EGPs transiting stellar companions to the target star (as claimed by Fressin et al. 2013). On the other hand, if small planets are mostly mimicked by EBs, their metallicity distribution might not be significantly different than the field stars. Therefore, the determination of the planet occurrence rate as a function of the stellar host properties, without screening out the false positives, should be done with caution, as it might lead to wrong results.

5. Giant-planet occurrence rates

In this Section, we analyse the secured and likely EGPs in our sample. The first information we can derive from this cleaned sample is the occurrence rate of EGPs.

5.1. The occurrence rate of giant planets within 400 days

To measure the occurrence rate of planets, we need to determine: (1) a reference stellar sample, (2) the number of transiting planets in this reference stellar sample, and (3) the various corrections that should be applied, such as the number of non-transiting planets and the planets missed by incompleteness of the pipeline. We discuss these points below.

5.1.1. The stellar reference sample

The *Kepler* prime mission focused on solar-like stars (Huber et al. 2014), we thus define our stellar reference sample to match the properties of such stars. Our transit-candidate selection is biased toward dwarf hosts, and is quite insensitive to sub-giant and giant hosts around which jovian planets have transit depth shallower than 0.4%. Thus, we need to determine how many FGK dwarfs *Kepler* observed.

In previous works that attempt to measure occurrence rates of planets (e.g. Howard et al. 2012; Petigura et al. 2013), the observed atmospheric parameters $(T_{eff}, \log g)$ were used to select solar-like dwarfs, to fit the historical Morgan - Keenan classification of stars (Morgan & Keenan 1973). Using these selection criteria, it is however difficult to make the distinction between main-sequence and sub-giant stars in the regime of early G- and F-type stars. For example, a star with $T_{eff} = 5000$ K and log g = 4.1 cm.s^{-2} (at solar metallicity) is a sub-giant while another star with the same surface gravity but with a T_{eff} of 6500 K is still in the main-sequence. Because of their large radius, planets transiting sub-giants and giant stars are more difficult to detect. Thus, a stellar reference sample composed by a substantial fraction of evolved stars might lead to underestimation of the planet occurrence rates (unless this effect is taken into account). This problem does not occur for late G-, K-, and M-type stars because their lifetime in the main-sequence is longer than the age of the universe. Since both the T_{eff} and $\log g$ vary during the evolution of stars in the main-sequence and beyond, they are not the best parameters to select a stellar reference sample.

To determine our stellar reference sample, we chose the stellar mass and radius as selection parameters, The mass of stars does not change significantly during their evolution, except at very late stages. The mass is also the fundamental parameter used in planet-formation synthesis (e.g. Mordasini et al. 2009a) since it is expected to scale with the mass of the disk, for the mass range considered here (Andrews et al. 2013). During the main sequence and sub-giant phases, the stellar radius increases in a strictly monotonic way. These reasons make the stellar mass and radius better parameters to select a stellar sample composed only by main-sequence stars. This requires to define the radius of stars at the end of their main-sequence life.

We used the latest version of the STAREVOL stellar evolution code (Charbonnel & Palacios 2004; Lagarde et al. 2012, Amard et al., in prep.), with the solar composition following Asplund et al. (2009). The metallicity is fixed to a solar value (Z = 0.0134) and the mixing length parameter calibrated to a solar model taken as $\alpha_{MLT} = 1.702$. We determined the end of the main-sequence when the Hydrogen abundance in the core is $X(H_I) < 10^{-7}$. The main parameters of solar-type stars at the end of the main sequence are listed in Table 6. We adopted the stellar radius listed in this table as the maximum value to select dwarf stars. Figure 6 displays all the *Kepler* targets, candidate host, and the bright giant-planet hosts in the $M_{\star} - R_{\star}$ space. The adopted maximum radius for the dwarf stars is also represented.

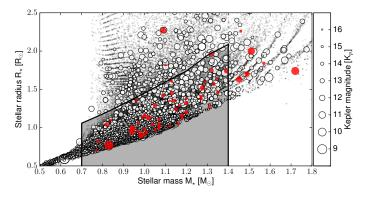


Fig. 6. Stellar mass – radius diagramme of the targets observed by *Kepler* during the quarters Q1 – Q16 (black dots), the candidate hosts (white circles) and the bright giant-planet hosts (red circles). The data are from Huber et al. (2014) except for the giant-planet hosts which are taken from the Table 7. The size of the mark for the two latter samples corresponds to the *Kepler* magnitude. The grey region displays the selected dwarfs. Note that one secured EGP transits a star bigger than 2.5 R_{\odot} (KOI-680) and is not represented here.

During the *Kepler* prime mission, a relatively small fraction of dwarf stars were observed with $M_{\star} < 0.7 M_{\odot}$ (10.0%) and $M_{\star} > 1.4 M_{\odot}$ (3.9%). By selecting only the dwarfs that have a magnitude $K_p < 14.7$, only 6.2% of them are smaller than 0.7 M_{\odot} and 9.1% are more massive than 1.4 M_{\odot} . By selecting the bright dwarfs in the range 0.7 – 1.4 M_{\odot} , which corresponds to a spectral type F5 – K5 (Cox 2000), we selected 84.8% of the observed bright dwarfs. Because a relatively small amount of bright low-mass or massive dwarfs have been observed by *Kepler*, measuring the occurrence rate of EGPs around those stars will be strongly limited by small-number statistics.

To determine our stellar reference sample, we selected the *Kepler* targets that have a magnitude $K_p < 14.7$, a mass in the range $M_{\star} \in [0.7; 1.4] M_{\odot}$, and a radius smaller than the ones listed in the Table 6. We used the stellar parameters of Huber et al. (2014) and found a total number of bright, solar-type dwarfs observed by *Kepler* of 58831. In spite of the large uncertainties on the stellar masses (~ 20%) and radii (~ 40%) in the Huber et al.'s catalog, the total number of dwarfs is expected to be statistically accurate.

Note that if we select the stellar reference sample based on $T_{eff} \in [4410; 6650]$ K and log $g \in [4.0; 4.9]$ cm.s⁻², we find

a number of 59873 bright dwarfs observed by *Kepler*¹⁶. Thus, selecting the stellar reference sample based on T_{eff} and log g or stellar mass and radius does not change significantly our results.

5.1.2. Sample of transiting planets

Once the reference sample has been well defined, we need to determine how many EGPs in total are transiting those stars. In our giant-planet candidate sample, there are 45 secured transiting planets and 18 candidates that could be either planets or false positives. Since we expected the majority of the latter to be planets, we consider them as "likely planets". We report in Table 7 the transit, planet and stellar parameters of these 63 objects, from literature values. When planets have been analysed in different papers, we kept as adopted values the most updated or complete analysis of the systems. Similarly, we adopted the stellar parameters from, e.g. Torres et al. (2012) or Santos et al. (2013), when available, because those studies used higher-S/N data than in the discovery papers, leading to more reliable results. By default, when no detailed analysis of the photometric or spectroscopic data have been reported, we used the transit and planet parameters provided in NASA exoplanet archive¹⁷ and the stellar parameters from Huber et al. (2014). The parameters in Table 7 are thus heterogeneous.

5.1.3. Survey corrections

We identified six corrections that have to be accounted for to derive the occurrence rates of EGPs within 400 days, based on our data. We call them C^T , C^R , C^L , C^S , C^D , and C^C . We describe and discuss them below.

- C^T : correction for the geometric transit probability (the upper script *T* refers to transit probability). Following Howard et al. (2012), for each planet transiting a star of radius R_{\star} with a semi-major axis *a*, there are a/R_{\star} times more planets (both transiting and non-transiting). Therefore, we defined the correction for the transit probability such as $C^T = a/R_{\star}$. This parameter is directly measured on the light curve and does not rely on the stellar parameters.
- C^R : correction for the probability that the planet host belongs to the stellar reference sample or not (the upper script *R* refers to the reference sample). To estimate this correction, we bootstrapped 1000 times the planet-host mass and radius within their uncertainty, assuming they follow a Gaussian distribution. Then, we apply our reference sample criteria, defined in Section 5.1.1, and determined C^R as the fraction of hosts that satisfy the reference sample cirteria. The values of C^R ranges from 0% for evolved stars like KOI-680 (Almenara et al. 2015), to 100% for well-characterised solar-like dwarfs such as KOI-1 (aka TrES-2; Huber et al. 2014).
- C^L : correction for the likelihood of the object to be a planet or not (the upper script *L* refers to planet likelihood). The majority of the EGPs considered here have been well established using various techniques ($C^L = 1$). For the candidates for which we detected no significant RV variation, we failed in ruling out all false-positive scenarios, as already discussed in Sections 3.3.3 and 4. However, we estimated in Section 4 that about 75% of them should be planets, so $C^L = 0.75$.
- C^S : correction to the selection criteria used to define the transiting EGP sample (the upper script S refers to the selection

criteria). Depending on the stellar and planetary radii, the transit depth of EGPs might be lower than 0.4% or larger than 3%. These selection criteria were defined to include the majority of planets, but a fraction might have been missed, mostly grazing planets. To estimate this correction, we simulated 10⁵ mock planetary systems. The stellar mass and radius were chosen uniformly within our definition of solartype dwarfs (see Section 5.1.1)¹⁸. The orbital inclination was drawn from a Sine distribution, which corresponds to a uniform distribution of both the inclination and longitude of ascending node. The period was fixed to 10 days which is close to the median of the giant-planet periods and we considered circular orbits. Then, we assumed a radius distribution of EGPs that corresponds to the observed one (based on EGP radius listed in the NASA exoplanet archive). This radius distribution is an asymmetric Gaussian such as $R_p = 1.19^{+0.18}_{-0.21}$ R_{2} . We used the JKTEBOP code (Southworth 2008) assuming the limb darkening coefficients from Claret & Bloemen (2011) to simulate the transit light curve and determine the transit depth. Finally, C^S is defined as the fraction of planets with transit depth in the range [0.4%; 3%] over the total number of transiting planets. We determined this correction per bin on stellar mass that we displayed in Fig. 7. The mean value of C^{S} over all stellar masses is 77%, with values ranging from 37% for the lowest mass stars in our reference sample to 91% for Sun-like stars.

- − C^D : correction to the non-uniform distribution dwarf stars (the upper script *D* refers to dwarfs distribution). We have more chances a priori of finding a transiting planet among the most abundant population of stars, i.e., stars with mass in the range 1 – 1.1 M_☉). However, the distribution of giant-planet hosts might be (and actually is) different. To completely account for this effect, we would need to explore all the stellar parameters (at least the mass and [Fe/H]) simultaneously, but we do not have a stellar reference sample large enough for that. So, for a first-order correction, we considered only the distribution of stellar masses. We defined C^D as the normalised distribution of dwarf masses in the stellar reference sample. This distribution is displayed in Fig. 7. The values of C^D range from 0.25 to 2.14.
- C^C : correction to account for the detection pipeline completeness, i.e. the number of transiting planets missed by the detection pipeline (the upper script *C* refers to the completeness). This has been thoroughly studied in Christiansen et al. (2013, 2015). In particular, they found that the detection efficiency of EGPs transiting bright, solar-type dwarfs is better than 95% over orbital periods up to 400 days (Christiansen et al., private communication) based on the Q1 Q17 data. Therefore, we assigned a value of $C^C = 0.95$ for all EGPs in our sample.

The values of the all correction factors, but C^{C} which is constant, are provided in Table 8.

5.1.4. The occurrence rates and their uncertainties

The occurrence rate is defined as the ratio between the number of transiting planets, n_t , corrected by the six aforementioned effects

¹⁶ This corresponds to F5 - K5 dwarfs according to Cox (2000).

¹⁷ http://exoplanetarchive.ipac.caltech.edu

¹⁸ While the maximum stellar radius is defined based on the evolution tracks (see Table 6), we determined the minimum stellar radius as the lower envelope of the *Kepler* targets.

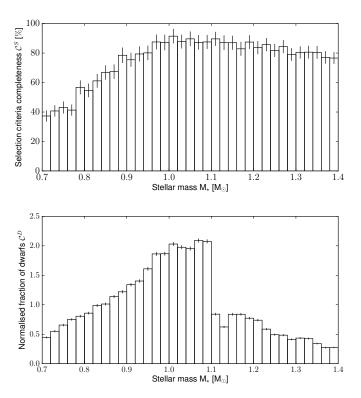


Fig. 7. Correction factors to compensate for the candidates selection $(C^S - \text{upper panel})$ and the non-unformity distribution of the dwarfs stars $(C^D - \text{lower panel})$.

over the total number of dwarfs in the reference sample, N_{\star} :

$$O = \frac{1}{N_{\star}} \sum_{i=1}^{n_i} \frac{C_i^T C_i^R C_i^L}{C_i^S C_i^D C_i^C}.$$
 (3)

The main uncertainty is based on the fact that we are dealing with relatively small number statistics. This occurrence rate is based only on 63 transiting planets (secured and likely). Thus, we consider that our uncertainty is dominated by a Poisson noise that scales with the number of detected transiting planets (n_t), and we define the occurrence rate uncertainty, σ_O , such as:

$$\sigma_O = O \frac{\sqrt{n_t}}{n_t} \,. \tag{4}$$

Applying the two latter equations in the entire sample, we find that the occurrence rate of EGPs within 400 days is $4.6 \pm 0.6 \%$.

We computed the occurrence rates in different bins of orbital periods, as in Fressin et al. (2013). Tables 6, 7, and 8 provide all the values needed to derive the occurrence rates of EGPs in different ranges of orbital periods. Our derived values are displayed in Fig. 8 and listed in Table 9. This shows that the overall occurrence rate of EGPs increases towards longer orbital periods. However, this increase is not monotonic. We can clearly see the pile-up of hot jupiters at about 5 days followed by a sharp decrease in the occurrence rate for planets with orbital periods in the range 10 - 17 days. The occurrence rate in this period range is one order of magnitude lower than the one at 5 days. Then, the occurrence rate increases up to about 85 days before reaching a plateau up to 400 days.

These variations of the occurrence rate highlight the underlying populations of hot jupiters, period-valley giants and temperate giants that were already pointed out by RV surveys more than a decade ago by, e.g. Udry et al. (2003). These populations of giant planets, especially the pile-up of hot jupiters, were however not confirmed by previous analyses of the *Kepler* detections (Howard et al. 2012; Fressin et al. 2013). The reason for that is the presence of false positives that have a different period distribution and dilute the underlying distribution of planets.

5.2. Comparison with other yields

We compare now our results with the two major estimates of the giant-planet occurrence rates: the one of Fressin et al. (2013) that is also based on Kepler photometry (using only the Q1 -Q6 results), and the one of Mayor et al. (subm.) that is based on HARPS and CORALIE RV. All analyses were performed on similar stellar populations (FGK dwarfs) located in different regions: a few hundreds of parsec above the galactic plane for the Kepler field of view (FOV) and in the solar neighborhood for HARPS and CORALIE. However, the selection of the EGPs is slightly different between the analyses: while we selected EGPs based on their deep transit, Fressin et al. (2013) selected all planets with an expected radius in the range $6 - 22 R_{2}$, and Mayor et al. (subm.) considered the limit for the runaway accretion of $50\,M_\oplus$ to select EGPs. These differences in the definition of what is an EGP is clearly a limitation for this comparison, and thus, it should be interpreted with caution.

To compare our results with the ones of Mayor et al. (subm.), we re-compute the occurrence rates of EGPs in their period ranges and masses above 50 M_{\oplus} . We used their detection limits to correct for the missing planets and derive the occurrence rates. We assumed an uncertainty which follows a Poisson noise on the number of detected planets, as in equation 4. Our determination of the Mayor et al. (subm.) occurrence rates for the different ranges of periods is reported in Table 9. We also report in this table the values from Fressin et al. (2013). In this table, we report both the values in each bin of periods and the cumulative values.

We find no significant difference (within less than $1-\sigma$) between our estimation of the EGP occurrence rates and the one using Mayor et al.'s data, in all the bins. The values of the occurrence rate integrated within 400 days are also compatible between the three analyses.

To further compare the results between the three studies, we computed the occurrence rates for each population of EGPs: the hot jupiters with orbital periods of less than 10 days, the period-valley giants with orbital periods between 10 and 85 days, and finally the temperate giants with orbital periods between 85 and 400 days. We also compare the values found in the literature for the occurrence rate of hot jupiters. All these values are listed in Table 9, and plotted in Fig. 9.

The four occurrence rates of hot jupiters based on the *Kepler* data (i.e. Howard et al. 2012; Santerne et al. 2012b; Fressin et al. 2013, and this work) are fully compatible, in spite of differences in the candidate or planet selections, and stellar reference sample. The reported values are in the range 0.4 - 0.5 % for FGK dwarfs. However, this value seems to be systematically different with the values measured independently by RV in the California Planet Survey (Wright et al. 2012) and the Swiss-led planet survey (Mayor et al. subm.). The latter values are also fully compatible with the estimates from the *CoRoT* space mission, in both galactic directions (towards the center and anti-center of the galaxy Santerne 2012; Moutou et al. 2013). In spite of their

large uncertainties, these four estimates reported an occurrence rate of ~ 1 %, hence about twice more hot jupiters than in the *Kepler* field (see Fig. 9). Bayliss & Sackett (2011) reported a hot jupiter occurrence rate as low as $0.10^{+0.27}_{-0.08}$ % from the groundbased SuperLupus survey. This is however based on very small statistics, since only one hot jupiter has been established in this survey, with two other candidates. Therefore, this result is difficult to interpret and to compare with other transit surveys, which detected several tens of planets.

This difference, if real, might be explained by various effects. First, it might be an overestimation of the Kepler pipeline completeness. This is quite unlikely since hot jupiters present high-S/N transits and thus are easily detected. Even though they would have been missed by the Kepler detection pipeline, they would have been found by the Planet Hunters community (Fischer et al. 2012). Then, it might be an overestimation of the numbers of dwarfs in the reference sample. If the $\log g$ of the Kepler targets are systematically overestimated, there would be a large fraction of giant and subgiant stars in our reference sample. As discussed in section 3.2.2, we have no evidence for this systematic bias in the log g. Finally, the discrepancy with RV results could come from an overestimation of the hot Jupiter population in RV surveys, due to the minimum mass parameter rather than the true mass. Some low-mass stars with low inclination (as in Díaz et al. 2012; Wright et al. 2013) could contaminate the sample. This is however quite unlikely since they would produce line-profile variations (Santerne et al. 2015) that were monitored by Mayor et al. (subm.).

If this difference between the occurrence rates of hot jupiters found by Kepler and other instruments is real, it should have a physical origin. The metallicity of the host star is well known to drive the formation rate of EGPs (e.g. Santos et al. 2001). Therefore, if the different stellar populations probed by these surveys have significantly different metallicities, it should have an impact on the number of EGPs found. The median metallicity of dwarfs in the solar neighborhood has been found to be of about -0.08 dex (Sousa et al. 2008) and ~ 0 dex for both CoRoT pointing directions (Gazzano et al. 2010; Cortés et al. 2015). The median metallicity of the Kepler dwarfs in our reference sample is -0.18 dex using the values from Huber et al. (2014) or -0.03 dex from LAMOST (Dong et al. 2014). The difference of metallicity of about 0.15 - 0.2 dex between the Kepler dwarfs (using the metallicities from Huber et al. 2014) and the ones from the solar neighborhood and the CoRoT fields could well explain a factor of two in the occurrence rates of EGPs, as predicted by e.g. Fischer & Valenti (2005).

Recently, Wang et al. (2015) suggested that the difference of hot jupiters between the solar neighbourhood and the Kepler FOV might be explained by the difference of stellar multiplicity rate, hence affecting their formation rate. To test that, we can use the fraction of detached EBs as a proxy of the stellar multiplicity rate. Using the results of Raghavan et al. (2010), Santerne et al. (2013a) estimated a fraction of EBs with transit depth deeper than 3% in the solar neighbourhood to be $0.53 \pm 0.14\%$. In the *Kepler* FOV, it has been estimated to be 0.79 ± 0.02 % using the second version of the *Kepler* EB catalog (Slawson et al. 2011). In the *CoRoT* fields, the value is $0.94 \pm 0.02\%$ (Deleuil et al., in prep.). Therefore, if the stellar multiplicity rate was the reason of the difference in the occurrence rate of hot jupiters, there should be even less of those planets in the CoRoT fields, which seems excluded. If the multiplicity affects the formation rate of EGPs, it is probably a second-order effect compared with the stellar metallicity.

The occurrence rates of period-valley giants also show about a factor of two between our value and the ones of Mayor et al. (subm.) and Fressin et al. (2013). With only one independent estimation of the occurrence rate outside the *Kepler* FOV, this difference might be only the results of small numbers statistics and thus is not significant.

In the population of the temperate EGPs, the three values are fully compatible. The occurrence rate in the *Kepler* FOV is not lower by a factor of two compared with the solar neighborhood. Note however that this population of transiting planets is the most difficult one to establish by RV, since the expected amplitudes are lower than for shorter periods planets. As a result, only half of the *Kepler* objects used to compute the occurrence rate in this period range are well established¹⁹.

5.3. Occurrence rate of brown dwarfs in the brown-dwarf desert

We identified three transiting candidates that have a mass in the brown dwarf regime. These objects have orbital periods of less than a 400 days and thus are rare members of the so called brown-dwarf desert (Armitage & Bonnell 2002). The orbital periods probed by Kepler and our observations correspond to the "driest region" of this desert (Ma & Ge 2014; Ranc et al. 2015). In spite of their very low number, we can derive a first measurement of their occurrence rate. We followed the same procedure as for EGPs, with the same stellar reference sample (see Section 5.1.1). We list in Table 10 the adopted parameters of these brown dwarfs and in Table 11 their occurrence correction factors, similar to the ones described in section 5.1.3. We derived an overall occurrence rate of brown dwarfs within 400 days of orbital period to be as low as 0.29 ± 0.17 %²⁰. Therefore brown dwarfs are about 15 times less common than EGPs in the considered range of periods.

This value is fully compatible with the one derived by Csizmadia et al. (2015) based on the *CoRoT* data. Note however that the brown dwarfs detected by *CoRoT* have orbital periods of less than 10 days, while in our sample, they have periods between 10 and 170 days. This difference is most likely due to small number statistics.

The physical properties of giant planets and their hosts

In this section we analyse in more details the physical properties of the 63 EGPs (secured and likely) in our sample and discuss them in the context of the other planets characterised so far, using the physical properties listed in Table 7.

6.1. Mass and density of giant planets

Our spectroscopic survey of *Kepler* giant-planet candidates provides mass constraints to 40 giant exoplanets (15 well characterised and 25 upper limits). The 23 remaining planets were characterised by other means (e.g. other spectroscopic facilities or TTVs analysis) published in the literature. Combined with the radius measured by *Kepler*, this allows us to derive the bulk density of these exoplanets. We display their bulk density as a

¹⁹ For comparison, in the population of hot jupiters more than 80% of the objects are secured.

²⁰ Since no brown dwarfs were found with orbital period longer than 200 days, the same value would be found for brown dwarfs within 200 days of orbital period

function of their mass in Fig. 10, similarly as in Hatzes & Rauer (subm.).

As expected, the large majority of the EGPs in our sample follow the same trend as pointed out in Hatzes & Rauer (subm.): the bulk density of EGPs strongly correlate with their mass. This is a direct consequence of the fact that the radius of EGPs and brown dwarfs is nearly constant (within $\sim 30\%$) over two decades in mass, provided they are mostly made of hydrogen and helium (Guillot 2005).

However, three objects that we considered as EGPs in our sample are clearly outliers in this diagram. We annotate their name in Fig. 10. First, there is the case of KOI-410.01 which has a radius (according to Rowe & Thompson 2015) of 4.9 R_{γ} for a mass upper-limit of 3.4 M_{γ} (Bouchy et al. 2011). This gives to this candidate an extremely low density of less than 0.02 g.cm⁻³. Therefore, KOI-410.01 is either a unique case of extreme inflation for a hot jupiter or, most likely, it is not a planet but a CEB. Kepler-63 b (Sanchis-Ojeda et al. 2013) and KOI-221.01 (this work) are well above the giant-planet branch. These two objects are most likely low-mass planets contaminating our giant-planet sample. These three outliers with no mass determination are probably not EGPs and will not be considered in the rest of the discussion.

Using all the planets well characterised so far, we find an empirical lower envelope from the density – mass diagram of planets (see Fig. 10). This lower envelope is of the functional form:

$$\rho_{\text{lower}}\left[\rho_{2_{+}}\right] = \sqrt{\left(\frac{M_{p}^{1.5}}{2.2^{3}}\right)^{2} + \left(\frac{0.04}{M_{p}^{0.5}}\right)^{2}},$$
(5)

with M_p the planet mass expressed in M_{γ} . This form was defined using all exoplanets with a mass constrained at better than 1- σ . Considering only those constrained at better than 3- σ does not change the form of this lower enveloppe.

Assuming this lower density envelope for exoplanets, we find that Kepler-63 b and KOI-221.01 have lower limits in mass of 0.035 $M_{2_{+}}$ (11 M_{\oplus}) and 0.019 $M_{2_{+}}$ (6.2 M_{\oplus}), respectively. For a given mass, we expect to find close to this limit objects which have the highest fraction of hydrogen and helium (i.e. lowest fraction of heavy elements), highest irradiation level and youngest age of the sample (see Guillot 2005). Evaporation also plays a role and could explain the functional form of Eq. (10) at least in the small mass domain (see Lopez et al. 2012; Owen & Wu 2013).

Applying the same lower density envelope to all the EGPs in our sample for which we only have a upper-limit constraint, we can estimate their minimum mass and thus their minimum RV amplitude. This can be used then to determine the precision needed by future follow-up observations to characterise these objects. We list in Table 12 the minimum mass we find for these candidates and planets together with their minimum RV amplitude assuming a circular orbit.

Finally, from the population of giant and low-mass planets in this $M - \rho$ diagram, five objects seem not to follow the global trend: Kepler-51 b, c, d (Masuda 2014), Kepler-79 d (Jontof-Hutter et al. 2014), and Kepler-87 c (Ofir et al. 2014). These planets are very low-mass low-density planets. No modelling of their internal structure has been reported in the literature so far. We believe that determining the internal structure of such lowdensity planets might be challenging for current models but this would allow us to better understand the nature of these particular objects. We note, however, that these five planets have been characterised thanks to TTV analyses, which might be biased in the presence of an unseen (i.e. non-transiting) companion or in the presence of stellar activity (Oshagh et al. 2013; Barros et al. 2013). Some cases of TTV-mass determination were revealed to be systematically lower than RV mass determination as pointed out by Weiss & Marcy (2014). To date, very few objects have been characterised independently by both techniques (Weiss et al. 2013; Barros et al. 2014; Bruno et al. 2015). A RV follow-up of these very low-mass low-density planets might reveal a completely different nature for these objects.

6.2. Radius vs. irradiation

The radii of EGPs largely depends on the irradiation level that they receive which regulates the rate at which they cool down and contract (Guillot et al. 1996). This is controlled both by their atmosphere and interior radiative zone, with a higher irradiation implying a warmer atmosphere and a slower contraction. However, some EGPs, like KOI-680 (Almenara et al. 2015), exhibit a radius that cannot be explained by conventional models, up to about 2 R_{γ} . The reason for this inflation of EGPs is yet not completely understood. Different physical processes are proposed such as mechanisms driven by stellar flux heating, tidal heating, or Ohmic dissipation (see Baraffe et al. 2014, for a review). To identify the inflation mechanism, but also to further understand how the atmosphere controls the contraction, we need to characterise EGPs over a large range of physical properties. By exploring a sample of giant transiting exoplanets up to orbital periods of 400 days, we probed planets receiving a large range of stellar insolation flux. This insolation flux is defined as:

$$S_{\rm eff} = \sigma_{sb} a^{-2} \operatorname{T_{eff}}^4 R_{\star}^2 , \qquad (6)$$

with $\sigma_{sb} = 5.6704 \times 10^{-5}$ the Stefan – Boltzmann constant, *a* the semi-major axis of the planet, and T_{eff} and *R*_{*}, the effective temperature and radius of the host star.

We display in Fig. 11 the measured radius of EGPs from our sample as a function of the stellar insolation flux they received. In this figure, we make the distinction between the secured and likely exoplanets and show the other EGPs²¹ detected and characterised by ground-based observatories like Super-WASP (Pollacco et al. 2006), HAT (Bakos et al. 2004), and from the *CoRoT* space telescope (Baglin et al. 2006).

First, we can see that thanks to ~ 4.5 years of observation, *Kepler* was able to explore EGPs receiving about 100 times less flux from their stars than the ones found by groundbased observatories, hence paving the way between hot jupiters and the solar system giants. The least irradiated object in our sample is KOI-1411.01 (likely a planet) with an insolation of $S_{\text{eff}} \approx 6.8 \times 10^5 \text{ erg.cm}^{-2} \text{.s}^{-1}$. This is only 13 times more than received by Jupiter. Among the non-Kepler detections, only CoRoT-9 b (Deeg et al. 2010) is an EGP with an insolation below $10^7 \text{ erg.cm}^{-2} \text{.s}^{-1}$.

Then, as already pointed out by Demory & Seager (2011), there is a clear lack of inflated EGPs receiving a moderate irradiation (see Fig. 11). Only KOI-3681.01 shows a radius of about 2 R₂₊ for an insolation of ~ 10⁷ erg.cm⁻².s⁻¹, but has of a large uncertainty. However, our preliminary results show that the stellar host is not a F-IV star as reported by Huber et al. (2014) but a dwarf with a radius of about half the value reported in Table 7. Thus this planet is much smaller and less irradiated than it appears here. All planets with an insolation of $S_{\text{eff}} < 10^8 \text{ erg.cm}^{-2}.\text{s}^{-1}$ have a radius smaller than ~1.2 R₂₊ (see

 $^{^{21}}$ We selected as EGPs all objects listed in NASA exoplanet archive with a radius larger than 0.3 $R_{\rm Q_{\star}}$.

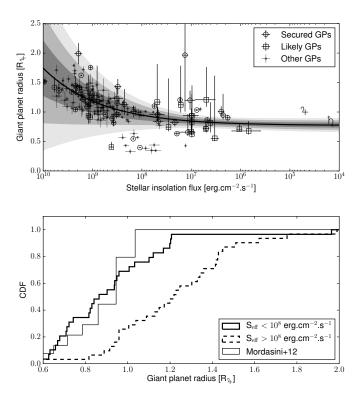


Fig. 11. Top panel: radius of giant planets as a function of their stellar insolation flux S_{eff} . The open circles are the secured planets, the open squares are the likely ones and the dots are the non-*Kepler* objects. The solid line represent the best model of eq. 7 and the greys regions represent the 1-, 2-, 3- σ (from dark to light grey) confidence interval for this best model, as described by the covariance matrix provided in eq. 8. Bottom panel: normalised cumulative distribution (CDF) of the radius of giant planets listed in Table 7 for objects receiving more (dashed thick line) or less (solid thick line) insolation flux than $10^8 \text{ erg.cm}^{-2} \text{ s}^{-1}$. The prediction from Mordasini et al. (2012b) is shown for comparison (age of 5 Gyr - solid thin line). This prediction is for planet with orbit > 0.1AU, which correspond to $1.4 \times 10^8 \text{ erg.cm}^{-2} \text{ s}^{-1}$ for a Sun-like star.

Fig. 11). A few objects show a radius of ~0.5 R₂₊ for an insolation of $S_{\rm eff} \approx 10^8$ erg.cm⁻².s⁻¹, but they are likely of different composition than H – He gas giants.

In Fig. 11 (lower panel), we display the cumulative histograms of the EGP radius (both likely and secured planets) for the ones receiving more or less insolation than $10^8 \text{ erg.cm}^{-2} \text{.s}^{-1}$. The Anderson – Darling test gives a *p*-value at the level of 2×10^{-4} that they have the same distribution. This clearly shows that the atmosphere of EGPs receiving a high insolation are dominated by different physical processes than the low-insolation ones.

Fitting all the planets displayed in Fig. 11, we find that the distribution of EGP radius might be modelled as a function of the insolation flux with the following relation:

$$R_p = a_s \times (S_{\text{eff}})^{b_s} + c_s \,, \tag{7}$$

with $a_s = 1.895 \times 10^{-4}$, $b_s = 0.371$, $c_s = 0.772$, and the following covariance matrix, derived by bootstrapping the planets 10^5

Article number, page 14 of 51

times²²:

 $cov(a_s, b_s, c_s)$

$$= \left\| \begin{array}{ccc} 3.59 \times 10^{-8} & -5.46 \times 10^{-6} & -6.31 \times 10^{-6} \\ -5.46 \times 10^{-6} & 1.08 \times 10^{-3} & 1.14 \times 10^{-3} \\ -6.31 \times 10^{-6} & 1.14 \times 10^{-3} & 1.67 \times 10^{-3} \end{array} \right\|.$$
(8)

This shows that EGPs in the *Kepler* field with moderate and low irradiation ($S_{\text{eff}} < 10^8 \text{ erg.cm}^{-2}.\text{s}^{-1}$) tend to have a radius of $c_s = 0.77 \pm 0.04 \text{ R}_{2_{+}}$. This value is smaller than the one predicted by Mordasini et al. (2012b) of ~1 R₂₊. Computing the Anderson – Darling test between the two distributions²³, we find a *p*-value that they are similar at the level of 5×10^{-3} . This means the two distributions are significantly different. The main difference resides in the fact that Mordasini et al. (2012b) predicted a pileup of EGPs at about 1 R₂₊, while the observed distribution is nearly uniform between 0.6 R₂₊ and 1.2 R₂₊. Note however that the radius uncertainty is relatively high and might explain this discrepancy.

One might argue that our selection criteria might have biased this value, but given the absence of inflated planets in the regime of moderate irradiation, we might only have missed EGPs with transit depth shallower than 0.4%. If they exist, they would be even smaller than our selected ones, hence increasing the discrepancy. The choice of the functional form might also bias this value. Computing the median radius for planets with $S_{\text{eff}} < 10^8 \text{ erg.cm}^{-2}.\text{s}^{-1}$, we find a value of $0.865 \pm 0.05 \text{ R}_{2+}$ (see Fig. 11), still compatible with c_s . This would indicate that the mean radius of EGPs receiving a moderate or low irradiation is smaller than the one predicted in Mordasini et al. (2012b). The precise characterisation and modelling of these objects (as done in e.g. Havel et al. 2011) receiving a low irradiation should allow us to better understand the physics of the atmosphere of EGPs and provide new insights to planet formation.

6.3. Planet - host properties

One of the main ingredients of EGP formation is the metallicity of the disk (e.g. Mordasini et al. 2012a; Nayakshin 2015). The correlation between the fraction of giant-planet hosts and their metallicity was revealed early in the solar neighborhood (Santos et al. 2001), and revised as the number of detections increases (Fischer & Valenti 2005; Johnson et al. 2010; Sousa et al. 2011; Mortier et al. 2013). Using our sample of secured giant transiting exoplanets, we might test this correlation in the *Kepler* field of view.

For homogeneity, we used only the metallicity reported for all the *Kepler* targets by Huber et al. (2014) for both exoplanet hosts and field stars, selecting only the dwarf stars that respect the criteria defined in Section 5.1.1. We then compute the fraction of transiting giant-planet hosts as a function of iron abundance (Fig. 12). The planet-metallicity correlation is clearly visible in the *Kepler* giant-planet sample. We fitted this correlation with a power law of the form:

$$\log_{10} \left(f([Fe/H]) \right) = a_F \times [Fe/H] + b_F, \tag{9}$$

with $a_F = 1.82$, $b_F = -2.77$, and the following covariance matrix, obtained by bootstrapping 1000 times the values within their

²² Note that Jupiter and Saturn were also included in the fit. They do not change significantly the results

 $^{^{23}}$ This was done by drawing a statistically-large number (in this case 10^5) of planets from the interpolated distribution of Mordasini et al. (2012b) at 5 Gyr.

uncertainties:

$$cov(a_F, b_F) = \left\| \begin{array}{c} 0.097 & -0.003 \\ -0.003 & 0.007 \end{array} \right\|.$$
(10)

Our value of a_F is fully compatible with all the values reported for the solar neighborhood in the aforementioned papers. Since we are using here transit hosts, the value of b_F cannot be compared directly with RV results. Indeed, our value of b_F integrates the transit probability over the entire sample.

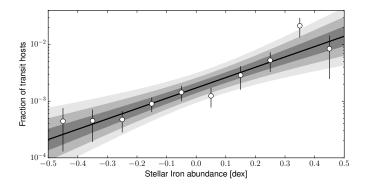


Fig. 12. Fraction of dwarf stars transited by a giant planet as a function of the stellar iron abundance. The solid line is the best model found and the grey regions represent the 1-, 2-, and $3-\sigma$ confidence intervals (from dark to light grey).

We also explored the correlation between the occurrence of planets and the mass of the host. This correlation is well established in RV detections but we failed in confirming it. Assuming a correlation with a functional form of $f(M_{\star}) = a_M M_{\star}^{b_M}$ (as in, e.g. Johnson et al. 2010; Mortier et al. 2013), we find that $b_M = 1.9 \pm 1.3$. We are limited here by a lack of precision and a too small sample.

Finally, we search for a possible correlation between the density of EGPs and their host star metal content, directly from the observational data and independently of any model. A correlation between the core mass and the stellar metalicity has been proposed earlier on the basis of a comparison between theoretical interior models and observations of transiting planets (Guillot et al. 2006; Burrows et al. 2007; Miller & Fortney 2011; Moutou et al. 2013). Except for highly-irradiated planets, the bulk density of the planet might be used as a proxy of their core mass (for the same age, a planet with a massive core will have a higher density than a planet with no core). We hence selected the objects in our giant-planet sample with a stellar insolation $S_{\text{eff}} < 10^9 \text{ erg.cm}^{-2}.\text{s}^{-1}$ (Fig. 13)²⁴.

We fitted this correlation with a model of the form:

$$\log_{10}\rho_p = a_\rho \times [Fe/H] + b_\rho, \qquad (11)$$

with ρ_p the density of the planet expressed in Jupiter unit, $a_{\rho} = 1.07$, $b_{\rho} = -0.47$, and the following covariance matrix, obtained by bootstrapping 1000 times the values within their uncertainties:

$$cov(a_{\rho}, b_{\rho}) = \begin{vmatrix} 0.24 & -0.03 \\ -0.03 & 0.01 \end{vmatrix}$$
 (12)

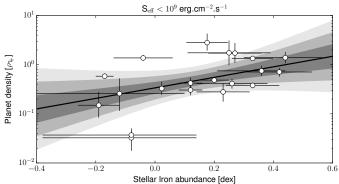


Fig. 13. Correlation between the bulk density of giant planets receiving a moderate irradiation as a function of the iron abundance of their host star. The solid line is the best model found and the grey regions represent the 1-, 2-, and $3-\sigma$ confidence intervals (from dark to light grey).

This corresponds only to a hint of correlation at the 2.2- σ level. Note that if we removed the two low-mass EGPs in the Kepler-51 system (see Section 6.1), this significance drops to 1.3- σ . To confirm this possible correlation, it is important to characterise more EGPs in this regime of low irradiation.

7. Summary and conclusion

In this paper, we studied the physical properties of giant exoplanets orbiting within 400 days of period. For that, we used the latest catalog of Kepler transit candidates (Coughlin et al., in prep.) in which we defined sample of EGP candidates (see Section 2) as the 129 candidates having a transit depth between 0.4% and 3%, a period up to 400 days, and a host star brighter than $K_p = 14.7$. These 129 objects orbit 125 different stars. We performed an extensive RV follow-up of these candidates using the SOPHIE spectrograph on the 1.93-m telescope of the Observatoire de Haute-Provence during 6 observing seasons. This allowed us to unveil the nature of the candidates and we found that 45 bona-fide planets (30 already known and 15 new ones characterised by our team), 3 sub-stellar companions that are likely brown dwarfs, 63 multiple stellar systems (SB1, SB2, and SB3) out of which 48 are eclipsing binaries and 15 are more complex stellar systems. Finally, for 18 objects, we rejected that they are grazing EBs or brown dwarfs, but we could not establish their planetary nature. For these, we were able to put an upper-limit on their mass.

We then derived a false-positive rate of $54.6 \pm 6.5 \%$ for the EGPs, with a value ranging from $51.2 \pm 6.3 \%$ to $65.1 \pm 7.1\%$ depending on the true nature of the unsolved cases (see Section 4). This value is significantly higher than all the previously derived values (Morton & Johnson 2011; Santerne et al. 2012b; Fressin et al. 2013). We argued that this higher rate of false positives could have a significant and non-uniform impact on the various planet populations derived by Fressin et al. (2013). We also showed that the absolute number of false positives is expected to increase towards candidates with a smaller radius.

In section 4.4, we compared the properties of the falsepositive, giant-planet, candidates hosts with the ones of the target stars. We found no statistical difference between the metallicity distribution of false-positive, candidate hosts and the target stars, while there is a difference between giant-planet host properties and other categories. This implies that either the fraction of candidate host (in which a majority of candidates are smaller than

²⁴ If we limit to $S_{\rm eff} < 10^8 \, {\rm erg. cm^{-2}.s^{-1}}$, we don't have enough well characterised planets to search for a correlation. None of the planets in our sample with $S_{\rm eff} < 10^9 \, {\rm erg. cm^{-2}.s^{-1}}$ exhibits a radius larger than $\sim 1.2 \, {\rm R}_{2+}$. Thus we can consider that this sub-sample of planets are not significantly inflated.

Neptune) does not depend on metallicity or – more speculatively – there is a substantial fraction of false positives among the catalog of planet candidates. Therefore, the nature of the candidates should be carefully scrutinised before inferring exoplanet properties, that can then be used to constrain planet formation models.

Thanks to our spectroscopic survey of the giant-planet candidates detected by Kepler, we cleaned this sample from false positives. This allowed us to derive an occurrence rate of EGPs orbiting F5 – K5 dwarfs within 400-day periods of $4.6 \pm 0.6\%$. By computing this occurrence rate as a function of orbital periods, we recovered the three populations of giant planets already identified by RV surveys in the solar neighborhood (e.g. Udry et al. 2003): the hot jupiters orbiting with periods of up to 10 days, the period-valley giants with periods between 10 and ~ 85 days, and the population of temperate giants with periods longer than ~ 100 days. We note that these populations of giant planets, in particular the pile-up of hot jupiters, were not recovered in previous studies of the Kepler candidates (Howard et al. 2012; Fressin et al. 2013). This was only possible because we rejected from our sample more than half of the candidates as false positives, which have a different period distribution.

The occurrence rate of hot jupiters in the *Kepler* field seems systematically lower by a factor of ~2 compared with other surveys. Even if this difference is not statistically significant, it could result from the EGP – host metallicity correlation (e.g. Santos et al. 2001; Fischer & Valenti 2005). This lower occurrence rate of hot jupiters compared with, e.g. the HARPS and CORALIE RV survey (Mayor et al. subm.), has no counterparts for EGPs with orbital period longer than ~ 85 days. The reasons for these differences, if real, might be caused by the mechanisms forming only hot jupiters.

In the section 5.3, we provided an estimate of the formation rate of brown dwarfs in the brown-dwarf desert, at the level of 0.29 ± 0.17 % for orbital periods of less than 400 days.

Finally, in section 6, we studied the physical properties of the EGPs in our sample and the ones of their host stars. We find that EGPs receiving an insolation lower than $S_{\rm eff} < 10^8 \, {\rm erg. cm^{-2}. s^{-1}}$ are not inflated and exhibit a median radius of $\sim 0.8 R_{2}$. This confirms the results of Demory & Seager (2011), with more objects receiving a moderate irradiation and that were all filtered out by spectroscopic means. Interestingly, we find that the radius distribution of EGPs with a moderate irradiation is significantly different from the one predicted by Mordasini et al. (2012b). These planets are found to be, in average, smaller than predicted. The detailed characterisation of the internal structure of these moderate-irradiation planets should provide new constraints to planet formation and evolution theories. In particular, we find a hint of correlation between the bulk density of these planets and the metallicity of the host stars. This correlation needs however to be confirmed with more planets in this regime. We also confirm that the EGP - host metallicity correlation previously found by RV surveys (e.g. Sousa et al. 2011; Johnson et al. 2012; Mortier et al. 2013) holds for the transit exoplanet population in the Kepler field. This suggests that similar formation processes are at work in both fields, at least for EGPs.

To probe any relation between the occurrence of EGPs and the properties of the stellar field, it is mandatory to explore more stellar populations. Measuring the abundance of α -elements of the hosts could also provide information about the galactic populations these planet hosts belong to (Adibekyan et al. 2012). Different stellar populations are currently observed by the *K*2 mission (Howell et al. 2014) and will be explored by the upcoming space missions *TESS* and *PLATO*. This will give us a unique

Article number, page 16 of 51

opportunity to further probe the difference of properties of planet population in different stellar environments. This would, however, require a deep characterisation of the stellar fields, which will be possible thanks to the *GAIA* mission. Similar studies using the ground-based photometric surveys like SuperWASP (Pollacco et al. 2006) and HAT-Net (Bakos et al. 2004) could also provide us unprecedented constraints on EGP formation and migration, but the calibration of the detection limits might be challenging because of the lack of uniformity in the data. Note that *TESS* (Ricker et al. 2015) and *PLATO* (Rauer et al. 2014) will be observing much brighter stars than the *Kepler* targets. Hence we will have access to better RV precision with the SO-PHIE spectrograph, allowing us to do a similar work on the populations of smaller planets, down to hot super-Earths and warm neptunes (Courcol et al. 2015).

Acknowledgements. We thank the referee for his/her time reviewing this quite long paper and for the fruitful comments and suggestion that improved the quality of this manuscript. AS thanks Jon Jenkins, Natalie Batalha, and Jessie Christiansen for their help concerning the Kepler data, catalog of KOIs and pipeline completeness. AS also thanks Gibor Basri for his suggestion to derive the occurrence rate of brown dwarfs, Maxime Marmier for the updated detection list of the HARPS and CORALIE survey, and Pedro Figueira for fruitful discussions and his valuable comments on the manuscript. We are all grateful to the staff at the Observatoire de Haute-Provence maintaining the SO-PHIE spectrograph and the 1.93-m telescope. In particular, we acknowledge the difficult but essential work of the telescope operators: Jean-Pierre Troncin, Stéphane Favard, Didier Gravallon (a.k.a "Le Didou de l'OHP"), and Florent Zapillon. The Porto group acknowledges the support by the European Research Council/European Community under the FP7 through Starting Grant agreement number 239953 and support from Fundação para a Ciência e a Tecnologia (FCT, Portugal) in the form of grants reference SFRH/BPD/70574/2010 and PTDC/FIS-AST/1526/2014. NCS also acknowledges the support from FCT in the form of grant reference PTDC/CTE-AST/098528/2008 and through Investigador FCT contract of reference IF/00169/2012 as well as POPH/FSE (EC) by FEDER funding through the program "Programa Operacional de Factores de Competitividade - COMPETE". AS is supported by the European Union under a Marie Curie Intra-European Fellowship for Career Development with reference FP7-PEOPLE-2013-IEF, number 627202. ASB acknowledges funding from the European Union Seventh Framework Programme (FP7/2007 - 2013) under Grant agreement number 313014 (ETAEARTH). SCCB acknowledges support by grants 98761 by CNES and the FCT through the Investigador FCT Contract No. IF/01312/2014. Part of this work was supported by FCT through the research grant UID/FIS/04434/2013. JMA acknowledges funding from the European Research Council under the ERC Grant Agreement n. 337591-ExTrA. This research has made use of the VizieR catalogue access tool, CDS, Strasbourg, France. The original description of the VizieR service was published in A&AS 143, 23. This research has made use intensively of the NASA Exoplanet Archive, which is operated by the California Institute of Technology, under contract with the National Aeronautics and Space Administration under the Exoplanet Exploration Program.

References

- Adibekyan, V. Z., Delgado Mena, E., Sousa, S. G., et al. 2012, A&A, 547, A36
- Adibekyan, V. Z., Figueira, P., Santos, N. C., et al. 2013, A&A, 560, A51
- Almenara, J. M., Damiani, C., Bouchy, F., et al. 2015, A&A, 575, AA71
- Andrews, S. M., Rosenfeld, K. A., Kraus, A. L., & Wilner, D. J. 2013, ApJ, 771, 129
- Armitage, P. J., & Bonnell, I. A. 2002, MNRAS, 330, L11
- Asplund, M., Grevesse, N., Sauval, A. J., & Scott, P. 2009, ARA&A, 47, 481
- Baglin, A., Auvergne, M., Boisnard, L., et al. 2006, 36th COSPAR Scientific Assembly, 36, 3749
- Bakos, G., Noyes, R. W., Kovács, G., et al. 2004, PASP, 116, 266
- Bakos, G. Á., Torres, G., Pál, A., et al. 2010, ApJ, 710, 1724
- Baraffe, I., Chabrier, G., Fortney, J., & Sotin, C. 2014, Protostars and Planets VI, 763
- Baranne, A., Queloz, D., Mayor, M., et al. 1996, A&AS, 119, 373
- Barros, S. C. C., Boué, G., Gibson, N. P., et al. 2013, MNRAS, 430, 3032
- Barros, S. C. C., Díaz, R. F., Santerne, A., et al. 2014, A&A, 561, L1
- Batalha, N. M., Rowe, J. F., Gilliland, R. L., et al. 2010, ApJ, 713, L103
- Batalha, N. M., Rowe, J. F., Bryson, S. T., et al. 2013, ApJS, 204, 24
- Batalha, N. M. 2014, Proceedings of the National Academy of Science, 111, 12647

- Bayliss, D. D. R., & Sackett, P. D. 2011, ApJ, 743, 103
- Beck, P. G. 2013, Ph.D. Thesis
- Boisse, I., Eggenberger, A., Santos, N. C., et al. 2010, A&A, 523, A88
- Bognár, Z., Lampens, P., Frémat, Y., et al. 2015, arXiv:1506.01668
- Bonomo, A. S., Santerne, A., Alonso, R., et al. 2010, A&A, 520, A65
- Bonomo, A. S., Hébrard, G., Santerne, A., et al. 2012, A&A, 538, AA96
- Bonomo, A. S., Sozzetti, A., Santerne, A., et al. 2015, A&A, 575, A85
- Borucki, W. J., Koch, D., Jenkins, J., et al. 2009, Science, 325, 709
- Borucki, W. J., Koch, D. G., Basri, G., et al. 2011a, ApJ, 728, 117 Borucki, W. J., Koch, D. G., Basri, G., et al. 2011b, ApJ, 736, 19 Bouchy, F., Pepe, F., & Queloz, D. 2001, A&A, 374, 733

- Bouchy, F., Pont, F., Melo, C., et al. 2005, A&A, 431, 1105 Bouchy, F., Isambert, J., Lovis, C., Boisse, I., Figueira, P., Hébrard, G., & Pepe, F. 2009a, EAS Publications Series, 37, 247
- Bouchy, F., Mayor, M., Lovis, C., et al. 2009b, A&A, 496, 527 Bouchy, F., Hébrard, G., Udry, S., et al. 2009c, A&A, 505, 853
- Bouchy, F., Bonomo, A. S., Santerne, A., et al. 2011, A&A, 533, AA83
- Bouchy, F., Díaz, R. F., Hébrard, G., et al. 2013, A&A, 549, A49
- Bourrier, V., Lecavelier des Etangs, A., Hébrard, G., et al. 2015, A&A, 579, A55
- Bradley, P. A., Guzik, J. A., Miles, L. F., et al. 2015, AJ, 149, 68
- Brown, T. M. 2003, ApJ, 593, L125
- Brown, T. M., Latham, D. W., Everett, M. E., & Esquerdo, G. A. 2011, AJ, 142, 112
- Bruno, G., Almenara, J.-M., Barros, S. C. C., et al. 2015, A&A, 573, AA124 Bryson, S. T., Jenkins, J. M., Gilliland, R. L., et al. 2013, PASP, 125, 889
- Buchhave, L. A., Bizzarro, M., Latham, D. W., et al. 2014, Nature, 509, 593
- Burke, C. J., Bryson, S. T., Mullally, F., et al. 2014, ApJS, 210, 19
- Burrows, A., Hubeny, I., Budaj, J., & Hubbard, W. B. 2007, ApJ, 661, 502
- Cabrera, J., Csizmadia, S., Lehmann, H., et al. 2014, ApJ, 781, 18
- Cameron, A. C. 2012, Nature, 492, 48
- Chabrier, G., Johansen, A., Janson, M., & Rafikov, R. 2014, Protostars and Planets VI. 619
- Charbonnel, C., & Palacios, A. 2004, Stellar Rotation, 215, 440
- Christiansen, J. L., Clarke, B. D., Burke, C. J., et al. 2013, ApJS, 207, 35 Christiansen, J. L., Clarke, B. D., Burke, C. J., et al. 2015, ApJ, 810, 95
- Claret, A., & Bloemen, S. 2011, A&A, 529, A75
- Colón, K. D., Ford, E. B., & Morehead, R. C. 2012, MNRAS, 426, 342 Colón, K. D., Morehead, R. C., & Ford, E. B. 2015, MNRAS, 452, 3001 Cortés, C., Maciel, S. C., Vieira, S., et al. 2015, arXiv:1506.02956

- Courcol, B., Bouchy, F., Pepe, F., et al. 2015, A&A, 581, A38
- Cox, A. N. 2000, Allen's Astrophysical Quantities,
- Csizmadia, S., Hatzes, A., Gandolfi, D., et al. 2015, arXiv:1508.05763
- Dawson, R. I., & Murray-Clay, R. A. 2013, ApJ, 767, L24
- Dawson, R. I. 2014, ApJ, 790, L31
- Dawson, R. I., Johnson, J. A., Fabrycky, D. C., et al. 2014, ApJ, 791, 89 Deeg, H. J., Moutou, C., Erikson, A., et al. 2010, Nature, 464, 384

- Deleuil, M., Almenara, J.-M., Santerne, A., et al. 2014, A&A, 564, AA56 Delrez, L., Van Grootel, V., Anderson, D. R., et al. 2014, A&A, 563, A143
- Demory, B.-O., & Seager, S. 2011, ApJS, 197, 12 Désert, J.-M., Charbonneau, D., Demory, B.-O., et al. 2011, ApJS, 197, 14
- Désert, J.-M., Charbonneau, D., Torres, G., et al. 2015, ApJ, 804, 59
- Devor, J., Charbonneau, D., O'Donovan, F. T., Mandushev, G., & Torres, G. 2008, AJ, 135, 850
- Díaz, R. F., Santerne, A., Sahlmann, J., et al. 2012, A&A, 538, A113
- Díaz, R. F., Damiani, C., Deleuil, M., et al. 2013, A&A, 551, LL9
- Díaz, R. F., Almenara, J. M., Santerne, A., et al. 2014a, MNRAS, 441, 983
- Díaz, R. F., Montagnier, G., Leconte, J., et al. 2014b, A&A, 572, AA109

- Díaz, R. F., Montagnier, G., Leconie, J., et al. 20140, A&A, 572, AAAO Dong, S., Zheng, Z., Zhu, Z., et al. 2014, ApJ, 789, L3 Dotter, A., Chaboyer, B., Jevremović, D., et al. 2008, ApJS, 178, 89 Dressing, C. D., & Charbonneau, D. 2013, ApJ, 767, 95 Dunham, E. W., Borucki, W. J., Koch, D. G., et al. 2010, ApJ, 713, L136 Endl, M., MacQueen, P. J., Cochran, W. D., et al. 2010, ApJ, 713, L1. Endl, M., MacQueen, P. J., Cochran, W. D., et al. 2011, ApJS, 197, 13 Endl, M., Caldwell, D. A., Barclay, T., et al. 2014, ApJ, 795, 151
- Esteves, L. J., De Mooij, E. J. W., & Jayawardhana, R. 2015, ApJ, 804, 150
- Faigler, S., Tal-Or, L., Mazeh, T., Latham, D. W., & Buchhave, L. A. 2013, ApJ, 771.26
- Fischer, D. A., & Valenti, J. 2005, ApJ, 622, 1102
- Fischer, D. A., Schwamb, M. E., Schawinski, K., et al. 2012, MNRAS, 419, 2900
- Ford, E. B., Ragozzine, D., Rowe, J. F., et al. 2012, ApJ, 756, 185 Fortney, J. J., Demory, B.-O., Désert, J.-M., et al. 2011, ApJS, 197, 9
- Fressin, F., Torres, G., Charbonneau, D., et al. 2013, ApJ, 766, 81
- Gaidos, E. 2013, ApJ, 770, 90
- Gandolfi, D., Parviainen, H., Fridlund, M., et al. 2013, A&A, 557, AA74
- Gazzano, J.-C., de Laverny, P., Deleuil, M., et al. 2010, A&A, 523, A91
- Gillon, M., Anderson, D. R., Collier-Cameron, A., et al. 2013, A&A, 552, A82
- Gott, J. R., III, Vogeley, M. S., Podariu, S., & Ratra, B. 2001, ApJ, 549, 1
- Guillot, T., Burrows, A., Hubbard, W. B., Lunine, J. I., & Saumon, D. 1996, ApJ, 459, L35
- Guillot, T. 2005, Annual Review of Earth and Planetary Sciences, 33, 493
- Guillot, T., Santos, N. C., Pont, F., et al. 2006, A&A, 453, L21 Hadden, S., & Lithwick, Y. 2014, ApJ, 787, 80

- Halbwachs, J. L., Mayor, M., Udry, S., & Arenou, F. 2003, A&A, 397, 159 Hatzes, A. P., Rauer, H. 2015, arXiv:1506.05097
- Havel, M., Guillot, T., Valencia, D., & Crida, A. 2011, A&A, 531, A3 Hébrard, G., Désert, J.-M., Díaz, R. F., et al. 2010, A&A, 516, A95
- Hébrard, G., Almenara, J.-M., Santerne, A., et al. 2013, A&A, 554, AA114
- Hébrard, G., Santerne, A., Montagnier, G., et al. 2014, A&A, 572, AA93
- Holman, M. J., Fabrycky, D. C., Ragozzine, D., et al. 2010, Science, 330, 51
- Hou, A., Parker, L. C., Harris, W. E., & Wilman, D. J. 2010, Science, 330, 51 Hou, A., Parker, L. C., Harris, W. E., & Wilman, D. J. 2009, ApJ, 702, 1199 Howard, A. W., Marcy, G. W., Johnson, J. A., et al. 2010, Science, 330, 653 Howard, A. W., Marcy, G. W., Bryson, S. T., et al. 2012, ApJS, 201, 15

- Howell, S. B., Sobeck, C., Haas, M., et al. 2014, PASP, 126, 398
- Huber, D., Silva Aguirre, V., Matthews, J. M., et al. 2014, ApJS, 211, 2
- Jenkins, J. M., Borucki, W. J., Koch, D. G., et al. 2010, ApJ, 724, 1108
- Jenkins, J. M., Twicken, J. D., Batalha, N. M., et al. 2015, AJ, 150, 56
- Jontof-Hutter, D., Lissauer, J. J., Rowe, J. F., & Fabrycky, D. C. 2014, ApJ, 785, 15
- Johnson, J. A., Aller, K. M., Howard, A. W., & Crepp, J. R. 2010, PASP, 122, 905
- Johnson, J. A., Gazak, J. Z., Apps, K., et al. 2012, AJ, 143, 111
- Kipping, D. M. 2013, MNRAS, 434, L51
- Kipping, D. M. 2014, MNRAS, 440, 2164
- Koch, D. G., Borucki, W. J., Rowe, J. F., et al. 2010, ApJ, 713, L131
- Kolbl, R., Marcy, G. W., Isaacson, H., & Howard, A. W. 2015, AJ, 149, 18
- Kozai, Y. 1962, AJ, 67, 591

Lidov, M. L. 1962, Planet. Space Sci., 9, 719

Ma, B., & Ge, J. 2014, MNRAS, 439, 2781

arXiv:1109.2497

2014, A&A, 572, AA95

Morton, T. D. 2012, ApJ, 761, 6

Nayakshin, S. 2014, arXiv:1411.5264 Nayakshin, S. 2015, arXiv:1502.07585

tional Academy of Science, 110, 19273

Telescopes, Instruments, and Systems, 1, 014003

A&A, 560, A112

A97

Masuda, K. 2014, ApJ, 783, 53 Mayor, M., & Queloz, D. 1995, Nature, 378, 355

Miller, N., & Fortney, J. J. 2011, ApJ, 736, L29

Morton, T. D., & Johnson, J. A. 2011, ApJ, 738, 170

- Kurucz, R. 1993, ATLAS9 Stellar Atmosphere Programs and 2 km/s grid. Kurucz CD-ROM No. 13. Cambridge, Mass.: Smithsonian Astrophysical Observatory, 1993., 13,
- Lagarde, N., Decressin, T., Charbonnel, C., et al. 2012, A&A, 543, A108 Latham, D. W., Borucki, W. J., Koch, D. G., et al. 2010, ApJ, 713, L140

Lissauer, J. J., Ragozzine, D., Fabrycky, D. C., et al. 2011, ApJS, 197, 8 Lissauer, J. J., Marcy, G. W., Rowe, J. F., et al. 2012, ApJ, 750, 112

Lund, M. N., Lundkvist, M., Silva Aguirre, V., et al. 2014, A&A, 570, A54

Mayor, M., Marmier, M., Lovis, C., et al. 2011, submitted to A&A,

Mordasini, C., Alibert, Y., Benz, W., Klahr, H., & Henning, T. 2012a, A&A, 541,

Mortier, A., Sousa, S. G., Adibekyan, V. Z., Brandão, I. M., & Santos, N. C.

Mullally, F., Coughlin, J. L., Thompson, S. E., et al. 2015, arXiv:1502.02038 Müller, H. M., Huber, K. F., Czesla, S., Wolter, U., & Schmitt, J. H. M. M. 2013,

O'Donovan, F. T., Charbonneau, D., Mandushev, G., et al. 2006, ApJ, 651, L61

Ofir, A., Dreizler, S., Zechmeister, M., & Husser, T.-O. 2014, A&A, 561, AA103

Perruchot, S., Bouchy, F., Chazelas, B., et al. 2011, Proc. SPIE, 8151, Petigura, E. A., Howard, A. W., & Marcy, G. W. 2013, Proceedings of the Na-

Pollacco, D. L., Skillen, I., Collier Cameron, A., et al. 2006, PASP, 118, 1407

Rauer, H., Catala, C., Aerts, C., et al. 2014, Experimental Astronomy, 38, 249

Ricker, G. R., Winn, J. N., Vanderspek, R., et al. 2015, Journal of Astronomical

Article number, page 17 of 51

Mancini, L., Lillo-Box, J., Southworth, J., et al. 2015, arXiv:1504.04625

Mordasini, C., Alibert, Y., & Benz, W. 2009a, A&A, 501, 1139 Mordasini, C., Alibert, Y., Benz, W., & Naef, D. 2009b, A&A, 501, 1161

Mordasini, C., Alibert, Y., Georgy, C., et al. 2012b, A&A, 547, A112 Morgan, W. W., & Keenan, P. C. 1973, ARA&A, 11, 29

Mortier, A., Santos, N. C., Sousa, S., et al. 2013, A&A, 551, A112

Moutou, C., Hébrard, G., Bouchy, F., et al. 2009, A&A, 498, L5

Moutou, C., Bonomo, A. S., Bruno, G., et al. 2013, A&A, 558, LL6 Moutou, C., Deleuil, M., Guillot, T., et al. 2013, Icarus, 226, 1625

Oshagh, M., Santos, N. C., Boisse, I., et al. 2013, A&A, 556, AA19 Owen, J. E., & Wu, Y. 2013, ApJ, 775, 105

Perruchot, S., Kohler, D., Bouchy, F., et al. 2008, Proc. SPIE, 7014

Raghavan, D., McAlister, H. A., Henry, T. J., et al. 2010, ApJS, 190, 1 Ranc, C., Cassan, A., Albrow, M. D., et al. 2015, A&A, 580, A125

Pál, A., Bakos, G. Á., Torres, G., et al. 2008, ApJ, 680, 1450 Pecaut, M. J., & Mamajek, E. E. 2013, ApJS, 208, 9 Pepe, F., Mayor, M., Galland, F., et al. 2002, A&A, 388, 632

Lissauer, J. J., Marcy, G. W., Bryson, S. T., et al. 2014, ApJ, 784, 44

Latham, D. W., Rowe, J. F., Quinn, S. N., et al. 2011, ApJ, 732, L24

Lopez, E. D., Fortney, J. J., & Miller, N. 2012, ApJ, 761, 59

Lillo-Box, J., Barrado, D., & Bouy, H. 2014, A&A, 566, A103

- Rowe, J. F., Bryson, S. T., Marcy, G. W., et al. 2014, ApJ, 784, 45
- Rowe, J. F., Coughlin, J. L., Antoci, V., et al. 2015, ApJS, 217, 16
- Rowe, J. F., & Thompson, S. E. 2015, arXiv:1504.00707
- Sanchis-Ojeda, R., Winn, J. N., Marcy, G. W., et al. 2013, ApJ, 775, 54
- Santerne, A., Díaz, R. F., Bouchy, F., et al. 2011a, A&A, 528, A63
- Santerne, A., Bonomo, A. S., Hébrard, G., et al. 2011b, A&A, 536, AA70
- Santerne, A., Moutou, C., Barros, S. C. C., et al. 2012a, A&A, 544, L12
- Santerne, A., Díaz, R. F., Moutou, C., et al. 2012b, A&A, 545, AA76
- Santerne, A. 2012, Ph.D. Thesis, Aix-Marseille University
- Santerne, A., Fressin, F., Díaz, R. F., et al. 2013a, A&A, 557, AA139
- Santerne, A., Díaz, R. F., Almenara, J.-M., et al. 2013b, SF2A-2013: Proceedings of the Annual meeting of the French Society of Astronomy and Astrophysics, 555
- Santerne, A., Hébrard, G., Deleuil, M., et al. 2014, A&A, 571, AA37
- Santerne, A., Díaz, R. F., Almenara, J.-M., et al. 2015, MNRAS, 451, 2337
- Santos, N. C., Israelian, G., & Mayor, M. 2001, A&A, 373, 1019
- Santos, N. C., Mayor, M., Naef, D., et al. 2002, A&A, 392, 215
- Santos, N. C., Sousa, S. G., Mortier, A., et al. 2013, A&A, 556, AA150
- Schmitt, J. R., Wang, J., Fischer, D. A., et al. 2014a, AJ, 148, 28
- Schmitt, J. R., Agol, E., Deck, K. M., et al. 2014b, ApJ, 795, 167
- Schneider, J., Dedieu, C., Le Sidaner, P., Savalle, R., & Zolotukhin, I. 2011, A&A, 532, A79
- Slawson, R. W., Prša, A., Welsh, W. F., et al. 2011, AJ, 142, 160
- Sneden, C. A. 1973, Ph.D. Thesis,
- Sousa, S. G., Santos, N. C., Mayor, M., et al. 2008, A&A, 487, 373
- Sousa, S. G., Santos, N. C., Israelian, G., Mayor, M., & Udry, S. 2011, A&A, 533, A141
- Sousa, S. G., Santos, N. C., Adibekyan, V., Delgado-Mena, E., & Israelian, G. 2015, A&A, 577, A67
- Southworth, J. 2008, MNRAS, 386, 1644
- Southworth, J. 2011, MNRAS, 417, 2166
- Steffen, J. H., Fabrycky, D. C., Agol, E., et al. 2013, MNRAS, 428, 1077
- Shporer, A., Jenkins, J. M., Rowe, J. F., et al. 2011, AJ, 142, 195
- Shporer, A., O'Rourke, J. G., Knutson, H. A., et al. 2014, ApJ, 788, 92
- Torres, G., Konacki, M., Sasselov, D. D., & Jha, S. 2005, ApJ, 619, 558
- Torres, G., Fischer, D. A., Sozzetti, A., et al. 2012, ApJ, 757, 161
- Triaud, A. H. M. J. 2011, A&A, 534, L6
- Tsantaki, M., Sousa, S. G., Adibekyan, V. Z., et al. 2013, A&A, 555, A150
- Tingley, B., Parviainen, H., Gandolfi, D., et al. 2014, A&A, 567, AA14
- Udry, S., Mayor, M., & Santos, N. C. 2003, A&A, 407, 369
- Wang, J., Fischer, D. A., Barclay, T., et al. 2013, ApJ, 776, 10
- Wang, J., Fischer, D. A., Horch, E. P., & Huang, X. 2015, ApJ, 799, 229
- Wang, J., & Fischer, D. A. 2015, AJ, 149, 14
- Weiss, L. M., Marcy, G. W., Rowe, J. F., et al. 2013, ApJ, 768, 14
- Weiss, L. M., & Marcy, G. W. 2014, ApJ, 783, LL6
- Wilson, O. C. 1941, ApJ, 93, 29
- Winn, J. N., Fabrycky, D., Albrecht, S., & Johnson, J. A. 2010, ApJ, 718, L145
- Wright, J. T., Marcy, G. W., Howard, A. W., et al. 2012, ApJ, 753, 160
- Wright, J. T., Roy, A., Mahadevan, S., et al. 2013, ApJ, 770, 119
- Zhou, G., & Huang, C. X. 2013, ApJ, 776, LL35

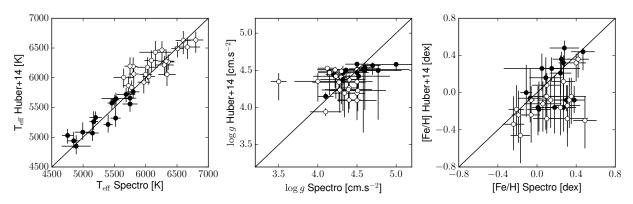


Fig. 2. Comparison of the T_{eff} , log *g*, and [Fe/H] we derived by spectroscopy with the ones derived photometrically by Huber et al. (2014) for the 37 targets listed in Table 2. Open and filled circles are for stars hotter and cooler than the Sun (respectively). The log *g* of the giant host KOI-5976 is not displayed here for the clarity of the plot.

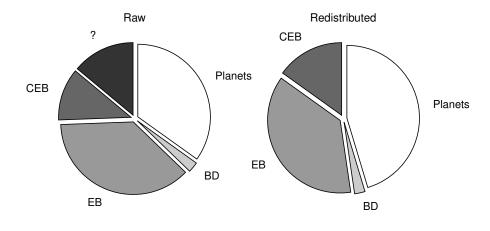


Fig. 4. Pie charts showing the distribution by nature of the giant-planet candidates: (left) the observed distribution of the candidates; (right) the underlying distribution of the candidates under the assumption that the unsolved cases are composed by 75% of planets and 25% of contaminating eclipsing binaries (see text). BD refers to brown dwarfs, EB to eclipsing binaries and the question mark to the unsolved cases.

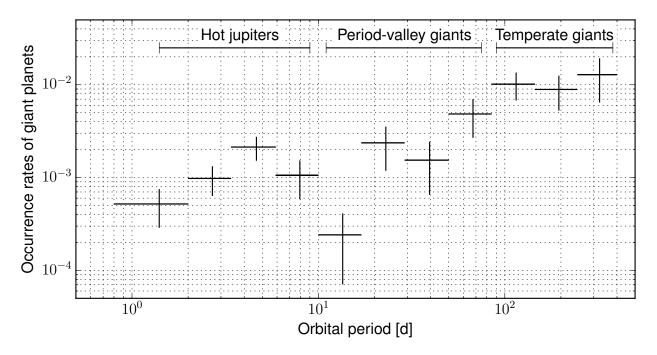


Fig. 8. Occurrence rates of giant planets as a function of the orbital period. The horizontal bars indicate the range of periods used in a given bin.

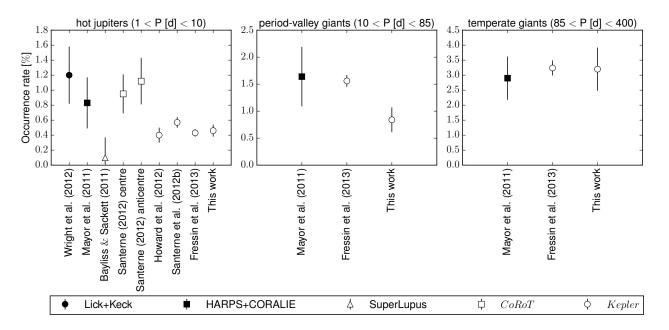


Fig. 9. Comparison of the occurrence rates of the three populations of giant planets. The black marks represent values based on RV surveys and the white ones are from photometric surveys.

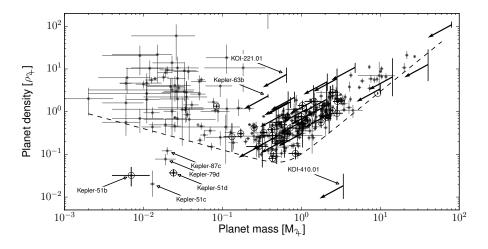


Fig. 10. Hatzes & Rauer diagramme of exoplanets, showing the bulk density as function of their mass. The open circles are the giant planets defined in our sample and the dots are other planets. Note that we kept as planets only those with a density characterised at a level better than $1-\sigma$. The arrows represent the candidates in our sample for which it was only possible to derive an upper-limit on their mass (see Table 4). The vertical bars attached to the arrow are the uncertainties on the densities imposed by the uncertainties on the radii. The dashed line represents the empirical lower envelope density for giant and low-mass planets (see eq. 5).

Table 1. The sample of *Kepler* candidates from the Q1 – Q17 dataset that respect all the criteria defined in Section 2.

KIC	KOI	Kepler	Period	Depth	a/R*	K _p	T _{eff}	log g	[Fe/H]	nature	reference
ID	ID	ID	[d]	[%]			[K]	$[cm.s^{-2}]$	[dex]		
11446443	1.01	1b	2.471	1.42	$8.39_{-0.03}^{+0.03}$	11.3	5850_{-50}^{+50}	$4.46_{-0.03}^{+0.03}$	$-0.15^{+0.10}_{-0.10}$	planet	OD06
10666592	2.01	2b	2.205	0.67	$4.71^{+0.00}_{-0.00}$	10.5	6350_{-80}^{+80}	$4.02^{\tiny +0.01}_{\tiny -0.01}$	$0.26^{+0.08}_{-0.08}$	planet	Pá08
10748390	3.01	3b	4.888	0.43	$16.72^{+0.05}_{-0.05}$	9.2	4777_{-91}^{+93}	$4.59_{\scriptscriptstyle -0.04}^{\scriptscriptstyle +0.01}$	$0.32_{\tiny -0.14}^{\scriptscriptstyle +0.10}$	planet	Ba10
6922244	10.01	8b	3.522	0.94	$7.67^{+0.20}_{-0.20}$	13.6	6225_{-158}^{+114}	$4.17^{+0.06}_{-0.05}$	$-0.04^{+0.12}_{-0.16}$	planet	Je10
5812701	12.01	_	17.855	0.92	$19.99_{-0.02}^{+0.02}$	11.4	6635_{-214}^{+142}	$4.19_{-0.33}^{+0.14}$	$-0.04^{+0.25}_{-0.36}$	planet	Bou15
9941662	13.01	13b	1.764	0.46	$4.34_{-0.04}^{+0.04}$	10.0	9107_{-425}^{+257}	$3.87^{+0.23}_{-0.15}$	$0.07^{\tiny{+0.14}}_{\tiny{-0.65}}$	planet	Sh11
10874614	17.01	6b	3.235	1.08	$7.54_{-0.00}^{+0.00}$	13.3	5640+99	$4.24_{-0.05}^{+0.05}$	$0.34_{\tiny -0.16}^{\scriptscriptstyle +0.10}$	planet	Du10
8191672	18.01	5b	3.548	0.75	$6.43^{+0.01}_{-0.01}$	13.4	6290_{-120}^{+105}	$4.07^{\tiny +0.04}_{\tiny -0.05}$	$0.04_{\tiny -0.16}^{\scriptscriptstyle +0.10}$	planet	Ko10
11804465	20.01	12b	4.438	1.67	$8.09^{+0.00}_{-0.00}$	13.4	5953_{-123}^{+105}	$4.17^{+0.14}_{-0.13}$	$0.08^{\scriptscriptstyle +0.13}_{\scriptscriptstyle -0.14}$	planet	Fo11
9631995	22.01	422b	7.891	1.06	$15.08^{+0.49}_{-0.49}$	13.4	5853 ⁺⁹⁵ -134	$4.32_{-0.14}^{+0.10}$	$0.20^{+0.10}_{-0.16}$	planet	En14
6056992	51.01	-	10.431	2.83	$15.69^{+1.10}_{-1.10}$	13.8	_	_	_	CEB	Sa12
11554435	63.01	63b	9.434	0.40	$25.81^{+5.80}_{-5.80}$	11.6	5650 ⁺⁹⁸	$4.55_{-0.11}^{+0.01}$	$0.07^{\tiny{+0.14}}_{\tiny{-0.13}}$	planet	SO13
6462863	94.01	89d	22.343	0.57	$27.30^{+0.06}_{-0.06}$	12.2	6098_{-127}^{+101}	$4.25^{+0.13}_{-0.14}$	$-0.02^{+0.12}_{-0.16}$	planet	We13
5780885	97.01	7b	4.885	0.76	$7.75^{+0.21}_{-0.21}$	12.9	6027+75	$3.97^{\tiny +0.02}_{\tiny -0.02}$	$0.10^{+0.10}_{-0.10}$	planet	La10
8359498	127.01	77b	3.579	1.17	$10.34^{+0.01}_{-0.01}$	13.9	5705 ⁺¹⁰⁷ ₋₁₄₅	$4.50^{+0.02}_{-0.12}$	$0.36^{+0.08}_{-0.15}$	planet	Ga13
11359879	128.01	15b	4.943	1.15	$11.03^{+0.19}_{-0.19}$	13.8	5514 ⁺⁸⁹ ₋₁₀₉	$4.46^{+0.05}_{-0.14}$	$0.36^{+0.08}_{-0.15}$	planet	En11
11974540	129.01	_	24.669	0.74	$29.15^{+1.00}_{-1.00}$	13.2	6748^{+150}_{-245}	$4.25^{+0.11}_{-0.34}$	$-0.14^{+0.24}_{-0.34}$	EB	This work
7778437	131.01	_	5.014	0.68	$8.96^{+0.01}_{-0.01}$	13.8	6475^{+169}_{-250}	$4.35^{+0.07}_{-0.41}$	$0.21^{+0.15}_{-0.43}$?	Sa12
9818381	135.01	43b	3.024	0.80	$8.76^{+0.40}_{-0.40}$	14.0	6022_{-138}^{+116}	$4.26^{+0.05}_{-0.06}$	$0.32_{-0.20}^{+0.10}$	planet	Bo12
8506766	138.01	_	48.938	0.75	$31.51^{+1.10}_{-1.10}$	14.0	7061^{+207}_{-317}	$4.08^{+0.18}_{-0.29}$	$-0.22^{+0.28}_{-0.36}$	EB	This work
9651668	183.01	423b	2.684	1.87	$8.60^{+0.14}_{-0.14}$	14.3	5970 ⁺¹⁵⁵ ₋₁₆₉	$4.52^{+0.03}_{-0.27}$	$-0.18^{+0.25}_{-0.28}$	planet	En14
11391018	189.01	_	30.360	2.26	41.96 ^{+0.97} _{-0.97}	14.4	4939 ⁺¹⁵² ₋₁₂₅	$4.54_{-0.57}^{+0.06}$	$-0.06^{+0.32}_{-0.26}$	EB	Dí14
5771719	190.01	_	12.265	1.17	$14.90^{+0.14}_{-0.14}$	14.1	5654 ⁺¹⁶¹ ₋₁₅₆	$4.22^{+0.20}_{-0.23}$	$0.21^{+0.17}_{-0.25}$	CEB	Sa12
7950644	192.01	427b	10.291	0.99	$19.75_{-0.95}^{+0.95}$	14.2	6190^{+155}_{-190}	$4.47^{+0.05}_{-0.30}$	$-0.24^{+0.26}_{-0.30}$	planet	Hé14
9410930	196.01	41b	1.856	1.10	$5.82^{+0.16}_{-0.16}$	14.5	5657 ⁺¹¹⁰ ₋₁₀₉	$4.44^{+0.05}_{-0.05}$	$-0.08^{+0.15}_{-0.14}$	planet	Sa11
2987027	197.01	_	17.276	1.09	$36.58^{+0.04}_{-0.04}$	14.0	5085 ⁺¹⁶⁵ ₋₁₃₁	$4.50^{+0.08}_{-0.66}$	$0.00^{+0.30}_{-0.26}$?	Sa12
10666242	198.01	_	87.242	1.82	$117.73^{+5.50}_{-5.50}$	14.3	5671 ⁺⁹⁷ ₋₁₂₁	$4.50^{+0.03}_{-0.14}$	$0.28^{+0.10}_{-0.18}$	EB	This work
6046540	200.01	74b	7.341	0.87	$17.56^{+1.00}_{-1.00}$	14.4	6056^{+112}_{-154}	$4.19^{+0.05}_{-0.04}$	$0.36^{+0.08}_{-0.20}$	planet	Hé13
6849046	201.01	_	4.225	0.78	$12.38^{+0.03}_{-0.03}$	14.0	5649 ⁺⁹⁸ ₋₁₂₉	$4.42^{+0.05}_{-0.16}$	$0.48^{+0.08}_{-0.20}$	planet	Hé+
7877496	202.01	412b	1.721	1.05	$5.34_{-0.05}^{+0.05}$	14.3	6195^{+150}_{-211}	$4.41^{+0.06}_{-0.36}$	$0.12^{+0.18}_{-0.32}$	planet	De14
10619192	203.01	17b	1.486	2.18	$5.66^{+0.00}_{-0.00}$	14.1	5624 ⁺⁸⁸ ₋₁₁₄	$4.43^{+0.04}_{-0.05}$	$0.30^{+0.10}_{-0.16}$	planet	Dé11
9305831	204.01	44b	3.247	0.74	$8.02^{+1.30}_{-1.30}$	14.7	5763^{+101}_{-115}	$4.15_{-0.05}^{+0.05}$	$0.26^{+0.12}_{-0.14}$	planet	Bo12
7046804	205.01	_	11.720	1.04	$27.42^{+1.70}_{-1.70}$	14.5	5215 ⁺¹⁶⁸ ₋₁₃₆	$4.56^{+0.04}_{-0.13}$	$-0.16^{+0.34}_{-0.28}$	BD	Dí13
5728139	206.01	433b	5.334	0.51	$6.97^{+0.02}_{-0.02}$	14.5	6057^{+163}_{-197}	$4.35^{+0.11}_{-0.27}$	$-0.12^{+0.24}_{-0.30}$	planet	Al15
10723750	209.01	117b	50.790	0.59	$37.51^{+2.30}_{-2.30}$	14.3	6466^{+150}_{-239}	$4.37^{+0.07}_{-0.34}$	$-0.04^{+0.22}_{-0.34}$	planet	Ro14, Br1
11046458	214.01	424b	3.312	0.62	$11.21^{+0.32}_{-0.32}$	14.3	5523 ⁺¹⁷⁰ ₋₁₄₃	$4.44^{+0.09}_{-0.25}$	$0.02^{+0.24}_{-0.24}$	planet	En14
3937519	221.01	_	3.413	0.42	$10.60^{+0.08}_{-0.08}$	14.6	5332 ⁺¹⁷² ₋₁₄₀	$4.61^{+0.03}_{-0.12}$	$-0.42^{+0.38}_{-0.28}$?	This work
10616571	340.01	_	23.673	2.50	$14.32^{+0.01}_{-0.01}$	13.1	5774_{-137}^{+96}	$4.33^{+0.09}_{-0.17}$	$0.38^{+0.08}_{-0.18}$	EB	Sal2
11442793	351.01	90h	331.601	0.84	$161.60^{+21.80}_{-21.80}$	13.8	6238_{-227}^{+195}	$4.38^{+0.10}_{-0.26}$	$-0.40^{+0.28}_{-0.30}$	planet	Ca14
11442793	351.02	90g	210.603	0.42	$143.07^{+0.55}_{-0.55}$	13.8	6238 ⁺¹⁹⁵ ₋₂₂₇	$4.38^{+0.10}_{-0.26}$	$-0.40^{+0.28}_{-0.30}$	planet	Ca14

KIC	KOI	Kepler	Period	Depth	a/R★	\mathbf{K}_p	T _{eff}	$\log g$	[Fe/H]	nature	reference
6603043	368.01	_	110.322	0.73	51.60+0.24	11.4	9274_{-417}^{+264}	$4.15_{-0.34}^{+0.12}$	$0.07^{+0.14}_{-0.63}$	EB	Z&H13
6471021	372.01	_	125.629	0.80	$111.63^{+0.02}_{-0.02}$	12.4	5838_{-118}^{+116}	$4.53_{-0.11}^{+0.02}$	$-0.08^{+0.15}_{-0.14}$?	De+
3323887	377.01	9b	19.271	0.70	$36.84_{-4.30}^{+4.30}$	13.8	5779_{-128}^{+110}	$4.49_{-0.16}^{+0.03}$	$0.12^{\tiny{+0.10}}_{\tiny{-0.14}}$	planet	Ho10
3323887	377.02	9c	38.908	0.62	54.34+5.60	13.8	5779_{-128}^{+110}	$4.49_{-0.16}^{+0.03}$	$0.12^{\tiny +0.10}_{\tiny -0.14}$	planet	Ho10
5449777	410.01	-	7.217	0.45	$13.54_{-3.30}^{+3.30}$	14.5	6266_{-207}^{+171}	$4.38_{\tiny -0.26}^{\scriptscriptstyle +0.10}$	$-0.40^{+0.26}_{-0.30}$?	Bo11
6289650	415.01	_	166.788	0.49	$190.00^{\scriptscriptstyle +80.60}_{\scriptscriptstyle -80.60}$	14.1	6063_{-182}^{+159}	$4.35_{-0.24}^{+0.13}$	$-0.34_{-0.28}^{+0.30}$	BD	Mo13
8219673	419.01	_	20.131	0.85	$26.05^{+1.10}_{-1.10}$	14.5	6003_{-182}^{+148}	$4.51_{-0.27}^{+0.04}$	$-0.14_{-0.30}^{+0.22}$	EB	Sa12
9478990	423.01	39b	21.087	0.93	$29.56_{-0.13}^{+0.13}$	14.3	6266 ⁺¹²⁶ ₋₁₃₄	$4.10^{+0.16}_{-0.12}$	$-0.28^{+0.16}_{-0.16}$	BD	Bo11
9967884	425.01	_	5.428	1.45	$15.63^{+0.50}_{-0.50}$	14.7	5936+166	$4.50^{+0.04}_{-0.31}$	$0.07^{+0.17}_{-0.29}$	EB	Sa12
5779852	449.01	_	252.079	0.57	$238.40^{+39.40}_{-39.40}$	14.2	6348_{-208}^{+161}	$4.43_{-0.29}^{+0.06}$	$-0.38^{+0.24}_{-0.32}$	CEB	This worl
8890783	464.01	_	58.362	0.56	$75.66^{+0.69}_{-0.69}$	14.4	5592 ⁺¹⁵⁴ ₋₁₅₃	$4.47^{+0.06}_{-0.27}$	$0.16^{+0.20}_{-0.26}$?	This worl
10395543	531.01	_	3.687	0.53	$16.12^{+0.64}_{-0.64}$	14.4	4030+82	$4.67^{+0.08}_{-0.08}$	$0.10^{+0.10}_{-0.10}$	CEB	This worl
5443837	554.01	_	3.658	0.45	$6.58^{+0.47}_{-0.47}$	14.5	6108_{-201}^{+143}	$4.47^{+0.05}_{-0.27}$	$-0.08^{+0.20}_{-0.32}$	EB	Sa12
5441980	607.01	_	5.894	1.17	$120.51^{+0.85}_{-0.85}$	14.4	5729 ⁺¹⁹⁷ ₋₁₇₀	$4.60^{+0.03}_{-0.30}$	$-0.52_{-0.26}^{+0.32}$	EB	Sa12
6309763	611.01	_	3.252	0.50	8.95 ^{+0.24} _{-0.24}	14.0	6343_{-206}^{+161}	$4.38^{+0.08}_{-0.29}$	$-0.16^{+0.22}_{-0.30}$?	Sa12
7368664	614.01	434b	12.875	0.43	$22.90^{+1.20}_{-1.20}$	14.5	5926 ⁺¹⁵⁴ ₋₁₈₉	$4.51^{+0.04}_{-0.24}$	$-0.04^{+0.20}_{-0.30}$	planet	Al15
9846086	617.01	_	37.865	0.73	$52.70^{+6.50}_{-6.50}$	14.6	5858 ⁺¹⁶¹ ₋₁₉₃	$4.50^{+0.04}_{-0.30}$	$0.10^{+0.18}_{-0.28}$	EB	This wor
11773022	620.01	51b	45.155	0.66	$63.88^{+0.93}_{-0.93}$	14.7	6046^{+149}_{-197}	$4.49^{+0.04}_{-0.29}$	$-0.08^{+0.22}_{-0.30}$	planet	St13
11773022	620.02	51d	130.177	1.22	$129.16^{+1.90}_{-1.90}$	14.7	6046^{+149}_{-197}	$4.49^{+0.04}_{-0.29}$	$-0.08^{+0.22}_{-0.30}$	planet	St13
7529266	680.01	435b	8.600	0.46	$7.40^{+0.31}_{-0.31}$	13.6	6293_{-194}^{+167}	$4.35^{+0.12}_{-0.25}$	$-0.46^{+0.28}_{-0.30}$	planet	Al15
7906882	686.01	_	52.514	1.46	$108.60^{+3.20}_{-3.20}$	13.6	5559 ⁺¹⁶² ₋₁₃₂	$4.47^{+0.08}_{-0.26}$	$-0.18^{+0.30}_{-0.24}$	EB	Dí14
8891278	698.01	_	12.719	0.84	$21.77^{+2.20}_{-2.20}$	13.8	6120 ⁺¹⁹⁶ ₋₂₁₅	$4.04_{-0.22}^{+0.32}$	$-0.36^{+0.32}_{-0.28}$	EB	Sa12
4044005	969.01	_	17.512	0.46	$36.79^{+2.10}_{-2.10}$	12.3	6224_{-234}^{+186}	$4.33^{+0.12}_{-0.27}$	$-0.26^{+0.26}_{-0.30}$	EB	This wor
3441784	976.01	_	52.569	2.67	$45.59^{+6.70}_{-6.70}$	9.7	7201^{+242}_{-305}	$4.20^{+0.07}_{-0.46}$	$0.21^{+0.15}_{-0.37}$	CEB	This wor
2309719	1020.01	_	54.356	1.08	$38.47^{+0.65}_{-0.65}$	12.9	6058 ⁺¹⁵⁸ ₋₁₇₇	$4.14^{+0.24}_{-0.25}$	$-0.18^{+0.28}_{-0.30}$	EB	This wor
3247268	1089.01	418b	86.679	0.88	$67.94^{+9.40}_{-9.40}$	14.7	6177^{+165}_{-212}	$4.42^{+0.06}_{-0.30}$	$-0.14^{+0.22}_{-0.30}$	planet	Ti14
6629332	1227.01	_	2.155	2.16	$5.97^{+0.14}_{-0.14}$	14.0	5658 ⁺¹⁵⁹ ₋₁₃₆	$4.57^{+0.03}_{-0.26}$	$-0.22^{+0.29}_{-0.26}$	EB	This wor
6470149	1230.01	_	165.742	0.67	$54.65^{+0.79}_{-0.79}$	12.3	5015 ⁺⁹⁷ ₋₉₇	$2.99^{+0.02}_{-0.02}$	$-0.21^{+0.16}_{-0.16}$	EB	This wor
6665223	1232.01	_	119.408	1.95	$71.78^{+1.50}_{-1.50}$	14.4	5064 ⁺¹⁶⁸ ₋₁₅₀	$4.65^{+0.02}_{-0.92}$	$-1.00^{+0.36}_{-0.30}$	EB	This wor
8751933	1257.01	420b	86.648	0.82	$167.91^{+0.20}_{-0.20}$	14.7	5321 ⁺¹⁸⁰ ₋₁₄₆	$4.46^{+0.10}_{-0.51}$	$-0.16^{+0.36}_{-0.26}$	planet	Sa14
8631160	1271.01	_	162.054	0.51	$105.72^{+7.40}_{-7.40}$	13.6	6628_{-232}^{+157}	$4.24_{-0.31}^{+0.14}$	$-0.24^{+0.22}_{-0.30}$?	This wor
4639868	1326.01	_	53.101	2.03	$131.20^{+2.50}_{-2.50}$	12.9	5378 ⁻²³² ₋₁₄₁	$4.58^{+0.04}_{-0.14}$	$-0.44^{+0.38}_{-0.28}$	EB	This wor
7303287	1353.01	289b	125.865	1.27	$115.42^{+9.00}_{-9.00}$	14.0	6279_{-215}^{+171}	$4.09^{+0.25}_{-0.27}$	$-0.08^{+0.24}_{-0.30}$	planet	Sc14
8958035	1391.01	_	7.981	0.81	$57.80^{+20.80}_{-20.80}$	14.4	6217^{+160}_{-195}	$4.47^{+0.05}_{-0.30}$	$-0.22^{+0.24}_{-0.30}$	EB	This wor
9425139	1411.01	_	305.076	0.40	295.60 ^{+97.10} -97.10	13.4	5721 ⁺¹⁰⁷ ₋₁₃₀	$4.38^{+0.07}_{-0.18}$	$0.44^{+0.04}_{-0.20}$?	This wor
11122894	1426.02	297c	74.928	0.42	$82.40^{+14.90}_{-14.90}$	14.2	6150^{+151}_{-193}	$4.42^{+0.06}_{-0.30}$	$-0.12^{+0.22}_{-0.30}$	planet	Ro14
11122894	1426.03	_	150.019	0.45	$127.20^{+29.50}_{-29.50}$	14.2	6150^{+151}_{-193}	$4.42^{+0.06}_{-0.30}$	$-0.12^{+0.22}_{-0.30}$?	This wor
11075279	1431.01	_	345.160	0.51	$222.40^{+14.30}_{-14.30}$	13.5	5628 ⁺⁹² ₋₁₁₄	$4.50^{+0.03}_{-0.13}$	$0.32^{+0.08}_{-0.16}$?	This wor
7449844	1452.01	_	1.152	1.23	$3.06^{+0.37}_{-0.37}$	13.6	7172^{+211}_{-324}	$4.11^{+0.13}_{-0.33}$	$-0.16^{+0.24}_{-0.40}$	EB	This wor
11702948	1465.01	_	9.771	0.72	24.53 ^{+1.50} _{-1.50}	14.2	5804 ⁺¹⁵³ ₋₁₅₀	$4.55^{+0.03}_{-0.27}$	$-0.20^{+0.27}_{-0.28}$	EB	This wor
12365184	1474.01	419b	69.727	0.46	45.17 ^{+7.80} _{-7.80}	13.0	6287^{+106}_{-153}	$4.24^{+0.10}_{-0.18}$	$0.22_{-0.28}^{+0.14}$	planet	Dal4
11909686	1483.01	-	185.953	1.14	234.90 ^{+52.10}	14.3	5850 ⁺¹⁵⁵ ₋₁₅₄	$4.55^{+0.03}_{-0.28}$	$-0.26^{+0.30}_{-0.26}$	EB	This wor

KIC	KOI	Kepler	Period	Depth	a/R*	K _p	T _{eff}	log g	[Fe/H]	nature	reference
5475431	1546.01	-	0.918	1.66	$3.13^{+1.10}_{-1.10}$	14.5	5713+165	$4.54_{-0.24}^{+0.02}$	$0.07^{+0.19}_{-0.27}$	CEB	This work
10028792	1574.01	87b	114.736	0.51	$67.24^{+8.60}_{-8.60}$	14.6	5991_{-202}^{+189}	$4.21_{-0.24}^{+0.21}$	$-0.20^{+0.28}_{-0.28}$	planet	Of14
11045383	1645.01	_	41.167	0.56	$77.49^{+1.20}_{-1.20}$	13.4	5193+170 -132	$4.50_{-0.39}^{+0.08}$	$-0.18^{+0.36}_{-0.26}$	EB	This work
4570949	1658.01	76b	1.545	0.59	$4.96^{+0.03}_{-0.03}$	13.3	6308_{-143}^{+105}	$4.19_{-0.15}^{+0.16}$	$-0.10^{+0.12}_{-0.16}$	planet	Fa13
10005758	1783.01	-	134.479	0.41	$94.47_{\scriptscriptstyle -4.40}^{\scriptscriptstyle +4.40}$	13.9	6215_{-181}^{+152}	$4.49_{-0.26}^{+0.04}$	$-0.30^{+0.26}_{-0.30}$?	This work
10158418	1784.01	-	5.007	0.43	$18.22^{+6.40}_{-6.40}$	13.6	5936_{-186}^{+150}	$4.50^{+0.04}_{-0.32}$	$0.07^{\tiny{+0.19}}_{\tiny{-0.27}}$	CEB	This work
3128793	1786.01	-	24.686	0.84	9.69 ^{+1.20}	14.6	4461+127	$4.78_{-0.03}^{+0.06}$	$-1.56^{+0.28}_{-0.30}$	EB	Sa12
2975770	1788.01	_	71.525	0.63	$98.61^{\scriptscriptstyle +0.36}_{\scriptscriptstyle -0.36}$	14.5	4850_{-136}^{+183}	$4.51_{-0.85}^{+0.07}$	$0.26^{+0.16}_{-0.24}$?	This work
6716021	2679.01	-	110.756	0.82	$78.25^{+1.30}_{-1.30}$	13.5	6528_{-246}^{+159}	$4.38_{-0.34}^{+0.07}$	$-0.16^{+0.22}_{-0.32}$?	This work
6025124	3411.01	-	26.838	0.89	$78.50^{+0.44}_{-0.44}$	14.4	6167_{-229}^{+177}	$4.44_{-0.34}^{+0.04}$	$0.07^{+0.17}_{-0.33}$	EB	This work
12735740	3663.01	86b	282.525	0.98	$208.47^{+7.60}_{-7.60}$	12.6	6007_{-175}^{+147}	$4.34_{-0.27}^{+0.12}$	$-0.08^{+0.24}_{-0.30}$	planet	Wa13
4150804	3678.01	-	160.885	0.77	$120.00^{+12.30}_{-12.30}$	12.9	5650_{-162}^{+194}	$4.31_{-0.27}^{+0.20}$	$-0.28^{+0.34}_{-0.24}$?	This work
9025971	3680.01	-	141.242	1.36	$175.50^{+6.10}_{-6.10}$	14.5	5926+161	$4.52_{-0.28}^{+0.03}$	$-0.12^{+0.24}_{-0.28}$	planet	Hé+
2581316	3681.01	-	217.832	0.92	$83.76_{-1.80}^{+1.80}$	11.7	6382_{-215}^{+204}	$3.76_{-0.19}^{+0.48}$	$-0.84_{-0.30}^{+0.30}$	planet	This work
10795103	3683.01	-	214.311	0.45	$107.36^{+1.00}_{-1.00}$	12.0	6517_{-202}^{+148}	$4.24_{-0.31}^{+0.14}$	$-0.16^{+0.23}_{-0.30}$?	This work
8494410	3685.01	-	208.869	2.21	$257.60^{+26.10}_{-26.10}$	14.5	5914_{-169}^{+160}	$4.42_{-0.26}^{+0.09}$	$-0.22^{+0.28}_{-0.28}$	CEB	This work
7017372	3689.01	-	5.241	0.87	$10.06^{+0.72}_{-0.72}$	14.0	6429_{-246}^{+189}	$4.23_{-0.28}^{+0.17}$	$-0.28^{+0.24}_{-0.30}$?	This work
10735331	3720.01	-	213.399	1.41	$163.29^{+3.00}_{-3.00}$	13.4	6953_{-271}^{+180}	$4.23_{-0.36}^{+0.11}$	$-0.20^{+0.26}_{-0.36}$	EB	This work
7763269	3721.01	-	6.408	0.80	$9.07^{+2.30}_{-2.30}$	14.1	6261_{-238}^{+185}	$4.29_{-0.28}^{+0.14}$	$-0.26^{+0.26}_{-0.30}$	CEB	This work
6775985	3780.01	_	27.961	0.65	$27.91^{+3.80}_{-3.80}$	14.1	6770_{-277}^{+180}	$4.25_{-0.29}^{+0.13}$	$-0.36^{+0.22}_{-0.32}$	EB	This work
11357192	3782.01	_	186.517	0.58	$248.39^{+5.40}_{-5.40}$	13.5	5018+128 -159	$3.64_{-0.32}^{+0.26}$	$0.28^{+0.14}_{-0.32}$	EB	This work
9533489	3783.01	-	197.146	0.57	$345.80^{\scriptscriptstyle +58.90}_{\scriptscriptstyle -58.90}$	13.0	7214_{-324}^{+222}	$4.09_{\tiny -0.41}^{\scriptscriptstyle +0.10}$	$0.24^{+0.14}_{-0.36}$	CEB	Bog15
5688997	3784.01	_	23.871	0.67	$27.19^{\tiny +4.90}_{\tiny -4.90}$	14.2	6022_{-216}^{+177}	$4.31^{\tiny +0.14}_{\tiny -0.26}$	$-0.10^{+0.26}_{-0.28}$	EB	This work
7813039	3787.01	-	141.734	0.82	$1016.70^{+10.70}_{-10.70}$	13.9	5993_{-178}^{+155}	$4.36_{-0.26}^{+0.11}$	$-0.10^{+0.24}_{-0.30}$	EB	This work
4638237	3811.01	_	290.140	0.48	589.00+212.00	13.9	5551_{-146}^{+189}	$4.52_{-0.39}^{+0.09}$	$-0.72^{+0.38}_{-0.28}$	EB	This work
4058169	5034.01	-	282.536	2.98	$173.80^{+22.10}_{-22.10}$	13.3	6401_{-252}^{+182}	$4.17_{-0.27}^{+0.20}$	$-0.28^{+0.26}_{-0.30}$	EB	This work
4769799	5086.01	-	21.929	2.35	$12.69^{+2.80}_{-2.80}$	10.9	$5078^{\scriptscriptstyle +123}_{\scriptscriptstyle -105}$	$3.56_{\scriptscriptstyle -0.37}^{\scriptscriptstyle +0.16}$	$-0.44_{-0.22}^{+0.28}$	EB	This work
5179609	5132.01	_	43.931	0.94	$18.12_{-0.18}^{+0.18}$	12.8	4977_{-164}^{+97}	$3.12_{-0.30}^{+0.35}$	$0.14_{-0.32}^{+0.18}$	EB	This work
7377343	5384.01	-	7.954	0.64	$14.11_{-0.12}^{+0.12}$	14.4	6217_{-235}^{+181}	$4.31^{\tiny +0.12}_{\tiny -0.30}$	$-0.12_{-0.30}^{+0.24}$	CEB	This work
7837526	5436.01	-	28.297	2.35	$40.52_{-0.29}^{+0.29}$	12.8	6324_{-186}^{+169}	$4.21_{-0.21}^{+0.21}$	$-0.62^{+0.30}_{-0.30}$	EB	This work
8509781	5529.01	-	70.336	2.46	$86.38_{-0.34}^{+0.34}$	11.7	6082_{-175}^{+145}	$4.21_{-0.26}^{+0.20}$	$-0.18^{+0.26}_{-0.30}$	CEB	This work
9724993	5708.01	-	7.863	1.84	$13.20^{+0.06}_{-0.06}$	12.5	$5738^{\scriptscriptstyle +160}_{\scriptscriptstyle -148}$	$3.91 \substack{+0.39\\-0.22}$	$0.00^{+0.26}_{-0.28}$	EB	This work
9962595	5745.01	-	11.374	2.91	$30.58_{-0.38}^{+0.38}$	14.6	$5297^{\scriptscriptstyle +173}_{\scriptscriptstyle -139}$	$4.55^{\tiny +0.04}_{\tiny -0.19}$	$-0.06^{+0.30}_{-0.26}$	EB	This work
12645761	5976.01	_	2.710	1.35	$2.71_{-0.17}^{+0.17}$	13.4	$5030^{\scriptscriptstyle +107}_{\scriptscriptstyle -137}$	$3.18_{\scriptscriptstyle -0.32}^{\scriptscriptstyle +0.31}$	$-0.16^{+0.23}_{-0.30}$	CEB	This work
9221398	6066.01	-	13.788	1.31	$26.34_{-0.26}^{+0.26}$	12.1	6654_{-209}^{+147}	$4.21^{\tiny +0.15}_{\tiny -0.30}$	$-0.26^{+0.22}_{-0.30}$	EB	This work
5629353	6132.01	_	33.320	0.65	$41.63^{+1.60}_{-1.60}$	14.6	6266_{-247}^{+168}	$4.14_{-0.32}^{+0.20}$	$0.26^{+0.14}_{-0.32}$?	This work
8197761	6175.01	-	9.869	0.57	$69.30^{\scriptscriptstyle +31.80}_{\scriptscriptstyle -31.80}$	10.7	$7301^{\scriptscriptstyle +228}_{\scriptscriptstyle -325}$	$4.11_{-0.29}^{+0.16}$	$-0.38_{-0.36}^{+0.24}$	EB	This work
11147460	6235.01	-	2.054	0.52	$2.07^{+0.19}_{-0.19}$	13.9	$5051^{\scriptscriptstyle +124}_{\scriptscriptstyle -119}$	$3.22 \substack{+0.27 \\ -0.36}$	$-0.42^{+0.26}_{-0.26}$	CEB	This work
4851217	6460.01	-	1.235	0.91	$2.27^{\tiny{+0.00}}_{\scriptscriptstyle{0.00}}$	11.1	$7012^{\scriptscriptstyle +241}_{\scriptscriptstyle -402}$	$4.17^{\tiny +0.12}_{\tiny -0.40}$	$0.10^{+0.20}_{-0.40}$	EB	This work
5598639	6602.01	_	0.649	1.47	$2.74_{\scriptstyle 0.00}^{\scriptscriptstyle +0.00}$	10.2	$5143^{\scriptscriptstyle +210}_{\scriptscriptstyle -160}$	$4.56_{-0.13}^{+0.04}$	$-0.08^{+0.32}_{-0.26}$	EB	This work
6965293	6800.01	-	2.539	1.69	$4.49^{+0.02}_{-0.02}$	12.8	$6178^{\scriptscriptstyle +159}_{\scriptscriptstyle -184}$	$4.18^{+0.21}_{-0.26}$	$-0.24_{-0.30}^{+0.28}$	EB	This work
7431665	6877.01	-	281.544	0.88	$19.02^{\scriptscriptstyle +1.80}_{\scriptscriptstyle -1.80}$	11.0	4904_{-135}^{+77}	$2.65^{\scriptscriptstyle +0.03}_{\scriptscriptstyle -0.03}$	$-0.20^{+0.22}_{-0.32}$	EB	This work

-	KIC	KOI	Kepler	Period	Depth	a/R*	K _p	T _{eff}	log g	[Fe/H]	nature	reference
	7938468	6933.01	-	7.227	2.14	$4.16^{+0.00}_{0.00}$	13.3	6270_{-205}^{+174}	$4.20^{+0.19}_{-0.28}$	$-0.22^{+0.28}_{-0.28}$	EB	This work
	8453324	7044.01	-	1.262	0.69	$2.05^{+0.00}_{-0.00}$	11.5	4900_{-146}^{+117}	$2.51_{-0.23}^{+0.31}$	$-0.38^{+0.24}_{-0.28}$	CEB	This work
	8552540	7054.01	-	0.531	2.50	$2.22^{+0.26}_{-0.26}$	10.3	5951 ⁺¹⁴⁴ -163	$4.44_{-0.27}^{+0.07}$	$-0.14^{+0.24}_{-0.30}$	EB	This work
	8590527	7065.01	-	0.740	1.41	$4.39^{+0.09}_{-0.09}$	11.6	6465_{-193}^{+167}	$3.95_{-0.19}^{+0.34}$	$-0.52^{+0.30}_{-0.30}$	EB	This work
	12365000	7527.01	-	1.263	0.43	$7.28^{+0.83}_{-0.83}$	13.6	5273 ⁺¹⁸⁵ -205	$3.62_{-0.28}^{+0.48}$	$0.06^{+0.26}_{-0.36}$	EB	This work

References. Al15: Almenara et al. (2015); Ba10: Bakos et al. (2010); Bo11: Bouchy et al. (2011); Bo12: Bonomo et al. (2012); Bog15: Bognár et al. (2015); Bou15: Bourrier et al. (2015); Br15: Bruno et al. (2015); Ca14: Cabrera et al. (2014); Da14: Dawson et al. (2014); Dé11: Désert et al. (2011); De14: Deleuil et al. (2014); De+: Demangeon et al. (in prep.); Dí13: Díaz et al. (2013); Dí14: Díaz et al. (2014b); Du10: Dunham et al. (2010); En11: Endl et al. (2011); En14: Endl et al. (2014); Fa13: Faigler et al. (2013); Fo11: Fortney et al. (2011); Ga13: Gandolfi et al. (2013); Hé13: Hébrard et al. (2013); Hé14: Hébrard et al. (2014); Hé+: Hébrard et al. (in prep.); Ho10: Holman et al. (2010); Je10: Jenkins et al. (2010); Ko10: Koch et al. (2010); La10: Latham et al. (2010); Mo13: Moutou et al. (2013); OD06: O'Donovan et al. (2006); Of14: Ofir et al. (2014); Pá08: Pál et al. (2008); Ro14: Rowe et al. (2014); Sa11: Santerne et al. (2011b); Sa12: Santerne et al. (2012b); Sa14: Santerne et al. (2014); Sc14: Schmitt et al. (2014b); Sh11: Shporer et al. (2011); SO13: Sanchis-Ojeda et al. (2013); St13: Steffen et al. (2013); Ti14: Tingley et al. (2014); Wa13: Wang et al. (2013); We13: Weiss et al. (2013); Z&H13: Zhou & Huang (2013).

Notes. The orbital period, transit depth, system scale a/R_{\star} are from the Q1 – Q17 data (Coughlin et al., in prep.) as provided by the NASA exoplanet archive. The Kepler magnitude, K_p, the host effective temperature, T_{eff}, the host surface gravity, log g, and the host iron abondance, [Fe/H], are from Huber et al. (2014), except for KOI-51 which is not available. BD means brown dwarf, EB means eclipsing binary, and CEB means contaminating eclipsing binary (chance-aligned or physically bound). The question marks stand for candidates for which the nature is still uncertain because of no significant RV variation.

A&A-KeplerGiants_arXiv, Online Material p 25

Table 2. Compilation of the results from the spectroscopic analyses performed in the context of the spectroscopic follow-up of <i>Kepler</i> giant-planet
candidates.

KIC	KOI	T _{eff}	log g	[Fe/H]	$v \sin i_{\star}$	Method	References
		[K]	$[cm.s^{-2}]$	[dex]	$[km.s^{-1}]$		
5812701	12	6800 ± 120	4.34 ± 0.15	0.09 ± 0.15	60.0 ± 1.5	VWA	Bou15
9818381	135	6050 ± 100	4.40 ± 0.10	0.40 ± 0.10	5.5 ± 1.5	MOOG	Bon15
5446285	142	5460 ± 70	4.60 ± 0.20	0.25 ± 0.09	2 ± 1	VWA	Ba14
5357901	188	5170 ± 70	4.50 ± 0.15	0.24 ± 0.11	3 ± 1	VWA	Hé14
11391018	189	4850 ± 100	4.60 ± 0.12	-0.07 ± 0.12	2.5 ± 1.5	VWA	Dí14
7950644	192	5800 ± 70	4.15 ± 0.15	-0.19 ± 0.07	3 ± 1	VWA	Hé14
11502867	195	5725 ± 90	4.50 ± 0.15	-0.21 ± 0.08	3 ± 1	VWA	Hé14
9410930	196	5750 ± 100	4.20 ± 0.10	0.38 ± 0.11	6 ± 2	MOOG	Bon15
2987027	197	4995 ± 126	4.77 ± 0.30	-0.11 ± 0.06	11 ± 1	MOOG	Sa12
6046540	200	6000 ± 100	4.50 ± 0.10	0.42 ± 0.11	5 ± 1	MOOG	Bon15
6849046	201	5526 ± 231	4.52 ± 0.40	0.28 ± 0.15	9 ± 1	MOOG	Sa12
7877496	202	5750 ± 90	4.30 ± 0.07	0.27 ± 0.12	5 ± 1	VWA	De14
9305831	204	5800 ± 100	4.10 ± 0.10	0.15 ± 0.10	4 ± 2	MOOG	Bon15
7046804	205	5400 ± 75	4.70 ± 0.10	0.18 ± 0.12	2 ± 1	MOOG	Bon15
5728139	206	6340 ± 140	4.00 ± 0.30	0.06 ± 0.19	11 ± 1	VWA	Al15
10723750	209	6260 ± 80	4.40 ± 0.11	0.10 ± 0.13	6.8 ± 1	VWA	Br15
6471021	372	5776 ± 46	4.12 ± 0.12	-0.06 ± 0.04	4.1 ± 1.2	MOOG	This work
6289650	415	5810 ± 80	4.50 ± 0.20	-0.24 ± 0.11	1.1 ± 1	VWA	Mo13
9478990	423	6360 ± 100	4.40 ± 0.15	0.10 ± 0.14	16.0 ± 0.3	MOOG	Bon15
10418224	428	6510 ± 100	4.10 ± 0.20	0.10 ± 0.15	9 ± 2	VWA	Sa11
7368664	614	5970 ± 100	4.22 ± 0.10	0.35 ± 0.15	3 ± 1	VWA	Al15
7529266	680	6090 ± 110	3.50 ± 0.10	-0.17 ± 0.10	6 ± 1	VWA	Al15
7906882	686	5750 ± 120	4.50 ± 0.15	0.02 ± 0.12	3.5 ± 1.0	VWA	Dí14
5358624	830	5150 ± 100	5.00 ± 0.40	0.09 ± 0.17	2 ± 2	VWA	Hé14
757450	889	5200 ± 100	4.60 ± 0.15	0.30 ± 0.12	3.5 ± 1.5	MOOG	Bon15
3247268	1089	6027 ± 169	4.23 ± 0.29	0.31 ± 0.13	3.5 ± 1.2	MOOG	This work
8751933	1257	5520 ± 80	4.32 ± 0.10	0.27 ± 0.09	4 ± 2	VWA	Sa14
8631160	1271	6600 ± 122	4.28 ± 0.23	-0.06 ± 0.09	4.6 ± 1.2	MOOG	This work
7303287	1353	6326 ± 126	4.50 ± 0.25	0.33 ± 0.09	5.3 ± 1.2	MOOG	This work
9425139	1411	5687 ± 146	4.32 ± 0.29	0.47 ± 0.12	4.6 ± 1.2	MOOG	This work
11075279	1431	5507 ± 74	4.36 ± 0.25	0.27 ± 0.05	4.6 ± 1.2	MOOG	This work
10005758	1783	6298 ± 150	4.30 ± 0.30	0.49 ± 0.12	3.0 ± 1.2	MOOG	This work
2975770	1788	4890 ± 232	4.58 ± 0.59	0.05 ± 0.39	6.2 ± 1.2	MOOG	This work
12735740	3663	5649 ± 162	4.27 ± 0.34	0.14 ± 0.12	3.4 ± 1.2	MOOG	This work
10795103	3683	6666 ± 203	4.39 ± 0.30	0.24 ± 0.16	8.9 ± 1.2	MOOG	This work
7017372	3689	6154 ± 253	4.51 ± 0.36	0.31 ± 0.21	2.4 ± 1.2	MOOG	This work
12645761	5976	4753 ± 90	2.87 ± 0.29	0.01 ± 0.06	4.8 ± 1.2	MOOG	This work

Notes. The instrumental resolution of SOPHIE corresponds to a $v \sin i_{\star}$ of ~ 4 km.s⁻¹ for a solar-like star. Therefore, $v \sin i_{\star}$ vales lower than 4 km.s⁻¹ should be considered as upper limits.

References. Al15: Almenara et al. (2015); Ba14: Barros et al. (2014); Bon15: Bonomo et al. (2015); Bou15: Bourrier et al. (2015); Br15: Bruno et al. (2015); De14: Deleuil et al. (2014); Dí14: Díaz et al. (2014b); Hé14: Hébrard et al. (2014); Mo13: Moutou et al. (2013); Sa11: Santerne et al. (2011a); Sa12: Santerne et al. (2012b); Sa14: Santerne et al. (2014).

Table 3. Measured $v \sin i_{\star}$ based on the SOPHIE CCFs.

KIC	KOI	$v \sin i_{\star}$	$\sigma v \sin i_{\star}$	Method	
11074540	100	[km.s ⁻¹]	[km.s ⁻¹]		
11974540	129	18.98	0.03	RotPro RotPro	
8506766	138	22.1	0.1	RotPro	
10666242	198	4.1	1.2	Bo10 Do10	
3937519	221	4.4	1.2	Bo10 Bo10	
11442793	351	4.1			
6603043	368	86.5	0.6	RotPro	
6471021	372	4.1	1.2	Bo10	
5779852	449	7.4	1.2	Bo10	
8890783	464	4.8	1.2	Bo10	
10395543	531	6.2	1.2	Bo10	
11773022	620	5.7	1.2	Bo10	
3247268	1089	3.5	1.2	Bo10	
6470149	1230	4.7	1.2	Bo10	
6665223	1232	4.1	1.2	Bo10	
8631160	1271	4.6	1.2	Bo10	
7303287	1353	5.3	1.2	Bo10	
8958035	1391	5.1	1.2	Bo10	
9425139	1411	4.6	1.2	Bo10	
11122894	1426	2.8	1.2	Bo10	
11075279	1431	4.6	1.2	Bo10	
7449844	1452	36.2	0.2	RotPro	
11702948	1465	5.4	1.2	Bo10	
11909686	1483	3.6	1.2	Bo10	
5475431	1546	5.9	1.2	Bo10	
10028792	1574	3.3	1.2	Bo10	
10005758	1783	3.0	1.2	Bo10	
2975770	1788	6.2	1.2	Bo10	
6716021	2679	29.8	0.2	RotPro	
12735740	3663	3.4	1.2	Bo10	
4150804	3678	4.5	1.2	Bo10	
9025971	3680	3.9	1.2	Bo10	
2581316	3681	5.9	1.2	Bo10	
10795103	3683	8.9	1.2	Bo10	
7017372	3689	2.4	1.2	Bo10	
10735331	3720	24.7	0.1	RotPro	
6775985	3780	5.5	1.2	Bo10	
9533489	3783	71.7	0.1	RotPro	
7813039	3787	3.7	1.2	Bo10	
4769799	5086	4.6	1.2	Bo10	
5179609	5132	4.9	1.2	Bo10	
7377343	5384	43.6	0.3	RotPro	
9724993	5708	7.3	1.2	Bo10	
12645761	5976	4.8	1.2	Bo10	
9221398	6066	3.9	1.2	Bo10	
5034333	6124	51.3	0.8	RotPro	
5629353	6132	9.3	1.2	Bo10	
8197761	6175	4.8	1.2	Bo10	
1147460	6235	5.1	1.2	Bo10	
12470041	6251	19.1	0.3	RotPro	

Table 4. Derived upper-limits on the mass of the candidates for which
we detected no significant RV variation. The eccentricity flag indicates
if the eccentricity was a fixed (0) or a free (1) parameter in the analysis.

Candidate	99% mass constraints	•
	[M ₂₊]	flag
KOI-221.01	< 0.65	0
KOI-221.02	< 1.16	0
KOI-351.01	< 1.16	0
KOI-351.02	< 0.82	0
KOI-351.03	< 1.17	0
KOI-351.04	< 1.76	0
KOI-351.05	< 0.29	0
KOI-351.06	< 1.04	0
KOI-351.07	< 0.78	0
KOI-368.01	< 225	0
KOI-464.01	< 0.68	0
KOI-464.02	< 0.29	0
KOI-620.01	< 0.85	0
KOI-620.02	< 2.45	0
KOI-620.03	< 1.01	0
KOI-1089.01	< 1.12	1
KOI-1089.02	< 0.46	1
KOI-1271.01	< 2.35	1
KOI-1353.01	[0.68, 2.43]	0
KOI-1353.02	< 0.52	0
KOI-1353.03	< 1.41	0
KOI-1411.01	< 2.13	1
KOI-1426.01	< 0.69	0
KOI-1426.02	< 0.45	0
KOI-1426.03	< 1.03	0
KOI-1431.01	< 0.73	1
KOI-1574.01	< 2.25	0
KOI-1574.02	< 1.66	0
KOI-1574.03	< 0.61	0
KOI-1574.04	< 0.68	0
KOI-1783.01	< 2.83	0
KOI-1788.01	< 0.48	0
KOI-1788.02	< 3.0	0
KOI-2679.01	< 40.3	0
KOI-3678.01	< 1.43	0
KOI-3683.01	< 2.08	0
KOI-3689.01	< 0.61	0
KOI-6132.01	< 2.25	0
KOI-6132.02	< 1.50	0

Notes. The instrumental resolution of SOPHIE corresponds to a $v \sin i_{\star}$ of ~ 4 km.s⁻¹ for a solar-like star. Therefore, $v \sin i_{\star}$ vales lower than 4 km.s⁻¹ should be considered as upper limits.

Notes. Bo10 refers to the method described in Boisse et al. (2010) to measure the $v \sin i_{\star}$ from the Gaussian width of the SOPHIE CCF. Rot-Pro means that the $v \sin i_{\star}$ was measured on the CCF using a rotation profile, as described in Santerne et al. (2012a).

Table 5. Estimated *p*-values from the Anderson – Darling (AD) tests for the distributions of T_{eff} and [Fe/H] between all the *Kepler* targets, all the KOIs, the giant-planet hosts, and false-positive hosts. Note that for speeding up the computation of the AD test, we took only one *Kepler* target over 10. We tested that the conclusions are unchanged using different (but large enough) sub-sample of the *Kepler* targets.

	Stellar	effective ter	nperature		
	All targets	All KOIs	Giant planets		
All KOIs	2.4×10^{-5}	_	_		
Giant planets	7.6×10^{-4}	1.5×10^{-3}	_		
False positives	0.088	0.061	0.062		
	Stel	llar iron abu	ndance		
	All targets	All KOIs	Giant planets		
All KOIs	9.7×10^{-6}	-	-		
Giant planets	1.4×10^{-5}	4.6×10^{-5}	-		
False positives	0.61	0.50	2.2×10^{-4}		

 Table 6. Stellar parameters at the end of the main sequence from the

 STAREVOL evolution tracks.

Mass	Radius	T _{eff}	age
[M _☉]	[R _☉]	[K]	[Gyr]
0.7	1.058	4978	43
0.8	1.177	5260	26
0.9	1.311	5501	16
1.0	1.452	5721	10.7
1.1	1.596	5929	7.1
1.2	1.739	6125	4.9
1.3	1.943	6298	3.7
1.4	2.087	6538	2.8

 Table 7. Adopted parameters for the giant planets and their host.

KIC ID	KOI ID	Kepler ID	Period [d]	a/R*	R_p/R_{\star}	R _p [R ₂₊]	M _p [M ₂₊]	T _{eff} [K]	[Fe/H] [dex]	R★ [R⊙]	M★ [M⊙]	K _p	Status	References
11446443	1.01	1b	2.471	$7.903^{\scriptscriptstyle +0.02}_{\scriptscriptstyle -0.02}$	$0.12539^{\scriptscriptstyle +4.9\times 10^{-4}}_{\scriptscriptstyle -3.5\times 10^{-4}}$	$1.25^{+0.05}_{-0.04}$	1.20±0.07		0.06±0.08			11.3	S	Es15, Sa13, Hu14
10666592	2.01	2b	2.205	$4.154_{-0.00}^{+0.00}$	$0.07752^{\scriptscriptstyle +1.7\times10^{-5}}_{\scriptscriptstyle -2.2\times10^{-5}}$	$1.42_{-0.09}^{+0.18}$	$1.78^{\scriptscriptstyle +0.08}_{\scriptscriptstyle -0.06}$	6525±61	$0.31^{\tiny +0.07}_{\tiny -0.11}$	$2.00^{\scriptscriptstyle +0.01}_{\scriptscriptstyle -0.02}$	$1.51^{\scriptscriptstyle +0.04}_{\scriptscriptstyle -0.05}$	10.5	S	Es15, Sa13, Lu14
10748390	3.01	3b	4.888	$16.510^{\scriptscriptstyle +0.18}_{\scriptscriptstyle -0.17}$	$0.05891^{+2.1\times10^{-4}}_{-2.5\times10^{-4}}$	0.40 ± 0.01	0.08 ± 0.01	4792±69	0.33 ± 0.07	$0.77^{\scriptscriptstyle +0.03}_{\scriptscriptstyle -0.02}$	$0.83^{\scriptscriptstyle +0.02}_{\scriptscriptstyle -0.05}$	9.2	S	Mü13, So11, To12, Hu14
6922244	10.01	8b	3.522	$6.854^{\scriptscriptstyle +0.02}_{\scriptscriptstyle -0.02}$	$0.09575^{+1.9 \times 10^{-4}}_{-2.3 \times 10^{-4}}$	$1.42^{\scriptscriptstyle +0.05}_{\scriptscriptstyle -0.06}$	$0.59^{\scriptscriptstyle +0.13}_{\scriptscriptstyle -0.12}$	6251±75	0.05 ± 0.09	$1.45^{\scriptscriptstyle +0.12}_{\scriptscriptstyle -0.13}$	$1.13^{\scriptscriptstyle +0.09}_{\scriptscriptstyle -0.10}$	13.5	S	Es15, To12, Hu14
5812701	12.01	-	17.855	20.000 ± 1.50	$0.09049^{\scriptscriptstyle +8.0\times10^{-5}}_{\scriptscriptstyle -8.0\times10^{-5}}$	1.43 ± 0.13	< 10.0	6820±120	0.09 ± 0.15	1.63 ± 0.15	1.45 ± 0.09	11.4	S	Bou15
9941662	13.01	13b	1.764	$4.501^{\tiny +0.00}_{\tiny -0.00}$	$0.08737^{\scriptscriptstyle +2.3\times10^{-5}}_{\scriptscriptstyle -2.4\times10^{-5}}$	1.51 ± 0.04	9.28±0.16	7650±250	0.20 ± 0.20	1.74 ± 0.04	1.72 ± 0.10	10.0	S	Es15, Sh14
10874614	17.01	6b	3.235	7.503 ± 0.02	$0.09424^{+1.2\times10^{-4}}_{-1.1\times10^{-4}}$	$1.30^{\scriptscriptstyle +0.02}_{\scriptscriptstyle -0.03}$	$0.67^{\scriptscriptstyle +0.04}_{\scriptscriptstyle -0.04}$	5640+99	$0.34^{\tiny +0.10}_{\tiny -0.16}$	$1.29^{\scriptscriptstyle +0.09}_{\scriptscriptstyle -0.10}$	$1.05^{\tiny +0.08}_{\tiny -0.07}$	13.3	S	Es15, Hu14
8191672	18.01	5b	3.548	$6.450^{\scriptscriptstyle +0.02}_{\scriptscriptstyle -0.03}$	$0.07996^{+8.7\times10^{-5}}_{-7.1\times10^{-5}}$	$1.43^{\scriptscriptstyle +0.04}_{\scriptscriptstyle -0.05}$	$2.11^{\tiny +0.07}_{\tiny -0.09}$	$6290^{\scriptscriptstyle +105}_{\scriptscriptstyle -120}$	$0.04^{\tiny +0.10}_{\tiny -0.16}$	$1.75^{\scriptscriptstyle +0.14}_{\scriptscriptstyle -0.15}$	$1.32^{\scriptscriptstyle +0.09}_{\scriptscriptstyle -0.14}$	13.4	S	Es15, Hu14
11804465	20.01	12b	4.438	$8.019^{\scriptscriptstyle +0.01}_{\scriptscriptstyle -0.01}$	$0.11887_{-9.4 \times 10^{-5}}^{+8.5 \times 10^{-5}}$	$1.75^{\tiny +0.03}_{\tiny -0.04}$	$0.43^{\scriptscriptstyle +0.05}_{\scriptscriptstyle -0.05}$	5953_{-123}^{+105}	$0.08^{\scriptscriptstyle +0.13}_{\scriptscriptstyle -0.14}$	$1.42 \substack{+0.30\\-0.24}$	$1.09^{\tiny +0.13}_{\tiny -0.09}$	13.4	S	Es15, Hu14
9631995	22.01	422b	7.891	15.078 ± 0.49	$0.09570^{\scriptscriptstyle +4.8\times10^{-4}}_{\scriptscriptstyle -5.5\times10^{-4}}$	1.15 ± 0.11	0.43±0.13	5972±84	0.23 ± 0.09		1.15 ± 0.06	13.4	S	En14
11554435	63.01	63b	9.434	19.120 ± 0.08	$0.06220^{+1.0\times10^{-3}}_{-1.0\times10^{-3}}$	0.55 ± 0.02	< 0.4	5576±50	0.05 ± 0.08	$0.90 \substack{+0.03 \\ -0.02}$	$0.98^{\scriptscriptstyle +0.04}_{\scriptscriptstyle -0.04}$	11.6	S	SO13
6462863	94.01	89d	22.343	23.800 ± 1.90	$0.06802^{\scriptscriptstyle +8.0\times10^{-5}}_{\scriptscriptstyle -8.0\times10^{-5}}$	1.00 ± 0.10	0.33 ± 0.04	6182±58	0.02 ± 0.00	1.52 ± 0.14	1.28±0.05	12.2	S	We13
5780885	97.01	7b	4.885	6.637 ± 0.02	$0.08294^{+1.1\times10^{-4}}_{-1.1\times10^{-4}}$	1.62 ± 0.01	$0.44_{\scriptscriptstyle -0.04}^{\scriptscriptstyle +0.04}$	6027±75	0.10 ± 0.10	1.96 ± 0.07	1.32 ± 0.09	12.9	S	Es15, Hu14
8359498	127.01	77b	3.579	9.764 ± 0.06	$0.09924^{\scriptscriptstyle +2.6\times10^{-4}}_{\scriptscriptstyle -2.6\times10^{-4}}$		0.43 ± 0.03	5520±60	0.20 ± 0.05		0.95 ± 0.04	13.9	S	Ga13
11359879	128.01	15b	4.943	$12.800^{+1.20}_{-1.50}$	$0.09960^{\scriptscriptstyle +5.5\times10^{-4}}_{\scriptscriptstyle -5.3\times10^{-4}}$	$0.96^{\scriptscriptstyle +0.06}_{\scriptscriptstyle -0.07}$	$0.66^{\scriptscriptstyle +0.08}_{\scriptscriptstyle -0.09}$	5514+89	$0.36^{\scriptscriptstyle +0.08}_{\scriptscriptstyle -0.15}$	$0.98^{\scriptscriptstyle +0.16}_{\scriptscriptstyle -0.06}$	$1.00^{+0.03}_{-0.06}$	13.8	S	En11, Hu14
7778437	131.01	_	5.014	8.958 ± 0.01	$0.07600^{\scriptscriptstyle +5.4\times10^{-5}}_{\scriptscriptstyle -3.1\times10^{-5}}$	$0.94^{\scriptscriptstyle +0.69}_{\scriptscriptstyle -0.14}$	< 14.3	6475_{-250}^{+169}	$0.21^{\scriptscriptstyle +0.15}_{\scriptscriptstyle -0.43}$	$1.27^{\tiny{+0.93}}_{\tiny{-0.19}}$	1.31±0.26	13.8	L	RT15, Sa12, Hu14
9818381	135.01	43b	3.024	$6.975^{\scriptscriptstyle +0.05}_{\scriptscriptstyle -0.04}$	$0.08628^{\scriptscriptstyle +3.6\times 10^{-4}}_{\scriptscriptstyle -3.3\times 10^{-4}}$	$1.22^{+0.07}_{-0.06}$	3.23±0.26	6050±100	0.40 ± 0.10	$1.38^{\scriptscriptstyle +0.05}_{\scriptscriptstyle -0.03}$	1.27 ± 0.04	14.0	S	Es15, Bon15
9651668	183.01	423b	2.684	8.601 ± 0.14	$0.12420^{\scriptscriptstyle +8.9\times10^{-4}}_{\scriptscriptstyle -3.7\times10^{-4}}$	1.20 ± 0.07	0.72 ± 0.12	5970±116	0.26 ± 0.12	0.99 ± 0.05	1.07 ± 0.05	14.3	S	En14
7950644	192.01	427b	10.291	14.200 ± 2.10	$0.09130^{\scriptscriptstyle +3.0\times10^{-4}}_{\scriptscriptstyle -3.0\times10^{-4}}$	1.23 ± 0.21	0.29 ± 0.09	5800±70	-0.19±0.07	1.35 ± 0.20	0.96 ± 0.06	14.2	S	Hé14
9410930	196.01	41b	1.856	5.053 ± 0.02	$0.10253^{\scriptscriptstyle +4.3\times10^{-4}}_{\scriptscriptstyle -3.5\times10^{-4}}$	1.04 ± 0.04	$0.56^{+0.10}_{-0.09}$	5620±140	0.29 ± 0.16	1.02 ± 0.03	1.12 ± 0.07	14.5	S	Es15, Sa11
2987027	197.01	-	17.276	36.582 ± 0.04	$0.09300^{+1.6\times10^{-4}}_{-5.7\times10^{-5}}$	$0.74^{\scriptscriptstyle +0.82}_{\scriptscriptstyle -0.07}$	< 0.3	5085+165	$0.08^{\tiny +0.31}_{\tiny -0.28}$	$0.82^{\scriptscriptstyle +0.91}_{\scriptscriptstyle -0.08}$	$0.78^{\tiny +0.14}_{\tiny -0.06}$	14.0	L	RT15, Sa12, Hu14
6046540	200.01	74b	7.341	15.470 ± 0.18	$0.09120^{\scriptscriptstyle +9.0\times10^{-4}}_{\scriptscriptstyle -9.0\times10^{-4}}$		0.63 ± 0.12		0.42 ± 0.11			14.4	S	Bon15
6849046	201.01	—	4.225	12.379 ± 0.03	$0.07900^{\scriptscriptstyle +6.4\times10^{-5}}_{\scriptscriptstyle -3.5\times10^{-5}}$	$0.82^{\scriptscriptstyle +0.16}_{\scriptscriptstyle -0.06}$	< 0.6	5649+98	$0.48_{-0.20}^{+0.08}$	$1.05^{\tiny +0.21}_{\tiny -0.08}$	$1.07^{\tiny +0.06}_{\tiny -0.08}$	14.0	S	RT15, Sa12, Hu14
7877496	202.01	412b	1.721	$4.841^{\tiny{+0.02}}_{\tiny{-0.02}}$	$0.10474^{\scriptscriptstyle +5.4\times10^{-4}}_{\scriptscriptstyle -7.7\times10^{-4}}$	$1.34_{-0.05}^{+0.04}$	$0.94^{\tiny +0.12}_{\tiny -0.02}$	5750±90	0.27 ± 0.12	1.29 ± 0.04	1.17±0.09	14.3	S	Es15, De14
10619192	203.01	17b	1.486	5.480 ± 0.02	$0.13031_{-1.8 \times 10^{-4}}^{+2.2 \times 10^{-4}}$	1.33 ± 0.04	2.47±0.10	5781±85	0.26 ± 0.10	1.05 ± 0.03	1.16 ± 0.06	14.1	S	Bo12, Dé11
9305831	204.01	44b	3.247	$7.070^{+0.35}_{-0.37}$	$0.08280^{+8.0\times10^{-4}}_{-8.0\times10^{-4}}$				0.42 ± 0.11					Bon15
5728139	206.01	433b	5.334	6.440 ± 0.62	$0.06590^{+1.5\times10^{-4}}_{-1.5\times10^{-4}}$				0.06 ± 0.19					A115
10723750			50.790	38.180±0.72	$0.07052^{\scriptscriptstyle +3.4\times10^{-4}}_{\scriptscriptstyle -3.4\times10^{-4}}$				-0.04 ± 0.10		0.02			Br15
11046458		424b	3.312		$0.09610^{+6.5\times10^{-3}}_{-3.3\times10^{-3}}$	$0.89^{\scriptscriptstyle +0.08}_{\scriptscriptstyle -0.06}$	1.03 ± 0.13		0.44 ± 0.14					En14
3937519		_	3.413		$0.05800^{+2.7\times10^{-4}}_{-8.2\times10^{-5}}$	$0.41^{\scriptscriptstyle +0.09}_{\scriptscriptstyle -0.03}$	< 0.7	5332+172	$-0.42^{+0.38}_{-0.28}$	$0.71^{\tiny +0.16}_{\tiny -0.05}$	$0.77^{\tiny +0.11}_{\tiny -0.07}$			RT14, this work, Hu14
11442793		90h	331.601	180.700 ± 4.70	$0.08660^{+7.0\times10^{-4}}_{-7.0\times10^{-4}}$	1.01 ± 0.09		6080_{-170}^{+260}	-0.12±0.18					Ca14, this work
11442793		90g		127.300 ± 4.10			< 0.8	170	-0.12±0.18					Ca14, this work
6471021		—		111.625 ± 0.02	$0.08200^{+1.8\times10^{-4}}_{-7.1\times10^{-5}}$	$0.71^{\scriptscriptstyle +0.10}_{\scriptscriptstyle -0.03}$	< 4.8		-0.06±0.04					RT15, De+, this work
3323887	377.01	9b	19.271	36.840±4.30	$0.07885^{\scriptscriptstyle +8.1\times10^{-4}}_{\scriptscriptstyle -8.1\times10^{-4}}$	0.84 ± 0.07	0.25 ± 0.01	5777±61	0.12 ± 0.04	1.02 ± 0.05	1.07 ± 0.05	13.8	S	Ho10

Table 7. Continued.

KIC	KOI	Kepler	Period	a/R*	R_p/R_{\star}	R _p	M _p	T _{eff}	[Fe/H]	R _*	M*	K _p	Status	References
3323887	377.02	9c	38.908	54.340 ± 5.60	-8.0×10 ⁻⁴	0.82 ± 0.07	0.17±0.01	5777±61	0.12 ± 0.04	1.02 ± 0.05	1.07 ± 0.05	13.8	S	Ho10
5449777	410.01	-	7.217	13.540 ± 3.30	$0.47300^{\scriptscriptstyle +4.7\times10^{-1}}_{\scriptscriptstyle -1.3\times10^{-1}}$	$4.86^{\scriptscriptstyle +1.88}_{\scriptscriptstyle -0.62}$	< 3.4	6266_{-207}^{+171}	$-0.40^{+0.26}_{-0.30}$	$1.06^{+0.41}_{-0.14}$	$0.97^{\tiny +0.14}_{\tiny -0.11}$	14.5	L	RT15, Bo11, Hu14
8890783	464.01	_	58.362	75.657±0.69	$0.06800^{+4.0\times10^{-4}}_{-1.2\times10^{-4}}$	$0.63^{\scriptscriptstyle +0.24}_{\scriptscriptstyle -0.06}$	< 0.7	5592 ⁺¹⁵⁴ ₋₁₅₃	$0.16^{\tiny +0.20}_{\tiny -0.26}$	$0.95^{\scriptscriptstyle +0.36}_{\scriptscriptstyle -0.09}$	$0.97^{\scriptscriptstyle +0.10}_{\scriptscriptstyle -0.08}$	14.4	L	RT15, this work, Hu14
6309763	611.01	_	3.252	8.950 ± 0.24	$0.08400^{+4.1 \times 10^{-3}}_{-2.9 \times 10^{-3}}$	$0.92^{\scriptscriptstyle +0.44}_{\scriptscriptstyle -0.10}$	< 1.5	6343_{-206}^{+161}	$-0.16^{+0.22}_{-0.30}$	$1.11^{\scriptscriptstyle +0.54}_{\scriptscriptstyle -0.12}$	$1.07^{\tiny +0.24}_{\tiny -0.10}$	14.0	L	RT15, Sa12, Hu14
7368664	614.01	434b	12.875	17.900 ± 1.60	$0.08350^{\scriptscriptstyle +1.4\times10^{-2}}_{\scriptscriptstyle -8.0\times10^{-3}}$	$1.13^{\scriptscriptstyle +0.26}_{\scriptscriptstyle -0.18}$	2.86±0.35	5977±95	0.25 ± 0.14	1.38 ± 0.13	$1.20^{+0.09}_{-0.93}$	14.5	S	A115
11773022	620.01	51b	45.155	$61.500^{+1.50}_{-1.20}$	4	0.63 ± 0.03	$0.01^{+0.01}_{-0.00}$	6046 ⁺¹⁴⁹ ₋₁₉₇	$\textbf{-0.08}^{+0.22}_{-0.30}$	$0.97^{\scriptscriptstyle +0.39}_{\scriptscriptstyle -0.09}$	$1.05^{\scriptscriptstyle +0.17}_{\scriptscriptstyle -0.14}$	14.7	S	Ma14, Hu14
11773022	620.02	51d	130.177	$124.700^{\scriptscriptstyle +3.00}_{\scriptscriptstyle -2.50}$		0.86 ± 0.04	0.02 ± 0.00	6046 ⁺¹⁴⁹ ₋₁₉₇	$\textbf{-0.08}^{+0.22}_{-0.30}$	$0.97^{\scriptscriptstyle +0.39}_{\scriptscriptstyle -0.09}$	$1.05^{\scriptscriptstyle +0.17}_{\scriptscriptstyle -0.14}$	14.7	S	Ma14, Hu14
7529266	680.01	435b	8.600	6.350 ± 0.51	$0.06384^{\scriptscriptstyle +2.0\times10^{-4}}_{\scriptscriptstyle -2.0\times10^{-4}}$	1.99 ± 0.18	8 0.84±0.15	6090±110	-0.17±0.10	3.21 ± 0.30	1.54 ± 0.09	14.6	S	A115
3247268	1089.01	418b	86.679	84.400 ± 9.50	$0.11040^{\scriptscriptstyle +3.5\times10^{-3}}_{\scriptscriptstyle -3.5\times10^{-3}}$	1.20 ± 0.16	< 1.1	6029±169	0.31±0.13	$1.60^{+0.68}_{-0.36}$	$1.29^{\scriptscriptstyle +0.21}_{\scriptscriptstyle -0.10}$	14.7	S	Ti14, this work
8751933	1257.01	420b	86.648	73.000±13.00	$0.08220^{\scriptscriptstyle +1.4\times10^{-3}}_{\scriptscriptstyle -1.4\times10^{-3}}$	0.94 ± 0.12	2 1.45±0.35	5520±80	0.27 ± 0.09	1.13 ± 0.14	0.99 ± 0.05	14.7	S	Sa14
8631160	1271.01	_	162.054	105.720 ± 7.40	$0.06900^{\scriptscriptstyle +4.5\times10^{-4}}_{\scriptscriptstyle -3.6\times10^{-4}}$	$0.94^{\scriptscriptstyle +0.51}_{\scriptscriptstyle -0.18}$	< 2.4	6600±122	-0.06±0.09	$1.57^{\tiny +0.41}_{\tiny -0.26}$	$1.33^{\scriptscriptstyle +0.13}_{\scriptscriptstyle -0.08}$	13.6	L	RT15, this work
7303287	1353.01	289b	125.865	108.600 ± 1.10	$0.10620^{+4.9 \times 10^{-4}}_{-5.0 \times 10^{-4}}$	1.03 ± 0.02	$2.0.42 \pm 0.05$	6326±126	0.33 ± 0.09	$1.46^{+0.27}_{-0.15}$	$1.35^{\scriptscriptstyle +0.11}_{\scriptscriptstyle -0.07}$	14.0	S	Sc14, this work
9425139	1411.01	_	305.076	295.600±97.10	$0.06200^{+4.7\times10^{-4}}_{-3.4\times10^{-3}}$	$0.68^{\scriptscriptstyle +0.17}_{\scriptscriptstyle -0.06}$	< 2.1	5687±146	0.47 ± 0.12	$1.35_{-0.27}^{+0.58}$	$1.14_{\scriptscriptstyle -0.10}^{\scriptscriptstyle +0.15}$	13.4	L	RT15, this work
11122894	1426.02	297c	74.928	82.400 ± 14.90	$0.06600^{\scriptscriptstyle +3.8\times10^{-4}}_{\scriptscriptstyle -1.3\times10^{-3}}$	$0.66^{\tiny +0.30}_{\tiny -0.07}$	$0.13^{\scriptscriptstyle +0.04}_{\scriptscriptstyle -0.03}$	6150_{-193}^{+151}	$-0.12^{+0.22}_{-0.30}$	$1.04_{\scriptscriptstyle -0.10}^{\scriptscriptstyle +0.48}$	$1.04^{+0.20}_{-0.12}$	14.2	S	RT15, HL14, Hu14
11122894	1426.03	_	150.019	127.200 ± 29.50	$0.11900^{+4.8\times10^{-1}}_{-2.6\times10^{-2}}$	$1.21^{\tiny +0.56}_{\tiny -0.12}$	< 1.0	6150_{-193}^{+151}	$-0.12^{+0.22}_{-0.30}$	$1.04_{\scriptscriptstyle -0.10}^{\scriptscriptstyle +0.48}$	$1.04^{+0.20}_{-0.12}$	14.2	L	RT15, Hu14
11075279	1431.01	_	345.160	222.400±14.30	$0.07600^{+5.7\times10^{-4}}_{-6.1\times10^{-4}}$	$0.71^{\tiny +0.11}_{\tiny -0.03}$	< 0.7	5507±74	0.27 ± 0.05	$1.16^{+0.38}_{-0.18}$	$1.00^{\scriptscriptstyle +0.07}_{\scriptscriptstyle -0.04}$	13.5	L	RT15, this work
12365184	1474.01	419b	69.727	45.170 ± 7.80	$0.06260^{\scriptscriptstyle +2.0\times10^{-4}}_{\scriptscriptstyle -2.0\times10^{-4}}$	0.96 ± 0.12	2.50±0.30	6430±79	0.18 ± 0.07	1.74 ± 0.07	$1.39^{\scriptscriptstyle +0.08}_{\scriptscriptstyle -0.07}$	13.0	S	Da14
10028792	1574.01	87b	114.736	$57.400^{\scriptscriptstyle +1.40}_{\scriptscriptstyle -1.20}$	$0.06855^{\scriptscriptstyle +2.6\times10^{-4}}_{\scriptscriptstyle -2.8\times10^{-4}}$	1.20 ± 0.05	51.02±0.03	5600±50	-0.17±0.03	1.82 ± 0.04	1.10 ± 0.05	14.6	S	Of14
4570949	1658.01	76b	1.545	$4.464_{-0.04}^{+0.05}$	$0.10330^{+2.4\times10^{-3}}_{-3.0\times10^{-3}}$	1.36 ± 0.12	$2.01^{+0.37}_{-0.35}$	6409±95	-0.10±0.20	$1.32{\pm}0.08$	1.20 ± 0.20	13.3	S	Es15, Fa13
10005758	1783.01	_	134.479	94.470 ± 4.40	$0.07200^{\scriptscriptstyle +1.2\times10^{-3}}_{\scriptscriptstyle -9.4\times10^{-4}}$	$0.67^{\scriptscriptstyle +0.24}_{\scriptscriptstyle -0.06}$	< 2.8	6300±150	0.49 ± 0.12	$1.84_{-0.29}^{+0.77}$	$1.57^{+0.23}_{-0.11}$	13.9	L	RT15, this work
2975770	1788.01	_	71.525	98.609 ± 0.36	$0.07000^{\scriptscriptstyle +9.7\times10^{-4}}_{\scriptscriptstyle -4.4\times10^{-4}}$	$0.55^{\scriptscriptstyle +1.06}_{\scriptscriptstyle -0.05}$	< 0.5	4890±233	0.05 ± 0.39	$1.10^{\scriptscriptstyle +1.60}_{\scriptscriptstyle -0.30}$	$0.84^{\scriptscriptstyle +0.32}_{\scriptscriptstyle -0.09}$	14.5	L	RT15, this work
6716021	2679.01	_	110.756	78.250 ± 1.30	$0.10000^{\scriptscriptstyle +4.9\times10^{-1}}_{\scriptscriptstyle -4.8\times10^{-3}}$	$1.12^{+0.66}_{-0.13}$	< 40.3	6528_{-246}^{+159}	$-0.16^{+0.22}_{-0.32}$	$1.16^{+0.68}_{-0.13}$	$1.18^{+0.27}_{-0.17}$	13.5	L	RT15, Hu14
12735740	3663.01	86b	282.525	$176.700^{\scriptscriptstyle +9.50}_{\scriptscriptstyle -9.00}$	$0.09200^{\scriptscriptstyle +2.0\times10^{-4}}_{\scriptscriptstyle -4.0\times10^{-4}}$	0.90 ± 0.05	< 80.0	5629+42	$-0.08^{+0.03}_{-0.03}$	1.00 ± 0.05	0.94 ± 0.02	12.6	S	Wa13, this work
4150804	3678.01	_	160.885	120.000 ± 12.30	$0.08000^{+1.4 \times 10^{-4}}_{-5.1 \times 10^{-4}}$	$0.82^{\scriptscriptstyle +0.35}_{\scriptscriptstyle -0.16}$	< 1.4	5650_{-162}^{+194}	$-0.28^{+0.34}_{-0.24}$	$1.04_{-0.21}^{+0.45}$	$0.82^{\scriptscriptstyle +0.15}_{\scriptscriptstyle -0.06}$	12.9	L	RT15, Hu14
9025971	3680.01	_	141.242	175.500 ± 6.10	$0.10700^{\scriptscriptstyle +3.0\times10^{-4}}_{\scriptscriptstyle -3.1\times10^{-4}}$	$0.95^{\scriptscriptstyle +0.36}_{\scriptscriptstyle -0.08}$	2.20	5926+161	$-0.12^{+0.24}_{-0.28}$	$0.91^{\scriptscriptstyle +0.34}_{\scriptscriptstyle -0.07}$	$1.00^{\scriptscriptstyle +0.11}_{\scriptscriptstyle -0.12}$	14.5	S	RT15, this work, Hu14
2581316	3681.01	_	217.832	83.760 ± 1.80	$0.08900^{+9.6 \times 10^{-5}}_{-1.3 \times 10^{-4}}$	$1.97^{\scriptscriptstyle +0.65}_{\scriptscriptstyle -0.96}$	4.20	6382_{-215}^{+204}	-0.84±0.30	$2.27^{\tiny{+0.75}}_{\tiny{-1.11}}$	$1.09^{\scriptscriptstyle +0.20}_{\scriptscriptstyle -0.25}$	11.7	S	RT15, this work, Hu14
10795103	3683.01	_	214.311	107.360 ± 1.00		$0.83^{\tiny +0.47}_{\tiny -0.17}$	< 2.1	6666±203	0.24 ± 0.16	$1.70^{\scriptscriptstyle +0.57}_{\scriptscriptstyle -0.26}$	$1.49^{\scriptscriptstyle +0.19}_{\scriptscriptstyle -0.13}$	12.0	L	RT15, this work
7017372	3689.01	_	5.241	10.056 ± 0.72	$0.09100^{+5.4\times10^{-4}}_{-5.8\times10^{-4}}$	$1.17^{\tiny +0.61}_{\tiny -0.23}$	< 0.6	6154±253	0.31 ± 0.21	$1.41^{\scriptscriptstyle +0.59}_{\scriptscriptstyle -0.24}$	1.27 ± 0.20	14.0	L	RT15, this work
5629353	6132.01	_	33.320	41.630 ± 1.60	$0.07362^{\scriptscriptstyle +1.2\times 10^{-3}}_{\scriptscriptstyle -5.8\times 10^{-4}}$	$1.17^{\scriptscriptstyle +0.64}_{\scriptscriptstyle -0.33}$	< 2.2	6266_{-247}^{+168}	$0.26^{\scriptscriptstyle +0.14}_{\scriptscriptstyle -0.32}$	$1.63^{\scriptscriptstyle +0.90}_{\scriptscriptstyle -0.46}$	$1.34^{\tiny +0.25}_{\tiny -0.27}$	14.6	L	RT15, this work, Hu14

References. Al15: Almenara et al. (2015); Bo11: Bouchy et al. (2011); Bo12: Bonomo et al. (2012); Bon15: Bonomo et al. (2015); Bou15: Bourrier et al. (2015); Br15: Bruno et al. (2015); Da14: Dawson et al. (2014); Dé11: Désert et al. (2011); De14: Deleuil et al. (2014); De+: Demangeon et al. (in prep.); En11: Endl et al. (2011); En14: Endl et al. (2014); Es15: Esteves et al. (2015); Fa13: Faigler et al. (2013); Ga13: Gandolfi et al. (2013); HL14: Hadden & Lithwick (2014); Ho10: Holman et al. (2010); Hu14: Huber et al. (2014); Lu14: Lund et al. (2014); Ma14: Masuda (2014); Mü13: Müller et al. (2013); Of14: Ofir et al. (2014); RT15: Rowe & Thompson (2015); Sa11: Santerne et al. (2011b); Sa12: Santerne et al. (2012b); Sa13: Santos et al. (2013); Sh14: Shporer et al. (2014); So11: Southworth (2011); SO13: Sanchis-Ojeda et al. (2013); To12: Torres et al. (2012); We13: Weiss et al. (2013).

Notes. Status of the giant planets: S for secured, L for likely.

Table 8. Values of the correction factors used to derive the occurrence rates of giant planets in the *Kepler* FOV.

	-7	- D	-1	- 6	- D
KOI	C^{T}	C^R	C^L	C^{S}	\mathcal{C}^{D}
ID	7.00	[%]	[%]	[%]	1.4.4
1.01	7.90	100.0	100	79.4	1.44
2.01	4.15	1.9	100	76.6	0.28
3.01	16.51	99.1	100	61.1	0.94
10.01	6.85	84.5	100	87.1	0.62
12.01	20.00	30.0	100	76.6	0.28
13.01	4.50	0.1	100	76.6	0.28
17.01	7.50	96.7	100	89.6	1.87
18.01	6.45	58.3	100	80.6	0.43
20.01	8.02	69.2	100	87.5	2.10
22.01	15.08	100.0	100	87.0	0.83
63.01	19.12	100.0	100	87.2	1.97
94.01	23.80	98.0	100	84.4	0.49
97.01	6.64	31.7	100	80.6	0.43
127.01	9.76	100.0	100	80.1	1.66
128.01	12.80	99.2	100	87.2	1.97
131.01	8.96	29.2	75	80.4	0.43
135.01	6.97	100.0	100	84.4	0.49
183.01	8.60	100.0	100	87.3	2.06
192.01	14.20	58.0	100	80.1	1.66
196.01	5.05	100.0	100	87.1	0.62
197.01	36.58	38.0	75	56.7	0.84
200.01	15.47	100.0	100	82.9	0.83
201.01	12.38	97.2	100	87.3	2.06
202.01	4.84	99.3	100	82.9	0.83
203.01	5.48	100.0	100	87.0	0.83
204.01	7.07	96.9	100	87.1	0.62
206.01	6.44	3.0	100	76.6	0.28
209.01	38.18	85.2	100	87.1	0.62
214.01	11.21	100.0	100	91.5	2.08
221.01	10.60	86.4	75	41.3	0.73
351.01	180.70	97.8	100	87.5	0.82
351.02	127.30	97.6	100	87.5	0.82
372.01	111.62	85.0	75	91.5	2.08
377.01	36.84	100.0	100	87.3	2.06
377.02	54.34	100.0	100	87.3	2.06
410.01	13.54	69.5	75	87.5	1.83
464.01	75.66	84.1	75	87.5	1.83
611.01	8.95	63.6	75	87.3	2.06
614.01	17.90	30.1	100	87.5	0.82
620.01	61.50	84.4	100	89.6	1.87
620.01	124.70	85.0	100	89.6	1.87
680.01	6.35	0.0	100	76.6	0.28
1089.01	84.40	31.6	100	79.0	0.41
1257.01	73.00	96.8	100	87.2	1.97
1271.01	105.72	48.9	75	80.6	0.43
1353.01	108.60	57.6	100	80.5	0.33
1333.01	295.60	57.9	75	87.1	0.62
1426.02	82.40	71.3	100	87.8	2.07
1426.02	127.20	71.5	75	87.8	2.07
1420.03	222.40	71.0	75	87.8	2.07
		52.3			
1474.01	45.17		100	76.6 87.5	0.28
1574.01	57.40	0.6 76.2	100		2.10
1658.01	4.46	76.2	100	87.5	0.82
1783.01	94.47	1.4	75 75	76.6	0.28
1788.01	98.61 78.25	30.0	75	61.1	0.94
2679.01	78.25	43.8	75	82.9	0.83
3663.01	176.70	100.0	100	79.4	1.44
3678.01	120.00	60.2	75	54.7	0.89
3680.01	175.50	85.7	100	87.2	1.97

Table 8. Continued.

KOI	C^T	C^{R}	C^L	C^{S}	C^D
3681.01	83.76	28.7	100	87.5	2.10
3683.01	107.36	11.3	75	76.6	0.28
3689.01	10.06	45.5	75	84.4	0.49
6132.01	41.63	23.6	75	80.5	0.33

Table 9. Occurrence rates of giant planets for different ranges of orbital periods from different studies. All values are in percent.

	0.8 d	2.0 d	3.4 d	5.9 d	10 d	17 d	29 d	50 d	85 d	145 d	245 d
Orbital periods	-	-	_	-	-	-	-	-	-	-	-
-	2.0 d	3.4 d	5.9 d	10 d	17 d	29 d	50 d	85 d	145 d	245 d	400 d
This work	0.051	0.10	0.21	0.11	0.025	0.23	0.16	0.49	1.05	0.88	1.27
THIS WOLK	± 0.023	±0.03	±0.06	± 0.05	±0.017	±0.11	±0.09	±0.22	±0.35	±0.36	±0.63
Fressin et al. (2013)	0.015	0.067	0.17	0.18	0.27	0.23	0.35	0.71	1.25	0.94	1.05
rressin et al. (2015)	± 0.007	± 0.018	± 0.03	± 0.04	± 0.06	± 0.06	± 0.10	± 0.17	± 0.29	± 0.28	± 0.30
Mayor et al. (subm.)	-	0.26	0.28	0.29	0.17	0.39	0.12	0.96	0.70	0.83	1.36
Wayor et al. (Subili.)	-	±0.19	± 0.20	± 0.20	±0.17	± 0.28	± 0.12	± 0.43	± 0.35	± 0.42	± 0.48
	0.8 d	0.8 d	0.8 d	0.8 d	0.8 d	0.8 d	0.8 d	0.8 d	0.8 d	0.8 d	0.8 d
Orbital periods	-	_	_	_	_	_	-	-	_	-	-
•	2.0 d	3.4 d	5.9 d	10 d	17 d	29 d	50 d	85 d	145 d	245 d	400 d
This work	0.051	0.15	0.36	0.47	0.49	0.72	0.88	1.36	2.41	3.29	4.55
THIS WOLK	± 0.023	±0.04	± 0.07	± 0.08	±0.09	±0.12	±0.14	±0.21	±0.33	±0.43	± 0.57
Errossin at al. (2012)	0.015	0.08	0.25	0.43	0.70	0.93	1.29	2.00	3.24	4.19	5.24
Fressin et al. (2013)	± 0.007	±0.02	± 0.04	±0.05	± 0.08	±0.10	±0.14	±0.22	±0.37	±0.46	±0.55
Mayor at al. (subm.)	-	0.26	0.54	0.83	1.00	1.39	1.51	2.47	3.18	4.01	5.37
Mayor et al. (subm.)	-	±0.19	±0.27	±0.34	±0.38	±0.46	± 0.48	±0.64	±0.73	± 0.84	±0.96

Reference	Hot jupiters $P < 10 \text{ d}$	Period-valley giants 10 < P < 85 d	Temperate giants $85 < P < 400 \text{ d}$	Instrument	Stellar population*
Wright et al. (2012)	1.20±0.38	_	_	Keck+Lick	FGK V / SNH
Mayor et al. (subm.)	$0.83 \pm 0.34^{\dagger}$	1.64 ± 0.55	2.90 ± 0.72	HARPS+CORALIE	F5 – K5 V / SNH
Bayliss & Sackett (2011)	$0.10^{+0.27}_{-0.08}$	-	_	SuperLupus	dwarfs / Lupus-FOV
Santerne (2012)	$0.95 \pm 0.26^{\ddagger}$	-	-	CoRoT	FGK V / center
Santerne (2012)	$1.12 \pm 0.31^{\ddagger}$	-	_	CoRoT	FGK V / anti-center
Howard et al. (2012)	0.4 ± 0.1	-	_	Kepler	GK V / K-FOV
Santerne et al. (2012b)	0.57 ± 0.07	-	-	Kepler	FGK V / K-FOV
Fressin et al. (2013)	0.43 ± 0.05	1.56 ± 0.11	3.24 ± 0.25	Kepler	FGK V / K-FOV
This work	0.47 ± 0.08	0.90 ± 0.24	3.19±0.73	Kepler	F5 – K5 V / K-FOV

Notes. The horizontal line separates the values determined by RV surveys (above the line) from the ones determined by photometric transit surveys (below the line).

* SNH refers to solar neighborhood; center refers to the FOVs observed by *CoRoT* toward the galactic center during the prime mission; anti-center refers to the FOVs observed by *CoRoT* toward the galactic anti-center during the prime mission; IRa01 and LRa01 are two FOVs toward the galactic anti-center observed by *CoRoT* K-FOV refers to the *Kepler* prime mission FOV.

^{\dagger} This value slightly differs from the one provided in Mayor et al. (subm.) for planets up to 11 days of period. The difference is the planet HD108147b (P=10.89 d) that we included in the population of the period-valley giants and not in the hot jupiters.

[‡] Preliminary results. For more robust values, see Deleuil et al. (in prep.).

 Table 10. Adopted parameters for the brown dwarfs and their host.

KIC	KOI	Kepler	Period	a/R*	R_c/R_{\star}	R _c	M _c	T _{eff}	[Fe/H]	R*	M*	\mathbf{K}_p	References
ID	ID	ID	[d]			[R ₂]	[M ₂₊]	[K]	[dex]	[R _☉]	[M _☉]		
7046804	205.01	_	11.720	25.070±0.43	$0.09906^{+9.4\times10^{-4}}_{-9.4\times10^{-4}}$	0.82 ± 0.02	$40.80^{+1.10}_{-1.50}$	5400±75	0.18 ± 0.12	0.87 ± 0.02	$0.96^{+0.03}_{-0.04}$	14.5	Dí13, Bon15
6289650	415.01	-	166.788	$100.000^{\scriptscriptstyle +7.50}_{\scriptscriptstyle -10.10}$	$0.06490^{\scriptscriptstyle +1.7\times10^{-3}}_{\scriptscriptstyle -1.3\times10^{-4}}$	$0.79^{\scriptscriptstyle +0.12}_{\scriptscriptstyle -0.07}$	62.14 ± 2.69	5810±80	-0.24±0.11	$1.25^{\scriptscriptstyle +0.15}_{\scriptscriptstyle -0.10}$	$0.94 {\pm} 0.06$	14.1	Mo13
9478990	423.01	39b	21.087	$24.920^{\scriptscriptstyle +1.90}_{\scriptscriptstyle -1.50}$	$0.09100^{\scriptscriptstyle +6.0\times10^{-4}}_{\scriptscriptstyle -8.0\times10^{-4}}$	$1.24^{\scriptscriptstyle +0.09}_{\scriptscriptstyle -0.10}$	$20.10^{\scriptscriptstyle +1.30}_{\scriptscriptstyle -1.20}$	6350±100	$0.10{\pm}0.14$	1.40 ± 0.10	$1.29^{\scriptscriptstyle +0.06}_{\scriptscriptstyle -0.07}$	14.3	Bou11, Bon15

References. Bou11: Bouchy et al. (2011); Bon15: Bonomo et al. (2015); Dí13: Díaz et al. (2013); Mo13: Moutou et al. (2013).

Table 11. Values of the correction factors used to derive the occurrencerates of brown dwarfs in the *Kepler* FOV.

KOI	C^T	C^R	C^{S}	\mathcal{C}^{D}
ID		[%]	[%]	
205.01	25.07	100.0	80.1	1.57
415.01	100.00	72.5	79.4	1.39
423.01	24.92	96.0	79.0	0.40

Table 12. Assumed lower limit in mass and RV amplitude (assuming a circular orbit) for the objects for which only an upper-limit in mass was determined.

KOI	$\min(\mathbf{M}_p)$	$\min(\mathbf{M}_p)$	$\min(K)$
ID	[M ₂₊]	[M _⊕]	$[m.s^{-1}]$
12.01	0.241	76.7	14.6
63.01	0.035	11.1	3.4
131.01	0.104	33.1	10.3
197.01	0.065	20.7	6.0
201.01	0.078	24.9	9.4
221.01	0.019	6.2	3.1
351.01	0.119	37.9	3.1
351.02	0.061	19.5	1.9
372.01	0.060	19.0	2.4
464.01	0.046	14.7	2.5
611.01	0.098	31.3	12.9
1089.01	0.169	53.7	6.5
1271.01	0.103	32.9	3.2
1411.01	0.054	17.2	1.5
1426.03	0.172	54.6	6.4
1431.01	0.059	18.8	1.7
1783.01	0.053	16.7	1.5
1788.01	0.036	11.5	2.0
2679.01	0.148	47.1	5.6
3663.01	0.096	30.5	3.1
3678.01	0.079	25.0	3.3
3683.01	0.081	25.8	2.1
3689.01	0.162	51.3	16.1
6132.01	0.160	50.9	8.3

Appendix A: Results from the spectroscopic observations

Appendix A.1: General informations

We present in this appendix the observation and their analysis we performed on each candidate. The radial velocities and their diagnoses are listed in Tables B.1, B.2, and B.3. For some candidates, we refer to the data validation (DV) summary produced by the *Kepler* team. They are available at the NASA exoplanet archive²⁵.

Some candidates turn out to be false positives and are actually member of the *Kepler* EB catalog (Kirk et al, in prep.). This is the case for the following candidates: KOI-129.01, KOI-138.01, KOI-198.01, KOI-368.01, KOI-449.01, KOI-969.01, KOI-976.01, KOI-1020.01, KOI-1227.01, KOI-1232.01, KOI-1326.01, KOI-1452.01, KOI-1483.01, KOI-1645.01, KOI-1784.01, KOI-3411.01, KOI-3720.01, KOI-3721.01, KOI-

²⁵ http://exoplanetarchive.ipac.caltech.edu

3782.01	KOI 3783 01	KOI-3787.01.	KOI 3811.01	KOI
)	,	,)	-
5034.01,	KOI-5086.01,	KOI-5132.01,	KOI-5436.01,	KOI-
5529.01,	KOI-5708.01,	KOI-5745.01,	KOI-5976.01,	KOI-
6066.01,	KOI-6175.01,	KOI-6235.01,	KOI-6460.01,	KOI-
6602.01,	KOI-6800.01,	KOI-6877.01,	KOI-6933.01,	KOI-
7044.01, 1	KOI-7054.01, K	OI-7065.01, and	KOI-7527.01.	
~				

Our observations also confirm the results of Kolbl et al. (2015) for the candidates: KOI-969.01, KOI-1020.01, KOI-1137.01, KOI-1227.01, KOI-1326.01, KOI-1452.01, KOI-1645.01, KOI-1784.01, KOI-3721.01, and KOI-3782.01.

Appendix A.2: KOI-129.01

KOI-129.01 is a 24-day planet candidate reported for the first time in Burke et al. (2014) and flagged as a false positive. However, in the later candidate releases, this object was no longer flagged as a false positive. We obtained two SOPHIE HE RV which exhibit a variation at the level of about 10 km.s⁻¹ in phase with the *Kepler* ephemeris. Assuming there is no significant drift in the data and a circular orbit at the transit ephemeris, we find that the RV semi-amplitude is $K = 6.16 \pm 0.04 \text{ km.s}^{-1}$. Assuming a host mass of $M_1 = 1.29^{+0.28}_{-0.23} \text{ M}_{\odot}$ from Huber et al. (2014), it gives a companion mass of $M_2 = 0.11 \pm 0.01 \text{ M}_{\odot}$. The planet candidate KOI-129.01 is therefore a false positive and likely a very low mass star.

Appendix A.3: KOI-138.01

KOI-138.01 is a 49-day planet candidate reported for the first time in Borucki et al. (2011b). We obtained five different epochs with SOPHIE HE. They present a large RV variation in *antiphase* with the *Kepler* ephemeris. Assuming no significant drift in the data and fixing the orbital period to the one observed by *Kepler*, we find that the orbit has a RV amplitude of K = 22.31 \pm 0.08 km.s⁻¹, an eccentricity of e = 0.33 \pm 0.01, an argument of periastron of ω = 240.0 \pm 0.4 °, and an epoch of periastron of T_p = 2454922.61 \pm 0.04. Assuming a host mass of M₁ = $1.42^{+0.31}_{-0.31}$ M_{\odot} from Huber et al. (2014), the companion has a mass of M₂ = 0.63 \pm 0.07 M_{\odot}. The RV orbit also gives an epoch of secondary eclipse to be T_{occ} = 2454973.542 \pm 0.046, which coincides with the epoch of transit that *Kepler* detected of T₀ = 2454973.766221 \pm 3.24 10⁻⁴. Therefore, the candidate KOI-138.01 is not a transiting planet but a secondary-only EB.

Appendix A.4: KOI-198.01

KOI-198.01 is a 87-day planet candidate reported for the first time in Burke et al. (2014), and flagged as a false positive. It is no longer flagged as a false positive in the latter candidates releases. We obtained only two different epochs with SOPHIE HE. They show a RV span of about 10 km.s⁻¹ in *anti-phase* with the *Kepler* ephemeris. The large RV variation observed by SOPHIE is not compatible with a planet. We therefore conclude this candidate is a false positive. Given that the RV are in *anti-phase* with the *Kepler* ephemeris, we expected this candidate to be a secondary-only EB.

Appendix A.5: KOI-201.01

The giant-planet candidate KOI-201.01 was announced in Borucki et al. (2011b) with an orbital period of 4.2 days. The SOPHIE spectroscopic observations reported by Santerne et al. (2012b) did not allow them to detected the Doppler signature of the planet. Recent observations with the HARPS-N spectrograph²⁶ allowed us to detect this signature and characterise the mass of the candidate, confirming also its planetary nature. The analysis of this system will be presented in a forthcoming paper (Hébrard et al., in prep.).

Appendix A.6: KOI-221.01

A giant-planet candidate was reported in Borucki et al. (2011a) with an orbital period of about 3 days. It was however found with a transit depth of about 0.37%, which was below the minimum depth selected by Santerne et al. (2012b). With more Ke*pler* data, the transit depth was revised to be slightly above 0.4% (Mullally et al. 2015) and this candidate is thus within our selection criteria. With more data, it was also possible to find a Earth-size candidate at 6 days (Burke et al. 2014). We observed it twice with SOPHIE HE and find no significant RV, bisector nor FWHM variation. We fitted the RV with two circular orbits at the Kepler ephemeris and find that $K_{221.01} < 99 \text{ m.s}^{-1}$ and $K_{221.02}$ < 156 m.s⁻¹, at the 99% level. Assuming a host mass of $M_1 = 0.77^{+0.11}_{-0.07} M_{\odot}$ Huber et al. (2014), we find that the candidates have masses of $M_{221.01}$ $< 0.65~M_{2\!\!+}$ and $M_{221.02}$ < 1.16 M_{2} , within a probability of 99%. We can therefore exclude that these candidates are stars or brown dwarfs eclipsing the target star, but we can not rule out other false-positive scenarios.

Appendix A.7: KOI-351.01 & KOI-351.02

The target star KOI-351 was found to host seven transiting planet candidates (Cabrera et al. 2014) with orbital periods of 332d (KOI-351.01), 211d (KOI-351.02), 60d (KOI-351.03), 92d (KOI-351.04), 9d (KOI-351.05), 6d (KOI-351.06), and 125d (KOI-351.07). Only the two outermost planets are giant-planet candidates within our selection criteria. We obtained five RV with SOPHIE HE. They have a *rms* of 16 m.s⁻¹ which is compatible with the uncertainties. The bisector and FWHM do not show significant variation with *rms* of 27 m.s⁻¹ and 80 m.s⁻¹ (respectively). We modelled the RV with a 7-orbit model with fixed eccentricities to zero and ephemeris fixed at the *Kepler* ones. We find upper-limits at the 99% level for the amplitude of the planets of K_{351.01} < 35.5 m.s⁻¹, K_{351.02} < 29.0 m.s⁻¹, K_{351.03} < 63.6 m.s⁻¹, K_{351.04} < 81.0 m.s⁻¹, K_{351.05} < 29.4 m.s⁻¹, K_{351.06} < 102.6 m.s⁻¹, and K_{351.07} < 29.1 m.s⁻¹.

Assuming a stellar host mass of $M_1 = 0.99 \pm 0.10 M_{\odot}$ (Schmitt et al. 2014a), we derived upper-limits on the mass of these exoplanets, at the 99% confidence interval, of $M_{351.01} < 1.16 M_{2+}, M_{351.02} < 0.82 M_{2+}, M_{351.03} < 1.17 M_{2+}, M_{351.04} < 1.76 M_{2+}, M_{351.05} < 0.29 M_{2+}, M_{351.06} < 1.04 M_{2+}, and M_{351.07} < 0.78 M_{2+}$. All these planets but the last one (KOI-351.07) were validated by the planet-likelihood multiplicity-boost (Lissauer et al. 2014; Rowe et al. 2014). Within the assumptions aforementioned, we can confirm that, if the objects are transiting the target star, they have a mass within the planetary range.

Appendix A.8: KOI-368.01

The target star KOI-368 was found to host a giant-planet candidate with a period of 110d (Borucki et al. 2011b). However, Zhou & Huang (2013) detected a clear secondary eclipse and conclude that the companion is a M dwarf. We observed this candidate host twice with SOPHIE HE and find a wide line profile ($v \sin i_{\star} = 86.5 \pm 0.6 \text{ km.s}^{-1}$) which does not show significant RV variation. Because of its large rotation profile, we were not able to measure the bisector. We fitted these two measurements assuming a circular orbit and find that K < 5.06 km.s⁻¹, at the 99% level. Assuming a host mass of $M_1 = 2.3 \pm 0.1 M_{\odot}$ (Zhou & Huang 2013), we derived an upper-limit on the mass of the companion of $M_2 < 0.21 M_{\odot}$, at the 99% level and assuming a circular orbit. Our mass constraint is compatible with the late M-dwarf type claimed by Zhou & Huang (2013).

Appendix A.9: KOI-372.01

KOI-372.01 is a 125-day planet candidate reported for the first time in Borucki et al. (2011b). The *Kepler* light curve of this candidate reveals large photometric variability at the level of ~ 1.5% due to stellar activity. We observed it with SOPHIE HR and HE. We find a RV *rms* of 24 m.s⁻¹ which is not compatible with the recent solution published by Mancini et al. (2015) of K = 132 \pm 6 m.s⁻¹. The RV and their in-depth analysis will be presented in Demangeon et al. (in prep.). We consider that the nature of this candidate is still unknown for the statistical analysis of this papier.

We derived the stellar atmospheric parameters that are reported in Table 2. They correspond to a mass of $M = 1.02 \pm 0.04$ M_{\odot} , a radius of $R = 1.13^{+0.28}_{-0.14}$ R_{\odot} , and an age of $6.7^{+1.8}_{-3.2}$ Gyr.

Appendix A.10: KOI-449.01

The planet candidate KOI-449.01 has an orbital period of ~252 days and was announced in Burke et al. (2014) as a false positive. In later candidates lists, it was no longer flagged as a false positive. We observed this candidate three times with SOPHIE HE but detected no significant RV (*rms* of 23 m.s⁻¹), nor bisector or FWHM variation (*rms* of 119 m.s⁻¹ and 52 m.s⁻¹, respectively). By fitting a circular orbit at the *Kepler* ephemeris, we find that K < 1.1 km.s⁻¹ within a probability of 99%. Assuming a host mass of $M_1 = 1.02^{+0.16}_{-0.12} M_{\odot}$ (Huber et al. 2014), this corresponds to an upper-limit on the mass of this candidate of $M_{449.01} < 37.0 M_{\gamma}$. Therefore, within the circular approximation, we can exclude an EB as the source of the transit event. However, we can not exclude a transiting brown dwarf, nor a background source of false positive.

This candidate is listed as an EB in *Kepler* EB catalog (Kirk et al, in prep.) with a double period, showing some odd–even transits depth difference which suggest that this candidate is an EB in a circular orbit at twice the reported period. Since we detected no variation in the target star, we conclude this candidate is a CEB and not a transiting planet.

Appendix A.11: KOI-464.01

The candidate KOI-464.01 has an orbital period of ~58 days, reported for the first time by Borucki et al. (2011b). Another candidate transiting the same star at ~5 days was also found with a transit depth of 800ppm. We observed it five times with SOPHIE HE and detected any clear variation neither in the RV (*rms* of 27 m.s⁻¹), nor in the bisector (*rms* of 18 m.s⁻¹), and FWHM (*rms* of 47 m.s⁻¹). We fitted these RV assuming two circular orbits at the *Kepler* ephemeris. We find upper-limits on the amplitude of both candidates, at the 99% confidence level of K_{464.01} < 21.1 m.s⁻¹ and K_{464.02} < 21.9 m.s⁻¹. Assuming a host mass of M₁ = $0.97^{+0.08}_{-0.08}$ M_{\odot} (Huber et al. 2014), we find upper-limits on the mass of these candidate of M_{464.01} < 0.68 M₂₊ and M_{464.02} < 0.29 M₂₊, at the 99% level.

²⁶ OPTICON programme ID: OPT15A_13 - PI: Hébrard

Appendix A.12: KOI-531.01

The transit candidate KOI-531.01 has an orbital period of ~3.7 days. It was reported for the first time by Borucki et al. (2011b) with a wrong transit depth of 0.25% due to a bad transit fit. Therefore, it was not included in the sample of Santerne et al. (2012b). The corrected transit depth being of 0.53% (Dressing & Charbonneau 2013), the candidate is now included in this sample. We secured five different epochs on this candidate with SOPHIE HE. The RV, bisector and FWHM present a large dispersion with a rms of 280 m.s⁻¹, 306 m.s⁻¹, and 351 m.s⁻¹ for median uncertainties of 64 m.s⁻¹, 115 m.s⁻¹, and 160 m.s⁻¹, respectively. The bisector is clearly correlated with the RV (see Fig. A.1), with a Spearman correlation coefficient of $\rho = 0.70$ \pm 0.25. This candidate is clearly not a transiting planet, which would not have produced such large variation of the line-profile shape. Only a blended system, like a triple system, might explain the observed correlation between the RV and bisector (Santerne et al. 2015). This actually confirms the recent multi-color observations with the GTC obtained by Colón et al. (2015).

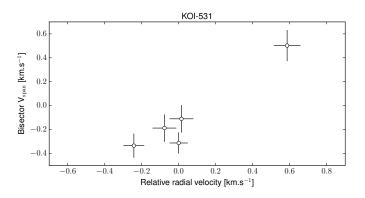


Fig. A.1. Bisector V_{span} as a function of the RV for the target star KOI-531.

Appendix A.13: KOI-617.01

The giant candidate KOI-617.01 was revealed by Borucki et al. (2011a). It has an orbital period of \sim 38 days. We secured four observations of this star with SOPHIE HE that revealed a clear SB2. By fitting the cross-correlation function with two Gaussians, we derived the RV of both components. We call the star A the component with the deepest line profile and star B the one with the faintest line profile in the CCF. We then fitted those RV with a combined Keplerian orbit, fixing only the orbital period to the transit one. We find an epoch of periastron of $T_p \approx$ 2456130.23, an eccentricity of $e \approx 0.23$, an argument of peri-astron of $\omega \approx 277^{\circ}$, and RV amplitudes of $K_A \approx 39.56 \text{ km.s}^{-1}$ and $K_B \approx -42.71 \text{ km.s}^{-1}$ for stars A and B (respectively). This gives a mass ratio between the two stars of $q \approx 0.93$. Assuming a primary mass of $M_1 \approx 1.056 \text{ M}_{\odot}$, (Huber et al. 2014), the secondary mass is of about $M_2 \approx 0.98 \text{ M}_{\odot}$. Note that the orbital ephemeris determined with the RV gives an epoch of primary and secondary eclipse of about 24550012.02 and 2455031.67, respectively. The transit epoch detected by Kepler (2455031.60) is compatible with the secondary eclipse of this binary system. KOI-617 is thus a case of secondary-only EB, and not a transiting planet.

Appendix A.14: KOI-620.01 & KOI-620.02

Two EGP candidates (KOI-620.01 and KOI-620.02) were detected on the target star KOI-620 by Borucki et al. (2011a) and Batalha et al. (2013) with orbital periods of ~45 and ~130 days (respectively). Note that another set of transit was detected with a period of ~85 days and a depth of 0.2% (Batalha et al. 2013), which is outside our selection criteria. Their transits exhibit transit timing variation which allowed Steffen et al. (2013) to confirm their planetary nature. The same authors constrained the mass of the inner planet to be less than 3.23M₂. More recently, Masuda (2014) constrained the mass of the three planets in this system using their transit timing and found masses of a few Earth masses, leading to unexpected low density for these giant objects, with $\rho_p \leq 0.05$ g.cm⁻³.

We obtained seven different epochs with SOPHIE HE of KOI-620. We detect no significant RV variation (rms = 14 m.s⁻¹). The line bisector does not show variations above the noise level (rms = 24 m.s⁻¹). The FWHM shows some variation at the level of rms = 157 m.s⁻¹, which is likely instrumental.

We fitted three circular orbits to these data fixing the ephemeris to the ones derived thanks to *Kepler*. We find that $K_{620.01} < 45 \text{ m.s}^{-1}$, $K_{620.02} < 91 \text{ m.s}^{-1}$, and $K_{620.03} < 43 \text{ m.s}^{-1}$ at the 99% level. Assuming a stellar mass of $M_1 = 1.05^{+0.17}_{-0.14} \text{ M}_{\odot}$ (Huber et al. 2014), those limits correspond to upper-limit on the planetary masses to $M_{620.01} < 0.85 \text{ M}_{4}$, $M_{620.02} < 2.43 \text{ M}_{2}$, and $M_{620.03} < 1.01 \text{ M}_{2}$ with a 99% confidence interval. Given the large uncertainties of our photon-noise limited spectroscopic observations, the derived upper-limit in mass are fully compatible with the mass constraints from Steffen et al. (2013) and Masuda (2014).

Appendix A.15: KOI-969.01

A giant-planet candidate with a period of 18 days was revealed in Burke et al. (2014) with a depth of 0.36%. This candidate was not known at the time of the observation of Santerne et al. (2012b). Its transit depth was then revised to be of 0.45% (Rowe et al. 2015), which includes it in our sample. We observed it twice with SOPHIE HE that revealed a clear SB2 of two stars of similar flux. We fitted the cross-correlation function with a two-Gaussian profile to derive the RV of both stars. We call star A the one with the smallest RV variation and star B the one with the largest variation. The RV variation of both stars is anti-correlated, which gives a mass ratio of 99.6%. The RV of the star A are in phase with the *Kepler* ephemeris, indicating that the primary eclipse was detected in the light-curve. This candidate is not a transiting planet but an equal-mass EB.

Appendix A.16: KOI-976.01

A transiting candidate has been reported on KOI-976 by Borucki et al. (2011b) with an orbital period of ~ 52 days. We observed this star twice with SOPHIE HE. The cross-correlation function displayed in Fig. A.2 revealed a multiple stellar system, with at least three components. Given the large dilution produced by those stars, the true depth of this transiting candidate should be much larger than the observed one (2.67%). Therefore, we conclude that this candidate is most likely a triple system or a background EB, and not a transiting planet. The derived RV of the three stellar components, by fitting three Gaussian profiles.

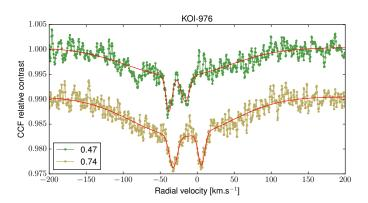


Fig. A.2. Cross-correlated a function of the target star KOI-976 revealing at least three stellar components: a wide and shallow component and two narrower and deeper components. The legend indicates the orbital phase of the transiting candidate. An arbitrary offset in flux has been set between the two observations. The red lines are the three-Gaussian fits to the CCFs.

Appendix A.17: KOI-1020.01

The candidate KOI-1020.01 was revealed by Borucki et al. (2011b). It has an orbital period of about 37 days. We observed this candidate six times with SOPHIE HE which revealed a clear SB2 with two lines of similar contrast and FWHM. We fitted the cross-correlation function with a two-Gaussian function and derived the RV of both stars. Since is it not possible to distinguish from the spectra which component is the brightest one, we arbitrarily called star A the most blue-shifted star, and star B the most red-shifted component at the first observation. We fitted the derived RV of both stars with a combined Keplerian orbit, fixing the period to the transit one. We find that the data are best fitted with an epoch of periastron of $T_p = 2456136.35$, an eccentricity of e = 0.43, an argument of periastron of $\omega = 51.2^{\circ}$, and am-plitudes of $K_A = 45.9$ km.s⁻¹ and $K_B = -46.1$ km.s⁻¹. Star A is therefore slightly more massive than star B, with a mass ratio of $q \approx 99.5\%$. Those derived orbital parameters predict an epoch of primary eclipse of 2454996.9, which corresponds to the event detected by Kepler, with an epoch of 2454997.1. The candidate KOI-1020 is thus a nearly equal-mass binary, and not a transiting planet. Given the large eccentricity of this system and its inclination, the secondary eclipse is not observable from the Earth.

Appendix A.18: KOI-1089.01

The EGP candidate KOI-1089.01 has an orbital period of ~ 87 days. It was revealed by Borucki et al. (2011b) together with a smaller planet candidate at 12.2 days. Using multi-color GTC observations, Tingley et al. (2014) found that KOI-1089.01 is an EGP blended with another, unseen star. We secured eight epochs on this star with SOPHIE HE. We detect any significant RV variation in these data ($rms = 21 \text{ m.s}^{-1}$). We find no significant variation in the bisector ($rms = 53 \text{ m.s}^{-1}$) nor FWHM ($rms = 137 \text{ m.s}^{-1}$). We analysed the SOPHIE RV together with the FIES data reported by Tingley et al. (2014). We modelled two Keplerian orbits fixing the ephemeris to the ones found by *Kepler*. We find that, at the 99% confidence interval, the amplitude of both transiting planet candidates is $K_{1089.01} < 67 \text{ m.s}^{-1}$ and $K_{1089.02} < 37 \text{ m.s}^{-1}$.

We derived the stellar atmospheric parameter that are reported in Table 2.Those parameters give a stellar mass of M

= $1.29^{+0.21}_{-0.10}$ M_{\odot}, a radius of R = $1.60^{+0.68}_{-0.36}$ R_{\odot}, and an age of 3.1 \pm 1.3 Gyr. Combining both results, the candidates have uppermass limits of M_{1089.01} < 1.12 M₂ and M_{1089.02} < 0.46 M₂, at the 99% level. We can therefore exclude any massive object transiting KOI-1089 at ~ 12 days, but we can not firmly rule out a background source of transit based on these data. We also improved the upper-limit on the mass of KOI-1089.01 reported by Tingley et al. (2014).

Appendix A.19: KOI-1137.01

The candidate KOI-1137.01 was listed among the potential transiting planet in Burke et al. (2014), with a transit depth of 1.5%. In the latest candidate release (Mullally et al. 2015), its transit depth has been revised to 4.2%. Since this is outside our selection criteria, we did not include it in the analysis. However, we observed it after the Burke et al. (2014) candidate release, and we report here its nature. We secured four observations of this candidates with SOPHIE HE. They exhibit a clear RV variation in phase with the *Kepler* ephemeris ($rms = 270 \text{ m.s}^{-1}$). They also show a clear variation of the line-profile bisector (rms =2.7 km.s⁻¹) as well as in the FWHM ($rms = 640 \text{ m.s}^{-1}$). Moreover, we clearly detect a second set of stellar lines in the crosscorrelation function of two spectra. We conclude that this candidate is a triple system or a background EB, but not a transiting planet.

Appendix A.20: KOI-1227.01

The candidate KOI-1227.01 was released by Borucki et al. (2011b). It has an orbital period of 2.1 days, but was not included in the candidate sample from Santerne et al. (2012b) due to its poor vetting statuts in Borucki et al. (2011b). We observed it twice with SOPHIE HE which revealed a clear SB2 with both component of similar flux. We fitted the cross-correlation function with a two-Gaussian function. We call the star A (B) the one which show RV variation in phase (anti-phase, respectively) with the *Kepler* ephemeris. Then, we fitted the RV of both stars with a combined circular orbit fixing the ephemeris to the transit ones. We find that the RV amplitude is $K_A \approx 72.67 \text{ km.s}^{-1}$ and $K_B \approx -71.99 \text{ km.s}^{-1}$.

It is quite surprising that $K_A > |K_B|$ (hence $M_A < M_B$), since A varies in phase with the transit ephemeris and thus should be the most massive star in the system. The solution might be that this nearly equal-mass binary is orbiting at twice the period detected by *Kepler*. In such situation, the primary and secondary eclipse would have the same depth and duration. So, assuming that the true period is 4.2 days (the epoch of primary eclipse is kept to $T_0 \approx 2454966.576$), the amplitudes are $K_A \approx 81.65$ km.s⁻¹ and $K_B \approx -82.43$ km.s⁻¹. This gives a mass ratio of $q \approx$ 99.0%, with $M_A > M_B$. In any case, this candidate is not a transiting planet, but a nearly equal-mass binary.

Appendix A.21: KOI-1230.01

KOI-1230.01 is a 166-day period candidate revealed in Borucki et al. (2011b). The host was found to be a giant star, with a log g of about 3 cm.s⁻². We collected ten SOPHIE HE RVs. They present a large variation in phase with *Kepler* ephemeris. Fitting these data with a Keplerian orbit with the ephemeris fixed at the transit ones, we find an amplitude $K_{1230.01} = 17.87 \pm 0.03$ km.s⁻¹, an eccentricity $e = 0.6944 \pm 0.0009$, an argument of periastron of $\omega = 131.37 \pm 0.06^{\circ}$. Assuming a stellar host of M₁ =

 $1.78 \pm 0.19 \text{ M}_{\odot}$ (Huber et al. 2014), the companion has a mass of $M_2 = 0.59 \pm 0.04 \text{ M}_{\odot}$. This candidate is therefore an EB and not a transiting planet. This system will be further analysed in Bruno et al. (in prep.).

Appendix A.22: KOI-1232.01

The giant-planet candidate KOI-1232.01 was revealed in Burke et al. (2014) and flagged as a false positive. It was not flagged as a false positive in the later candidate releases. It has an orbital period of 119.4 days. We secured three different epochs with SOPHIE HE. They revealed a large RV variation. Three measurements are not enough to fully constrain the orbit of such long period candidate. By assuming a circular orbit, no significant drift, and the transit ephemeris, we find that the RV amplitude is K = $13.74 \pm 0.06 \text{ km.s}^{-1}$. For this candidate, Huber et al. (2014) reported a host mass of M₁ = $0.60^{+0.07}_{-0.05} \text{ M}_{\odot}$. This would give a companion mass of M₂ = $0.29 \pm 0.02 \text{ M}_{\odot}$. This candidate is therefore an EB and not a transiting planet.

Appendix A.23: KOI-1271.01

A giant-planet candidate has been detected on the target star KOI-1271 by Batalha et al. (2013) with a period of 162 days. It was found by Ford et al. (2012) to have large transit timing variation at the level of a few hours, but no other transiting candidate was found in the *Kepler* light-curve. We secured 14 SO-PHIE HE observations of this star. They have a RV *rms* of 47 m.s⁻¹, a bisector *rms* of 79 m.s⁻¹, and a FWHM *rms* of 116 m.s⁻¹. They are compatible with the typical uncertainty on this star. We analysed the RVs using one Keplerian orbit at the transit ephemeris. We find a hint of RV variation of K_{1271.01} = 28 \pm 17 m.s⁻¹, (K_{1271.01} < 77.5 m.s⁻¹ within the 99% confidence interval) an eccentricity of $e = 0.17^{+0.22}_{-0.13}$, and an argument of periastron of $\omega = 197^{+74}_{-1.20}$ °.

We derived the stellar atmospheric parameters that are reported in Table 2. We find a host mass of $M = 1.33^{+0.13}_{-0.08} M_{\odot}$, a radius of $R = 1.57^{+0.41}_{-0.26} R_{\odot}$, and an age of $2.14^{+0.55}_{-0.08}$ Gyr. Combining the results from the RV and stellar atmospheric results, we find that this candidate has a mass of $M_{1271.01} = 0.84 \pm 0.49 M_{24}$ (i.e. an upper-limit at 99% of 2.35 M_{24}). We can therefore rule out that this candidate is an eclipsing brown dwarf or binary. Given the transit timing variation and the hint of RV signal, we conclude that this candidate is likely a planet, without a firm establishment of its nature. Note that this candidate is in the *Kepler* EB catalog (Kirk et al, in prep.) but we find no reason for that (the DV summary shows no odd – even transits depth differences, nor significant centroids). Some confirmed exoplanets have already been misclassified as EB in this catalog (Santerne et al. 2012b).

Appendix A.24: KOI-1326.01

The giant-planet candidate was announced in Burke et al. (2014) with an orbital period of ~ 53 days and a false positive flag. In later candidate releases, this candidate is no longer flagged as a false positive. We observed it twice with SOPHIE HE and find two line profiles in the cross-correlated function, revealing a clear SB2. We fitted a two-Gaussian function to the cross-correlation function. We call star A the one with the deepest line profile and star B, the one with the shallowest line profile. The two stars show anti-correlated RV variations with a slope of q = 85.8%, corresponding to the mass ratio between the two stars.

This confirms that star A is more massive than star B. However, the variation of star A is observed in *anti-phase* with *Kepler* ephemeris, revealing that the transit epoch match with the secondary eclipse of this binary system. This candidate is clearly not a transiting planet, but a nearly equal-mass secondary-only EB.

Appendix A.25: KOI-1353.01

A giant-planet candidate has been announced by Borucki et al. (2011b) with a period of ~125 days. Another transiting candidate was found by Batalha et al. (2013) with a period of 34.5 days and a depth of about 400ppm. Finally, a third set of transit was discovered by the planet hunters community with a period of 66 days and reported in Schmitt et al. (2014b). These authors also performed a transit timing variation analysis of the candidates and found that the mass of the EGP was of $M_{1353.01} = 0.42 \pm 0.05 M_{\odot}$. Their derived masses for the inner and middle planets are $7.3 \pm 6.8 M_{\oplus}$ and $4.0 \pm 0.9 M_{\oplus}$. They also reported that the orbits are nearly circular.

We observed this system with SOPHIE HE seven times. The RV, bisector and FWHM present *rms* of 45 m.s⁻¹, 42 m.s⁻¹, and 117 m.s⁻¹(respectively). We fitted these RV with a model of three circular orbits at the ephemeris provided by *Kepler* (see Fig. A.3). We find upper-limit at the 99% on the RV amplitudes of K_{inner} < 25 m.s⁻¹ and K_{middle} < 56 m.s⁻¹ for the inner (P=34d) and middle (P=66d) planets, respectively. For the outer, EGP, we detect an amplitude of K_{outer} = 51 ± 11 m.s⁻¹. At the 99% level, this amplitude is K_{outer} $\in [23, 78]$ m.s⁻¹.

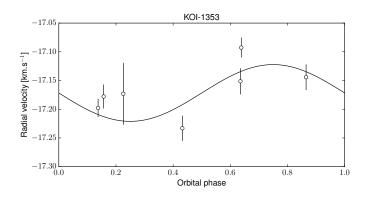


Fig. A.3. Phase-folded RV curve of KOI-1353.03 together with the best circular model found.

We derived the stellar atmospheric parameters that are reported in Table 2. We find a host mass of M = $1.35_{-0.07}^{+0.11}$ M_{\odot}, a radius of R = $1.46^{+0.27}_{-0.15}$ R_{\odot}, and an age of 1.71 ± 0.95 Gyr. Combining the RV results and our spectroscopic parameters, we find an upper-limit at the 99% limit on the mass of inner and middle tively. For the outer, EGP, we have a mass constraint of $M_{outer} =$ $1.55 \pm 0.34 M_{2_{+}}$ (M_{outer} $\in [0.68, 2.43] M_{2_{+}}$ at the 99% level). Thus, the EGP is found significantly (at 3.3- σ) more massive by RV than by transit timing variation, as already found by Weiss & Marcy (2014) for other planetary systems. Note that the star shows a photometric variability of more than 1.5%, which could have impacted both our RV and the transit times measurements (Oshagh et al. 2013; Barros et al. 2013). For the other planets, the masses derived by spectroscopy are fully compatible with the ones derived by Schmitt et al. (2014b).

Appendix A.26: KOI-1391.01

A giant-planet candidate was found on the target star KOI-1391 by Borucki et al. (2011b) with an orbital period of almost 8 days. It was not observed by Santerne et al. (2012b) because of its bad vetting status. We secured two observations with SOPHIE HE and find a large RV variation. Assuming a circular orbit, no significant drift and the *Kepler* ephemeris, we find an amplitude of K = 32.93 ± 0.04 km.s⁻¹. Assuming a stellar host of M₁ = $1.06^{+0.19}_{-0.13}$ M_{\odot} (Huber et al. 2014), the companion has a mass of M₂ = 0.39 ± 0.04 M_{\odot}. This candidate is therefore an EB and not a transiting planet.

Appendix A.27: KOI-1411.01

A giant-planet candidate with a period of ~305 days was found by Burke et al. (2014) on the target star KOI-1411. We observed this star five times with SOPHIE HE. They present no significant RV variation in phase with the *Kepler* ephemeris. The *rms* are 15 m.s⁻¹, 39 m.s⁻¹, and 74 m.s⁻¹ for the RV, bisector and FWHM (respectively), which are compatible with the typical uncertainty on this star. We fitted the RV with a Keplerian orbit at the transit ephemeris. We find an upper-limit at 99% on the amplitude $K_{1411.01} < 67 \text{ m.s}^{-1}$.

We derived the stellar atmospheric parameters that are reported in Table 2. We find a host mass of $M=1.14^{+0.15}_{-0.10}~M_{\odot}$, a radius of $R=1.35^{+0.58}_{-0.27}~R_{\odot}$, and an age of $5.0\pm2.6~Gyr$. Combining the RV results and the spectroscopic parameters, we have an upper-limit at the 99% level on the mass of this candidate to be $M_{1411.01}<2.13~M_{2\mu}$. We can therefore reject that this candidate is an eclipsing brown dwarf or binary but we can not firmly conclude on its nature.

Appendix A.28: KOI-1426.02 & KOI-1426.03

Three different sets of transits were detected in the *Kepler* data of the target star KOI-1426 by Borucki et al. (2011b). They have orbital periods of 39d (KOI-1426.01), 75d (KOI-1426.02), and 150d (KOI-1426.03). Only the two last ones are compatible with an EGP according to our selection criteria. Based on the planet-likelihood multiplicity boost described in Lissauer et al. (2014), Rowe et al. (2014) validated the planetary nature of the two innermost planets. However, the outer planet presenting a grazing transit (impact parameter of b \approx 1.0), they did not validated it.

We observed this system six times with SOPHIE HE and find no significant variation. The *rms* are 13 m.s⁻¹, 33 m.s⁻¹, and 100 m.s⁻¹ for the RV, bisector and FWHM (respectively), which is compatible with the typical photon noise for this target. We fitted the derived RV with a three-circular orbit model at the transit ephemeris. We don't have enough data to constrain the eccentricity of all the planets. We find upper-limits at the 99% level on the amplitude of all the planets to K_{inner} < 37 m.s⁻¹, K_{middle} < 21 m.s⁻¹, and K_{outer} < 39 m.s⁻¹. Assuming a host mass of M₁ = $1.04^{+0.20}_{-0.12}$ M_☉ (Huber et al. 2014), we have an upper-limit on the mass of the candidates to M_{inner} < 0.69 M₂, M_{middle} < 0.45 M₂, and M_{outer} < 1.03 M₂, with a confidence interval of 99%. We can therefore rule out that any of these planet candidates is an EB nor transiting brown dwarf or even a massive EGP.

Appendix A.29: KOI-1431.01

A giant-planet candidate was detected on the target star KOI-1431 by Batalha et al. (2013). It has an orbital period of about 345 days, which locates it in the habitable zone of its host star according to Gaidos (2013). We observed it seven times with SO-PHIE HE. They do not show significant variation. The *rms* are 13m.s^{-1} , 18m.s^{-1} , and 74m.s^{-1} for the RV, bisector and FWHM (respectively), which are compatible with the uncertainties. We fitted these data using a Keplerian orbit at the transit ephemeris. We find an upper-limit at the 99% limit on the amplitude of $K_{1431.01} < 24 \text{ m.s}^{-1}$.

We derived the stellar atmospheric parameters that are reported in Table 2. We find a host mass of $M = 1.00^{+0.07}_{-0.04} M_{\odot}$, a radius of $R = 1.16^{+0.38}_{-0.18} R_{\odot}$, and an age of $8.9^{+2.5}_{-4.2}$ Gyr. By combining both analyses, we find an upper-limit at the 99% level on the mass of KOI-1431.01 of $M_{1431.01} < 0.73 M_{2+}$. We can therefore exclude scenarios of false positive invoking a brown dwarf or a star eclipsing KOI-1431. We can even rule out a massive EGP. However, we can not firmly establish its nature.

Appendix A.30: KOI-1452.01

A transiting giant-planet candidate was found on the target star KOI-1452 with an orbital period of 1.15 days by Borucki et al. (2011b). However, it was reported with a poor vetting flag and thus, not observed by Santerne et al. (2012b). We observed it twice with SOPHIE HE which revealed a SB2 with fast-rotating primary ($v \sin i_{\star} = 36.2 \pm 0.2 \text{ km.s}^{-1}$) and a very faint secondary. We call star A the brightest component and star B the faintest one. We were able to derive the RV of both stars. We fitted the RV of both stars with circular orbits at the *Kepler* ephemeris. We find that $K_A \approx 48.0 \text{ km.s}^{-1}$ and $K_B \approx -91.2 \text{ km.s}^{-1}$, which gives a mass ratio of $q \approx 52.6\%$. If the host has a mass of $M_1 \sim 1.46 \text{ M}_{\odot}$ (Huber et al. 2014), thus the secondary has a mass of $M_2 \sim 0.77 \text{ M}_{\odot}$. Note that we detected a secondary eclipse in the *Kepler* data with a depth of about 500ppm. Therefore, this candidate is not a transiting planet but an EB.

Appendix A.31: KOI-1465.01

Borucki et al. (2011b) reported a giant-planet candidate around the star KOI-1465 with an orbital period of almost 10 days. It was not observed by Santerne et al. (2012b) because of its bad vetting status. We secured five observations with SOPHIE HE and find a large RV variation in phase with the *Kepler* ephemeris. Assuming a circular orbit, no significant drift and the *Kepler* ephemeris, we find an amplitude of K = 19.32 ± 0.03 km.s⁻¹. Assuming a stellar host of $M_1 = 0.94^{+0.09}_{-0.10} M_{\odot}$ (Huber et al. 2014), the companion has a mass of $M_2 = 0.22 \pm 0.02 M_{\odot}$. This candidate is therefore an EB and not a transiting planet.

Appendix A.32: KOI-1483.01

We secured two SOPHIE HE observations on KOI-1483 which hosts a giant-planet candidate at ~186 days (Burke et al. 2014). The RV exhibit a large variation in phase with the *Kepler* ephemeris. Assuming a circular orbit, no significant drift and the *Kepler* ephemeris, we find that the amplitude is $K = 4.40 \pm 0.02$ km.s⁻¹. Assuming a primary star mass of $M_1 = 0.93 \pm 0.10 M_{\odot}$ (Huber et al. 2014), it gives a companion mass of $M_2 = 0.12 \pm 0.01 M_{\odot}$. This candidate is therefore an eclipsing low-mass star and not a transiting planet.

Appendix A.33: KOI-1546.01

The target star KOI-1546 has been found to host a transiting giant-planet candidate with a period of 0.9d by Borucki et al.

(2011b). It was not observed by Santerne et al. (2012b) because of its bad vetting status. We secured two observations with SO-PHIE HE that revealed a hint of variation with K \approx 77 m.s⁻¹ if the orbit is circular. However, the analysis of the line profile of the star also reveal a bisector variation (~ $250m.s^{-1}$), anticorrelated with the RV as well as a large FWHM variation (~ 900 m.s⁻¹) correlated with the RV. This is an evidence that the stellar host is blended with an unseen blended star which has a narrower line-profile width (Santerne et al. 2015). We concluded that this system is either a triple system or a background EB, but not a transiting planet. Note that a stellar companion located at 0.6'' and about 1 magnitude fainter in the *i*-band has been detected by Lillo-Box et al. (2014) in lucky imaging. If this companion is the host of the transit event, the companion might still be compatible with an inflated hot jupiter. Further observations are needed to confirm this.

Appendix A.34: KOI-1574.01

Four different sets of transits were found in the *Kepler* light curve of the target star KOI-1574: one giant-planet candidate at 114 days (Borucki et al. 2011b, KOI-1574.01;), one Saturnsize candidate at 574 days (Burke et al. 2014, KOI-1574.02;), and two Earth-size candidates at 5.8d and 9d (KOI-1574.03 and KOI-1574.04, respectively; Rowe et al. 2015). Only the EGP at 114 days is within our selection criteria. The two large and long-orbital periods objects have already been confirmed thanks to the transiting timing variation analysis performed by Ofir et al. (2014). However, they reported a different period for the outermost planet of 192 d, i.e. one third of the period found by Burke et al. (2014). They reported planetary masses for the two giant objects of $M_{1574.01} = 1.02 \pm 0.03 M_{2+}$ and $M_{1574.02} = 6.5 \pm 0.8 M_{\oplus}$.

We secured five observations of KOI-1574 with SOPHIE HE. The data have a *rms* of 12m.s^{-1} which is compatible with the uncertainties. The bisector and FWHM have *rms* of 44 m.s⁻¹ and 38 m.s⁻¹, respectively. We fitted four circular orbits to the data fixing the orbital ephemeris to the transit ones. For KOI-1574.02, we choose the period of 572 days. We detect a hint of variation for the EGP at 114 days, with an amplitude of K_{1574.01} = 41 ± 20 m.s⁻¹, and an upper-limit of K_{1574.01} < 90 m.s⁻¹ within the 99% confidence interval. For the other planets, we find upper-limits at the 99% level on their amplitudes of K_{1574.02} < 39 m.s⁻¹, K_{1574.03} < 66 m.s⁻¹, and K_{1574.04} < 67 m.s⁻¹.

Assuming a stellar host mass of $M_1 = 1.08 \pm 0.06 M_{\odot}$ (Ofir et al. 2014), it gives a mass constraint for the EGP in our sample of $M_{1574.01} = 1.05 \pm 0.47 M_{2+}$ ($M_{1574.01} < 2.25 M_{2+}$ at the 99% level). This value is fully compatible with the one derived by the transit timing analysis of Ofir et al. (2014). For the other planet candidates, we find upper-limits on the mass at the 99% level of $M_{1574.02} < 1.66 M_{2+}$, $M_{1574.03} < 0.61 M_{2+}$, and $M_{1574.04} < 0.68 M_{2+}$. Assuming that KOI-1574.02 orbits with a period of 192d, as stated by Ofir et al. (2014), does not change significantly our constraints on the mass of KOI-1574.01. For the other planets, the upper-limits at 99% change to $M_{1574.02} < 1.91 M_{2+}$, $M_{1574.03} < 0.58 M_{2+}$, and $M_{1574.04} < 1.10 M_{2+}$.

We conclude that none of these transiting candidates is an eclipsing brown dwarf or low-mass star eclipsing the target star. We confirm they have a mass within the planetary range.

Appendix A.35: KOI-1645.01

The giant-planet candidate KOI-1645.01 was found by Burke et al. (2014) with an orbital period of 41 days. We observed it twice with SOPHIE HE and find a clear SB2. We fitted the cross-correlation function with a two-Gaussian profile to derive the RV of both stars. We call star A the one with the deepest line profile and star B the one with the shallowest line profile. The variation of both stars is anti-correlated, which gives a mass ratio of 87.6%. The star A exhibits a RV variation in *anti-phase* with the *Kepler* ephemeris, revealing that the secondary eclipse was detected in the light-curve. This candidate is not a transiting planet but a secondary-only EB.

Appendix A.36: KOI-1783.01

A giant-planet candidate was found to transit the host star KOI-1783 with a period of 134d by Batalha et al. (2013). We observed it twice with SOPHIE HE and find no significant RV variation. The bisector and FWHM variation are also compatible with their photon noise. By fitting a circular orbit with no drift at the transit ephemeris, we find an upper-limit at the 99% level on the RV amplitude of K < 81.3 m.s⁻¹.

We derived the stellar atmospheric parameters that are reported in Table 2. We find a host mass of $M=1.57^{+0.23}_{-0.11}~M_{\odot}$, a radius of $R=1.84^{+0.77}_{-0.29}~R_{\odot}$, and an age of $1.2\pm0.5~Gyr$. Combining the two analyses, we derive an upper-limit on the mass of this candidate of $M_{1783.01}<2.83~M_{2\mu}$, within the 99% confidence interval. We can therefore exclude a star or brown dwarf eclipsing the target star, but we can not firmly establish the planetary nature of this candidate.

Appendix A.37: KOI-1784.01

A giant-planet candidate was revealed by Batalha et al. (2013) with a period of 5 days and a depth of less than 0.4%. It was not included in the sample of Santerne et al. (2012b). However, it was revised in Rowe et al. (2015) with a depth of more than 0.4%, which included it in our giant sample. We observed it twice with SOPHIE HE and find a clear SB2. We fitted the crosscorrelation functions with a two-Gaussian function to derive the RV of both stars. We call star A the one with the deepest line profile and star B the one with the shallowest line profile. The RV of both stars are not correlated, which indicate that this system is not just an EB, but a more complex system, likely a triple. Assuming a circular orbit, the star B shows RV variation in phase with the *Kepler* ephemeris with an amplitude of $K_B = 14.13 \pm$ 0.46 km.s⁻¹. Assuming a solar-mass for this star B, the companion would have a mass of about 0.12 M_☉. However, if the mass of star B is much lower, the companion could be in the brown dwarf regime. Therefore, this candidate is not a transiting planet but likely a triple system.

Appendix A.38: KOI-1788.01

A giant-planet candidate transiting the target star KOI-1788 every 71 days (KOI-1788.01) has been reported by Batalha et al. (2013). The planet hunters community found another planet-candidate transiting this star, with an orbital period of nearly one year (KOI-1788.02; Wang et al. 2013). We observed this target six times with SOPHIE HE. The derived RV have a *rms* of 13 m.s⁻¹. The bisector and FWHM present some variation, with *rms* of 108 m.s⁻¹ and 76 m.s⁻¹ (respectively). These line-profile variation might be caused by the large activity of the star, which

also imprint a photometric variability on the *Kepler* light curve at the level of ~ 4%. We fitted these data with two circular orbits at the *Kepler* ephemeris. We find upper-limits on the amplitude of both planet candidates, at the 99% level, of $K_{1788.01} < 22.6$ m.s⁻¹ and $K_{1788.02} < 77.2$ m.s⁻¹.

We derived the stellar atmospheric parameters that are reported in Table 2. We find a host mass of $M = 0.84^{+0.32}_{-0.09}~M_{\odot}$, a radius of $R = 1.1^{+1.6}_{-0.3}~R_{\odot}$, and an age of 12.5 ± 8.4 Gyr. Combining the two analyses, we find upper-limits on the mass of both candidates of $M_{1788.01} < 0.48~M_{\uparrow}$ and $M_{1788.02} < 3.0~M_{\uparrow}$, within 99% interval confidence. We can therefore exclude brown dwarfs or stars eclipsing the target star, but we can not firmly establish the nature of these candidates.

Appendix A.39: KOI-2679.01

The giant-planet candidate KOI-2679.01 was revealed in Burke et al. (2014) with an orbital period of 111 days. We secured two observations with SOPHIE HE that revealed a unique and wide line profile, with $v \sin i_{\star} = 29.8 \pm 0.2 \text{ km.s}^{-1}$. The RV do not show significant variation, nor the bisector and FWHM. We fitted a circular orbit at the *Kepler* ephemeris and find that $K_{2679.01} < 1.41 \text{ km.s}^{-1}$, at the 99% level. Assuming a host mass of $M_1 = 1.18^{+0.27}_{-0.17} M_{\odot}$, the candidate mass has an upper-limit of $M_{2679.01} < 40.3 \text{ M}_{2}$, at the 99% level. We can therefore exclude that KOI-2679.01 is an EB, but we can not firmly establish its nature.

Appendix A.40: KOI-3411.01

A giant-planet candidate was found to transit the target star KOI-3411 with an orbital period of 27 days (Rowe et al. 2015). We secured two observations with SOPHIE HE which revealed a clear SB2. We fitted the cross-correlation function with a two-Gaussian function. We call star A the line with the deepest profile and star B the one with the shallowest profile. The velocities of both stars are anti-correlated with a slope of 76.8%, which corresponds to the mass ratio $q = M_B/M_A$. The variation of the star A, the most massive one in the system, is in phase with the *Kepler* ephemeris. This means that the transit epoch observed by *Kepler* corresponds to the primary eclipse of this binary. This candidate is not a transiting planet but a primary-only EB.

Appendix A.41: KOI-3663.01

A giant-planet candidate was revealed by the planet hunters community in Wang et al. (2013) with an orbital period of 283 days. This candidate is located in the habitable zone. Based on statistical considerations, the same authors validated this candidate as a planet. Using Keck RV, they also excluded a 80 M_{γ} companion at the 95.7% probability. We secured four spectra of this host star with SOPHIE HE. The RV, bisector and FHWM have an *rms* of 20 m.s⁻¹, 37 m.s⁻¹, and 141 m.s⁻¹ (respectively). We find a hint of correlation between the observed RV and the lineprofile bisector. The Spearman correlation coefficient is 0.80 ± 0.28. More observations are needed to confirm this correlation and the planetary nature of this candidate.

In their blend exclusion, Wang et al. (2013) ruled out the possibility that this candidate is a triple system based on the fact that a deep secondary eclipse would have been detected in the *Kepler* light-curve. However, with an orbital period of 283 days, even a small eccentricity and a non-perfect orbital alignment with the line-of-sight might show either the primary or secondary eclipse

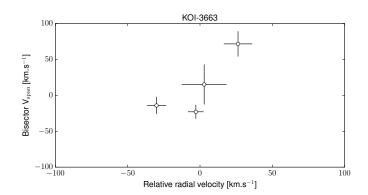


Fig. A.4. Bisector V_{span} as a function of the RV for the target star KOI-3663.

of a binary. So, the absence of secondary eclipse does not firmly ruled out the scenario of a triple system. Our observed bisector correlation would indicate, if confirmed, that this candidate is blended with a binary star, thus likely in a triple system. Without the confirmation it is a triple system, we consider this candidate as a planet, as reported in Wang et al. (2013).

We derived the stellar atmospheric parameters that are reported in Table 2. We find a host mass of $M = 1.05^{+0.23}_{-0.10} M_{\odot}$, a radius of $R = 1.37^{+0.70}_{-0.32} R_{\odot}$, and an age of 6.8 ± 4.5 Gyr.

Appendix A.42: KOI-3678.01

The giant-planet candidate transiting the target star KOI-3678 with a period of 161 days was announced by Rowe et al. (2015). We observed it four times with SOPHIE HE. The observed rms of the RV, bisector and FWHM are 23 m.s⁻¹, 16 m.s⁻¹, and 36 m.s⁻¹, respectively. There is a hint of RV variation. Assuming a circular orbit, we find $K = -31 \pm 11 \text{ m.s}^{-1}$, hence the RV are in anti-phase with the Kepler ephemeris. The target star exhibits a photometric variability at the level of about 1% peak-to-valley. Considering a $v \sin i_{\star}$ of $4.5 \pm 1.2 \text{ km.s}^{-1}$, we expect an activity-induced RV signal at the level of 45 m.s⁻¹, which is compatible with our observed variation. No clear bisector nor FWHM correlation is found with the RV. For this reason, we did not attempt to model the RV. Assuming that any circular orbit with an amplitude of three times the rms would have been clearly significantly detected, we can put some constraints to $K_{3678.01} < 70$ m.s⁻¹. Assuming a host mass of $M_1 = 0.818^{+0.15}_{-0.06}$ M_O, we can constrain the mass of the transiting candidates to $M_{3678.01} < 1.43$ M_{2} , within 99% of probability. We can therefore exclude that a massive planet, brown dwarf or star is transiting / eclipsing the target star, but we can not firmly conclude on the nature of this candidate.

Appendix A.43: KOI-3680.01

The giant-planet candidate KOI-3680.01 was revealed in Rowe et al. (2015) with an orbital period of 141 days. We observed it with SOPHIE HE. The RV show a significant variation that correspond to a $M \sim 2.2 M_{2+}$ planetary companion in an eccentric orbit. This planet will be further characterised in a forthcoming paper (Hébrard et al., in prep.).

Appendix A.44: KOI-3681.01

The giant-planet candidate KOI-3681.01 was revealed in Rowe et al. (2015) with an orbital period of 2018 days. We observed it with both SOPHIE HE and HR. The RV in both instrumental configuration show a significant variation that correspond to a M $\sim 4.4 \text{ M}_{\gamma}$ planetary companion in an eccentric orbit. This planet will be further characterised in a forthcoming paper.

Appendix A.45: KOI-3683.01

A giant-planet candidate was found to transit the target star KOI-3683 with an orbital period of 214 days (Rowe et al. 2015). We observed it twice with SOPHIE HE and find no significant variation at the level of the photon noise for the RV, bisector and FWHM. Assuming a circular orbit at the *Kepler* ephemeris, we fitted these two RV and find that $K_{3683.01} < 53 \text{ m.s}^{-1}$ at the 99% level.

We derived the stellar atmospheric parameters that are reported in Table 2. We derived a host mass of $M = 1.49^{+0.19}_{-0.13} M_{\odot}$, a radius of $R = 1.70^{+0.57}_{-0.26} R_{\odot}$, and an age of 1.4 ± 0.7 Gyr. Combining the two analyses, we find that the candidate has a mass of $M_{3683.01} < 2.08 M_{2_{+}}$, at the 99% level. We can therefore exclude a star or brown dwarf eclipsing the target star, but we can not firmly establish its planetary nature based on these data.

Appendix A.46: KOI-3685.01

Rowe et al. (2015) reported two transiting candidates around the target star KOI-3685: one giant-planet candidate with an orbital period of 209 days (KOI-3685.01) and a 1.6-R_{\oplus} super-Earth at 7 days (KOI-3685.02). This system was not validated by Rowe et al. (2014) because the giant-planet candidate has an impact parameter compatible with 1.0 with 1- σ (i.e. a grazing transit). We secured two observations of this target star with SOPHIE HE. The cross-correlation functions reveal a clear SB2 that we fitted with a two-Gaussian function (see Fig. A.5). We call star A the star with the deepest line profile and star B the one with the shallowest line profile. Thus, star A is supposed to be the brightest component of the system. Note that for the first observation the two stars are blended. The RV uncertainties we estimated are probably under-estimated.

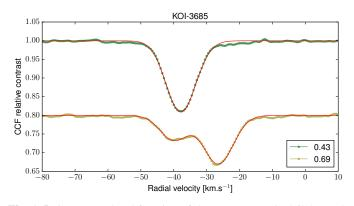


Fig. A.5. Cross-correlated function of the target star KOI-3685 revealing two stellar components. The legend indicates the orbital phase of the transiting candidate. An arbitrary offset in flux has been set between the two observations. The red lines are the two-Gaussian fits to the CCFs.

If the RV variation of star B is real, both stars shows RV variation in *anti-phase*. From the slope of the RV correlation be-

tween the two stars, it is possible to determine their mass ratio. So, if the observed variation are caused by the orbit of star B around star A, we find a mass ratio of $q \approx 13.7$. This means that star B would be about 14 times more massive than star A. Assuming a mass – luminosity relation such as $\Delta L = q^{3.5}$, star B should be about 10^4 times more luminous than star A. This is hardly compatible with the fact that star A has a deeper line profile than star B. In such case, we would not be able to detect the spectral lines from star A. Thus, the RV variation of star A should be explained by another object in the system. Given their relatively close RV, it is likely that star A and B are bound, but are orbiting in a long period.

We fitted a circular orbit to the RV of star A at the ephemeris of KOI-3685.01 and KOI-3685.02. In both cases, the variation is seen in phase with the ephemeris, but the derived amplitudes are $K_{3685.01} \sim 7.7 \text{ km.s}^{-1}$ and $K_{3685.02} \sim 152 \text{ km.s}^{-1}$ for KOI-3685.01 and KOI-3685.02 (respectively). A RV of 152 $\rm km.s^{-1}$ at 7 days would required a stellar host of more than 10 $M_{\odot}\,$ in order to keep the mass ratio $q \leq 1$. Thus, we concluded that the variation seen on star A is caused by the orbit of KOI-3685.01. Since the stars are blended, it is difficult to determine the mass of the host, KOI-3685 A. Assuming this star is a solar-like star, KOI-3685.01 would have a mass of about $M_{3685.01} = 0.25 M_{\odot}$ and is clearly in the stellar domain. Therefore, the system KOI-3685 is composed by at least three stars: A, B and .01 that we call now star C. In this system, it is likely that the star B orbits the binary AC. This system is already listed in the Kepler EB catalog.

In this complex system, the super-Earth candidate KOI-3685.02 could either transit the star A, B, or even C. In any case, its transit depth is severely diluted. The dilution is much greater if it transits star C. Using the asterodensity profiling (Kipping 2014) and assuming that this candidate has a circular orbit, we find that the density of the transit host is $\rho = 0.18 \pm 0.05 \rho_{\odot}$. However, according to Kipping (2014), the blend-effect which is expected to be strong in this case, makes that this value of ρ is under-estimated. Therefore, using the asterodensity profiling of this candidate, we can only poorly constrain the density of the host to be $\rho > 0.18 \rho_{\odot}$. This does not allow us to determine on which star this candidate transits. However, given the large dilution, this candidate is expected to be substantially larger than 1.6 R_{\oplus} .

Appendix A.47: KOI-3689.01

A giant-planet candidate was announced by Rowe et al. (2015) to transit the target star KOI-3689 every 5.24 days. This candidate was not included in the sample of Santerne et al. (2012b) because this target was not observed at that time. KOI-3689 was only observed by *Kepler* during the quarter 10^{27} . We observed it twice with SOPHIE HE and find no variation in the RV, bisector and FWHM above the photon-noise floor. We fitted the RV with a circular orbit and find that $K_{3689.01} < 56 \text{ m.s}^{-1}$ within a probability of 99%.

We derived the stellar atmospheric parameters that are reported in Table 2. We derived a host mass of $M = 1.27 \pm 0.20$ M_{\odot} , a radius of $R = 1.41_{-0.24}^{+0.59}$ R_{\odot} , and an age of $2.5_{-1.1}^{+2.0}$ Gyr. Combining the two results, we find that the candidate has an upper-limit on its mass of $M_{3689.01} < 0.61$ $M_{\gamma_{+}}$, at the 99% level. We can therefore exclude a massive planet, brown dwarf or a star

²⁷ The quarter 10 was observed between June and September 2011. The data were released in October 2012.

transiting / eclipsing the target star. However, we can not rule a diluted transit on a background or companion star.

Appendix A.48: KOI-3720.01

We observed twice with SOPHIE HE the target star KOI-3720. This star host a giant-planet candidate with an orbital period of 213 days (Rowe et al. 2015). The cross-correlation function revealed a wide line profile with $v \sin i_{\star} = 24.7 \pm 0.1$ km.s⁻¹. The derived RV show a large variation that we fitted with a circular orbit. We find K_{3720.01} = 4.80 ± 0.06 km.s⁻¹. Assuming a host mass of M₁ = $1.34^{+0.29}_{-0.25}$ M_{\odot} (Huber et al. 2014), we find that the companion has a mass of M₂ = 0.18 ± 0.02 M_{\odot}. This candidate is therefore not a transiting planet but clearly an EB.

Appendix A.49: KOI-3721.01

A giant-planet candidate was found to transit the target star KOI-3721 with an orbital period of 6.41 days (Rowe et al. 2014). This candidate was not observed in the sample of Santerne et al. (2012b) because it was only observed by Kepler during the quarter 10, which was not available at that time. We observed it twice with SOPHIE HE. The observed cross-correlated functions revealed a clear SB2. We derived the RV of both stars by fitting a two-Gaussian function. We call star A the one with the deepest line profile and star B the one with the shallowest line profile. The star A do not show RV variation at the level of the photon noise. However, the star B shows a large RV variation. Fitting this variation with a circular orbit at the Kepler ephemeris, we find that $K_{3721B} = -44.99 \pm 0.87 \text{ km.s}^{-1}$ and a systemic RV of $\gamma_{3721B} = -0.22 \pm 0.82 \text{ km.s}^{-1}$. The RV amplitude being negative, the variation of the star B is in anti-phase with the Kepler ephemeris. Then, the RV of both stars are not correlated. So, if both the star A and B are bound, they are probably orbiting with a long orbital period and not at 6.41 days.

Another object should thus be invoked to explained the observed transit and the RV of the star B. Two reasons might explain the variations in anti-phase of the star B: (1) the ephemeris are wrong and the true period is twice the observed one, (2) this system is a secondary-only EB. We tried fixing the orbital period at two times 6.41 days keeping the epoch of primary transit to the one reported in (Rowe et al. 2014) or shifted by half a double-period (hence, shifted by 6.41 days). In both cases, the RV observations are covering a very small fraction of the expected circular-orbit variation (orbital phases of 0.13 and 0.37 or phases of 0.63 and 0.87). So, fitting the RV of the star B at these new ephemeris gives huge values of K_{3721B} to about \pm 18000 km.s⁻¹, which is unphysical for stars. We assumed that this scenario of a binary with twice the observed period is not reasonable.

The only other scenario to explain the anti-correlated variation of the star B is to have a secondary-only EB, likely bound with another, brighter star. Even if having a secondary-only EB in a triple system is quite unlikely to occur, Santerne et al. (2013a) predicted that about ten *Kepler* candidates could be of that type. It would required the binary KOI-3721 B to be eccentric with a period of 6.4 days, which is quite surprising with such orbital period. This is not impossible if the system is under a Lidov – Kozai resonance (Lidov 1962; Kozai 1962). Note that Devor et al. (2008) already reported eccentric EBs among the transatlantic exoplanet survey data with orbital period as small as 2 days. It is clear that this candidate is not a transiting planet, but it is most likely a triple system. In this system, Kolbl et al. (2015) detected three stellar components which confirm the triple system scenario.

Appendix A.50: KOI-3780.01

The target star KOI-3780 was found to host a giant-planet candidate with a period of 28 days (Rowe et al. 2015). We observed this target twice with SOPHIE HE and find a large RV variation, in phase with the *Kepler* ephemeris. We fitted this variation with a circular orbit at the transit ephemeris and find an amplitude of K = 33.29 ± 0.23 km.s⁻¹. Assuming a host mass of M₁ = $1.20^{+0.27}_{-0.19}$ M_☉, we find that the companion has a mass of M₂ = 0.75 ± 0.08 M_☉. Therefore, this candidate is not a transiting planet but clearly an EB.

Appendix A.51: KOI-3782.01

A giant-planet candidate with a period of 187 days was reported by Rowe et al. (2015). We observed it three times with SOPHIE HE which reveal a clear SB2. We fitted the cross-correlation functions with a two-Gaussian profile to derive the RV of both stars. We call star A the one with the deepest line profile and star B the one with the shallowest line profile. The RV of both stars are anti-correlated which gives a mass ratio of 81.4%. The variation of star A is anti-correlated with the transit ephemeris, indicating that *Kepler* detected the secondary eclipse of this binary system. This candidate is not a transiting planet but a secondaryonly EB.

Appendix A.52: KOI-3783.01

A giant-planet candidate was found to transit the target star KOI-3782 with an orbital period of 197 days (Rowe et al. 2015). We observed it four times with SOPHIE HE. The cross-correlation functions revealed a wide line profile with a $v \sin i_{\star} = 71.7 \pm$ 0.1 km.s^{-1} . We fitted them with a rotation profile as described in Santerne et al. (2012a). For that fast-rotating star, we failed in fitting the V_{span} asymmetry diagnosis, because the profile of the star is clearly not Gaussian. We report instead the BIS diagnosis (see Santerne et al. 2015, for a review on line-profile asymmetry diagnoses). Our RV have a *rms* of 115 m.s⁻¹ with a typical photon noise of about 600 m.s⁻¹. We fitted these RV with a Keplerian orbit at the transit ephemeris. We find that the RV amplitude is $K_{3783.01} < 4.49 \text{ km}.\text{s}^{-1}$ with a probability of 99%. Assuming a host mass of $M_1 = 1.69^{+0.35}_{-0.22} M_{\odot}$ (Huber et al. 2014), we find a companion mass upper-limit of $M_{3783.01} < 0.13 M_{\odot}$ at the 99% level. The bisector does not show variation above the photon noise floor, relatively high for this target. Because of the fast rotation of the host star, our spectroscopic measurements are not able to rule out a low-mass star eclipsing the target star. We can not resolved the nature of this giant-transiting candidate.

Recently, Bognár et al. (2015) characterised the host star KOI-3787 as a γ -Doradus or δ -Scuti star. They also found that the transit event duration was too short for being host by this hot star and concluded it could be a false positive. According to their results, the host of the transit event is a star about eight times fainter than the target star. We don't have a S/N high enough to detect this contaminating star, which is most likely blended within the broad line profile of the target star. For these reasons, we consider this candidate as a chance-aligned EB and not as a transiting planet.

Appendix A.53: KOI-3784.01

A giant-planet candidate was found to transit the target star KOI-3784 every 23.87 days (Rowe et al. 2015). This candidate was not included in the sample of Santerne et al. (2012b) because it was observed by Kepler only during the quarter 10, which was not available at that time. We observed it twice with SOPHIE HE which revealed a clear SB2. We fitted the cross-correlated function with a two-Gaussian function and derived the RV of both stars. We call star A the one with the deepest line profile and star B the one with the shallowest line profile. The RV of both stars are anti-correlated. Using the slope of this anti-correlation, we measured a mass ratio of $q = M_B/M_A \approx 94.4\%$. This confirms that the star A is the most massive component of this binary system. The RV variation of star A is in anti-phase with the Kepler ephemeris, indicating that the transit epoch corresponds to the secondary eclipse of this binary. This candidate is clearly not a transiting planet but a nearly equal-mass secondary-only EB.

Appendix A.54: KOI-3787.01

We observed twice with SOPHIE HE the giant-planet candidate host KOI-3787, revealed by Rowe et al. (2015) with an orbital period of 142 days. The derived RV show a large variation in phase with the *Kepler* ephemeris. We fitted these data with a circular orbit at the transit period and epoch and find an amplitude of K = 5.00 ± 0.01 km.s⁻¹. Assuming a host mass of M₁ = $1.0^{+0.18}_{-0.11}$ M_{\odot}, we find that the companion has a mass of M₂ = 0.14 ± 0.01 M_{\odot}. Therefore, this candidate is not a transiting planet but a low-mass EB.

Appendix A.55: KOI-3811.01

The target star KOI-3811 was found to host a giant-planet candidate that transits every 290 days (Rowe et al. 2015). We observed it twice with SOPHIE HE. The cross-correlation function revealed a clear SB2 that we fitted with a two-Gaussian function. The star A (B) is the one with the deepest (shallowest) line profile. The two stars show anti-correlated RV variations, with a slope of q = 77.0%. This corresponds to their mass ratio. The variation of the star A is in *anti-phase* with *Kepler* ephemeris, which means that the transit detected by *Kepler* is the secondary eclipse of this eccentric system. We conclude that this candidate is not a transiting planet but a secondary-only EB.

Appendix A.56: KOI-5034.01

A giant-planet candidate was found on the target star KOI-5034 with an orbital period of 283 days (Mullally et al. 2015). We observed it twice with SOPHIE HE. The cross-correlation function revealed a clear SB2 that we fitted with a two-Gaussian function. The RV of both stars are clearly anti-correlated with a slope close to 1.0, revealing a nearly-equal mass binary. However, given the different orbital phase observations (0.34 and 0.26), the two velocities show a relatively small variation for an equalmass binary. This requires that the system is eccentric. Without more spectroscopic observations, we can not constrain the stellar masses and eccentricity of this system. This candidate is clearly not a transiting planet but an EB.

Appendix A.57: KOI-5086.01

The candidate KOI-5086.01 was announced by Mullally et al. (2015) with an orbital period of 22 days. We secured three ob-

servations with SOPHIE HE that revealed a clear RV variation in *anti-phase* with the *Kepler* ephemeris. We concluded this system is a secondary-only EB. The light curve exhibits clear eclipse depth variation revealing that this EB is likely in a higher-order multiple stellar system. Since the RV variation is observed on the brightest star, we consider it as an EB.

Appendix A.58: KOI-5132.01

A giant-planet candidate was announced by Mullally et al. (2015) on the target star KOI-5132 with an orbital period of 44 days. We observed it four times with SOPHIE HE. The RV clearly show a large variation in *anti-phase* with the *Kepler* ephemeris indicating a secondary-only EB. We fitted these data with a Keplerian orbit fixing the epoch of the secondary eclipse as the epoch of transit detected by *Kepler* and fixing the orbital period to the transit one. We find a best-fit model with an eccentricity of e = 0.18 and an amplitude of K = 25.12 km.s⁻¹. Assuming a host mass of M₁ = 1.98 M_☉ (Huber et al. 2014), the companion has a mass of M₂ = 0.81 M_☉, clearly in the stellar domain. Therefore, this candidate is not a transiting planet but a secondary-only EB.

Appendix A.59: KOI-5384.01

The giant-planet candidate KOI-5384.01 was announced with an orbital period of almost 8 days (Mullally et al. 2015). We observed it twice with SOPHIE HE and find a wide line profile in the cross-correlation function. We fitted it with a rotation profile as described in Santerne et al. (2012a). We found that $v \sin i_{\star} =$ 43.6 ± 0.3 km.s⁻¹. The BIS shows a significant variation of about 9 km.s⁻¹. This is a hint for a blended stellar component, but we don't have enough data to confirm this. We fitted the derived RV with a circular orbit at the Kepler ephemeris. We find an amplitude of $K_{5384.01} < 2.43 \text{ km}.\text{s}^{-1}$ within a probability of 99%. Assuming a host mass of $M_1 = 1.05^{+0.27}_{-0.12} M_{\odot}$ (Huber et al. 2014), the candidate has a mass constraint of $M_{5384.01}$ < 27.0 $M_{\gamma_{+}}$, at the 99% level. We can therefore exclude a massive brown dwarf or a star eclipsing the target star, but we can not firmly establish the planetary nature of this candidate. Note that this candidate is listed in the Kepler EB catalog (Kirk et al, in prep.) with a double period. It is also listed as a detached EB in Bradley et al. (2015), but with the nominal period found by (Mullally et al. 2015). We conclude that this system is likely a CEB.

Appendix A.60: KOI-5436.01

A giant-planet candidate with a period of 28 days was reported in Mullally et al. (2015). We observed it twice with SOPHIE HE which reveal a clear SB2. We fitted the cross-correlation functions with a two-Gaussian profile to derive the RV of both stars. We call star A the one with the deepest line profile and star B the one with the shallowest line profile. The RV of both stars are anti-correlated, which indicates a mass ratio of 67.5%. The variation of star A is in *anti-phase* with the transit ephemeris, revealing that *Kepler* observed the secondary eclipse of this binary system. This candidate is not a transiting planet but a secondaryonly EB.

Appendix A.61: KOI-5529.01

The *Kepler* space telescope detected a giant-planet candidate transiting the star KOI-5529 every 70 days (Mullally et al. 2015).

We observed it twice with SOPHIE HE. The cross-correlation function revealed three different sets of stellar lines that we fitted with a three-Gaussian profile (see Fig. A.6). We identify the stars A, B, and C as the deepest to the shallowest line profile. The stars A and B show large and anti-correlated RV variation, while star C shows a small and marginally significant variation. We interpreted these data as the signature of a triple system, with A and B orbiting with a period of 70 days, and C orbiting with a much longer orbital period.

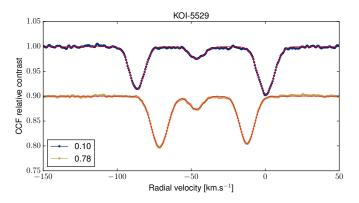


Fig. A.6. Cross-correlated function of the target star KOI-5529 revealing three stellar components. The legend indicates the orbital phase of the transiting candidate. An arbitrary offset in flux has been set between the two observations. The red lines are the three-Gaussian fits to the CCFs.

The slope of the correlation between the variations of A and B is of 96.9%, with A the most massive star among the two. The variation of the star A is in *anti-phase* with the *Kepler* ephemeris, which reveals that *Kepler* observed the secondary eclipse of this system. It is clear that this candidate is not a transiting planet but likely a triple system with a secondary-only EB.

Appendix A.62: KOI-5708.01

A giant-planet candidate was found on the target star KOI-5708 by Mullally et al. (2015) with an orbital period of almost 8 days. This candidate was not known at the time of the observations of Santerne et al. (2012b), and thus, was not included in their sample. We observed it twice with SOPHIE HE. We find a large RV variation in phase with the *Kepler* ephemeris. Assuming this variation is caused by the transiting object, we fitted a circular orbit and find an amplitude of K = $17.58 \pm 0.02 \text{ km.s}^{-1}$. Assuming a host mass of $M_1 = 1.14^{+0.26}_{-0.22} \text{ M}_{\odot}$ (Huber et al. 2014), it gives a companion mass of $M_2 = 0.20 \pm 0.03 \text{ M}_{\odot}$. This candidate is clearly not a transiting planet but a EB.

Appendix A.63: KOI-5745.01

The target star KOI-5745 hosts a giant-planet candidate with an orbital period of 11 days (Mullally et al. 2015). It was not included in the giant-candidate sample from Santerne et al. (2012b) because it was discovered after their observations. We observed it twice with SOPHIE HE which revealed a clear SB2. We fitted the cross-correlation functions with a two-Gaussian profile. Note that the two line profiles are blended at the second epoch, so our photon noise uncertainties are likely underestimated. We call star A and B the brightest and faintest components of the system, identified based on their line-profile depth (the deepest is the brightest). The RV variations of both stars are anti-correlated, which allow us to measure their mass ratio $q = M_B/M_A = 91.1\%$. The RV of the star A are in *anti-phase* with the transit ephemeris which means that *Kepler* detected the secondary eclipse of this system. It is not possible to fit this system using circular orbits, but we don't have enough point to measure the eccentricity and masses of the stars in this system. Therefore, this system is not a transiting planet but a secondary-only EB.

Appendix A.64: KOI-5976.01

A giant-planet candidate was detected on the target star KOI-5976 with an orbital period of 2.7 days (Mullally et al. 2015). It was not included in the sample from Santerne et al. (2012b) because it was not reported as a candidate in Batalha et al. (2013). We observed it eight times with SOPHIE HE. The RV, bisector and FHWM present *rms* of 40 m.s⁻¹, 48 m.s⁻¹, and 99 m.s⁻¹ (respectively). We detected a hint of RV variation with K = 24^{+23}_{-15} m.s⁻¹ assuming a circular orbit, with a large jitter of 41^{+20}_{-12} m.s⁻¹. We did not detect significant correlation between the RV and the bisector nor FWHM.

We derived the stellar atmospheric parameters that are reported in Table 2. We find that these parameters correspond to a mass of $M = 1.55^{+0.83}_{-0.55} M_{\odot}$, a radius of $R_1 = 7.8^{+5.2}_{-3.1} R_{\odot}$, and an age of $2.7^{+9.1}_{-1.9}$ Gyr. The host is therefore clearly a giant star. Assuming that the transit occurs on the target star, with a depth of 1.3%, the companion would have a radius of $R_2 = 0.91^{+0.61}_{-0.36} R_{\odot}$. This is clearly not compatible with the expected radius of an EGP. Moreover, this large stellar radius corresponds to a circular orbit at $2.05^{+1.6}_{-0.94}$ days. If the a companion is transiting this host star every 2.7 days, it is likely orbiting very close to the stellar surface, or even inside the star.

Since we did not detect a large RV variation on the target star, we conclude that this candidate is most likely a triple system with a giant primary star and not a transiting planet.

Appendix A.65: KOI-6066.01

A giant-planet candidate was announced by Mullally et al. (2015) to transit the target star KOI-6066 every 14 days. It was not reported by Batalha et al. (2013) and thus not included in the sample of Santerne et al. (2012b). We observed it twice with SOPHIE HE and find a large RV variation in phase with the *Kepler* ephemeris. We fitted them with a circular orbit at the transit ephemeris and find an amplitude of K = 23.00 ± 0.03 km.s⁻¹. Assuming a host mass of $M_1 = 1.23^{+0.26}_{+0.20} M_{\odot}$ (Huber et al. 2014), we find that the companion has a mass of $M_2 = 0.56 \pm 0.04 M_{\odot}$. Therefore, this candidate is not a transiting planet but an EB.

Appendix A.66: KOI-6114.01

A giant-planet candidate transiting the target star KOI-6114 was first announced by Mullally et al. (2015) with an orbital period of 25 days. It was then flagged as a false-positive. Before this change of disposition in the archive, we secured two spectra with SOPHIE HE. The cross-correlation function revealed a shallow and narrow line with a large variation in phase with the *Kepler* ephemeris and with K = 6.66 ± 0.14 km.s⁻¹, assuming a circular orbit. We interpreted these data as a triple system with a very hot or fast rotating star which does not contribute to the crosscorrelation function besides its continuum flux. This scenario is compatible with the effective temperature of the host found by Huber et al. (2014) of T_{eff} = 9128^{+273}_{-402} K. Therefore, we confirm this candidate is not a transiting planet but a triple system. Since it is now considered as a false-positive in the latest candidate release, we did not include it in our sample.

Appendix A.67: KOI-6124.01

A giant-planet candidate was found on the target star KOI-6124 (Mullally et al. 2015) with a period of 7 days. It was later on flagged as a false positive. In the mean time, we secured two spectra with SOPHIE HE that revealed a wide line profile with large RV variation. We estimated the $v \sin i_{\star}$ of the host star to be $v \sin i_{\star} = 51.3 \pm 0.8 \text{ km.s}^{-1}$. The RV show variation in *antiphase* with the transit ephemeris, indicating that *Kepler* detected the secondary eclipse of this binary. We confirm this candidate is not a transiting planet but a secondary-only EB.

Appendix A.68: KOI-6132.01

Mullally et al. (2015) reported two candidates transiting the target star KOI-6132: a giant-planet candidate at 33 days (KOI-6132.01) and a Neptune-size planet at 8 days (KOI-6132.02). Another set of transit was also detected with a period of 12 days (KOI-6132.03) but was rejected as false-positive by the same authors. We observed it six times with SOPHIE HE. We find no significant RV variation. The *rms* are 69 m.s⁻¹, 64m.s⁻¹, and 51m.s⁻¹ for the RV, bisector and FWHM. We fitted two circular orbits at the ephemeris of the two candidates and found that $K_{6132.01} < 109 \text{ m.s}^{-1}$ and $K_{6132.02} < 120 \text{ m.s}^{-1}$ at the 99% level. Assuming a host mass of $M_1 = 1.35^{+0.27}_{-0.27} M_{\odot}$ (Huber et al. 2014), it corresponds to companion mass of $M_{6132.01} < 2.25 \text{ M}_{2+}$ and $M_{6132.02} < 1.50 M_{2+}$, at the 99% level. We can thus reject that these candidates are EB or brown dwarfs but we can not firmly establish their planetary natures.

Appendix A.69: KOI-6175.01

A giant-planet candidate was found on the target star KOI-6175 with a period of 10 days (Mullally et al. 2015). We observed it twice with SOPHIE HE which revealed a large RV variation. By fitting this variation with a circular orbit at the *Kepler* ephemeris, we find K = 20.13 ± 0.03 km.s⁻¹. Assuming a host mass of M₁ = 1.38 ± 28 M_{\odot} (Huber et al. 2014), the companion has a mass of M₂ = 0.29 ± 0.04 M_{\odot}. Therefore, we conclude that this candidate is not a transiting planet but an EB.

Appendix A.70: KOI-6235.01

A giant-planet candidate was found on the target star KOI-6235 with an orbital period of 2.05 days (Mullally et al. 2015). We observed it six times with SOPHIE HE. The *rms* of the RV, bisector and FWHM are 67 m.s⁻¹, 94 m.s⁻¹, and 198 m.s⁻¹ (respectively). Those *rms* are larger than the typical photon noise uncertainty on these measurements. We find a hint of RV variation with K = 89 ± 12 m.s⁻¹ assuming a circular orbit at the transit ephemeris. There is also a hint of correlation between the bisector and the RV. The FWHM also shows some variations.

Huber et al. (2014) reported that the host is a giant star, with a radius of $R_1 = 4.09^{+2.76}_{-1.12} R_{\odot}$. Therefore, with a transit depth of 0.5%, the transiting companion would have a radius of $R_2 = 0.38 \pm 0.16 R_{\odot}$. If the transit occurs on the target star, it would be too deep to be compatible with a planet. Moreover, by analysing the transits of this candidate, we found a significant odd – even depth difference (see Fig. A.7), revealing that this candidate is clearly

not a transiting planet but most likely a triple system with a giant primary and a nearly-equal mass EB with a period of 4.1 days.

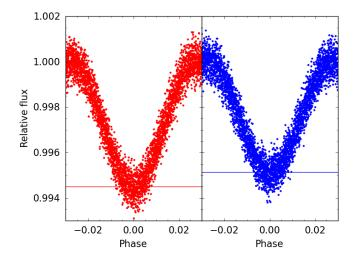


Fig. A.7. Odd (left) and even (right) transits of the candidate KOI-6235.01.

Appendix A.71: KOI-6251.01

The giant-planet candidate KOI-6251.01 was found by Mullally et al. (2015) with an orbital period of 15 days. The first estimate of its transit depth was of 0.5% (Mullally et al. 2015), but was later on revised to slightly above 3%. This candidate was initially in our candidate list and observed twice with SOPHIE HE. Finally, since its transit depth is now outside our selection criteria, this candidate is no longer in our sample. We find a wide line profile in the cross-correlation function that we fitted with a rotation profile as in Santerne et al. (2012a) which gives a $v \sin i_{\star} =$ $19.1 \pm 0.3 \text{ km.s}^{-1}$. The derived RV present a large variation in phase with the *Kepler* ephemeris. By fitting a circular orbit at the transit ephemeris, we find an amplitude of K = 11.68 ± 0.70 km.s⁻¹. Assuming a host mass of M₁ = $1.98^{+0.17}_{-0.47}$ M_☉ (Huber et al. 2014), the companion has a mass of M₂ = 0.21 ± 0.03 M_☉. Therefore, this candidate is not a transiting planet but an EB.

Appendix A.72: KOI-6460.01

A giant-planet candidate was found by Coughlin et al. (in prep.) to transit the target star KOI-6460 every 1.2 days. This candidate was not reported in previous KOIs released and thus, was not included in the sample of Santerne et al. (2012b). The DV summary shows that this candidate is actually a slightly eccentric EB at twice the reported orbital period. The true primary eclipse depth is of about 20%. We conclude this candidate is clearly not a transiting planet but an EB. For this reason, we did not observed it with SOPHIE.

Appendix A.73: KOI-6602.01

A giant-planet candidate was found by Coughlin et al. (in prep.) to transit the target star KOI-6602 every 0.65 days. This candidate was not reported in previous KOIs released and thus, was not included in the sample of Santerne et al. (2012b). The DV summary shows that this candidate is actually an EB with a primary eclipse depth is of about 10%. We conclude this candidate

is clearly not a transiting planet but an EB. For this reason, we did not observed it with SOPHIE.

Appendix A.74: KOI-6800.01

A giant-planet candidate was found by Coughlin et al. (in prep.) to transit the target star KOI-6800 every 2.54 days. This candidate was not reported in previous KOIs released and thus, was not included in the sample of Santerne et al. (2012b). The DV summary shows that this candidate is actually a slightly eccentric EB at twice the reported orbital period. We conclude this candidate is clearly not a transiting planet but an EB. For this reason, we did not observed it with SOPHIE.

Appendix A.75: KOI-6877.01

A giant-planet candidate was found by Coughlin et al. (in prep.) to transit the target star KOI-6877 every 281 days. The host star is actually a red-giant star with a radius of almost $R=9.4\pm0.1$ R_{\odot} (Beck 2013). With a transit depth of about 0.8%, the companion would have a radius compatible with a K dwarf and not with the one of an EGP. Moreover, the transit has a box shaped and could actually be the secondary eclipse of this EB. For this reason, we did not observed it with SOPHIE.

Appendix A.76: KOI-6933.01

A giant-planet candidate was found by Coughlin et al. (in prep.) to transit the target star KOI-6933 every 7.2 days. A visual inspection of the DV summary reveal that this target is a clear EB with an eclipse depth of more than 40%. We conclude this candidate is clearly not a transiting planet but an EB. For this reason, we did not observed it with SOPHIE.

Appendix A.77: KOI-7044.01

A giant-planet candidate was found by Coughlin et al. (in prep.) to transit the target star KOI-7044 every 1.3 day. The host star is actually a red-giant star with a radius of about R = 13 R_☉ (Huber et al. 2014). With a transit depth of about 0.7%, the companion would have a radius compatible with a G dwarf and not with the one of an EGP. Moreover, the DV summary shows a odds – even transit depth difference indicating that this system is a CEB with twice the reported period. For this reason, we did not observed it with SOPHIE.

Appendix A.78: KOI-7054.01

A giant-planet candidate was found by Coughlin et al. (in prep.) to transit the target star KOI-7054 every 0.53 day. This candidate was not reported in previous KOIs released and thus, was not included in the sample of Santerne et al. (2012b). A visual inspection of the light-curve showed that this candidate is actually an EB at twice the reported orbital period with a primary eclipse depth of about 50%. We conclude this candidate is clearly not a transiting planet but an EB. For this reason, we did not observed it with SOPHIE.

Appendix A.79: KOI-7065.01

A giant-planet candidate was found by Coughlin et al. (in prep.) to transit the target star KOI-7065 every 0.74 day. A visual inspection of the DV summary reveal that this target is a clear EB

with a deep secondary eclipse. We conclude this candidate is clearly not a transiting planet but an EB. For this reason, we did not observed it with SOPHIE.

Appendix A.80: KOI-7527.01

A giant-planet candidate was found by Coughlin et al. (in prep.) to transit the target star KOI-7527 every 1.3 days. This candidate was not reported in previous KOIs released and thus, was not included in the sample of Santerne et al. (2012b). A visual inspection of the light-curve revealed the presence of a clear secondary eclipse with a depth of about 0.8%. We conclude this candidate is clearly not a transiting planet but an EB. For this reason, we did not observed it with SOPHIE.

Appendix B: SOPHIE data of the Kepler targets

Appendix B.1: Single stars and SB1

BJD	RV	$\sigma_{ m RV}$	V _{span}	$\sigma_{\mathrm{V}_{\mathrm{span}}}$	FWHM	$\sigma_{ m FWHM}$	Texp	S/N	Target
UTC	$[km.s^{-1}]$	[km.s ⁻¹]	$[km.s^{-1}]$	$[km.s^{-1}]$	$[km.s^{-1}]$	[km.s ⁻¹]	[s]		
2456869.41963	9.546	0.060	-0.454	0.108	27.180	0.150	2346	23.5	KOI-129
2456933.33782	20.963	0.055	-0.421	0.098	27.042	0.137	2400	27.7	KOI-129
2456134.52471	-26.094	0.068	0.627	0.123	30.522	0.171	785	12.0	KOI-138
2456157.52875	6.967	0.058	-0.239	0.104	29.826	0.144	3600	28.8	KOI-138
2456188.45296	-35.737	0.079	-0.054	0.143	31.192	0.198	900	11.5	KOI-138
2456417.55490	-7.411	0.083	0.768	0.150	30.714	0.208	1800	7.4	KOI-138
2456537.56957	-26.456	0.059	0.588	0.107	32.691	0.148	1802	8.4	KOI-138
2456870.58675	-2.369	0.027	-0.017	0.049	9.954	0.068	1388	11.4	KOI-198
2456900.48369	8.525	0.011	-0.090	0.020	9.730	0.028	3600	21.3	KOI-198
2456476.45640	-1.969	0.035	-0.085	0.063	9.854	0.088	2700	8.8	KOI-221
2456484.49020	-2.038	0.019	-0.006	0.035	9.907	0.049	2700	13.3	KOI-221
2456158.45134	-17.330	0.011	-0.004	0.019	10.838	0.027	3600	30.1	KOI-351
2456182.43814	-17.341	0.018	0.044	0.032	10.978	0.045	3600	18.4	KOI-351
2456424.51905	-17.344	0.025	-0.009	0.046	10.880	0.064	3600	14.2	KOI-351
2456475.47465	-17.326	0.011	0.009	0.021	10.803	0.029	3600	28.6	KOI-351
2456726.60705	-17.371	0.018	-0.038	0.032	11.008	0.044	3600	23.5	KOI-351
2455668.65308	3.723	2.418	n/a	n/a	137.249	6.046	192	17.8	KOI-368
2455704.49093	3.781	1.950	n/a	n/a	123.987	4.876	1200	25.1	KOI-368
2456863.49376	-25.054	0.039	0.139	0.070	14.337	0.097	3600	19.7	KOI-449
2456869.56661	-25.029	0.047	-0.031	0.084	14.324	0.117	1800	14.4	KOI-449
2456934.40165	-24.998	0.032	-0.151	0.058	14.221	0.081	3600	23.2	KOI-449
2456153.51833	-18.346	0.012	-0.026	0.021	10.426	0.029	3600	19.5	KOI-464
2456159.53566	-18.266	0.016	0.000	0.029	10.433	0.040	3600	15.1	KOI-464
2456181.44463	-18.312	0.013	-0.039	0.023	10.343	0.032	3600	17.6	KOI-464
2456188.42269	-18.310	0.011	-0.041	0.019	10.371	0.027	3600	21.0	KOI-464
2456505.55006	-18.332	0.019	-0.002	0.035	10.475	0.049	1502	13.6	KOI-464
2455831.47572	-2.691	0.056	-0.334	0.101	12.610	0.141	900	7.5	KOI-531
2455832.43358	-2.526	0.064	-0.187	0.115	12.031	0.160	900	8.6	KOI-531
2455974.70748	-1.863	0.072	0.502	0.130	12.825	0.181	1649	7.4	KOI-531
2455976.71538	-2.449	0.049	-0.312	0.089	12.141	0.123	2025	10.9	KOI-531
2456037.60473	-2.434	0.064	-0.110	0.115	12.888	0.160	1800	9.5	KOI-531
2456154.56198	-4.522	0.020	0.005	0.037	11.672	0.051	3600	17.2	KOI-620
2456161.58468	-4.479	0.023	0.030	0.041	11.894	0.057	3600	15.1	KOI-620
2456182.48836	-4.521	0.035	0.001	0.063	12.111	0.087	3600	10.9	KOI-620
2456214.31371	-4.516	0.036	0.010	0.064	12.110	0.089	2160	10.6	KOI-620
2456479.54471	-4.507	0.021	0.033	0.039	11.950	0.053	3600	19.1	KOI-620
2456536.49719	-4.535	0.020	0.040	0.036	11.863	0.050	3600	16.6	KOI-620
2456726.65200	-4.523	0.029	-0.035	0.052	12.136	0.072	3600	13.2	KOI-620
2456157.45217	-18.317	0.015	-0.083	0.027	10.156	0.037	3600	20.9	KOI-1089
2456185.43287	-18.312	0.022	-0.009	0.039	10.201	0.054	3600	16.4	KOI-1089
2456480.52957	-18.301	0.017	-0.018	0.031	10.184	0.043	3600	18.4	KOI-1089
2456506.59378	-18.350	0.019	0.019	0.034	10.164	0.048	3600	18.0	KOI-1089
2456510.44357	-18.327	0.021	-0.022	0.038	10.191	0.053	3600	16.1	KOI-1089
2456535.50758	-18.336	0.016	-0.062	0.030	10.190	0.041	3600	16.1	KOI-1089
2456600.35879	-18.362	0.033	0.107	0.059	10.402	0.081	3600	9.7	KOI-1089
2456723.67455	-18.357	0.024	-0.017	0.042	10.563	0.059	3600	15.1	KOI-1089
2456834.53952	9.319	0.039	0.043	0.070	10.177	0.097	900	8.7	KOI-1137
2456932.39544	9.149	0.032	3.563	0.057	10.789	0.080	900	12.7	KOI-1137
2456947.34900	9.031	0.033	0.138	0.059	9.960	0.083	900	10.7	KOI-1137
2456977.36148	8.589	0.049	-4.051	0.089	11.609	0.123	900	10.8	KOI-1137
2456101.45796	-14.466	0.007	-0.017	0.013	10.155	0.018	1400	30.7	KOI-1230
2456132.51877	-10.023	0.007	0.022	0.012	10.164	0.017	1800	30.9	KOI-1230
2456150.49285	-7.961	0.015	0.002	0.026	10.225	0.036	453	16.6	KOI-1230
2456163.60117	-6.533	0.014	0.005	0.026	10.225	0.036	1255	17.2	KOI-1230
2456182.51664	-4.833	0.015	0.055	0.027	10.250	0.037	612	16.2	KOI-1230

Table B.1. C	Continued.
--------------	------------

BJD	RV	(T ax)	V	(T -1)	FWHM	(T-map)	Texp	S/N	Target
2456191.39438	-4.751	$\sigma_{\rm RV}$ 0.015	V _{span} -0.017	$\sigma_{ m V_{span}} = 0.028$	10.289	$\frac{\sigma_{\rm FWHM}}{0.038}$	698	15.6	KOI-1230
2456195.41822	-5.288	0.015	-0.036	0.028	10.205	0.043	419	15.9	KOI-1230 KOI-1230
2456216.26992	-37.881	0.017	-0.015	0.025	10.165	0.045	2215	18.2	KOI-1230
2456244.24524	-19.663	0.014	0.015	0.025	10.217	0.033	367	16.8	KOI-1230
2456272.27475	-13.609	0.011	0.022	0.032	10.363	0.044	1212	14.8	KOI-1230
2456863.52919	-98.189	0.030	-0.096	0.052	9.606	0.074	1800	10.6	KOI-1232
2456867.45439	-101.198	0.054	0.012	0.098	9.925	0.136	1678	8.3	KOI-1232
2456922.38540	-89.526	0.030	-0.121	0.053	9.535	0.074	1800	13.0	KOI-1232
2456124.54987	6.545	0.035	0.016	0.063	12.796	0.087	2700	15.6	KOI-1271
2456135.50114	6.529	0.021	-0.052	0.037	12.636	0.051	3600	28.4	KOI-1271
2456155.53834	6.658	0.026	-0.049	0.047	12.514	0.066	3600	24.5	KOI-1271
2456160.47975	6.649	0.022	-0.005	0.041	12.486	0.056	3006	26.8	KOI-1271
2456184.52474	6.614	0.035	0.134	0.062	12.497	0.087	3600	15.4	KOI-1271
2456403.60243	6.585	0.027	-0.081	0.048	12.523	0.067	3600	21.1	KOI-1271
2456420.53424	6.620	0.027	-0.022	0.048	12.747	0.067	3600	21.3	KOI-1271
2456450.42845	6.603	0.029	0.064	0.053	12.382	0.074	3600	21.4	KOI-1271
2456515.56271	6.632	0.029	-0.018	0.052	12.627	0.073	2625	22.0	KOI-1271
2456536.44987	6.638	0.019	-0.049	0.035	12.567	0.049	3600	29.0	KOI-1271
2456600.40368	6.575	0.031	0.051	0.055	12.761	0.076	3600	13.7	KOI-1271
2456611.28908	6.720	0.048	0.209	0.086	12.487	0.119	3600	13.2	KOI-1271
2456621.24705	6.589	0.026	-0.020	0.047	12.539	0.066	3600	24.2	KOI-1271
2456724.67043	6.621	0.028	-0.072	0.050	12.531	0.069	3600	22.7	KOI-1271
2456156.56106	-17.160	0.023	-0.021	0.041	11.955	0.056	1806	19.4	KOI-1353
2456185.47720	-17.139	0.022	-0.006	0.039	12.129	0.055	3600	18.0	KOI-1353
2456482.58708	-17.199	0.047	0.045	0.085	11.720	0.118	900	8.4	KOI-1353
2456508.57125	-17.250	0.022	-0.035	0.039	11.988	0.054	3600	18.9	KOI-1353
2456534.53575	-17.102 -17.206	0.017 0.016	0.061 -0.002	0.031 0.029	12.040 11.921	0.043 0.040	3600	22.0 23.8	KOI-1353
2456597.34630 2456725.66702	-17.200	0.010	0.085	0.029	11.921	0.040	3600 3600	25.8 21.6	KOI-1353 KOI-1353
2456856.44940	33.215	0.021	-0.025	0.092	11.483	0.032	900	7.7	KOI-1355 KOI-1391
2456868.57237	-31.890	0.057	0.034	0.102	11.716	0.120	900	8.7	KOI-1391 KOI-1391
2456855.58563	-62.223	0.037	-0.046	0.020	10.280	0.028	3600	24.9	KOI-1411
2456864.51666	-62.181	0.010	0.022	0.018	10.237	0.025	3600	24.1	KOI-1411
2456922.54119	-62.212	0.014	-0.082	0.026	10.418	0.036	3600	18.9	KOI-1411
2456949.35545	-62.199	0.006	-0.012	0.011	10.242	0.015	3600	34.9	KOI-1411
2456979.34400	-62.219	0.009	-0.074	0.016	10.380	0.022	3600	29.7	KOI-1411
2456156.47398	-9.833	0.013	0.032	0.024	9.736	0.033	3600	23.4	KOI-1426
2456163.38845	-9.867	0.030	-0.052	0.054	10.052	0.075	1155	11.1	KOI-1426
2456163.41260	-9.839	0.019	-0.064	0.034	9.869	0.047	2022	15.4	KOI-1426
2456186.36315	-9.832	0.010	-0.040	0.019	9.777	0.026	3600	25.4	KOI-1426
2456483.42594	-9.835	0.017	-0.018	0.031	9.880	0.043	3600	17.4	KOI-1426
2456809.45436	-9.854	0.016	0.002	0.029	9.845	0.041	3600	18.5	KOI-1426
2456154.48603	-36.270	0.006	-0.009	0.011	10.182	0.015	3600	34.4	KOI-1431
2456186.41246	-36.283	0.006	-0.013	0.011	10.175	0.015	3600	35.3	KOI-1431
2456213.39654 2456423.51604	-36.277	0.012	-0.014	0.022	10.222	0.030	3600	18.6	KOI-1431
	-36.301 -36.276	0.013 0.008	-0.062 -0.005	0.023 0.015	10.313	0.032 0.021	3600 3600	17.8 26.4	KOI-1431
2456482.55761 2456602.37526	-36.276	0.008	-0.005	0.015	10.215 10.398	0.021	3600 1539	20.4 10.4	KOI-1431 KOI-1431
2456808.50580	-36.234	0.028	-0.008	0.031	10.398	0.070	3600	21.3	KOI-1431 KOI-1431
2456838.48514	-21.199	0.010	-0.024	0.019	11.324	0.020	1800	9.3	KOI-1451 KOI-1465
2456870.43949	8.042	0.034	0.052	0.055	11.303	0.030	1189	12.9	KOI-1405 KOI-1465
2456897.56213	-17.240	0.037	-0.183	0.066	11.544	0.092	1800	9.1	KOI-1465
2456898.43855	-7.708	0.022	0.144	0.040	11.094	0.056	1800	13.6	KOI-1465
2456899.45911	4.564	0.023	0.081	0.042	11.009	0.058	1800	15.4	KOI-1465
2456865.42228	-14.055	0.023	0.040	0.042	9.813	0.058	3600	12.6	KOI-1483
2456933.39487	-6.582	0.013	0.015	0.023	9.728	0.031	3600	22.1	KOI-1483
2456838.50655	6.569	0.060	-0.160	0.107	12.114	0.149	900	5.6	KOI-1546
2456855.47396	6.421	0.065	0.085	0.116	11.238	0.162	900	5.4	KOI-1546
2456158.51293	-9.914	0.013	-0.049	0.024	9.915	0.034	3600	18.5	KOI-1574
2456187.44230	-9.933	0.019	0.046	0.035	9.925	0.048	3600	17.3	KOI-1574

BJD	RV	$\sigma_{ m RV}$	V _{span}	$rac{\sigma_{\mathrm{V_{span}}}}{0.033}$	FWHM	$\sigma_{ m FWHM}$	Texp	S/N	Target
2456483.50440	-9.914	0.018	-0.060	0.033	9.949	0.045	3600	15.1	KOI-1574
2456516.60282	-9.916	0.022	-0.062	0.041	10.023	0.056	2258	12.5	KOI-1574
2456809.49930	-9.895	0.018	0.010	0.033	9.965	0.046	3600	15.0	KOI-1574
2456865.52189	-3.214	0.026	0.017	0.047	10.216	0.066	2700	12.6	KOI-1783
2456933.43434	-3.240	0.016	-0.012	0.029	10.136	0.041	2700	23.9	KOI-1783
2456154.44355	-38.303	0.010	0.012	0.022	11.961	0.041	3003	18.8	KOI-1788
2456162.47691		0.018		0.032	11.901	0.044	3600	16.7	
	-38.282		0.102						KOI-1788
2456188.35239	-38.290	0.016	0.025	0.028	11.932	0.039	3600	17.5	KOI-1788
2456214.36964	-38.321	0.024	0.034	0.044	12.050	0.060	3600	12.4	KOI-1788
2456510.53549	-38.290	0.026	0.276	0.047	12.070	0.065	3376	11.1	KOI-1788
2456810.50960	-38.284	0.017	-0.080	0.031	11.879	0.043	3600	15.8	KOI-1788
2456868.61340	-18.677	0.743	0.599	1.337	42.512	1.857	900	6.5	KOI-2679
2456932.46522	-19.051	0.179	1.124	0.323	40.438	0.449	900	17.9	KOI-2679
2456857.53490	-18.798	0.015	0.015	0.028	9.938	0.039	1800	19.8	KOI-3663
2456934.47047	-18.774	0.010	0.072	0.018	10.267	0.025	1800	32.0	KOI-3663
2456980.29308	-18.831	0.007	-0.014	0.012	9.975	0.017	1800	37.3	KOI-3663
2457191.48215	-18.803	0.005	-0.023	0.010	9.922	0.014	3600	45.9	KOI-3663
2456865.46706	-1.443	0.005	-0.005	0.010	10.149	0.036	1800	18.9	KOI-3678
2456935.38981	-1.379	0.013	-0.003	0.020	10.149	0.030	1800	23.5	KOI-3678 KOI-3678
2450955.58981 2457130.58482	-1.402	0.012	-0.022	0.021	10.107	0.029	3600	23.3 24.4	KOI-3678 KOI-3678
2457133.58852	-1.400	0.006	-0.002	0.010	10.206	0.014	3600	40.0	KOI-3678
2456865.49073	-37.887	0.022	0.014	0.040	16.443	0.055	1800	30.6	KOI-3683
2456922.40948	-37.891	0.016	-0.033	0.030	16.443	0.041	1800	40.4	KOI-3683
2456857.50147	21.536	0.026	-0.029	0.048	10.498	0.066	3600	16.0	KOI-3689
2456864.44217	21.545	0.021	0.021	0.039	10.454	0.053	3600	16.4	KOI-3689
2456866.41591	-9.206	0.058	0.064	0.104	33.933	0.144	2700	24.7	KOI-3720
2456934.34417	-2.585	0.058	0.073	0.105	32.977	0.146	2700	28.7	KOI-3720
2456870.55652	33.461	0.053	0.146	0.096	13.702	0.133	1108	13.4	KOI-3780
2456932.37380	24.053	0.036	-0.041	0.066	13.768	0.091	1800	19.0	KOI-3780
2456866.49813	6.102	0.691	-2.387	1.796	n/a	<u>n/a</u>	1434	22.9	KOI-3783
2456932.44512	6.254	0.518	-2.291	1.347	n/a	n/a	1404	35.2	KOI-3783 KOI-3783
2456949.44692	6.109	0.625	-1.386	1.625	n/a		1800	26.2	KOI-3783 KOI-3783
						n/a			
2456978.24916	6.380	0.593	-2.156	1.542	n/a	n/a	1800	28.3	KOI-3783
2456866.52239	-26.884	0.017	-0.019	0.031	9.992	0.043	1800	14.9	KOI-3787
2456932.41456	-18.879	0.013	0.018	0.023	10.102	0.032	1800	20.3	KOI-3787
2457134.55966	-119.140	0.007	0.001	0.012	10.209	0.017	600	41.8	KOI-5086
2457154.47952	-118.226	0.009	-0.003	0.015	10.276	0.021	600	34.0	KOI-5086
2457189.49763	-33.039	0.007	-0.014	0.013	9.899	0.018	600	36.2	KOI-5086
2456865.60026	5.746	0.018	-0.098	0.033	10.400	0.045	888	13.6	KOI-5132
2456868.48947	0.762	0.010	-0.010	0.025	10.396	0.035	2276	19.1	KOI-5132
2456899.54274	-21.757	0.014	0.010	0.025	10.613	0.048	900	13.3	KOI-5132
2456900.37832	-17.487	0.019	-0.008	0.033	10.013	0.048	900	20.2	KOI-5132 KOI-5132
2456868.52401	-25.871	0.010	6.772	2.378			3052	10.6	KOI-5152 KOI-5384
			-3.717	2.378	n/a n/a	n/a n/a			
2456870.49618	-26.059	0.798			$\frac{n/a}{12.076}$	n/a	1906	12.7	KOI-5384
2456865.56612	-12.442	0.028	-0.072	0.050	13.076	0.069	900	16.3	KOI-5708
2456870.47243	-43.327	0.019	-0.026	0.034	13.152	0.048	629	19.5	KOI-5708
2456868.58562	-41.027	0.040	-0.125	0.071	10.764	0.099	900	9.8	KOI-5976
2456869.49622	-41.081	0.013	0.017	0.024	10.420	0.033	1800	18.6	KOI-5976
2456870.61406	-41.081	0.017	0.014	0.031	10.514	0.043	1502	16.6	KOI-5976
2456899.51229	-41.122	0.009	0.046	0.016	10.542	0.022	3600	26.5	KOI-5976
2456902.62066	-41.103	0.018	0.013	0.032	10.557	0.044	3600	16.4	KOI-5976
2456921.45274	-41.165	0.007	-0.002	0.013	10.554	0.018	3600	34.9	KOI-5976
2456922.44350	-41.143	0.009	0.012	0.017	10.557	0.023	3600	25.3	KOI-5976
2456923.51791	-41.113	0.017	-0.012	0.030	10.686	0.042	3600	18.3	KOI-5976
2456867.60786	-2.152	0.017	0.326	0.091	12.203	0.127	600	8.9	KOI-6066
2456902.53740	-41.717	0.031	-0.035	0.031	12.203	0.127	1800	25.1	KOI-6066
2456867.59838	-4.487	0.056	-0.229	0.101	13.149	0.140	606	20.8	KOI-6114
2456870.60096	-0.769	0.054	-0.261	0.098	13.192	0.136	415	21.8	KOI-6114
2456865.58185	-76.905	2.789	12.129	7.251	n/a	n/a	486	18.7	KOI-6124

Table B.1. Continued.

BJD	RV	$\sigma_{ m RV}$	V _{span}	$\sigma_{ m V_{span}}$	FWHM	$\sigma_{ m FWHM}$	Texp	S/N	Target
2456870.51200	-9.117	2.648	7.380	6.884	n/a	n/a	264	19.9	KOI-6124
2456869.53731	-10.319	0.057	-0.196	0.102	16.797	0.141	2700	14.3	KOI-6132
2456936.38949	-10.178	0.057	-0.352	0.102	15.808	0.141	2700	12.2	KOI-6132
2457189.52745	-10.382	0.041	-0.328	0.073	16.208	0.101	2700	17.1	KOI-6132
2457195.55902	-10.286	0.036	-0.249	0.065	15.169	0.090	2700	14.6	KOI-6132
2457210.50268	-10.349	0.056	-0.183	0.101	15.624	0.141	2700	11.2	KOI-6132
2457219.49274	-10.234	0.051	-0.217	0.093	16.105	0.129	2700	11.4	KOI-6132
2456865.58951	-11.065	0.027	-0.109	0.048	15.447	0.067	400	27.5	KOI-6175
2456870.51898	-38.842	0.024	-0.023	0.042	15.666	0.059	515	30.8	KOI-6175
2456866.59503	-55.630	0.019	-0.031	0.034	10.524	0.048	1496	14.5	KOI-6235
2456869.47279	-55.421	0.016	0.218	0.029	10.407	0.041	1800	14.3	KOI-6235
2456901.54598	-55.598	0.033	-0.055	0.059	10.585	0.082	1800	8.9	KOI-6235
2456902.58699	-55.549	0.039	-0.006	0.071	11.039	0.098	1800	9.3	KOI-6235
2456921.49806	-55.584	0.010	0.043	0.018	10.556	0.025	3600	24.7	KOI-6235
2456922.49410	-55.523	0.016	-0.047	0.028	10.644	0.039	3600	20.3	KOI-6235
2456868.59916	-136.243	0.796	0.678	2.071	n/a	n/a	882	9.4	KOI-6251
2456902.56654	-118.178	0.756	-0.769	1.965	n/a	n/a	900	10.1	KOI-6251

Table B.1. Continued.

Appendix B.2: SB2

Table B.2. SOPHIE RV of SB2 stars

$ \begin{array}{ c c c c c c c c c c c c c c c c c c c$	BJD	RV_A	$\sigma_{ m RV_A}$	RV _B	$\sigma_{ m RV_B}$	Texp	S/N	Target
$\begin{array}{c ccccccccccccccccccccccccccccccccccc$	UTC	[km.s ⁻¹]	$[km.s^{-1}]$	[km.s ⁻¹]	$[km.s^{-1}]$			
$\begin{array}{c ccccccccccccccccccccccccccccccccccc$	2456135.53044	-23.822	0.079			900	8.2	KOI-617
$\begin{array}{ c c c c c c c c c c c c c c c c c c c$	2456157.56114	-98.383	0.054	-27.082	0.087	1203	11.2	KOI-617
$\begin{array}{ c c c c c c c c c c c c c c c c c c c$	2456417.53120	-81.286	0.111	-45.061	0.175	1800	7.5	KOI-617
$\begin{array}{ c c c c c c c c c c c c c c c c c c c$	2456505.62902	-88.850	0.137	-37.426	0.216	892	7.2	KOI-617
$\begin{array}{ c c c c c c c c c c c c c c c c c c c$	2457130.55767	-40.401	0.061	16.009	0.061	600	15.2	KOI-969
$\begin{array}{c ccccccccccccccccccccccccccccccccccc$	2457136.58325	20.269	0.046	-44.876	0.046	600	20.0	KOI-969
$\begin{array}{c ccccccccccccccccccccccccccccccccccc$	2456037.62360	-31.872	0.280	33.111	0.301	600	10.9	KOI-1020
$\begin{array}{c ccccccccccccccccccccccccccccccccccc$	2456133.42558	58.992	0.178	-58.133	0.179	600	15.2	KOI-1020
$\begin{array}{c ccccccccccccccccccccccccccccccccccc$	2456403.63126	55.996	0.213	-55.466	0.227	722	12.8	KOI-1020
$\begin{array}{c ccccccccccccccccccccccccccccccccccc$	2456479.59507	-30.103		31.219				KOI-1020
$\begin{array}{ c c c c c c c c c c c c c c c c c c c$	2456483.58038			26.726				
$\begin{array}{ c c c c c c c c c c c c c c c c c c c$								
$\begin{array}{ c c c c c c c c c c c c c c c c c c c$	2456834.52666	-94.857	0.189	42.104	0.198	900	10.3	KOI-1227
$\begin{array}{ c c c c c c c c c c c c c c c c c c c$	2456857.40724	39.618	0.164	-93.650	0.163	900	11.4	KOI-1227
$\begin{array}{ c c c c c c c c c c c c c c c c c c c$	2456835.54707	-81.718	0.036	-133.251	0.104	900	14.9	KOI-1326
$\begin{array}{c ccccccccccccccccccccccccccccccccccc$	2456947.28215	-96.449	0.021	-116.074	0.061	900	22.1	KOI-1326
$\begin{array}{ c c c c c c c c c c c c c c c c c c c$				96.615				
$\begin{array}{ c c c c c c c c c c c c c c c c c c c$	2456536.52783	44.851	0.457	-78.112	2.185	900	13.2	KOI-1452
$\begin{array}{ c c c c c c c c c c c c c c c c c c c$	2456869.44719		0.025	15.038	0.074	1800		KOI-1645
$\begin{array}{ c c c c c c c c c c c c c c c c c c c$	2457136.60002	29.291	0.020	-28.778	0.054	1800	22.2	KOI-1645
$\begin{array}{ c c c c c c c c c c c c c c c c c c c$						1461		
$\begin{array}{ c c c c c c c c c c c c c c c c c c c$	2457134.54775	-12.842	0.047	-4.442	0.336	900	15.9	KOI-1784
2456866.46628-37.0450.103-39.2070.198360017.3KOI-36852456921.36820-26.4430.069-39.9770.132180015.5KOI-36852456865.54705-6.3650.13744.5661.1649007.6KOI-37212456868.54985-6.3240.142-44.9781.2129007.2KOI-37212456899.597015.2070.034-39.1590.352360025.8KOI-37822456901.490654.1770.036-37.5860.383360018.5KOI-37822457134.58593-14.4740.215-14.8422.25990016.9KOI-37842456870.53307-11.5410.05860.3730.091141312.2KOI-3784	2456863.55443		0.310	-27.211		900	8.3	KOI-3411
$\begin{array}{ c c c c c c c c c c c c c c c c c c c$	2457127.54342	22.934	0.113	-20.163	0.234	900	10.1	KOI-3411
2456865.54705-6.3650.13744.5661.1649007.6KOI-37212456868.54985-6.3240.142-44.9781.2129007.2KOI-37212456899.597015.2070.034-39.1590.352360025.8KOI-37822456901.490654.1770.036-37.5860.383360018.5KOI-37822457134.58593-14.4740.215-14.8422.25990016.9KOI-37822456870.53307-11.5410.05860.3730.091141312.2KOI-3784	2456866.46628	-37.045	0.103	-39.207	0.198	3600		KOI-3685
2456868.54985-6.3240.142-44.9781.2129007.2KOI-37212456899.597015.2070.034-39.1590.352360025.8KOI-37822456901.490654.1770.036-37.5860.383360018.5KOI-37822457134.58593-14.4740.215-14.8422.25990016.9KOI-37822456870.53307-11.5410.05860.3730.091141312.2KOI-3784	2456921.36820	-26.443	0.069	-39.977	0.132	1800	15.5	KOI-3685
2456899.59701 5.207 0.034 -39.159 0.352 3600 25.8 KOI-3782 2456901.49065 4.177 0.036 -37.586 0.383 3600 18.5 KOI-3782 2457134.58593 -14.474 0.215 -14.842 2.259 900 16.9 KOI-3782 2456870.53307 -11.541 0.058 60.373 0.091 1413 12.2 KOI-3784								
2456901.49065 4.177 0.036 -37.586 0.383 3600 18.5 KOI-3782 2457134.58593 -14.474 0.215 -14.842 2.259 900 16.9 KOI-3782 2456870.53307 -11.541 0.058 60.373 0.091 1413 12.2 KOI-3784	2456868.54985	-6.324	0.142	-44.978		900		KOI-3721
2457134.58593 -14.474 0.215 -14.842 2.259 900 16.9 KOI-3782 2456870.53307 -11.541 0.058 60.373 0.091 1413 12.2 KOI-3784	2456899.59701	5.207	0.034	-39.159	0.352	3600	25.8	KOI-3782
2456870.53307 -11.541 0.058 60.373 0.091 1413 12.2 KOI-3784	2456901.49065	4.177	0.036	-37.586	0.383	3600	18.5	KOI-3782
	2457134.58593	-14.474	0.215	-14.842	2.259			KOI-3782
	2457126.58315	42.270	0.058	3.386	0.090	900	11.6	KOI-3784
2456921.33864 -37.774 0.026 -56.733 0.114 1800 18.8 KOI-3811	2456921.33864	-37.774	0.026	-56.733	0.114		18.8	
2457126.60636 -52.312 0.044 -37.844 0.185 900 12.1 KOI-3811	2457126.60636	-52.312	0.044	-37.844	0.185	900	12.1	KOI-3811

BJD	RV _A	$\sigma_{ m RV_A}$	RV _B	$\sigma_{\rm RV_B}$	Texp	S/N	Target
2456866.55215	-14.997	0.058	11.012	0.144	1800	23.2	KOI-5034
2457126.62653	-15.893	0.064	11.879	0.150	900	18.1	KOI-5034
2456870.57093	25.866	0.054	-39.441	0.312	900	18.3	KOI-5436
2457134.57448	11.998	0.051	-18.892	0.299	600	20.4	KOI-5436
2456866.57423	15.505	0.083	-74.291	0.153	1614	11.5	KOI-5745
2456870.45789	-28.519	0.154	-25.960	0.288	1391	11.2	KOI-5745

Table B.2. Continued.

Appendix B.3: SB3

Table B.3. SOPHIE RV of SB3 stars

BJD	RV_A	$\sigma_{ m RV_A}$	RV _B	$\sigma_{\rm RV_B}$	RV _C	$\sigma_{ m RV_C}$	Texp	S/N	Target
UTC	$[km.s^{-1}]$	$[km.s^{-1}]$	[km.s ⁻¹]	$[km.s^{-1}]$	$[km.s^{-1}]$	$[km.s^{-1}]$	[s]		
2455831.45089	-25.950	3.499	-38.169	0.704	-15.931	1.115	58	21.4	KOI-976
2456476.48030	-21.515	2.643	-32.396	0.933	5.770	0.846	53	20.3	KOI-976
2456867.61988	0.601	0.039	-86.584	0.040	-46.114	0.136	900	18.1	KOI-5529
2457126.59385	-71.358	0.039	-12.303	0.040	-46.659	0.136	600	30.6	KOI-5529

Appendix C: SOPHIE data of the constant star HD185144

Table C.1. SOPHIE HE RV of the constant star HD185144 observed between2011 and 2015.

BJD	RV	σ_{RV}
UTC	[km.s ⁻¹]	$[km.s^{-1}]$
2455751.426130	26.7605	0.0008
2455751.427920	26.7614	0.0009
2455751.429690	26.7594	0.0009
	:	:
2457109.664570	26.7870	0.0013
2457110.660530	26.7785	0.0012
2457112.642380	26.7730	0.0008