Precision Diboson Observables for the LHC

Christopher Frye,^a Marat Freytsis,^{a,b} Jakub Scholtz^a and Matthew J. Strassler^a

^aDepartment of Physics, Harvard University, Cambridge, MA 02138

E-mail: frye@physics.harvard.edu, freytsis@uoregon.edu, jscholtz@physics.harvard.edu, strassler@physics.harvard.edu

ABSTRACT: Motivated by the restoration of $SU(2) \times U(1)$ at high energy, we suggest that certain ratios of diboson differential cross sections can be used as high-precision observables at the LHC. We rewrite leading-order diboson partonic cross sections in a form that makes their $SU(2) \times U(1)$ and custodial SU(2) structure more explicit than in previous literature, and identify important aspects of this structure that survive even in hadronic cross sections. We then focus on higher-order corrections to ratios of $\gamma\gamma$, $Z\gamma$ and ZZ processes, including full next-to-leading-order corrections and gg initial-state contributions, and argue that these ratios can likely be predicted to better than 5%, which should make them useful in searches for new phenomena. The ratio of $Z\gamma$ to $\gamma\gamma$ is especially promising in the near term, due to large rates and to exceptional cancellations of QCD-related uncertainties. We argue that electroweak corrections are moderate in size, have small uncertainties, and can potentially be observed in these ratios in the long run.

^bInstitute for Theoretical Science, University of Oregon, Eugene, OR 97403

Contents

1	Intr	roduction	1	
2	Exe	cutive summary	3	
3	The story at leading order			
	3.1	High energy limit	7	
	3.2	Squared amplitudes	8	
	3.3	Partonic cross sections at high energies	9	
		$3.3.1 \gamma \gamma, Z \gamma, Z Z$	10	
		$3.3.2 W^{\pm}\gamma, W^{\pm}Z$	10	
		$3.3.3 W^-W^+$	12	
	3.4	Convolution with PDFs	13	
	3.5	Ratio observables	15	
	3.6	Limitations of finite statistics	19	
4	Beyond leading order for $\gamma\gamma$, $Z\gamma$, ZZ			
	4.1	Choices of observable and of cuts	22	
	4.2	NLO QCD corrections	24	
	4.3	NNLO QCD corrections	26	
	4.4	Partial cancellation of PDF and scale uncertainties	29	
	4.5	EW corrections	33	
		4.5.1 Sudakov enhancements	33	
		4.5.2 Proper choice of EW scales for on-shell external photons	35	
5	6 Additional practical considerations			
	5.1	Photon isolation	36	
	5.2	Z decay and lepton isolation	39	

6	Discussion and summary					
	6.1	6.1 Uncertainty budget				
	6.2	Final	comments	43		
		6.2.1	General reflections on our methods	43		
		6.2.2	Other Z decays	44		
		6.2.3	Applications of the R_1 ratios	44		
		6.2.4	Prospects for the other ratios	45		
\mathbf{A}	Par	tonic o	liboson cross sections with mass corrections	46		
В	3 On the approximations used in $gg \to VV$ estimates 4					
\mathbf{C}	C Further discussion of NNLO K factors 49					

1 Introduction

With no signs as yet of physics beyond the Standard Model (SM), it is essential that measurements at the Large Hadron Collider (LHC) become increasingly precise in the coming years, allowing tests of new SM effects and leading to greater sensitivity to subtle non-SM phenomena. In many cases the limiting factor is a lack of confidence in theoretical calculations, so it is particularly important to find more examples of measurable quantities that are widely agreed to have small theoretical uncertainties.

In this paper we consider production of pairs of electroweak (EW) bosons, collectively referred to as "diboson processes" or $pp \to V_1V_2$, where $V_i = \gamma, W^{\pm}, Z$, which have by now been an object of study for almost four decades [1–17]. These processes have been measured individually by the ATLAS and CMS collaborations [18–29]. Our goal here is to consider combinations of these measurements.

In the SM the EW bosons originate from a triplet and singlet of $SU(2) \times U(1)$, becoming massive and mixing after EW symmetry breaking. But at the high energies accessible to the LHC, the symmetry breaking effects are moderated, and one might imagine the underlying $SU(2) \times U(1)$ structure might more directly relate diboson processes to one another. It turns out that although this naive expectation is not automatically satisfied, there are nevertheless some elegant and interesting relations.

In this paper we identify numerous independent ratios of diboson measurements that are special at tree level and that offer moderate to excellent potential for both high-precision predictions and high-precision measurements. These ratios, in contrast to the differential cross sections themselves, are flat or slowly-varying as functions of p_T (and other kinematic variables), making them stable against certain experimental problems. Moreover, we expect that many of them receive controllable QCD corrections, especially at high p_T . Electroweak corrections are expected to be important at the 10–20% level, and may be visible in these ratios, without clutter from large QCD uncertainties. Since the uncertainties on these EW corrections will be small after ongoing calculations are completed, the ratios potentially also offer sensitivity to high-energy beyond-the-Standard-Model (BSM) phenomena. These would include BSM corrections to triple-gauge-boson vertices and broad diboson resonances, though we do not investigate this issue carefully here.

To illustrate these features, we will perform a detailed study of three related ratios, each of which has a different pattern of uncertainties, though only two of the central values are independent. We will show that their special properties survive to higher order, though with an interesting array of subtleties. Specifically we will consider $d\sigma/d\bar{m}_T$ for $\gamma\gamma$, $Z\gamma$ and ZZ at next-to-leading order (NLO), where \bar{m}_T is the average transverse mass of the two vector bosons:

$$\bar{m}_T = \frac{1}{2} \left(\sqrt{p_{T,1}^2 + m_1^2} + \sqrt{p_{T,2}^2 + m_2^2} \right).$$
 (1.1)

We will discuss issues arising at NNLO, and include the gg-initiated loop contribution explicitly. We will give evidence that a number of uncertainties are reduced by taking the various ratios of these three processes, and also argue that experimental technicalities do not interfere with the measurements. The effect of higher-order corrections on our other observables will be studied elsewhere.

The use of ratios of measurements to reduce theoretical and experimental errors has a long history, with perhaps the most famous and successful in particle physics involving the measurements of $R_{\rm had} = \sigma(e^+e^- \to {\rm hadrons})/\sigma(e^+e^- \to \mu^+\mu^-)$ in the early 1970s. In the study of hadronic decay processes, ratios have long been used to reduce systematic uncertainties from higher-order and non-perturbative corrections (see ref. [30] and references therein). These methods have seen continuing use at the LHC, and similar approaches have been extended to the study of Higgs decays in order to better constrain its properties [31–33].

Ratios of production cross sections at hadron colliders have seen more limited use due to the more complex initial state. At the LHC in particular, the use of $d\sigma(\gamma + nj)$ to calibrate the process $d\sigma(Z + nj)$, an irreducible background for many BSM searches, has been investigated at leading order (LO) for n = 1 [34] and NLO for n = 2 and 3 [35, 36], and implemented in an analysis by the CMS collaboration [37]. Similar studies have been carried out for ratios of Z and W^{\pm} processes [38]. Moreover, data comparing Z to γ production has recently been shown to be in good agreement with theoretical predictions [39], and ratios of single-boson production cross sections have been measured [40, 41], primarily to aid with fits for parton distribution functions. Searches for new colored states in ratios of multijet processes have been proposed in ref. [42], while the gradual ramp-up of beam energies at the LHC has also motivated looking at total cross sections of individual processes across a

range of energies [43]. More recently it has been argued that a very precise measurement of the top quark Yukawa can be obtained from the ratio of $t\bar{t}h$ to $t\bar{t}Z$ production [44].

2 Executive summary

The restoration of $SU(2) \times U(1)$ well above m_Z , along with some happy accidents, leads to some interesting relations among the various diboson partonic differential cross sections. These are obscured once the partonic processes are convolved with parton distribution functions (PDFs), and are affected by experimental realities that impact photons, Ws and Zs differently. Nevertheless, at LO we find numerous ratios of differential cross sections for LHC diboson production that have the potential to be interesting observables.

In section 3 below, we investigate possible diboson variables at LO. We show that diboson processes naturally divide up into three classes:

(1)
$$\gamma \gamma, Z \gamma, Z Z,$$
 (2) $W^{\pm} \gamma, W^{\pm} Z,$ (3) $W^{+} W^{-}.$ (2.1)

(We do not consider same-sign $W^{\pm}W^{\pm}$ processes here since extra jets must accompany them.) Each of the first two classes is self-contained, and observables can be built by taking ratios of various differential cross sections. The W^+W^- process can be related to linear combinations of processes in the first two classes, but is more complicated theoretically.

Our observables involve differential cross sections for V_1V_2 production binned in various kinematic variables, which we loosely denote $\sigma(V_1V_2)$ here for brevity. We are interested in symmetric and antisymmetric combinations σ_S and σ_A ; here the asymmetry is taken with respect to reversing the relative pseudorapidity $\Delta \eta \equiv \eta_1 - \eta_2$ of the two bosons, signed relative to their longitudinal boost direction. (That is, events are weighted by $\text{sign}(y_{12}\Delta\eta)$, where $y_{12} \approx \frac{1}{2}(\eta_1 + \eta_2)$ is the diboson rapidity. See section 3.4 for more details.) We propose that the following ratios are of interest:¹

•
$$R_{1a} = \frac{\sigma_S(Z\gamma)}{\sigma_S(\gamma\gamma)}, \quad R_{1b} = \frac{\sigma_S(ZZ)}{\sigma_S(\gamma\gamma)}, \quad R_{1c} = \frac{\sigma_S(ZZ)}{\sigma_S(Z\gamma)},$$

• $C_{2a} = \frac{\sigma_S(W^+\gamma)}{\sigma_S(W^-\gamma)}, \quad C_{2b} = \frac{\sigma_S(W^+Z)}{\sigma_S(W^-Z)}, \quad D_{2a} = \frac{\sigma_A(W^+\gamma)}{\sigma_A(W^-\gamma)}, \quad D_{2b} = \frac{\sigma_A(W^+Z)}{\sigma_A(W^-Z)},$
 $R_2^{\pm} = \frac{\sigma_S(W^{\pm}Z)}{\sigma_S(W^{\pm}\gamma)}, \quad A_2^{\pm} = \frac{\sigma_A(W^{\pm}Z)}{\sigma_A(W^{\pm}\gamma)},$
• $R_3 = \frac{\sigma_S(W^+W^-)}{\sigma_S(V_1^0V_2^0)}, \quad A_3 = \frac{\sigma_A(W^+W^-)}{\sigma_A(W^-V^0)},$ (2.2)

where V^0 denotes Z or γ , and $\sigma_A(WV^0)$ is some linear combination of $\sigma_A(W^+V^0)$ and $\sigma_A(W^-V^0)$. See section 3.5 for a more precise discussion of R_3 and R_3 .

¹Although the central values of these observables are not all independent — for instance $R_{1c} = R_{1b}/R_{1a}$, $R_2^+/R_2^- = C_{2b}/C_{2a}$, $A_2^+/A_2^- = D_{2b}/D_{2a}$ — the pattern of theoretical and statistical uncertainties is different for each ratio

In figures 3–6 of section 3.5, these ratios, calculated at LO and binned in \hat{s} , are shown. All of the ratios are slowly varying, and each has its own special features. Observables R_{1a} , R_2^{\pm} , and A_2^{\pm} are, to first approximation, independent of the PDFs (and hence have very small PDF uncertainties). At LO they depend only on ratios of SM couplings and charges, from which we learn R_{1a} is nearly constant, $R_2^+ \approx R_2^-$, and $A_2^{\pm} \approx -1$. By contrast, observables R_{1b} , R_{1c} , C_{2a} , C_{2b} , D_{2a} , D_{2b} are dominated by the difference between up and down PDFs; all SM couplings cancel in the C_2 and D_2 ratios. Observables R_3 and A_3 are more complex.

These observables are simplest for $\sqrt{\hat{s}} \gg 2m_Z$ or $\bar{m}_T \gg m_Z$, where the difference between the massless γ and the massive W,Z is of diminished importance. But as discussed in section 3.6, the low production rates for diboson processes at these high scales, and the low branching fraction for $Z \to \text{leptons}$, gives our observables relatively large statistical uncertainties, potentially negating the value of their low theoretical uncertainties. (In this paper we will only consider leptonic decays of Ws and Zs, though we briefly discuss other options in section 6.2.) At 300 fb⁻¹, the R_{1a} , C_{2a} and R_3 observables can be measured in multiple bins with 5% statistical uncertainties. This is comparable to the theoretical uncertainties that we will claim below. The variables R_2^{\pm} and D_{2a} can only be measured in a single bin, making them only marginally useful. At 3000 fb⁻¹, it appears all the variables are potentially useful excepting only D_{2b} and A_2^- , and with A_2^+ marginal.

In section 4, we study the simplest of these observables, the R_1 ratios, beyond LO. As described in section 4.1, we choose our cuts and our observable carefully to avoid strong jet vetoes, problematic kinematic regions with very large K factors, etc.; see table 3 and table 5 below. We also include gg production, formally NNLO but numerically important. To fix its normalization, we use the fact that the dominant correction to $gg \to \gamma \gamma$ at the next order is known [45]. We also use this to normalize the other $gg \to V_1^0 V_2^0$ processes.²

In section 4.2, we show that many NLO QCD corrections do cancel in these ratios, except for the region where a final-state jet is collinear with a vector boson. There the photon has a collinear singularity which must be regulated with, e.g., a fragmentation function, while the Z singularity is regulated by its mass. Although the ratios shift significantly in this region, we argue in section 5.1 that use of a "staircase" isolation method, as in ref. [47, 48], leaves small theoretical uncertainties. We also show in section 4.3 that $gg \to V_1^0 V_2^0$ causes shifts in the ratios as large as 5–20% at low \bar{m}_T , due in part to an interesting accidental cancellation in $gg \to Z\gamma$, though these effects are reduced at high \bar{m}_T . Moreover, we argue that the uncertainties on these shifts are small. We also discuss other known NNLO effects on our ratios. Finally, we find in section 4.4 that certain other QCD theoretical uncertainties — PDF uncertainties and scale uncertainties in particular — do largely cancel, especially for R_{1a} .

These statements are summarized in figure 1. To explain this figure, let us focus first on

²As this paper was nearing completion, a calculation for $gg \to ZZ$ analogous to ref. [45] appeared in ref. [46]. Our normalization estimate appears to agree with their results.

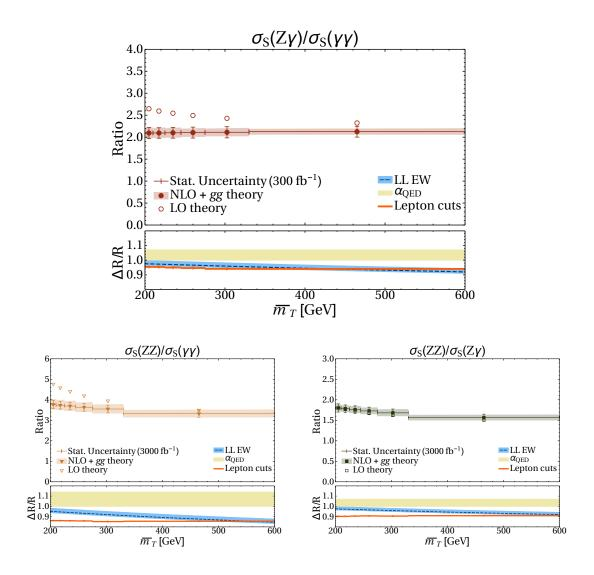


Figure 1: (Top) $R_{1a} = \sigma_S(Z\gamma)/\sigma_S(\gamma\gamma)$. (Left) $R_{1b} = \sigma_S(ZZ)/\sigma_S(\gamma\gamma)$. (Right) $R_{1c} = \sigma_S(ZZ)/\sigma_S(Z\gamma)$. The solid symbols represent our NLO (+ NNLO gg) theoretical prediction. Their error bars indicate the expected statistical uncertainties after 300 (3000) fb⁻¹ for R_{1a} (R_{1b} and R_{1c}). The shaded band around these points represents our estimate of QCD theory uncertainties; see text for important details. The corresponding LO theory prediction is given in open symbols. (By chance, higher-order corrections to R_{1c} nearly cancel.) The bottom plot for each ratio shows the expected fractional correction (relative to unity) from additional non-QCD corrections: an orange solid line for the effect of $Z \to \ell\ell$ decays on the experimental measurement, a blue dashed line for an estimate of the effect of electroweak Sudakov logarithms, with a band indicating its uncertainty, and a horizontal band for the uncertainty from the undetermined choice of $\alpha_{\rm QED}$.

the top plot, which shows results for R_{1a} , the ratio of $Z\gamma$ to $\gamma\gamma$ differential cross sections with respect to \bar{m}_T , obtained for the 13 TeV LHC. The upper portion of the plot shows the ratio R_{1a} as would be measured in 6 bins of 5–6% statistical uncertainty; the last bin

includes events with \bar{m}_T extending up to the kinematic limit. The open circles indicate a LO prediction, while the closed circles are our result including NLO and gg-initiated production. The dominant corrections are driven by the gluon PDF, and decrease with \bar{m}_T . The error bars on the closed circles indicate the expected statistical errors at 300 fb⁻¹. The shaded band indicates the theoretical uncertainties mentioned in the previous paragraphs, itemized in table 6 of section 6 and with all uncertainties combined linearly, except for PDF extraction uncertainties which are combined in quadrature with the others. This combination gives a conservative estimate of known uncertainties.

We emphasize that we have not proven it impossible for additional *unknown* sources at NNLO to shift the ratios' central values by larger amounts than our uncertainty estimates. Although we believe we identified all obvious effects that do not cancel in ratios, and have either included them or estimated our uncertainties from not including them, we cannot demonstrate this directly. Only the complete NNLO calculations, for which code is not yet public, will confirm that there are no additional subtleties.

The lower portion of the plot shows estimates of three sources of additional corrections and their uncertainties, expressed as a relative shift of the ratio; (i.e. 1.05 indicates an upward shift of 5% on the ratio.) First, as discussed in section 4.5.1, leading-log EW corrections only partially cancel in the R_1 ratios. At high \bar{m}_T Sudakov logarithmic effects will dominate and can be roughly estimated using the soft-collinear approximation, as studied in ref. [49]. The effect on R_{1a} arises as a difference between the Z and γ jet functions, and is of order 5–10% at high \bar{m}_T , though this is probably an overestimate. We show this estimate by plotting the effect on our ratios of the calculation of ref. [49] as a blue dashed line, along with an estimate of its uncertainty band as a shaded blue region. At low \bar{m}_T a finite correction, still relatively small, may make the true EW shift of R_{1a} somewhat larger than indicated by our blue band — see [50, 51], although their cuts are significantly different from ours. Nevertheless, and more importantly, our uncertainty band is conservative. The band correctly shows the dominant uncertainty at high \bar{m}_T , from matching the resummed and fixed-order calculations. At small \bar{m}_T the leading uncertainty, from scale variation of the EW couplings, is smaller than the band.

Second, the tan horizontal shaded bar represents an unresolved disagreement in the community, discussed in section 4.5.2, regarding the choice of scale μ for evaluating $\alpha_{\rm QED}$ when an on-shell photon is emitted in a hadronic setting. The difference between using $\mu = 0$ and $\mu = m_Z$ — for each observable, an overall shift of all the bins by a nearly equal amount — is indicated by this bar. This issue is temporary; the uncertainty will be eliminated once the controversy is settled.

Third, we have chosen to show our results in the upper portion of the figure without including effects from Z decays to leptons. That is, in the figure we applied cuts on the vector bosons but ignored the finite Z width and the kinematic and isolation cuts that must be imposed on the leptons. As we study in section 5.2, these effects, shown as an orange solid line in the lower portion of the figure, do materially change the ratios at the

 $\sim 5-15\%$ level, but with very low uncertainty.

In the other two plots of figure 1, we show similar results for R_{1b} and R_{1c} , but at 3000 fb⁻¹. The increased integrated luminosity is required in order to obtain small statistical errors, because of the small branching fraction of ZZ to four leptons. Both QCD and EW corrections to R_{1b} are larger because the differences between Z and γ contribute twice.

We see from figure 1 that the variables R_{1a} , R_{1b} and R_{1c} are nearly flat in \bar{m}_T , are potentially predictable at better than 5%, and are measurable in several bins (using only leptonic Z decays) at the ~ 5 -6% level with 300, 3000 and 3000 fb⁻¹ respectively. Corrections to the LO prediction are moderate at low \bar{m}_T and decrease with \bar{m}_T . (In R_{1c} the prediction at higher-order is nearly the same as at LO, due to an accidental cancellation between the gg contribution and other corrections.) Moreover, at 3000 fb⁻¹ the R_{1a} ratio can be measured using tens of bins (the precise number depending on \bar{m}_T resolution) with the highest bin starting above 600 GeV, nearly double what is possible at 300 fb⁻¹.

At this level of precision, these ratios are potentially sensitive both to interesting soft-collinear EW corrections and to BSM phenomena. We are optimistic that other variables in our list will prove comparably useful, though this remains to be shown in future work.

3 The story at leading order

We begin with a study of diboson processes at tree level, which were first computed at this order almost four decades ago [1–3]. In the form originally presented, the underlying broken gauge and custodial symmetries were not manifest. Making these more explicit, we identify ratios of particular interest. As we will see, each ratio has its own unique features, strengths and weaknesses, even at leading order. We will study these features first at the partonic level, where the $SU(2) \times U(1)$ structure of the rates is most clear. We then use this structure as a guide to construct our ratio observables. Finally we show and explain the behavior of these ratios in proton-proton collisions at 13 TeV. We conclude this section with a short discussion of the statistical uncertainties on these variables at 300 and 3000 fb⁻¹ at 13 TeV.

3.1 High energy limit

Well above the scale of EW symmetry breaking, we may rewrite the SM EW bosons W^{\pm}, Z, γ as the triplet w^{\pm}, w^3 and singlet x of massless gauge bosons of $SU(2) \times U(1)$, along with the Goldstone scalars ϕ^{\pm}, ϕ^3 . (We use lowercase letters for massless gauge bosons and capital letters for the mass eigenstates.) One basis for the massless diboson states consists, up to normalizations, of $SU(2) \times U(1)$ singlets and triplets:

$$xx_1 \equiv xx : |xx\rangle$$
, (3.1)

$$wx_3 \equiv wx: |w^+x\rangle, |w^3x\rangle, |w^-x\rangle,$$
 (3.2)

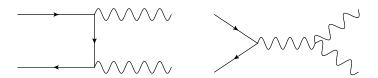


Figure 2: At leading order, diboson processes proceed from $q\bar{q}$ initial states. The t, u channels (left) and the s channel (right) contribute only to particular amplitudes under $SU(2) \times U(1)$.

$$ww_1: |w^+w^-\rangle + |w^-w^+\rangle - |w^3w^3\rangle$$
, (3.3)

$$ww_3: |w^+w^3\rangle - |w^3w^+\rangle, |w^+w^-\rangle - |w^-w^+\rangle, |w^3w^-\rangle - |w^-w^3\rangle.$$
 (3.4)

There are also quintet ww states, such as W^+W^+ , but they require two final-state jets at LO, whereas we will focus on production with no jets at LO. This means we only deal at LO with three SU(2)-singlet $q\bar{q}$ initial states

$$|u_R \bar{u}_R\rangle$$
, $|d_R \bar{d}_R\rangle$, $|u_L \bar{u}_L\rangle - |d_L \bar{d}_L\rangle$, (3.5)

and the triplet of states

$$\{|u_L\bar{d}_L\rangle\ , \quad |u_L\bar{u}_L\rangle + |d_L\bar{d}_L\rangle\ , \quad |d_L\bar{u}_L\rangle\}\ .$$
 (3.6)

Production rates at LO involve s-, t-, u-channel Feynman diagrams; see figure 2. The s-channel diagram, with an f^{abc} symbol, only contributes for ww_3 states. Because of this, the LO production rates for xx, wx, and ww_1 are proportional, differing only in the coupling constants.

This suggests that symmetries should exist among the observable cross sections of interest $\sigma(pp \to V_1V_2)$. To determine the implications more precisely, we must take into account the production of scalars (e.g., the ϕ^3 inside Z), the interference between different channels (e.g., since $W^-\gamma$ is a superposition of wx and ww_3), and the convolution with PDFs.

Since the quark-scalar couplings are proportional to quark masses, we can neglect scalar production in the t- and u-channel diagrams, so the scalars contribute only to triplet processes. When final-state scalars do contribute, they do so in the spin-sum of squared helicity-amplitudes, so there are no associated interference effects.

3.2 Squared amplitudes

The production of dibosons in the limit in which their masses can be neglected can be written in a simple form. We will denote the coupling-stripped LO singlet-, triplet- and scalar amplitudes by

$$a_1 \propto \mathcal{M}(xx) \propto \mathcal{M}(wx) \propto \mathcal{M}(ww_1),$$
 (3.7)

$$a_3 \propto \mathcal{M}(ww_3)$$
, (3.8)

$$a_{\phi} \propto \mathcal{M}(\phi \phi)$$
, (3.9)

in a notation which corresponds to eqs. (3.1)–(3.4). In these schematic definitions, we leave polarizations implicit since we will always compute spin-averaged cross sections. The three amplitudes in the first line are all proportional, and this continues to hold when one includes NLO QCD corrections but not NLO EW corrections.³

In the high energy limit, the partonic cross sections of interest $d\hat{\sigma}(q\bar{q} \to V_1V_2)$ are quadratic in the a_i s. The products of a_i s that are relevant for diboson production include⁴

$$|a_1|^2 = \frac{\hat{t}}{\hat{u}} + \frac{\hat{u}}{\hat{t}},\tag{3.10}$$

$$(a_1 a_3) = \left(\frac{\hat{t} - \hat{u}}{2\hat{s}}\right) + \frac{1}{4} \left(\frac{\hat{t}}{\hat{u}} - \frac{\hat{u}}{\hat{t}}\right), \tag{3.11}$$

$$|a_3|^2 = \frac{\hat{t}\hat{u}}{4\hat{s}^2} - \frac{1}{8} + \frac{1}{32} \left(\frac{\hat{t}}{\hat{u}} + \frac{\hat{u}}{\hat{t}} \right) , \qquad (3.12)$$

$$|a_{\phi}|^2 = \frac{\hat{t}\hat{u}}{4\hat{s}^2} \,. \tag{3.13}$$

Here, (a_1a_3) is shorthand for $\operatorname{Re}(a_1^{\star}a_3)$. The a_i amplitudes transform simply under $\hat{t} \leftrightarrow \hat{u}$ exchange:

$$a_1(\hat{t}, \hat{u}) = a_1(\hat{u}, \hat{t}), \qquad a_3(\hat{t}, \hat{u}) = -a_3(\hat{u}, \hat{t}), \qquad |a_{\phi}(\hat{t}, \hat{u})| = |a_{\phi}(\hat{u}, \hat{t})|.$$
 (3.14)

These properties of a_1 and a_3 , required by Bose statistics and by the fact that ww_1 (ww_3) is symmetric (antisymmetric) in the two ws,⁵ explain why in eqs. (3.10)–(3.13) only (a_1a_3) is antisymmetric under $\hat{t} \leftrightarrow \hat{u}$.

The $\hat{t} \leftrightarrow \hat{u}$ symmetry properties of the a_i s play an important role in what follows. These are forward-backward symmetries, since swapping $\hat{t} \leftrightarrow \hat{u}$ in a $q\bar{q} \to V_1V_2$ event reverses the sign of $\eta_1 - \eta_2$, with η defined relative to the q's momentum direction. In what follows, we will use $d\hat{\sigma}_S$ ($d\hat{\sigma}_A$) to denote $\hat{t} \leftrightarrow \hat{u}$ symmetrized (antisymmetrized) partonic differential cross sections. We will discuss symmetric and antisymmetric hadronic cross sections σ_S , σ_A in section 3.4.

One important consequence of eq. (3.14) is that a_3 vanishes at $\hat{t} = \hat{u}$, that is, at center-of-mass-frame (CM) scattering angle $\theta = \pi/2$. This "radiation zero" has an important impact on the diboson processes.

3.3 Partonic cross sections at high energies

Next we write the partonic cross sections for the production of physical dibosons V_1V_2 , ignoring mass corrections of order m_Z^2/p_T^2 . Our formulas are written in terms of the a_i s

³For instance, a virtual w can attach to the final-state lines in $\mathcal{M}(ww_1)$ but not in $\mathcal{M}(xx)$.

⁴These expressions can be extracted from the high-energy limit of the partonic rates in Eqs. (A.1)–(A.6) below, which were computed in refs. [1–3].

⁵Notice that NLO EW corrections break the $\hat{t} \leftrightarrow \hat{u}$ symmetry of $\mathcal{M}(wx)$ since a virtual w can attach to the final-state w line but not to the x line.

given in eqs. (3.10)–(3.13), making various relations among the cross sections manifest and motivating the ratio observables mentioned in section 2.

The full formulas including $O(m_Z^2/p_T^2)$ terms are given in Appendix A. There we define \mathcal{A}_i s as straightforward generalizations of the a_i s including mass corrections. These corrections are subleading in the region of phase space we study in this paper compared to certain QCD corrections, and they introduce no uncertainties. We include them in our numerical results, but have no need to discuss them further. In fact a few useful relations, such as eqs. (3.22)–(3.23), are unaffected by the boson masses.

3.3.1 $\gamma\gamma$, $Z\gamma$, ZZ

Writing $c_W = \cos \theta_W$ and $s_W = \sin \theta_W$, we have

$$\gamma = c_W \, x + s_W \, w^3 \,, \tag{3.15}$$

$$Z = c_W w^3 - s_W x \,, \tag{3.16}$$

and Z also contains the scalar ϕ^3 . Pairs of photons and Zs can be produced in xx, w^3x , and w^3w^3 channels. Since w^3w^3 is orthogonal to the ww_3 states, the production rates in this sector are all proportional to $|a_1|^2$; see eq. (3.7). Inserting the appropriate coupling constants and writing $V^0 = \gamma, Z$, we have

$$\frac{d\hat{\sigma}}{d\hat{t}}(q\bar{q}\to V_1^0 V_2^0) = \frac{C_{12}^q}{\hat{s}^2} |a_1|^2, \qquad (3.17)$$

where

$$C_{\gamma\gamma}^{q} = \frac{1}{2} \frac{\pi \alpha_2^2 s_W^4}{N_c} 2Q^4, \tag{3.18}$$

$$C_{Z\gamma}^{q} = \frac{\pi \alpha_{2}^{2} s_{W}^{2} c_{W}^{2}}{N_{c}} \left(L^{2} Q^{2} + R^{2} Q^{2} \right) , \qquad (3.19)$$

$$C_{ZZ}^{q} = \frac{1}{2} \frac{\pi \alpha_{2}^{2} c_{W}^{4}}{N_{c}} \left(L^{4} + R^{4} \right) . \tag{3.20}$$

Here, a symmetry factor of 1/2 has been included for identical particles, α_2 is the SU(2) coupling of the SM, $Q = T_3 + Y$ is the electric charge of quark q, and

$$L = T_3 - Y_L t_W^2, R = -Y_R t_W^2, (3.21)$$

with $t_W = s_W/c_W$. The $O(m_Z^2/p_T^2)$ corrections to eq. (3.17) are given in Appendix A. Each partonic rate in this sector is forward-backward symmetric, so $d\hat{\sigma}_A(V_1^0V_2^0) = 0$ (though NLO EW corrections give a non-zero $d\hat{\sigma}_A(Z\gamma)$.)

3.3.2 $W^{\pm}\gamma, W^{\pm}Z$

We begin this section by discussing relations among W^+V^0 and W^-V^0 rates. Since W^+V^0 and W^-V^0 production are related by CP, which takes $u\bar{d} \to W^+V^0$ into $d\bar{u} \to V^0W^-$, we

have (in the notation of section 3.2)

$$d\hat{\sigma}_S(u\bar{d} \to W^+V^0) = d\hat{\sigma}_S(d\bar{u} \to W^-V^0), \qquad (3.22)$$

$$d\hat{\sigma}_A(u\bar{d} \to W^+V^0) = -d\hat{\sigma}_A(d\bar{u} \to W^-V^0).$$
 (3.23)

Next we write down the partonic cross sections for producing $W^{\pm}V^{0}$. These arise from $w^{\pm}w^{3}$ and $w^{\pm}x$ and involve both a_{1} and a_{3} , as seen from eqs. (3.2)–(3.4) and (3.7)–(3.9). Scalar production a_{ϕ} also appears in $W^{\pm}Z$. In particular,

$$\frac{d\hat{\sigma}}{d\hat{t}}(q\bar{q}' \to W^{\pm}\gamma) = \frac{\pi |V_{ud}|^2 \alpha_2^2 s_W^2}{N_c \,\hat{s}^2} \left[\frac{Y_L^2}{2} |a_1|^2 \pm 2Y_L(a_1 a_3) + 4|a_3|^2 \right] \,, \tag{3.24}$$

$$\frac{d\hat{\sigma}}{d\hat{t}}(q\bar{q}' \to W^{\pm}Z) = \frac{\pi |V_{ud}|^2 \alpha_2^2}{N_c \,\hat{s}^2} \left[\frac{s_W^2 t_W^2 Y_L^2}{2} |a_1|^2 \mp 2s_W^2 Y_L(a_1 a_3) + 4c_W^2 |a_3|^2 + \frac{1}{2} |a_{\phi}|^2 \right], \tag{3.25}$$

where $q\bar{q}'$ is $u\bar{d}$ $(d\bar{u})$ for W^+V^0 (W^-V^0) . The $O(m_Z^2/p_T^2)$ terms in these rates are given in Appendix A. As seen from eq. (3.14), these formulas obey eqs. (3.22)–(3.23).

Next we compare $W^{\pm}\gamma$ to $W^{\pm}Z$. Notice that the forward-backward antisymmetric terms in these two rates, those proportional to $Y_L(a_1a_3)$, are equal but opposite:

$$d\hat{\sigma}_A(W^{\pm}\gamma) = -d\hat{\sigma}_A(W^{\pm}Z). \tag{3.26}$$

These asymmetries arise from the interference between $w^{\pm}w^{3}$ and $w^{\pm}x$ production, a cross term that carries opposite sign for the photon versus the Z; see eqs. (3.15)–(3.16). Alternatively, completeness requires that in the high energy limit,

$$d\hat{\sigma}(W^{\pm}\gamma) + d\hat{\sigma}(W^{\pm}Z) = d\hat{\sigma}(w^{\pm}x) + d\hat{\sigma}(w^{\pm}w^{3}) + d\hat{\sigma}(\phi^{\pm}\phi^{3}) . \tag{3.27}$$

Since the three terms on the right hand side are respectively proportional to $|a_1|^2$, $|a_3|^2$ and $|a_{\phi}|^2$, which are forward-backward symmetric, eq. (3.26) follows.

The forward-backward symmetric rates in this sector can be read from eqs. (3.24) and (3.25) by omitting the (a_1a_3) terms. Because of the smallness of $Y_L^2 = 1/36$ and the relative factor of $(8 c_W)^{-1}$ suppressing $|a_{\phi}|^2$, the $|a_3|^2$ terms naively dominate the cross sections, leading to a ratio $d\hat{\sigma}_S(W^+\gamma)/d\hat{\sigma}_S(W^+Z)$ of $t_W^2 \approx 0.29$.

However, there is a small subtlety with this estimate. We noted earlier that a_3 , antisymmetric under $\hat{t} \leftrightarrow \hat{u}$, has a radiation zero.⁶ Nonetheless, the coefficients of $|a_1|^2$ and $|a_{\phi}|^2$ are small, so this zero is only important very close to $\theta \sim \pi/2$. Moreover, by chance, the ratio of $d\hat{\sigma}_S(W^+\gamma)$ to $d\hat{\sigma}_S(W^+Z)$ is 0.19 at $\theta = \pi/2$, protecting the naive estimate of t_W^2 from a large correction. We will say more about this in section 3.5.

⁶This radiation zero of a_3 combines with a_1 to give the famous tree-level $f\bar{f}' \to W\gamma$ radiation zero [3], at an angle that depends on the electric charge of f.

3.3.3 W^-W^+

The partonic amplitude for producing transversely-polarized W^-W^+ is a linear combination of a_1 and a_3 in the high-energy limit. One must also include the contribution a_{ϕ} from scalars $\phi^-\phi^+$, which are produced through an \hat{s} -channel w^3 or x in $q_L\bar{q}_L$ -initiated processes, or through an \hat{s} -channel x from $q_R\bar{q}_R$.

In the high energy limit, the partonic cross sections are

$$\frac{d\hat{\sigma}}{d\hat{t}}(q\bar{q} \to W^-W^+) = \frac{\pi\alpha_2^2}{N_c\hat{s}^2} \left\{ \frac{1}{16}|a_1|^2 \pm \frac{1}{2}(a_1a_3) + 2|a_3|^2 + \left[(t_W^2 Y_R)^2 + (t_W^2 Y_L + T_3)^2 \right] |a_\phi|^2 \right\}, \quad (3.28)$$

where the upper (lower) sign holds for u-type (d-type) quarks. Here T_3, Y_L, Y_R are the quantum numbers of quark q. Note that the forward-backward symmetric rates for transversely polarized W^-W^+ are the same in $u\bar{u}$ and $d\bar{d}$ channels, while the forward-backward antisymmetric rates are equal and opposite; that is,

$$d\hat{\sigma}_S(u\bar{u} \to W_T^- W_T^+) = d\hat{\sigma}_S(d\bar{d} \to W_T^- W_T^+), \qquad (3.29)$$

$$d\hat{\sigma}_A(u\bar{u} \to W_T^- W_T^+) = -d\hat{\sigma}_A(d\bar{d} \to W_T^- W_T^+).$$
 (3.30)

These relations are a consequence of G-parity (charge conjugation C followed by a rotation by π around the second isospin axis) which takes $u\bar{u} \to w^-w^+$ into $d\bar{d} \to w^+w^-$. Indeed, high energy production of $W_T^-W_T^+$ (which in our notation is equivalent to w^-w^+) proceeds at LO only through SU(2) interactions, which respect G-parity. Alternatively one can derive eqs. (3.29) and (3.30) using Clebsch-Gordan coefficients:

$$\mathcal{M}(u\bar{u} \to w^- w^+) = \frac{1}{2} \mathcal{M}(q\bar{q}_3 \to ww_3) + \frac{1}{\sqrt{6}} \mathcal{M}(q\bar{q}_1 \to ww_1),$$
 (3.31)

$$\mathcal{M}(d\bar{d} \to w^- w^+) = \frac{1}{2} \mathcal{M}(q\bar{q}_3 \to ww_3) - \frac{1}{\sqrt{6}} \mathcal{M}(q\bar{q}_1 \to ww_1).$$
 (3.32)

Squaring these equations and referring to relations eq. (3.14), one finds that eq. (3.29) must hold, with $d\hat{\sigma}_S$ given by a linear combination of $|a_1|^2$ and $|a_3|^2$. And since the cross terms have opposite signs, eq. (3.30) follows, with $d\hat{\sigma}_A$ proportional to (a_1a_3) .

On the other hand, note that the Y_LT_3 terms in $d\hat{\sigma}(u\bar{u} \to \phi^-\phi^+)$ and $d\hat{\sigma}(d\bar{d} \to \phi^-\phi^+)$ are not equal even though they are forward-backward symmetric. These terms arise from an \hat{s} -channel x boson, which interacts with the initial-state quarks with couplings that violate G-parity. However, these terms are numerically small.

Since $d\hat{\sigma}_A(W^-W^+) \propto (a_1a_3)$, the partonic asymmetry of W^-W^+ is proportional to⁷ that of $W^{\pm}\gamma$ and $W^{\pm}Z$. Meanwhile the radiation zero of a_3 is quite important for $d\hat{\sigma}_S(W^-W^+)$.

⁷But note $d\hat{\sigma}_A(W^-W^+)$ arises as interference between $\mathcal{M}(ww_3)$ and $\mathcal{M}(ww_1)$, while $d\hat{\sigma}_A(W^{\pm}V^0)$ is an interference between $\mathcal{M}(ww_3)$ and $\mathcal{M}(ww_3)$. Since NLO EW corrections break the LO relation $\mathcal{M}(ww_1) \propto \mathcal{M}(wx)$, they also violate $d\hat{\sigma}_A(W^-W^+) \propto d\hat{\sigma}_A(W^{\pm}V^0)$.

Later we will see that $|a_1|^2$ actually dominates the W^-W^+ cross section, though not overwhelmingly. This motivates comparing $d\hat{\sigma}_S(W^+W^-)$ to $d\hat{\sigma}_S(V_1^0V_2^0) \propto |a_1|^2$, or perhaps to a linear combination of $d\hat{\sigma}_S(V_1^0V_2^0)$ and $d\hat{\sigma}_S(WV^0)$.

3.4 Convolution with PDFs

Having discussed the partonic cross sections in detail, we now turn to the observable hadronic cross sections

$$d\sigma(pp \to V_1 V_2) = \sum_{q,q'} dx_1 dx_2 f_q(x_1) f_{q'}(x_2) d\hat{\sigma}(qq' \to V_1 V_2)$$

$$= \sum_{q,q'} \frac{d\hat{s}}{s} dy f_q(x_1) f_{q'}(x_2) d\hat{\sigma}(qq' \to V_1 V_2). \tag{3.33}$$

Here $f_i(x)$ is the PDF of parton i, $\hat{s} = x_1 x_2 s$ is the CM energy, and $y = \frac{1}{2} \log(x_1/x_2)$ is the rapidity of the partonic collision.

To fully specify an event, kinematic variables describing the final state must be chosen. Since our purpose is to study ratios of different diboson processes, we want variables that keep the different processes on equal footing to the extent possible. One useful variable is m_{VV} , the invariant mass of the two bosons; this equals $\sqrt{\hat{s}}$ at LO. Considerations at LO might also suggest the use of the transverse momentum p_T of either boson. However, the threshold value of \hat{s} required to produce the V_1V_2 pair with a given p_T differs among the processes:

$$\hat{s}_{\text{thresh}} = \left(\sqrt{p_T^2 + m_1^2} + \sqrt{p_T^2 + m_2^2}\right)^2 = 4\bar{m}_T^2, \qquad (3.34)$$

where \bar{m}_T is the average transverse mass of the two final-state bosons. Since our ratios are simpler if partonic kinematics span the same range in numerator and denominator, the above relation suggests that \bar{m}_T is a more useful kinematic variable than p_T .

The partonic cross sections $d\hat{\sigma}/d\hat{t}$ given in section 3.3 can be rewritten in terms of \bar{m}_T as

$$\frac{d\hat{\sigma}}{d\bar{m}_T}(qq' \to V_1 V_2) = \left| \frac{d\hat{t}}{d\bar{m}_T} \right| \frac{d\hat{\sigma}}{d\hat{t}}(qq' \to V_1 V_2), \qquad (3.35)$$

where, if $m_1 = m_2$ or if both m_1 and m_2 are negligible,⁸

$$\left| \frac{d\hat{t}}{d\bar{m}_T} \right| = 2\bar{m}_T \left(1 - \frac{4\bar{m}_T^2}{\hat{s}} \right)^{-1/2}.$$
 (3.36)

The corresponding observable cross section takes the form

$$\sigma(pp \to V_1 V_2) = \sum_{q,q'} \int \frac{d\hat{s}}{s} \int d\bar{m}_T \frac{d\hat{\sigma}}{d\bar{m}_T} (qq' \to V_1 V_2) \int dy \, f_q(x_1) \, f_{q'}(x_2) \,, \tag{3.37}$$

⁸The Jacobian is considerably more complicated when $m_1 \neq m_2$.

where the domain of integration depends on the observable being computed and the kinematic cuts imposed.

The observables we propose in this paper involve the quantities σ_S and σ_A which we now define. We have already introduced $d\hat{\sigma}_S$ ($d\hat{\sigma}_A$) as the $\hat{t} \leftrightarrow \hat{u}$ symmetric (antisymmetric) part of the differential partonic cross section. That is, $d\hat{\sigma}_A(q\bar{q} \to V_1V_2)$ weights events by $\text{sign}(\eta_1 - \eta_2)$, while $d\hat{\sigma}_S$ weights events symmetrically with +1. At pp colliders, the q direction is unobservable but is typically aligned with the longitudinal boost y_{12} of the diboson system, which at LO is the same as the boost y of the $q\bar{q}$ center-of-mass frame. We may thus define σ_A at LO by assigning to events the weight $\text{sign}[y(\eta_1 - \eta_2)]$, as in

$$\sigma_X^{\text{LO}}(pp \to V_1 V_2) = \sum_{q_i, \bar{q}_j} \int \frac{d\hat{s}}{s} \int d\bar{m}_T \, \frac{d\hat{\sigma}_X^{\text{LO}}}{d\bar{m}_T} (q_i \bar{q}_j \to V_1 V_2) \, \mathcal{L}_{q_i \bar{q}_j}^X \,, \tag{3.38}$$

where X = S, A and we have introduced

$$\mathcal{L}_{q_i\bar{q}_j}^{\{S,A\}} = \int dy \{1, \text{sign}(y)\} 2f_{q_i}(x_1) f_{\bar{q}_j}(x_2)$$
(3.39)

as symmetric and antisymmetric parton luminosities. The limits of integration on y depend on \hat{s} and \bar{m}_T once cuts are imposed on the pseudorapidity of the bosons.

Triply-differential cross sections would show the relations among the diboson processes most directly, since the PDFs would be evaluated in small x_1, x_2 ranges. However, the statistical samples required for binning in all three variables would be far larger than are available at the LHC. To obtain measurements with small statistical errors we must integrate over two variables, namely y and either \hat{s} or \bar{m}_T , and bin in the third variable. Fortunately, even though this involves convolution with the PDFs, many of the good qualities of the partonic relations discussed above survive to $d\sigma/d\bar{m}_T$ and $d\sigma/d\hat{s}$.

In our study of $pp \to V_1^0 V_2^0$ beyond LO in section 4, we will focus on $d\sigma/d\bar{m}_T$. However, our immediate goal in the remainder of section 3 is to explain heuristically how the ratios of eq. (2.2) behave, and to point out their most striking features. In this regard it is most useful to work with the variable $\hat{s} = m_{VV}^2$. The \bar{m}_T and y integrals split cleanly as separate functions of \hat{s} ; see eq. (3.41) below. This feature makes formulas look simpler and permits simple heuristic arguments. Typically the features seen in $d\sigma/d\bar{m}_T$ are nearly the same as those seen in $d\sigma/dm_{VV}$, and moreover survive largely intact to NLO. We will see this for neutral diboson production later.

Of course the above-mentioned separation of \bar{m}_T and y integrals is only formal; it ceases to hold, even at LO, when realistic kinematic cuts are included. Such cuts are always necessary when photons are involved, since production rates diverge as $p_T^{\gamma} \to 0$. Thus we must introduce a lower bound $(\bar{m}_T)_{\min}$ when integrating over \bar{m}_T in eq. (3.37) to compute an observable rate. In section 4 below we bin with respect to \bar{m}_T , beginning at 200 GeV, so this requirement is automatically satisfied there. But in our heuristic LO discussion, where we bin with respect to m_{VV} , we achieve this goal by imposing a cut on pseudorapidity

$$|\eta(V)| < 1.5 \tag{3.40}$$

$V_1^0 V_2^0$	$C_{12}^u \cdot 10^5$	$C_{12}^d \cdot 10^5$
$\gamma\gamma$	1.2	0.07
$Z\gamma$	2.2	0.7
ZZ	1.6	3.3

Table 1: The values of C_{12}^q relevant for the R_1 ratios.

for each final state boson V; this cut renders the LO cross sections finite. This will not impact our heuristic reasoning but does play a role in the plots shown.

3.5 Ratio observables

We now discuss the ratio observables of eq. (2.2), already mentioned in section 2. We will present precise LO results in figures, and we will use schematic or approximate equations to understand the results. In this and following sections, all results are for a 13 TeV pp collider, and are obtained using MCFM 6.8 [16, 17]. The plots of our ratios are given for diboson cross sections without decays and do not include Z or W branching fractions to leptons.

For $V_1^0V_2^0 = \gamma\gamma$, $Z\gamma$, ZZ we found that all the partonic cross sections are forward-backward symmetric and proportional to the kinematic function $|a_1|^2$. For each of these processes, schematically,

$$\frac{d\sigma_S}{d\hat{s}}(pp \to V_1^0 V_2^0) \sim \frac{\sum_q C_{12}^q \mathcal{L}_{q\bar{q}}^S(\hat{s})}{s \, \hat{s}^2} \int^{\sqrt{\hat{s}}/2} d\bar{m}_T \left| \frac{d\hat{t}}{d\bar{m}_T} \right| |a_1|^2, \tag{3.41}$$

where the C_{12}^q s were defined in eqs. (3.18)–(3.20). Note the numerator of the prefactor is a weighted parton luminosity, with the PDFs weighted by process-dependent couplings and charges. Our observable R_{1a} then satisfies

$$R_{1a}(\hat{s}) \equiv \left[\frac{\sigma_S(pp \to Z\gamma)}{\sigma_S(pp \to \gamma\gamma)} \right]_{\hat{s}} \sim \frac{\sum_q C_{Z\gamma}^q \mathscr{L}_{q\bar{q}}^S(\hat{s})}{\sum_q C_{\gamma\gamma}^q \mathscr{L}_{q\bar{q}}^S(\hat{s})}, \tag{3.42}$$

with similar relations for $R_{1b} = \sigma_S(ZZ)/\sigma_S(\gamma\gamma)$ and $R_{1c} = \sigma_S(ZZ)/\sigma_S(Z\gamma)$.

One can then get a rough estimate for the R_1 ratios by using table 1 and applying the very crude relation $\mathcal{L}_{u\bar{u}}^S \sim 2\mathcal{L}_{d\bar{d}}^S$. The small values of $C_{\gamma\gamma}^d$, $C_{Z\gamma}^d$ imply that $u\bar{u}$ initial states matter most for R_{1a} , and the parton luminosities largely cancel. We may therefore estimate $R_{1a} \sim C_{Z\gamma}^u/C_{\gamma\gamma}^u \sim 1.8$. Including C_{12}^d and the crude relation among parton luminosities, the estimate increases to 2.1. This estimate is very good, as we can see by looking at the actual LO R_{1a} ratio in figure 3. For ZZ, however, both $u\bar{u}$ and $d\bar{d}$ initial states are

⁹The lower limit of integration over \bar{m}_T depends on the pseudorapidity cut imposed at $\eta_{\rm cut} = 1.5$. In the $m_Z \to 0$ limit, $(\bar{m}_T)_{\rm min} = \sqrt{\hat{s}}/(2\cosh\eta_{\rm cut})$. The limits of integration over y in $\mathcal{L}_{q\bar{q}}^S$ also depend on \bar{m}_T , a point we can ignore for the heuristic arguments presented here.

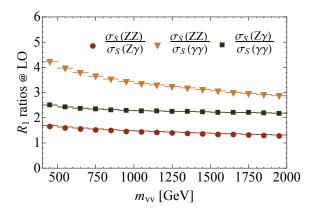


Figure 3: The R_1 ratios of $V_1^0 V_2^0$ cross sections at LO, computed in MCFM at a pp collider with $\sqrt{s} = 13$ TeV. A pseudorapidity cut of $|\eta(V)| < 1.5$ is imposed. These curves are determined almost entirely by ratios of parton luminosities, weighted by SM couplings.

important. Although the similarly crude estimates $R_{1b} \sim 2.6$ and $R_{1c} \sim 1.3$ work quite well in the 1–2 TeV range, they are somewhat too small at low \hat{s} because 10 $\mathcal{L}_{u\bar{u}}^S < 2\mathcal{L}_{d\bar{d}}^S$ for $\sqrt{\hat{s}} \ll 1$ TeV. We will see later that NLO QCD makes only minor corrections to these ratios, especially at high energy.

Next, we turn to the observables relating W^+V^0 and W^-V^0 . We know from eq. (3.22) that the partonic cross sections $d\hat{\sigma}_S(W^+V^0)$ and $d\hat{\sigma}_S(W^-V^0)$ are identical. This leads to the following formula for the observable "charge asymmetry",

$$C_{2a}(\hat{s}) \equiv \left[\frac{\sigma_S(W^+ \gamma)}{\sigma_S(W^- \gamma)} \right]_{\hat{s}} \sim \frac{\sum_{q_u, q_d} |V_{q_u q_d}|^2 \mathcal{L}_{q_u \bar{q}_d}^S}{\sum_{q_u, q_d} |V_{q_u q_d}|^2 \mathcal{L}_{q_d \bar{q}_u}^S},$$
(3.43)

written as a ratio of weighted parton luminosities, with V_{ij} the CKM matrix. The same result holds for $C_{2b} = \sigma_S(W^+Z)/\sigma_S(W^-Z)$. To derive an expectation for the magnitude and slope of these C_2 observables, we use the fact that W^+V^0 and W^-V^0 are produced predominantly at LO by $u\bar{d}$ and $d\bar{u}$, respectively. Then we have roughly that $C_2 \sim \mathcal{L}_{u\bar{d}}^S/\mathcal{L}_{d\bar{u}}^S \sim f_u/f_d$, which has a magnitude of order 2, grows with energy, and is identical for $W\gamma$ and WZ with negligible mass corrections. These expectations are confirmed in figure 4.

Similarly, because $d\hat{\sigma}_A(W^+V^0)$ and $d\hat{\sigma}_A(W^-V^0)$ are equal in magnitude and opposite in sign (see eq. (3.23)), we define

$$D_{2a}(\hat{s}) \equiv \left[\frac{\sigma_A(W^+ \gamma)}{\sigma_A(W^- \gamma)} \right]_{\hat{s}} \sim \frac{\sum_{q_u, q_d} |V_{q_u q_d}|^2 \mathcal{L}_{q_u \bar{q}_d}^A}{-\sum_{q_u, q_d} |V_{q_u q_d}|^2 \mathcal{L}_{q_d \bar{q}_u}^A} \sim -\frac{\mathcal{L}_{u\bar{d}}^A}{\mathcal{L}_{d\bar{u}}^A}.$$
(3.44)

An identical result, with negligible mass corrections, holds for the WZ processes in D_{2b} . As we can see in figure 4, D_2 has a similar shape to C_2 , but with opposite sign and somewhat

 $^{^{10}}$ Effects from the Z mass, neglected in these estimates, are indeed small, reaching only 3–6% for $\sqrt{\hat{s}}\sim 500$ GeV.

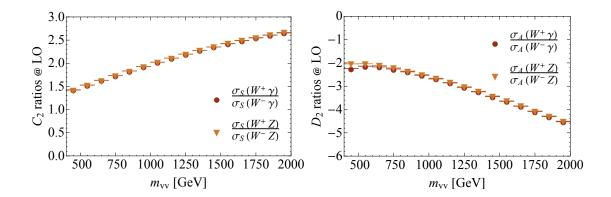


Figure 4: (Left) The C_2 charge ratios at LO, which go roughly like f_u/f_d and are identical for $W\gamma$ and WZ. (Right) The D_2 variables, also identical for $W\gamma, WZ$. These forward-backward asymmetric charge ratios have a similar dependence on the PDFs, complicated by $\operatorname{sign}(y)$ in the asymmetric parton luminosity which results in $|D_2| > C_2$.

larger magnitude. This can be understood by recalling $\mathcal{L}_{q\bar{q}}^A = \int dy \operatorname{sign}(y) 2 f_q(x_1) f_{\bar{q}}(x_2)$. If the y < 0 portion of the integral were zero, then we would have $|D_2| = C_2$. Instead, this portion is small, negative, and nearly identical for $\mathcal{L}_{u\bar{d}}^A$ and $\mathcal{L}_{d\bar{u}}^A$. The fact that $|D_2|$ is fractionally larger than C_2 is merely a consequence of the inequality $(a - \epsilon)/(b - \epsilon) > a/b$ for $a > b > \epsilon > 0$.

Now we consider the observables that compare $W^{\pm}\gamma$ to $W^{\pm}Z$. Both $\sigma_A(W^+\gamma)$ and $\sigma_A(W^+Z)$ depend on the same weighted parton luminosity, which appears as the numerator of eq. (3.44). The antisymmetric partonic cross sections are equal in magnitude, opposite in sign, and proportional to (a_1a_3) . Everything thus cancels out of their ratio, leaving

$$A_2^+(\hat{s}) \equiv \left[\frac{\sigma_A(W^+\gamma)}{\sigma_A(W^+Z)}\right]_{\hat{s}} \approx -1 \ .$$
 (3.45)

As seen in figure 5, this ratio differs from -1 at low \hat{s} due to few-percent m_Z^2/\hat{s} effects.¹¹ The same holds for the W^-V^0 processes in A_2^- . Since the PDFs are absent, these ratio observables can be computed with relatively low theoretical uncertainty. It is most unfortunate that these ratios have the largest statistical errors, as we will see in section 3.6.

As we discussed at the end of section 3.3.2, we naively expect

$$R_2^{\pm}(\hat{s}) \equiv \left[\frac{\sigma_S(W^{\pm}\gamma)}{\sigma_S(W^{\pm}Z)} \right]_{\hat{s}} \sim \tan^2 \theta_W \approx 0.29.$$
 (3.46)

The one subtlety is the radiation zero in a_3 at $\theta = \pi/2$, which is potentially important because this is the region of phase space where $d\hat{\sigma}_S/d\bar{m}_T$ peaks (due to the Jacobian $|dt/d\bar{m}_T|$). However, as seen in figure 5, the above estimate is a good one. The reason is a combination of two pieces of good fortune. The first is that the ratio of the partonic

¹¹In addition to the mass corrections to (a_1a_3) given in Appendix A, the Jacobian $|d\hat{t}/d\bar{m}_T^2|$ and the limits of integration also have mass dependence that differs in numerator and denominator.

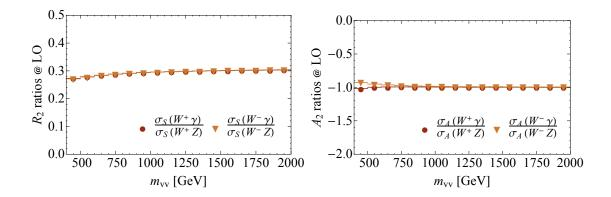


Figure 5: (Left) The R_2 ratios, identical for W^+, W^- . These ratios are nearly $\tan^2(\theta_W)$, due to the coefficients of $|a_3|^2$ in the partonic rates. (Right) The A_2 ratios at LO, also identical for W^+ and W^- . These equal -1 because partonic forward-backward asymmetries are equal and opposite for $W\gamma$ and WZ, which depend on the same PDFs.

amplitudes everywhere lies between 0.29 and 0.19. Since $|a_1|^2 = 2$ and $|a_{\phi}|^2 = 1/16$ at $\theta = \pi/2$, we see from eqs. (3.24) and (3.25) that

$$d\hat{\sigma}_S(u\bar{d} \to W^+\gamma) \propto s_W^2 Y_L^2, \qquad d\hat{\sigma}_S(u\bar{d} \to W^+Z) \propto s_W^2 t_W^2 Y_L^2 + \frac{1}{32},$$
 (3.47)

which means $d\hat{\sigma}_S(W^+\gamma)/d\hat{\sigma}_S(W^+Z) \to 0.19$ there. The second is that the coefficients of $|a_1|^2$ and $|a_{\phi}|^2$ are so small that $|a_3|^2$ is numerically very important despite its radiation zero.

This last statement is not true for W^-W^+ ; from eq. (3.28), the relative coefficient of $|a_1|^2$ is 1/32, vs. $Y_L^2/8$ in $W\gamma$. Consequently $d\sigma_S(W^-W^+)$ is dominated by the singlet term, making it roughly proportional to $d\sigma_S(V_1^0V_2^0) \sim |a_1|^2$. This leads us to consider ratios such as

$$R_{3a}(\hat{s}) \equiv \left[\frac{\sigma_S(W^-W^+)}{\sigma_S(\gamma\gamma)} \right]_{\hat{s}}, \tag{3.48}$$

and similarly $R_{3b} = \sigma_S(W^-W^+)/\sigma_S(Z\gamma)$ and $R_{3c} = \sigma_S(W^-W^+)/\sigma_S(ZZ)$. These possibilities are displayed in figure 6. We can estimate their magnitudes just as we did for the R_1 ratios above. Comparing the coefficients of $|a_1|^2$ in eqs. (3.17) and (3.28), referring to table 1, and using the crude relation $\mathcal{L}_{u\bar{u}}^S \sim 2 \mathcal{L}_{d\bar{d}}^S$, we get an estimate

$$R_{3a} \sim \frac{\frac{1}{16} \left(\mathcal{L}_{u\bar{u}}^S + \mathcal{L}_{d\bar{d}}^S \right)}{s_W^4 Q_u^4 \mathcal{L}_{u\bar{u}}^S} \sim 10.$$
 (3.49)

Similar estimates for R_{3b} and R_{3c} then follow from the R_1 ratios in figure 3.

Although these estimates are not wildly off, they do come up somewhat short, even after allowing for $\mathcal{L}_{u\bar{u}}^S < 2\,\mathcal{L}_{d\bar{d}}^S$ at low \hat{s} . This is because we cannot actually ignore the $|a_3|^2$ contribution to $\sigma(W^-W^+)$, which makes up about 20% of the total cross section. Because of this, one may be led to include some admixture of $\sigma_S(W^{\pm}V^0)$ in the denominators of

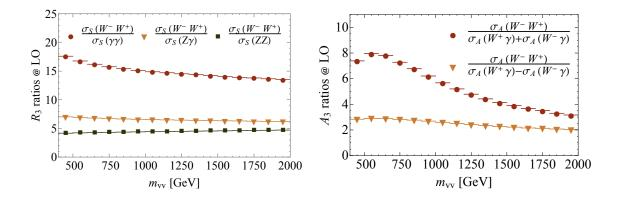


Figure 6: (Left) Possibly useful R_3 variables involving W^-W^+ . Ratios are taken with $V_1^0V_2^0$ processes because W^-W^+ is dominantly produced as an SU(2)-singlet at LO. (Right) Possible A_3 variables involving forward-backward asymmetric W^-W^+ production. A property of the PDFs explains the flatness of the lower curve.

the R_3 ratios. We leave it to further study to decide which admixture would have the most desirable properties at NLO.

Finally, we turn to ratios involving $\sigma_A(W^-W^+)$. As we saw earlier, the leading order partonic asymmetry in W^-W^+ is proportional to (a_1a_3) , as was the case for $W^{\pm}\gamma$ and $W^{\pm}Z$ (but see footnote 7). We therefore expect that a ratio of $d\sigma_A(W^-W^+)$ to any linear combination of the $d\sigma_A(W^{\pm}V^0)$ is given by a ratio of parton luminosities weighted by SM coefficients. The asymmetries in $W^{\pm}Z$ suffer from low statistics, so we consider linear combinations of $d\sigma_A(W^+\gamma)$ and $d\sigma_A(W^-\gamma)$:

$$A_{3}(\hat{s}) \equiv \left[\frac{\sigma_{A}(W^{-}W^{+})}{a \,\sigma_{A}(W^{+}\gamma) + b \,\sigma_{A}(W^{-}\gamma)} \right]_{\hat{s}} \sim \frac{\mathcal{L}_{u\bar{u}}^{A} - \mathcal{L}_{d\bar{d}}^{A}}{4 \,|V_{ud}|^{2} \,s_{W}^{2} \,Y_{L} \,\left(a \,\mathcal{L}_{u\bar{d}}^{A} - b \,\mathcal{L}_{d\bar{u}}^{A} \right)} \,. \tag{3.50}$$

It is an interesting non-obvious feature of the PDFs that, as functions of \hat{s} in the kinematic region of interest,

$$\mathcal{L}_{u\bar{u}}^{A} \propto \mathcal{L}_{d\bar{d}}^{A} \propto \mathcal{L}_{u\bar{d}}^{A} + \mathcal{L}_{d\bar{u}}^{A};$$
 (3.51)

the first (second) relation holds at the 2% (15%) level. This suggests the use of a = -b = 1, which has the further advantage of minimizing the relative statistical uncertainty in the denominator of eq. (3.50). Whether this is the ideal choice after NLO corrections are included remains to be seen. We can see in figure 6 that, at LO, this choice leads to a much flatter and smaller ratio than the choice a = b = 1.

3.6 Limitations of finite statistics

Attractive as these ratios are, the reality of low cross sections means that many of these observables are not useful in the near term. In table 2 we show a rough estimate of the number of high-energy events ($m_{VV} > 400 \text{ GeV}$) expected for each process. We assume

V_1V_2	$N_f + N_b$	$N_f - N_b$
$\gamma\gamma$	12 000	0
$Z\gamma$	2000	0
ZZ	220	0
$W^+\gamma$	3300	-500
$W^-\gamma$	2100	220
W^+Z	790	33
W^-Z	520	-16
W^-W^+	9500	-430

Table 2: At LO, the number of events with $\sqrt{\hat{s}} = m_{VV} > (400 \text{ GeV})^2$ assuming 300 fb⁻¹ and leptonic decays of W and Z. N_f and N_b indicate forward- and backward events. These numbers increase by a factor of order 1.5–2 at NLO, but are reduced by a comparable amount when using the variable \bar{m}_T instead of m_{VV} .

300 fb⁻¹ at $\sqrt{s} = 13$ TeV and account for leptonic branching fractions of the Z and W. We computed these numbers imposing a pseudorapidity cut $|\eta(V)| < 1.5$ on the bosons (as in table 3 below), and have separated events into "Forward" and "Backward" by the sign of $y(\eta_1 - \eta_2)$ as described in section 3.4.

Any one of our ratios becomes interesting as a precision observable once its statistical uncertainty becomes of order 5–10%, so that its exceptionally low theoretical errors become experimentally relevant. If such small uncertainties are possible for a particular ratio only by combining all events together into a single bin, e.g. using ratios of total cross sections with $\bar{m}_T > 200$ GeV, then this measurement is likely to be useful only for testing methods for SM predictions, since it will be sensitive mainly to physics only up to the $\sqrt{\hat{s}} \sim 400$ GeV range. However, more can be done once the events can be divided into multiple bins of varying width, each with statistical uncertainty of order 5–10%, as in figure 1. In this case the lower bins serve as a test of the predictive techniques, while the higher ones are useful for other purposes, including searches for BSM phenomena and tests of important EW corrections that grow with energy and do not entirely cancel in these ratios.

As we saw in figure 1 of section 2, the ratio R_{1a} permits 6 bins at 300 fb⁻¹ with 6% statistical uncertainties. At this integrated luminosity, the other variables that allow multiple bins with \sim 5% uncertainties are C_{2a} and R_3 , as one can see using table 2. Meanwhile R_2^{\pm} , C_{2b} , and D_{2a} allow for a single bin.

The situation will improve at 3000 fb⁻¹, though the high pileup environment may lead to some loss of statistics. If we simply assume the total rate increases by a factor of 10 without significant losses, we find that in addition to the above six variables, the variables R_{1b} , R_{1c} and A_3 also permit multiple bins. The A_2^+ ratio can be used in a single bin. The two variables A_2^- and D_{2b} involving $\sigma_A(W^-Z)$ are too small to measure.

It may prove useful to improve statistics slightly by combining observables predicted to

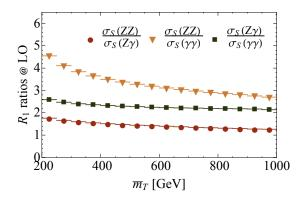


Figure 7: The R_1 ratios at LO binned in \bar{m}_T .

be equal within the SM. For instance, one could replace R_2^+ and R_2^- with

$$R_2^0 = \frac{\sigma_S(W^+ Z) + \sigma_S(W^- Z)}{\sigma_S(W^+ \gamma) + \sigma_S(W^- \gamma)}.$$
 (3.52)

Similar combinations would assist with A_2^+ and A_2^- (see figure 5), C_{2a} and C_{2b} , and D_{2a} and D_{2b} (see figure 4).

4 Beyond leading order for $\gamma\gamma$, $Z\gamma$, ZZ

In section 3.3 we saw that the differential LO partonic cross sections for $V_1^0 V_2^0 = \gamma \gamma$, $Z\gamma$, ZZ are all proportional to the same function $|a_1|^2$, up to m_Z^2/p_T^2 effects (provided in Appendix A). Consequently, at high energy, the ratios of these partonic cross sections are given by constants of the SM. Since the up quark PDF dominates $\gamma \gamma$ and largely dominates $Z\gamma$, the hadronic ratio R_{1a} is approximately constant and equal to a simple partonic ratio. Although the PDFs have a greater effect on the hadronic cross sections for R_{1b} and R_{1c} , these two observables still vary rather slowly with $\sqrt{\hat{s}} = m_{VV}$, with easily understandable values, as we saw in figure 3.

Beyond LO, we will study the R_1 ratios differentially with respect to \bar{m}_T , the average m_T of the two vector bosons, eq. (3.34). The LO ratios in this variable are given in figure 7. Comparing with figure 3, one can see that the LO ratios as functions of \bar{m}_T and as functions of $m_{VV}/2$ are quite similar. This is because the hadronic cross section for a given \bar{m}_T is dominated by the region with $\sqrt{\hat{s}} \sim 2\bar{m}_T$.

The fully-differential cross-sections for the diboson processes have been known for quite some time [6–14]. In this and following sections, all calculations are carried out using MCFM 6.8 [15–17], except for an NNLO real emission study which used MADGRAPH 2.3.0 [52]. Renormalization and factorization scales μ_R , μ_F are chosen at m_{VV} except when otherwise specified. We use MSTW 2008 NLO [LO] PDFs [53] for all NLO [LO]

Kinematic Cuts
$ \eta(V_i) < 1.5$
$p_T(V_2) > \frac{1}{2} p_T(V_1)$
$H_T = \sum_{\text{jets}} p_T^j < \frac{1}{2} p_T(V_2)$

Table 3: Kinematic cuts imposed on vector bosons V_i and on the jets j from real emission at NLO. In our calculations we work only to single real emission so H_T is simply p_T^j , but the use of an H_T cut is important at higher orders. We define V_1, V_2 by $p_T(V_1) > p_T(V_2)$. Isolation requirements and cuts on decay products are described in section 5.

calculations and for $O(\alpha_S^3)$ $[O(\alpha_S^2)]$ $gg \to V_1^0 V_2^0$ calculations. Our cuts on the bosons are presented in table 3. See section 5 for cuts on their decay products.

4.1 Choices of observable and of cuts

We begin with a discussion of our cuts and our observable. It is important to choose these carefully in order to avoid large NLO and NNLO corrections to our ratios, and associated large uncertainties.

We will discuss certain experimental realities in section 5, but for now we neglect Z decay and impose cuts on the vector bosons and on any jets, 12 as in table 3. (Our cuts on leptons in $Z \to \ell^+\ell^-$ are given in table 5 of section 5.2.) In our discussion we will have at most one jet and so for us H_T is simply the p_T of that jet, but it is important that H_T be the variable used at higher jet multiplicity, not maximum jet p_T . This cut ensures that multiple jets with p_T just below our cuts cannot combine together on one side of the event and force the two bosons to be close in angle, or allow one boson to be soft relative to the QCD activity. Either of these effects would allow events that are far in phase space from the LO kinematics to enter the measurement, and potentially cause large corrections and failures of cancellations in our ratios. Note also that we choose identical kinematic cuts for Z and γ , which we supplement in section 5 when being more experimentally realistic. We discuss angular isolation of the bosons in section 4.2 and section 5.1.

A variety of problems can arise that can invalidate or destabilize fixed-order calculations. Our cuts, which allow the vector bosons to have unequal p_T , but require both bosons have substantially higher p_T than any jet from real emission, are chosen to avoid them. Note also that our cuts generally scale with the overall average p_T , and roughly with our observable \bar{m}_T .

¹²We will refer to all final-state colored partons, for brevity only, as "jets". We do not include showering and hadronization in our study, but we expect these to have small effects, since we impose cuts on our observables to avoid regions where resummation plays an important role.

One issue we must avoid is large logarithms. The fairly loose cut on additional hadronic activity, $H_T < \frac{1}{2} p_T(V_2)$, means that logarithms of $p_T(V)/H_{T,\text{min}}$ never become so large as to require jet veto resummation [54–56]. But because our cuts scale with the average p_T , we also avoid large logarithms of $p_T(V_1)/p_T(V_2)$, which (in combination with a large qg parton luminosity) could have led to very large corrections [57]. Simultaneously, ¹³ asymmetric cuts on the bosons avoid logarithms of $p_T(V)/\Delta$, where $\Delta = p_T^{\text{cut}}(V_1) - p_T^{\text{cut}}(V_2)$; these logarithms, which arise from soft gluon emission, were first identified in ref. [58] and resummed in ref. [59]. Meanwhile our observable itself, \bar{m}_T , does not appear in large logarithms and requires no resummation.

Other effects can enhance the size of fixed-order terms relative to naive expectations. For instance, if radiative corrections are allowed to populate phase space at lower $\sqrt{\hat{s}}$ than is accessible at tree level, the formally NLO calculation carries de facto LO scale uncertainties. This does not happen with our cuts and observable; all bins in \bar{m}_T are dominated by the LO contribution.

Another common issue with $q\bar{q}$ processes is the opening of new channels with large parton luminosities at higher orders. At NLO, we have the new channel $qg \to qV_1^0V_2^0$, but our cuts mitigate the K factors, making them of order 1.5. Moreover, these K factors are nearly process independent and largely cancel in our ratios. At NNLO, we have the new channel $gg \to V_1^0V_2^0$, which is substantial and process dependent; we include it in our calculation. Also at NNLO is the new channel $qq \to qqV_1^0V_2^0$, which is process dependent and potentially large for valence quarks. We estimate that with our cuts, (which avoid any large logarithmic enhancements,) this process is subleading; we do not evaluate it but include it in our uncertainty estimates.

We must also avoid situations where higher-order matrix elements (at a particular jet multiplicity) are enhanced relative to LO matrix elements dressed with soft and collinear factors (at the same multiplicity). One way this can happen is if an additional jet emission can make a threshold or resonance accessible that was inaccessible at lower order. This can occur in QCD corrections to the $Z\gamma$ process, via radiative Z decays $Z \to \ell^+\ell^-\gamma$. Simply because we take $\bar{m}_T > 200$ GeV, this is irrelevant at LO, and our H_T cut assures this does not arise at any order in α_S .

A further potential problem can appear if a radiative emission can significantly decrease an internal propagator's virtuality compared to the analogous propagator in the LO process, thus enhancing the amplitude. (Strictly speaking, this way of stating things is not gauge invariant, but the enhancement itself clearly is.) With our cuts and observable, this too does not occur.

¹³We thank Z. Bern for alerting us to possible subtleties with these cuts and specifically to ref. [58].

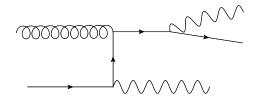


Figure 8: The regime in which V and q are nearly collinear in the final state, the source of a significant difference between photon- and Z-rates.

4.2 NLO QCD corrections

For our observables and with our choice of cuts, virtual and real QCD corrections to $d\hat{\sigma}(q\bar{q} \to V_1^0 V_2^0)$ are largely proportional to the LO values. Consequently the R_1 ratios receive only small NLO QCD corrections in most regions of phase space. The exception is in the region where a final-state quark is nearly collinear with a vector boson; this region is enhanced for photons by large logs from collinear emission, whereas for Zs the logarithmic enhancement is cut off by m_Z . More specifically, for Z emission the quark propagator in figure 8 is bounded from above by $1/m_Z^2$, while the photon's collinear singularity at low $m_{q\gamma}$ must be absorbed into a non-perturbative fragmentation function, or evaded through an angle-dependent energy isolation cut that avoids generating soft divergences at higher order. This fundamental difference between Z and γ cannot be removed experimentally, and gives a significant NLO shift to the R_1 ratios at low \bar{m}_T .

The collinear- γq singularity can be dealt with using the smooth-cone isolation method of Frixione [60]. (While theoretically elegant, this method is not practical; we will employ a more experimentally realistic version of Frixione isolation, and discuss the uncertainties inherent in its use, in section 5.1.) In this method, one chooses two parameters δ , ϵ and requires that in any cone of radius $R < \delta$, the hadronic activity is bounded by a function that goes smoothly to zero as $R \to 0$; in particular¹⁴

$$\sum_{h \in R} p_T^h < p_T(V) \ \mathcal{I}(R; \epsilon, \delta) \quad \text{for all } R < \delta \ , \tag{4.1}$$

$$\mathcal{I}(R;\epsilon,\delta) = \epsilon \left(\frac{1-\cos R}{1-\cos \delta}\right). \tag{4.2}$$

Here the sum is over all hadrons h within a cone of radius R around the boson.

That the R_1 ratios remain unchanged outside the collinear regime may be seen by applying the Frixione method with extreme parameters $(\delta, \epsilon) = (1.2, 0.2)$. This choice largely removes the collinear region. Here (but see below) we apply isolation *both* to photons and Zs, to maintain as much congruence as possible. At left in figure 9, we see that the K factors are then almost identical for the three $V_1^0V_2^0$ processes, and so the R_1 ratios at NLO are the same as at LO.

¹⁴Frixione included a third parameter n as an exponent on the trigonometric function here; we have chosen n = 1.

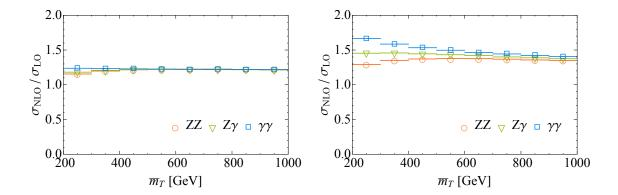


Figure 9: The $V_1^0V_2^0$ cross section at NLO, shown relative to the LO rates. At left, the collinear region was removed by a very strict smooth-cone isolation cut $(\delta, \epsilon) = (1.2, 0.2)$ applied to both γ s and Zs. All 3 processes receive identical NLO corrections, thus leaving the ratios invariant. At right, with a reasonable isolation cut $(\delta, \epsilon) = (0.4, 0.5)$ the NLO corrections differ significantly among the processes at low energies.

However, as seen at right in the same figure, when the collinear region is restored by using more reasonable smooth-cone parameters $(\delta, \epsilon) = (0.4, 0.5)$, there is a significant splitting in the K factors at low \bar{m}_T , where the Z mass is particularly relevant, and thus a shift in the R_1 ratios away from their LO values. Note that the splitting of $\gamma\gamma$ from ZZ is roughly double that of $\gamma\gamma$ from $Z\gamma$, so the effect of the collinear regime is largest on R_{1b} .

In all results beyond this point we use $(\delta, \epsilon) = (0.4, 0.5)$, with appropriate practical modifications discussed in section 5.1. For this choice, and for the range of \bar{m}_T that is relevant for the LHC, we find it unnecessary to impose isolation on Zs, for the following reasons. At low \bar{m}_T the Frixione cut removes a region where the amplitude for Z emission is not enhanced. Meanwhile at larger \bar{m}_T the falling qg parton luminosity makes the collinear region less important even for photons, an effect seen at right in figure 9, and also tends to favor the region of low p_T^q/p_T^Z , which is not removed by the Frixione cut. Altogether this reduces the impact of Frixione isolation on Zs to the percent level, relative to the total differential cross section. Therefore, in what follows below and in our final results, we impose isolation only on photons, not on Zs, and believe it is safe for the LHC experiments to do the same without negatively impacting the ratios. At a higher-energy collider this would need to be revisited.

With these Frixione parameters, our lowest \bar{m}_T bin sees a downward shift of $R_{1a} = \sigma(Z\gamma)/\sigma(\gamma\gamma)$ by 15%, of $R_{1b} = \sigma(ZZ)/\sigma(\gamma\gamma)$ by 25%, and of $R_{1c} = \sigma(ZZ)/\sigma(Z\gamma)$ by 12% relative to the LO values. In higher bins, the effect of the collinear regime is muted as the gq parton luminosity falls and the difference between photon and Z amplitudes decreases.

It is instructive to understand why the NLO corrections to the R_1 ratios are so small outside of the collinear region. The point is that most logarithmically-enhanced corrections are themselves proportional to the LO process, for reasons that even extend to many regions

of phase space that are not log-enhanced. For instance, in the NLO process $q\bar{q} \to V_1^0 V_2^0 g$, our cuts are inclusive in the initial state radiation (ISR) region of phase space, where the final-state gluon is collinear with the initial partons. Consequently a fixed-order calculation is a reliable guide, and the NLO diagrams that appear are the same for all three processes. Thus no large process-dependent corrections arise, and the R_1 ratios are hardly affected. Meanwhile emissions of hard gluons are suppressed by our jet cuts.

Similarly, for the ISR region of $qg \to V_1^0 V_2^0 q$, the ratios are little changed, for two reasons. First, the partonic cross section near this singular region displays a factorization into the tree-level cross section and a universal factor that is absorbed into the definition of the PDFs. Second, the replacement of an anti-quark PDF with a gluon PDF has a small impact, because \bar{u} and \bar{d} PDFs are similar. We may see this heuristically by writing $f_{\bar{q}} = \frac{1}{2}(f_{\bar{u}} + f_{\bar{d}})$ and $\bar{\delta} = \frac{1}{2}(f_{\bar{u}} - f_{\bar{d}})$, and noting the qg integrand is roughly proportional to

$$\left[f_u(x_1) d\hat{\sigma}_{u\bar{u}}^{LO} + f_d(x_1) d\hat{\sigma}_{d\bar{d}}^{LO} \right] \left[f_g(x_2/z) P_{q \leftarrow g}(z) \right]$$
(4.3)

while the tree-level process has integrand

$$\left[f_u(x_1) d\hat{\sigma}_{u\bar{u}}^{LO} + f_d(x_1) d\hat{\sigma}_{d\bar{d}}^{LO} \right] f_{\bar{q}}(x_2) + O(\bar{\delta}) .$$
 (4.4)

Here $P_{q \leftarrow g}$ is the gluon-to-quark splitting function, and we have ignored small contributions from subdominant initial states. Since $\bar{\delta} \ll f_{\bar{q}}$ in the relevant x range, these integrands are proportional, so no large correction to the LO ratios is expected from the ISR region.

4.3 NNLO QCD corrections

Although NNLO calculations of diboson processes have been carried out for all processes except WZ [61–66], most of these are not yet accessible in public code. This limits our ability to refine our NLO results or to estimate the theoretical uncertainties from which they suffer. In this context, we take the following approach. On the one hand, we study in detail the largest known NNLO correction to our ratios, namely $gg \to V_1^0 V_2^0$, which is large enough that it must be included, but fortunately is available publicly. On the other hand, we search for additional NNLO corrections that should affect our ratios, and make rough estimates of their size to see if they are important; if so we include them as a theoretical uncertainty.

We saw in figure 9 and eqs. (4.3)–(4.4) that many NLO corrections are common to all three $V_1^0V_2^0$ processes and cancel in the R_1 ratios. Similar logic would suggest that many NNLO QCD corrections are also common to the three processes and that, away from the collinear-qV regions, new real contributions like $q\bar{q} \to V_1^0V_2^0gg$, or $qg \to V_1^0V_2^0qg$ are likely to cancel. But by looking carefully at the physical origin of various effects, we can also see where such cancellations will fail.

Before we do so, let us forestall an obvious question. Below, we will assume that many NNLO corrections cancel in ratios, and that the largest one that does not cancel comes from the $gg \to V_1^0 V_2^0$ loop graph (as suggested in ref. [45]), which we will include explicitly below. One might question this assumption based on the existing NNLO and near-NNLO literature, which suggests potentially large $K_{\rm NNLO/NLO}$ factors (1.3 – 1.6), substantial process-dependence in these K factors, and effects that can be much larger than the $gg \to V_1^0 V_2^0$ loop graph. How, then, can we possibly claim that NNLO corrections to our ratios could be brought under control, and further assume that even higher-order effects can be ignored?

Here one needs to look carefully at the details, which we do in Appendix C. The large $K_{\rm NNLO/NLO}$ arise only in situations where the cuts on the bosons and jets are very different from our own, causing even the $K_{\rm NLO/LO}$ factor to be much larger than the ~ 1.5 that we found above in figure 9. The process-dependent differences among the $K_{\rm NNLO/NLO}$ factors also appear much smaller when one restricts to kinematic regions and observables similar to the ones we are considering. In those regions there is no clear indication that the gg loop is not the main process-dependent effect. Thus there is no clear evidence against our assumptions, and even some mild (though hardly decisive) evidence in their favour. Let us note again that our choice of observable and of cuts appears to be crucial in this regard; many other observables and cuts would have larger NNLO corrections in ratios.

With that issue set aside, we now consider obvious sources of NNLO corrections that will not cancel in our ratios. Since the dominant NLO correction to the ratios, shown in the right-hand plot of figure 9, was from the collinear-qV region, corrections to that region of phase space will not cancel. NNLO real and virtual corrections to this single-collinear effect will impact the ratios. However, we expect these to give an order α_s adjustment to the splitting shown in figure 9, which puts them below 2%.

Another important contribution could come from the double-collinear region in $q\bar{q}, gg \rightarrow V_1^0 V_2^0 q\bar{q}$. This too is very small, despite the large NLO single-collinear correction. To see this, note the following. The reason that $qg \rightarrow V_1^0 V_2^0 q$ is so important is that $\mathcal{L}_{qg} \gg \mathcal{L}_{q\bar{q}}$, partially canceling the extra α_s at NLO. There is no corresponding enhancement for two independent collinear emissions. The double-collinear region at the next order should be thought of predominantly as $q\bar{q} \rightarrow q\bar{q}$, $gg \rightarrow q\bar{q}$, with double emission $q \rightarrow qV_1$ and $\bar{q} \rightarrow \bar{q}V_2$. (Our cuts remove the region where both V_1 and V_2 radiate off a single quark.) For $q\bar{q} \rightarrow q\bar{q}$ the parton luminosity is the same as that arising at LO, so the $q\bar{q}$ -initiated process is indeed suppressed by $O(\alpha_s^2) \sim 1\%$ compared to LO. Meanwhile, \mathcal{L}_{gg} is comparable to or smaller than \mathcal{L}_{qg} at the relevant energies; and furthermore $gg \rightarrow q\bar{q}$, which lacks a t-channel gluon, has a smaller partonic cross section than $qq \rightarrow qq$ and $q\bar{q} \rightarrow q\bar{q}$. Altogether it appears the double-collinear regime shifts the ratios at the percent level or below.

A qualitatively new source of non-canceling corrections is from the opening of a new channel at NNLO, namely the (dominantly valence-quark) process $qq \to qqV_1^0V_2^0$. When each of the two fermion lines emits one vector boson, the resulting contribution is generally no longer proportional to the LO $q\bar{q} \to V_1^0V_2^0$ process. Still, we estimate that the qq-initiated processes at NNLO correct the ratios by just a few percent. Our argument

proceeds as follows. The process $qq \to qqV_1^0V_2^0$ has a collinear divergence near the beampipe and can only be defined by requiring both jets to have p_T greater than some minimum $p_T^{j,\text{min}}$. However, the divergence is proportional to the LO $q\bar{q} \to V_1^0V_2^0$ process, and largely cancels in the ratios. Calculating the effect on the ratios for different values of $p_{T,\text{min}}^j$ between 5 and 30 GeV, and extrapolating $p_{T,\text{min}}^j \to 0$ by fitting to a falling exponential, we find shifts for R_{1a} (R_{1b}) [R_{1c}] of 3% (3.5%) [2.5%] or less. Consequently, although our estimates are crude and this source of NNLO corrections may well be one of the largest on the R_1 ratios, it does not seem to present issues that exceed our fiducial benchmark of 5–6% theoretical uncertainties.

Finally, the largest known NNLO correction to the R_1 ratios is from $gg \to V_1^0 V_2^0$. Fortunately, much is already known about this correction, which is separately gauge-invariant and finite. It has been known for some time [4, 5] and can consistently be combined with the NLO calculation on its own. As it gives the largest source of NNLO corrections in most regions of phase space and has a different dependence on EW quantum numbers than does the tree-level process, it has an important effect on our ratio observables.

Because u- and d-type quarks contribute coherently in the loop, the formulas for $gg \to V_1^0 V_2^0$ are not proportional to the tree-level $q\bar{q} \to V_1^0 V_2^0$ formulas. In fact $gg \to w^3 x$ is zero by SU(2) conservation, and so $gg \to Z\gamma$ is relatively small compared to $gg \to ZZ, \gamma\gamma$. In figure 10 the gg contributions to the cross sections are shown relative to the corresponding NLO differential cross sections; they represent a 13% (5%) [20%] correction for $\gamma\gamma$ ($Z\gamma$) [ZZ] at low \bar{m}_T , though less at higher energies where the gluon PDFs are smaller.

Partial cancellations still take place in our ratios. The observable R_{1a} is shifted downward by as much as 7% from its NLO value at the lowest values of \bar{m}_T we consider; however, this gg-shift is reduced at higher \bar{m}_T , quickly becoming of order 3%. Meanwhile R_{1b} (R_{1c}) shifts up 7% (14%) at low \bar{m}_T ; this gg-shift remains at the 6% (9%) level for moderate \bar{m}_T before shrinking more rapidly to 3% (3%) at high \bar{m}_T .

Figure 10 displays the R_1 ratios including the $gg \to V_1^0 V_2^0$ channel along with the NLO contributions. This plot should be compared with figure 7, which shows the LO ratios. Notice that R_{1a} is accidentally flatter than at LO, as a result of the above-mentioned corrections.

This plot of course depends on a choice of renormalization and factorization scales μ_R and μ_F used for the $gg \to V_1^0 V_2^0$ computation. For $gg \to \gamma \gamma$ the scale dependence can be reduced because the dominant¹⁵ part of the $O(\alpha_S^3)$ correction is known [45]. For $gg \to Z\gamma, ZZ$, we can use the fact that at NLO all three processes have a nearly universal μ_R, μ_F dependence for $\hat{s} \gg m_Z^2$. This is because (i) the three processes have the same α_S -dependence and involve the same PDFs, (ii) the SM is anomaly free and so no new non-universal diagrams appear at $O(\alpha_S^3)$, and (iii) the contribution of longitudinal Zs to $gg \to ZZ$ is rather small

¹⁵In Appendix B we argue that the terms neglected in ref. [45] are indeed subleading. For $gg \to ZZ$ a similar calculation appeared very recently [46], as this paper was nearing completion.

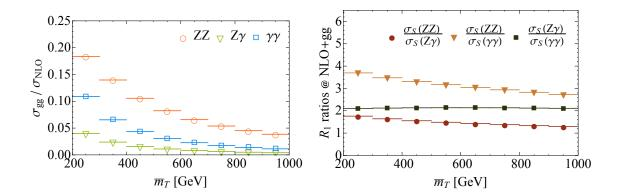


Figure 10: (Left) Contribution from $gg \to V_1^0 V_2^0$ to the $V_1^0 V_2^0$ cross sections, expressed relative to the corresponding NLO cross section. We used $gg \to \gamma \gamma$ at $O(\alpha_S^3)$ to estimate $gg \to Z\gamma, ZZ$ at this order. (Right) The R_1 ratios, including the NLO and $gg \to V_1^0 V_2^0$ contributions.

[5], of order 10–15%. Thus for reasonable values of μ_R and μ_F ,

$$K_{gg} \equiv \frac{d\sigma_{(3)}(gg \to \gamma\gamma)}{d\sigma_{(2)}(gg \to \gamma\gamma)} \approx \frac{d\sigma_{(3)}(gg \to Z\gamma)}{d\sigma_{(2)}(gg \to Z\gamma)} \approx \frac{d\sigma_{(3)}(gg \to ZZ)}{d\sigma_{(2)}(gg \to ZZ)},\tag{4.5}$$

where $d\sigma_{(n)}$ marks the cross section calculated at order α_S^n . We can then use MCFM to compute the known $O(\alpha_S^2)$ and $O(\alpha_S^3)$ cross sections for $gg \to \gamma\gamma$, thereby determining the $O(\alpha_S^3)$ cross sections for the other processes to a fairly good approximation. For our central values we choose scales $\mu_R = \mu_F = m_{\gamma\gamma}$ everywhere in eq. (4.5).¹⁶

We show the values of K_{gg} in left panel of figure 11. Since the values of K_{gg} are large, one might wonder whether, as in $gg \to h$, the $O(\alpha_S^4)$ correction to $gg \to V_1^0 V_2^0$ could itself be quite large. However, unlike $gg \to h$, where the NLO prediction exceeds the LO substantially at all μ , the situation is milder here. As can be seen in the right panel of figure 11, which shows $gg \to \gamma \gamma$ at $O(\alpha_S^2)$ and $O(\alpha_S^3)$ with a variety of scale choices, the higher-order prediction turns over at small μ , and above the turnover varies only slowly. We therefore expect $O(\alpha_S) \sim 10 - 20\%$ uncertainties on $gg \to \gamma \gamma$, and $\sim 1 - 2\%$ uncertainties on the R_1 variables, from the unknown $O(\alpha_S^4)$ terms. We will estimate uncertainties from this source in section 4.4 and find them consistent with this expectation.

4.4 Partial cancellation of PDF and scale uncertainties

Now we turn to standard sources for potential theoretical uncertainties: the PDFs and the choices of renormalization and factorization scales in QCD corrections. These show significant cancellations and become subleading compared to other uncertainties that we have already discussed.

¹⁶We have observed, by direct comparison across our \bar{m}_T range, that the procedure just outlined is essentially identical to calculating the $O(\alpha_S^2)$ cross sections for the three processes with scales $\mu_R \sim 0.34 \, m_{VV}$ and $\mu_F \sim 0.20 \, m_{VV}$. The fact that these are reasonable scales serves as a sanity check of our method.

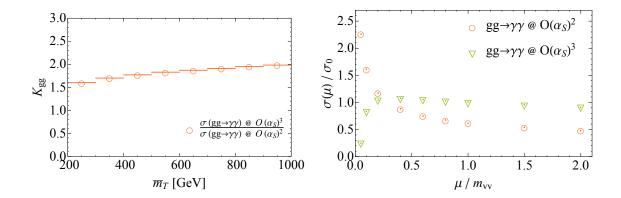


Figure 11: (Left) The size of $O(\alpha_S^3)$ corrections K_{gg} to $gg \to \gamma \gamma$ as a function of \bar{m}_T , with scales set to $\mu_R = \mu_F = m_{\gamma\gamma}$ in numerator and denominator. This function allows us to estimate the $O(\alpha_S^3)$ cross section for $gg \to Z\gamma$ and ZZ. (Right) As a function of scale $\mu_R = \mu_F = \mu$, the $gg \to \gamma\gamma$ rate in the kinematic region $\bar{m}_T > 200$ GeV, shown at $O(\alpha_s^2)$ and (with the partial calculation implemented in MCFM) at $O(\alpha_s^3)$. The cross sections are normalized with respect to $\sigma_0 \equiv \sigma_{(3)}(gg \to \gamma\gamma, \mu = m_{VV})$.

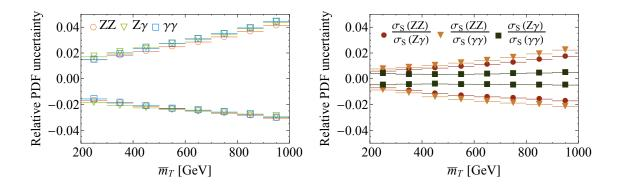


Figure 12: The relative PDF uncertainty bands for the individual $V_1^0V_2^0$ cross sections (left) and the R_1 ratios (right). PDF variations of $gg \to V_1^0V_2^0$ are included. See text for more details.

The PDF uncertainties for the individual channels, and their reduced values for the ratios, are shown in figure 12. For the R_{1a} ratio the uncertainties are of order 1% and can be essentially ignored; as we saw in section 3.5, the parton luminosity $\mathcal{L}_{u\bar{u}}^S$ dominates both numerator and denominator, so that PDF variations nearly cancel. For the others, the uncertainties are still significantly reduced, rising only to about 2% even up to $\bar{m}_T \sim 1$ TeV.

These uncertainties were determined using MCFM 6.8. The $pp \to V_1^0 V_2^0$ cross sections are evaluated for the central (S_0) and all 20 pairs of error sets (S_i^{\pm}) of the MSTW 2008 PDF set [53]. With the cross sections $d\sigma(S_i)$, we use the prescription of ref. [53] to determine the PDF uncertainties on individual channels. The upper edge of the uncertainty band is

calculated with

$$\Delta_{+}(d\sigma) = \sqrt{\sum_{i} \left(\max\left[0, d\sigma(S_{i}^{+}) - d\sigma(S_{0}), d\sigma(S_{i}^{-}) - d\sigma(S_{0})\right] \right)^{2}}, \tag{4.6}$$

while the lower edge is the same with "max" replaced with "min".¹⁷ Because the error sets of MSTW 2008 are eigenvectors of the covariance matrix, the PDF uncertainties for the ratios can then be obtained in a similar fashion.¹⁸

All this is straightforward except for one subtlety. Since we do not have access to the $O(\alpha_S^3)$ calculation for $gg \to Z\gamma$ and $gg \to ZZ$, we obtain them by rearranging eq. (4.5) as

$$d\sigma_{(3)}(gg \to Z\gamma, \mathrm{pdf}_1) \approx d\sigma_{(3)}(gg \to \gamma\gamma, \mathrm{pdf}_1) \frac{d\sigma_{(2)}(gg \to Z\gamma, \mathrm{pdf}_2)}{d\sigma_{(2)}(gg \to \gamma\gamma, \mathrm{pdf}_2)},$$
 (4.7)

where $d\sigma(\ldots; pdf_i)$ is the cross section evaluated for PDF set S_i . A similar expression holds for $gg \to ZZ$. Inaccuracies in this procedure will be subleading in our uncertainties since $gg \to V_1^0 V_2^0$ is itself sufficiently small.

Now we turn to uncertainties in our NLO calculation from renormalization and factorization scales μ_R, μ_F . Typically the cancellation of correlated scale variations in ratios of various processes should be viewed as accidental, since the actual structure of higher-order corrections in differing processes is uncorrelated. We wish to argue that this is not the case here. The renormalization scale is sensitive to the ultraviolet region of higher-order corrections, where EW symmetry is restored (up to longitudinal polarizations, which first appear at NNLO in $gg \to \phi^3 \phi^3$), and where we expect higher-order corrections in general to take a nearly identical form for all $V_1^0 V_2^0$ processes. Meanwhile, factorization scale sensitivity primarily comes from divergences associated with emissions off the initial state. While this is not directly affected by the restoration of EW symmetry, it is sensitive to the color structure of the processes order-by-order in the perturbative expansion of QCD, which is also identical for the three $V_1^0 V_2^0$ processes. For these reasons the cancellation of scale dependence we observe in our ratios is physical, since the scale choices really are probing correlated higher-order effects.

As shown in figure 13, scale-dependence is reduced from several percent in the cross sections to 1–2% in the ratios, where the cancellation is significant for all three ratios and works best at high energy. Here we have varied the scales (μ_R, μ_F) independently from $\frac{1}{2} m_{VV}$ to $2 m_{VV}$ and plotted the envelope of the relative variation in each quantity.

$$\Delta_{+}\left(R_{1a}\right) = \sqrt{\sum_{i} \left(\max\left[0, \frac{d\sigma(Z\gamma, S_{i}^{+})}{d\sigma(\gamma\gamma, S_{i}^{+})} - \frac{d\sigma(Z\gamma, S_{0})}{d\sigma(\gamma\gamma, S_{0})}, \frac{d\sigma(Z\gamma, S_{i}^{-})}{d\sigma(\gamma\gamma, S_{i}^{-})} - \frac{d\sigma(Z\gamma, S_{0})}{d\sigma(\gamma\gamma, S_{0})} \right] \right)^{2}}.$$

 $^{^{17}}$ We actually carry this out with the 90% confidence-level NLO MSTW 2008 PDF sets, and then rescale the result, formally a 2σ variation, by 1.645 to obtain a formally 1σ variation. This is almost the same as using the 68%-level confidence sets, but because of non-Gaussian tails gives a slightly more conservative estimate of uncertainties.

¹⁸ For example:

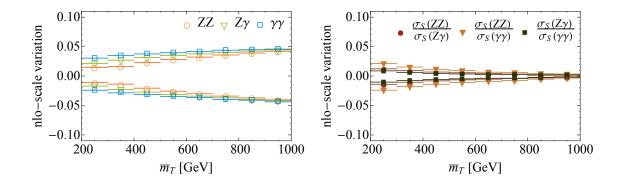


Figure 13: The relative uncertainty band on the $V_1^0V_2^0$ cross sections (left) and R_1 ratios (right) found by varying the renormalization and factorization scales μ_R, μ_F up and down by a factor of 2. Here the scales appearing in the $gg \to V_1^0V_2^0$ process are *not* varied; see figure 14 below.

However, in figure 13 we have held the scales in the $gg \to V_1^0 V_2^0$ processes fixed. The calculation to NLO of $q\bar{q} \to V_1^0 V_2^0$ begins at $O(\alpha_s^0)$, while the calculation of $gg \to V_1^0 V_2^0$ begins at $O(\alpha_s^2)$. To the order we are working there are no terms in the former calculation which are at the same order as terms in the latter, and thus there is no sense in which the perturbative expansion of the one can affect that of the other. Correspondingly there is no sense in which these two calculations must or should be evaluated with the same value of μ_R , and so their μ_R dependence must be computed separately. While in principle there could be correlation in the μ_F -dependence through the pdfs, it turns out that $gg \to V_1^0 V_2^0$ depends much more strongly on μ_R , and so any such correlation is unimportant.

Based on this reasoning, we have also computed the effects of scale variations on the $gg \to V_1^0 V_2^0$ component of the cross sections, holding all other components fixed. Lacking the $O(\alpha_s^3)$ differential cross sections for $gg \to Z\gamma$ and $gg \to ZZ$, we again rely on another incarnation of eq. (4.5):

$$d\sigma_{(3)}(gg \to Z\gamma, \{\mu_1\}) \approx d\sigma_{(3)}(gg \to \gamma\gamma, \{\mu_1\}) \frac{d\sigma_{(2)}(gg \to Z\gamma, \{\mu_2\})}{d\sigma_{(2)}(gg \to \gamma\gamma, \{\mu_2\})},$$
 (4.8)

where $\{\mu_i\}$ stands for a choice of μ_R and μ_F . The resulting uncertainties due to scale variation of the $gg \to V_1^0 V_2^0$ processes are shown in figure 14; these are consistent with our estimate from section 4.3. Although small for each individual channel compared to the scale variation in the left-hand plot of figure 13, cancellations are not as significant as for the NLO scale variations. Consequently the two classes of scale variation turn out to be quite similar in size and shape for the R_1 observables, as can be seen in the right-hand plots of figure 13 and figure 14.

Overall, we can see that while the PDF and scale uncertainties form a significant portion of the theoretical error budget for individual cross sections, these uncertainties are substantially reduced in ratios (in particular in R_{1a}) and become subleading. This presumably reflects true symmetry-related cancellations in the many NNLO corrections that are

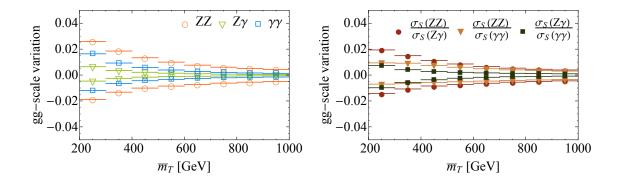


Figure 14: The relative error band on the $V_1^0V_2^0$ cross sections (left) and R_1 ratios (right) found by varying μ_R, μ_F up and down by a factor of 2. Here *only* the scales appearing in $gg \to V_1^0V_2^0$ are varied.

common to the three neutral diboson processes.

4.5 EW corrections

4.5.1 Sudakov enhancements

For the level of precision we pursue, higher-order EW corrections to our ratio observables are important. Complete calculations of NLO EW effects for $\gamma\gamma$, $Z\gamma$, and ZZ exist, though public code is not yet at our disposal and the results have been presented with different cuts from our own. As an approximation of the EW corrections, and to estimate the magnitude of their uncertainties, we employ a leading-log calculation in the threshold limit. Comparison of our results below with the full NLO calculations of refs. [50, 51] reassures us that our estimates are reasonable.

Because of various sources of $SU(2) \times U(1)$ breaking, large EW logarithms do not entirely cancel even in fairly inclusive observables such as $d\sigma/d\bar{m}_T$. At very large \bar{m}_T , ignoring finite NLO EW corrections and resumming the leading Sudakov logarithms, of the form $\alpha^n \log^{2n}([\bar{m}_T/m_{W,Z}]^2)$, is justified and should give a good approximation of the dominant effects.

An estimate of the Sudakov logarithm-enhanced corrections can be obtained from a calculation at threshold, where all the energy of the initial state goes into production of the electroweak states. The threshold limit corresponds to a strict veto on the real emission of EW bosons, so at high \bar{m}_T it overestimates the true EW correction. Since we do not have such a strict veto in our observables, the large virtual corrections above are reduced by our partial inclusion of the real radiation of gauge bosons. For instance, soft W and Z bosons are partially included: a soft Z or W that decays hadronically typically produces soft daughters at wide angles to the hard boson, and thus its daughter jets will neither fail our jet cuts nor ruin isolation of the boson or its daughter leptons. Leptonic decays

of the soft bosons are potentially more subtle, depending on how the extra leptons are treated experimentally. Our less extreme veto of soft-collinear bosons should lead to some reduction of the soft-collinear corrections.

Conversely, finite NLO corrections that we ignore in our estimates should increase the size of the EW correction. For moderate values of \bar{m}_T , this effect may partially compensate the above-mentioned reduction. Our estimates below are therefore rough guides, and the issue deserves further study.

This threshold regime was studied in the context of boson + jet production [49].¹⁹ It was found that the EW corrections reduce the photon + jet cross section by $\Delta \sigma_{\rm EW} = -6\%^{+3\%}_{-2\%}$ (-11%^{+3%}) at $p_T^{\gamma} = 500$ (1000) GeV, while reduction of the Z + jet cross section is roughly double this, $\Delta \sigma_{\rm EW} = -13^{+4\%}_{-1\%}$ (-22^{+4%}_{-1%}). The difference between Z and γ arises mainly from loops involving W bosons.

As these effects are primarily associated with the phase space collinear to the hard boson, we anticipate the effect on $\gamma\gamma$ to be roughly the square of the effect on γ + jet, leading to a 12–21% reduction in $\sigma(\gamma\gamma)$ for 500 GeV $< p_T^{\gamma} < 1000$ GeV. Similarly, we expect reductions in $\sigma(Z\gamma)$ [$\sigma(ZZ)$] by 18–31% [24–39%]. But these effects partly cancel in the R_1 ratios, reducing R_{1a} (R_{1b}) [R_{1c}] by just 7–12% (14–23%) [7–12%] in this p_T range. At high enough p_T , EW effects become the leading correction to our ratios, dominating over QCD effects.

Importantly, the uncertainties on these EW corrections are not large and are further reduced in our ratios. There are several scale choices which appear in the calculation of ref. [49], but the scale dependence of photons and Zs is correlated, as can be seen in figure 3 of that paper. This correlation reduces the uncertainty in the EW corrections to our ratios. We estimate that the NLO EW uncertainty from scale choices that propagates into our ratios R_{1a} (R_{1b}) [R_{1c}] is no more than ${}^{+2\%}_{-1\%}$ (${}^{+3\%}_{-1\%}$) for $p_T \sim 500$ –1000 GeV. These uncertainties are comparable in size to the uncertainties from PDFs and unknown QCD corrections.

At lower values of \bar{m}_T , the finite NLO EW corrections become important, but our resummation approximation still serves as a rough guide to their magnitudes. For $\sigma(\gamma\gamma)$ and $\sigma(ZZ)$, ref. [50] has calculated these corrections as functions of p_T . The EW correction is dominated by a logarithmically growing component over much of the p_T range relevant for our ratios, suggesting that our approximation remains applicable in this region. Moreover, comparison of ref. [50] to an earlier calculation of the $\alpha \log^2([p_T/m_{W,Z}]^2)$ term alone [67], corresponding to truncation of the resummed calculation to first nontrivial order, found agreement at the several percent level. For similar cuts to ours, ref. [50] claims reductions in $\sigma(\gamma\gamma)$ [$\sigma(ZZ)$] by 13–21% [39–60%] over the range $p_T \sim 500$ –1000 GeV. These reductions are somewhat larger than the ones we obtained, and resummation is undoubtedly an important part of the discrepancy. At somewhat lower p_T , only $\sigma(ZZ)$ shows a

¹⁹We thank T. Becher for extensive discussions and Xavier Garcia i Tormo for providing detailed results of their calculation.

clear subleading p_T -independent correction, which will certainly shift the EW corrections to R_{1b} , R_{1c} away from our leading-log predictions.

NLO EW results for $\sigma(Z\gamma)$ are given in ref. [51], but only with a fixed and low cut on $p_{T,Z}$. This makes comparison with our estimates impossible, because large logarithms of $p_{T,\gamma}/p_{T,Z}^{\text{cut}}$ arise and are indistinguishable from inclusive EW Sudakov logarithms. Still, we have no reason to suspect that the behavior of the finite EW corrections should be qualitatively different from those of $\gamma\gamma$ and ZZ.

Most importantly for our purposes, when finite pieces numerically dominate the NLO EW correction, its uncertainty arises mainly from scale variation in the EW couplings. Our earlier estimate of the uncertainty using ref. [49] is therefore an overestimate at small \bar{m}_T .

We have summarized these statements in figure 1 of section 2 by indicating the expected fractional shifts in the ratios due to the source of EW corrections derived in ref. [49], along with an estimate of their uncertainties. This shows that these EW effects might be observable in our ratios in the highest bins, where they dominate QCD effects. Furthermore, EW effects are under sufficient control that there will still be substantial sensitivity to other, non-SM contributions at high \bar{m}_T .

4.5.2 Proper choice of EW scales for on-shell external photons

Another EW issue concerns the correct choice of electromagnetic coupling corresponding to emission of a photon.²⁰ In the literature one finds preference for evaluating $\alpha(\mu_{\text{QED}})$ both at $\mu_{\text{QED}} = 0$ and at $\mu_{\text{QED}} = \min(m_Z, \sqrt{\hat{s}})$ (or some fraction thereof). Since the QED coupling runs by 7% from 0 to m_Z , this difference affects R_{1a} and R_{1c} by 7% and R_{1b} by 14%.

Typical QCD calculations may seem to suggest using $\mu_{\rm QED} \sim \sqrt{\hat{s}}$. But in contrast to a quark or gluon, we can experimentally require that a photon is on-shell and does not shower, i.e., does not form an electromagnetic jet of leptons and hadrons with a finite mass. For abelian gauge bosons, the leading effect of requiring an *on-shell* photon, rather than a photon that could be off-shell by as much as $q^2 \sim \hat{s}$, is given by running the coupling down from $\mu_{\rm QED} = \sqrt{\hat{s}}$ to $\mu_{\rm QED} = 0$. (Importantly this is not true for nonabelian gauge bosons.) This choice removes photons that, for instance, split to a $\mu^+\mu^-$ pair or mix with the ρ . We find this argument reliable in a pure color-singlet situation, such as Higgs decay to two photons.

Subtleties could arise, however, in a colored environment: soft ISR gluons are present in pp collisions and can be radiated into the photon isolation cone. On the one hand, we still want to forbid $\gamma^* \to \mu^+ \mu^-$ since this would be experimentally rejected; this tends to suggest $\mu_{\rm QED} < 2m_{\mu}$. On the other hand, we should include photons with nearby soft gluons that lie below the isolation cut $p_{T,\rm min}^{\rm had}$, which could suggest²¹ $\mu_{\rm QED} \sim p_{T,\rm min}^{\rm had}$.

²⁰We thank Z. Bern for pointing out the issue, and for conversations.

²¹Suggested to us by T. Becher following ref. [49]. A related suggestion was made by M. Schwartz.

Faced with a lack of consensus, we have chosen not to directly address this issue in this paper. Instead we use MCFM 6.8 "out of the box", for which $\mu_{\rm QED}=m_Z$ throughout. In figure 1 of section 2, we have indicated the potential shift from switching to $\mu_{\rm QED}=0$ as an overall 7% or 14% error band that is essentially flat and fully correlated across all bins. (Even if this dispute were not resolved theoretically, the measurement of the average ratio of the lowest bins would largely fix the value of $\mu_{\rm QED}$.) In no sense should this be thought of as a Gaussian error band, since no probability extends beyond the band. For now readers may adjust our results according to their individual opinions, but clearly it is important that consensus on the matter be reached in the near future.

5 Additional practical considerations

5.1 Photon isolation

In section 4 we used the smooth-cone photon-isolation method of Frixione, eq. (4.1), but this is experimentally impractical. More traditional is hard-cone isolation, simply requiring that the energy in a cone of size R_h around the photon be less than $\epsilon_h p_T^{\gamma}$. But if ϵ_h is small, a hard cone produces large logarithms due to the incomplete cancellation of virtual and soft gluon effects. Meanwhile if ϵ_h is not small, the hard cone introduces large sensitivity to the fragmentation function $D_{q\to\gamma}(z)$ at $z\to 1$, which is dangerous to a precision calculation since $D_{q\to\gamma}(z\to 1)$ has substantial associated uncertainties. The Frixione algorithm avoids these issues by removing the divergent regions of phase space that require the introduction of a fragmentation function in the first place. The isolation parameters can then be set so that no large perturbatively calculable logarithms appear. However, the smooth cone cannot be implemented experimentally since it requires the energy in a small cone around the photon to go literally to zero as that cone decreases in size. This difficulty may be evaded by using a discretized or "staircase" version of the smooth cone [47, 48]. Although sensitivity to the photon fragmentation function is thereby reintroduced, this sensitivity can be maintained small while keeping the associated logarithms of manageable size, so as to not call the accuracy of the fixed-order calculation into question.

Our staircase isolation approximates the smooth cone of eq. (4.1), which has parameters $(\delta, \epsilon) = (0.4, 0.5)$. We choose four nested cones (n = 1, 2, 3, 4) with radii $R_h^{(n)} = 0.1 \times n$, and approximate the function $\mathcal{I}(R; \epsilon, \delta)$ of eq. (4.2) by a piecewise constant function

$$\hat{\mathcal{I}}(R;\epsilon,\delta) = \epsilon \left[\frac{1 - \cos\left(\frac{1}{2}[R_h^{(n)} + R_h^{(n-1)}]\right)}{1 - \cos\delta} \right] \equiv \epsilon_h^{(n)}, \quad \text{for} \quad R_h^{(n-1)} < R < R_h^{(n)}, \quad (5.1)$$

where we define $R_h^{(0)} \equiv 0$. The constants $\epsilon_h^{(n)}$ are shown in table 4; the functions \mathcal{I} and $\hat{\mathcal{I}}$ are plotted at left in figure 15. Then our staircase isolation criterion requires

$$\sum_{h \in R^{(n)}} p_T^h < \max\left\{\epsilon_h^{(n)} p_T^{\gamma}, E_{\min}^{(n)}\right\},\tag{5.2}$$

R	ϵ_h	E_{\min}	
0.1	0.01	5 GeV	
0.2	0.07	$10 \; \mathrm{GeV}$	
0.3	0.20	$23~{ m GeV}$	
0.4	0.38	$40~{\rm GeV}$	

Table 4: Four concentric hard cones used to approximate smooth-cone isolation. R is the cone angle, ϵ_h is the energy fraction, and E_{\min} is a threshold below which we do not reject events, regardless of hadronic energy fraction in the cone. Note that the value $\epsilon_h^{(1)}$ is so small that, in our kinematic regime, isolation in the innermost cone is always controlled by the energy cutoff E_{\min} .

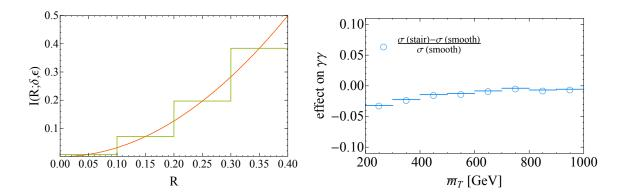


Figure 15: Comparing staircase isolation to the Frixione algorithm. (Left) The smooth curve is $\mathcal{I}(R;\epsilon,\delta)$ of eq. (4.2), while the piecewise-constant curve is $\hat{\mathcal{I}}(R;\epsilon,\delta)$ of eq. (5.1). (Right) The effect, on $\sigma(\gamma\gamma)$ at NLO, of changing the isolation procedure. Here, $\sigma(\text{smooth})$ corresponds to pure Frixione isolation, eq. (4.1), while $\sigma(\text{stair})$ is computed using eq. (5.2). At high energies, staircase isolation is indistinguishable from the Frixione algorithm; even at low energies, the difference is slight.

where the energies $E_{\min}^{(n)}$, given in table 4, are chosen so that they lie at or above the expected level of pile-up (up to an average of 60 pp collisions per crossing) over Run 2 and 3 of the LHC. Since event-by-event pile-up subtraction techniques will remove a significant fraction of the energy deposited in the isolation cone, this choice will assure that our technique will not suffer from large efficiency losses due to pile-up.

At right in figure 15, we compare our staircase isolation with the Frixione algorithm, by computing $\sigma(\gamma\gamma)$ with each isolation method and taking the relative difference of the results. The two methods differ by at most 4% [2%] in $\sigma(\gamma\gamma)$ [$\sigma(Z\gamma)$], and the difference decreases with energy. Staircase isolation thus shifts the central value of R_{1a} (R_{1b}) [R_{1c}] up by at most 2% (4%) [2%] from the values computed in section 4 with smooth-cone isolation.

Now, having seen that the two photon-isolation procedures are not substantially different for our ratios, let us discuss the uncertainties associated with the staircase method.

One source of uncertainties stems from the experimental extraction of the fragmentation function. We use the leading-order $q \to \gamma$ fragmentation function, since our NLO calculations involve working only to leading order in $q \to q \gamma$ splitting. The photon fragmentation function for a quark parent has been measured most precisely at ALEPH [68], in $Z \to \gamma +$ hadrons, in which the final state is dominated by $Z \to q\bar{q}\gamma$ and the fragmentation function contributes to the region where a quark or antiquark becomes collinear with the photon. The function extracted at leading order by ALEPH, based on a QCD analysis proposed in ref. [69], is

$$D_{\gamma \leftarrow q}^{\text{LO}}(z, \mu_0) = \frac{\alpha Q_q^2}{2\pi} \left(P_{\gamma \leftarrow q}^{(0)} \log \frac{\mu_F^2}{\mu_0^2 (1-z)^2} + C \right), \tag{5.3}$$

$$\mu_0 = 0.22^{+1.3}_{-0.19} \text{ GeV} ,$$
(5.4)

$$C = -12.1 \pm 4.3 \;, \tag{5.5}$$

where $P_{\gamma\leftarrow q}^{(0)}$ is the tree-level perturbative splitting function. Uncertainties on the two parameters appear large at first glance, but the parameters are highly correlated. ALEPH suggested that one should take the relation

$$C = -1 - \log \left(\frac{s}{2\mu_0^2} \right) \Big|_{s=m_Z^2} , \qquad (5.6)$$

and found

$$\mu_0 = 0.14^{+0.21+0.22}_{-0.08-0.04} \text{ GeV}, \quad C = -13.26.$$
 (5.7)

This uncertainty in μ_0 propagates into a minute (per-mil) uncertainty in our ratios. But since the correlation in eq. (5.6) is not assigned an uncertainty, this approach is slightly over-optimistic. On the other hand we can obtain an overly-conservative estimate if we ignore the correlation and vary both parameters independently by the uncertainties listed in eqs. (5.4) and (5.5). In this case we find uncertainties of about 1% on our ratio R_{1a} . As this is surely a considerable over-estimate, we believe that this source of uncertainty is unimportant.

Several other sources might inflate the uncertainties of the isolation contribution if not handled correctly. First is the fact that, working to NLO in $V_1^0V_2^0$ production, we have done only a leading-order calculation for quark-photon splitting (and used the corresponding LO fragmentation function). However, since the sensitivity to the fragmentation function is minimized by the staircase method, we do not think the next order correction will affect our ratios in a material way. At the same time, since none of the currently available fragmentation function fits perform any resummation of the logarithms of $\log^2(1-z)$ that appear in the perturbative fragmentation contribution, one must be careful to implement isolation in such a way that one does not weight the $z \to 1$ region of phase space too strongly. The staircase isolation that we advocate here does precisely this, in contrast to hard-cone isolation with a small radius.

Kinematic Cuts
$ m_{\ell\ell} - m_Z < 25 \text{ GeV}$
$p_T^{\ell_1} > 20 \text{ GeV}$
$p_T^{\ell_{2,3,4}} > 7 \text{ GeV}$
$ \eta(\ell) < 2.5$

Isolation Cuts			
$\Delta R_{\ell\gamma} > 0.2$			
$\Delta R_{\ell^+\ell^-} \ge 0.0$			
$p_T(j) < 0.2 \times p_T(\ell)$			
if $\Delta R_{\ell j} < 0.4$			

Table 5: Kinematic and isolation cuts imposed on daughter leptons. The leptons are p_T -ordered such that $p_T^{\ell_1} > p_T^{\ell_2} > p_T^{\ell_3} > p_T^{\ell_4}$.

5.2 Z decay and lepton isolation

Up to this point we have treated the Z as though it does not decay, and imposed the same cuts on γ and Z as shown in table 3. But the decay of the Z forces us to impose kinematic and isolation cuts on its daughter leptons and to account for the Z peak's width in defining what we mean by a Z. (We consider non-leptonic decays of the Z briefly in section 6.2.) This has a significant though highly predictable effect on the measurements.

To a good approximation we find that the effects of these three experimental realities factorize, meaning that the overall acceptance ζ of these three effects can be written as the product of separate acceptance factors:

$$\zeta = \zeta_{\Gamma,\Delta} \times \zeta_{\rm kin} \times \zeta_{\rm iso},\tag{5.8}$$

where the ζ_i are defined as a relative change to the cross section due to a particular effect: $\zeta_{\Gamma,\Delta}$ is the acceptance after requiring the dilepton mass be within Δ of the Z pole, $\zeta_{\rm kin}$ is the acceptance of our lepton kinematic cuts, and $\zeta_{\rm iso}$ is the acceptance of our lepton isolation cuts. Let us now discuss each of them in turn.

The Z's finite width and $Z-\gamma^*$ interference require that we define what we mean by a Z boson. We take a Z to be an opposite-sign same-flavor dilepton pair whose mass $m_{\ell\ell}$ falls within $\Delta=25~{\rm GeV}$ of $m_Z=91.2~{\rm GeV}$. To quantify effects of this mass window, we define $\zeta_{\Gamma,\Delta}$ as the ratio of a finite-width cross section with mass window Δ divided by the (fictitious) zero-width cross section that we have used up to now. Note $\zeta_{\Gamma,\Delta}$ can exceed 1 if the window Δ is taken sufficiently wide.

Also at this stage, to remove a divergence in the $pp \to Z\gamma$ cross section, we apply an isolation cut between leptons and photons by requiring that $\Delta R_{\ell\gamma} > 0.2$ for any lepton-photon pair in the event. We find that if we change $\Delta R_{\gamma\ell} > 0.2$ to $\Delta R_{\gamma\ell} > 0.4$, the cross section changes by less than 0.5%. This is unsurprising since the kinematic cuts of table 3 force the Z and γ to be well-separated. The small effect of this isolation cut is included in $\zeta_{\Gamma,\Delta}$.

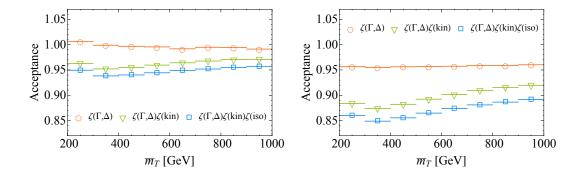


Figure 16: Effects of finite Z width and lepton cuts on $Z\gamma$ (left) and ZZ cross sections (right). Each plot is normalized by the respective cross section with no lepton cuts and $\Gamma_Z = 0$. The red circles show the effect of the Z width. The green triangles combine the width with the kinematic cuts of table 5 and photon-lepton isolation cuts. The blue squares combine these with the other lepton isolation cuts of table 5. See text for more details and notation.

We next impose realistic kinematic cuts on individual leptons, as shown in the kinematic cuts section of table 5. In order to quantify the effects of kinematic cuts on individual leptons, we define ζ_{kin} as the ratio of cross sections with and without these kinematic cuts.

Although the Z is not itself observed, we retain the cut on Zs shown in table 3; that is, we reject Zs with $|\eta| > 1.5$ even if the leptons pass the cuts in table 5. This choice is somewhat arbitrary and may not be necessary, but making different η cuts on Zs and γ s might inflate PDF uncertainties, which otherwise have substantial cancellations.

Finally, we impose isolation cuts between the daughter leptons of a Z and all the jets in the final state. Specifically, we require that $p_T(j) < 0.2 \times p_T(\ell)$ for any jet-lepton pair with $\Delta R_{\ell j} < 0.4$. The effect of these isolation cuts is described by $\zeta_{\rm iso}$. We define $\zeta_{\rm iso}$ as the ratio of cross sections with and without the jet-lepton isolation cuts.

Our Z bosons are often boosted. To avoid unnecessary acceptance losses, we do not require any lepton to be isolated from another lepton of the same flavor and opposite sign. We do not expect this to cause a large Z fake rate at the relevant \bar{m}_T .

As shown in figure 16, these cuts lower the Z acceptance; for $Z\gamma$ (ZZ) events, acceptance drops to 94% (85%) for the lowest values of \bar{m}_T , rising toward 100% (90%) at higher values. Losses are small at high \bar{m}_T because the leptons have large p_T and have similar η to the parent Z. Losses would be much greater (78% and 58% acceptance for $Z\gamma$ and ZZ) if all four leptons were required to have $p_T > 20$ GeV.

These effects thus change our ratios, reducing cross sections by 5-8% for each Z. However these effects are calculable and do not increase uncertainties. There should be no problem to include them in the theoretical predictions or unfold them from the experimental measurements.

6 Discussion and summary

6.1 Uncertainty budget

Effect	R_{1a}	R_{1b}	R_{1c}	Comments
	$(Z\gamma/\gamma\gamma)$	$(ZZ/\gamma\gamma)$	$(ZZ/Z\gamma)$	
$qq \to VVqq$	2-3%	3-3.5%	1.5–2.5%	extrapolating $p_{T,\min}^j \to 0$ (section 4.2)
$\mu_R, \mu_F \ (gg)$	0.5 – 1%	1%	1-2%	uses NLO $gg \rightarrow \gamma \gamma$ (section 4.4)
$\mu_R, \mu_F \text{ (NLO)}$	0.5 – 1%	1.5 – 2.5%	1-1.5%	varied independently (section 4.4)
PDF	0.5%	1 - 1.5%	0.5 – 1%	MSTW 2008 using MCFM (section 4.4)
EW (LL)	$^{+2\%}_{-1\%}$	+3% -1%	+2% -1%	EFT scale uncertainty (section 4.5.1)
$\alpha_{ m QED}$	7%	14%	7%	Fully correlated (section 4.5.2)

Table 6: Summary of overall uncertainty budget. The first three entries are not independent sources of uncertainty, and combining them assuming no correlation provides a conservative estimate.

In section 2, we presented our claim that the three R_1 ratios (whose central values are related but which have different cancellations among their uncertainties) are under exceptional theoretical control. Here we present a detailed breakdown of what we include in our estimate of known theory uncertainties, as shown in table 6, and justify our confidence in the small size of further higher-order effects. We now review the table line by line.

The first three lines of table 6 are not truly independent, as they are all striving to capture aspects of the uncertainty associated with higher-order corrections to our calculations of the ratios. Our goal in isolating them was to try to identify any particularly large effects, ones that would not show up in overall NLO scale variations, that we have not already included and would not cancel in our ratios. Although the separation we have made is both scheme and scale dependent and thus unphysical, our methods are probably sufficient to estimate the rough magnitude of the higher-order corrections that we did not include. We have also been quite conservative in our estimates and in how we combined uncertainties. Once NNLO calculations of all diboson processes become publicly accessible, the uncertainties from all sources should be subsumed in the scale variation of the analogous NNLO calculations, with the exception of the gg initial state, which only first appears at NNLO. For this last part, two-loop results for $\gamma\gamma$ and ZZ already exist [45, 46], as do most components of the $Z\gamma$ calculation [70], allowing for a more robust characterization of the associated uncertainties than the estimates we have performed here.

As we noted in section 4.2 above, many NNLO corrections are expected to cancel in the R_1 ratios. Valence quark scattering $qq \rightarrow V_1^0 V_2^0 qq$, which has terms that are not proportional to the LO cross sections, gives one of the largest non-canceling terms that

we cannot currently compute. Our method for obtaining these estimates was described in section 4.3.

We obtained estimates of the $O(\alpha_s^4)$ -uncertainty in $gg \to \gamma\gamma$ production by varying the scales μ_R, μ_F in $gg \to \gamma\gamma$, computed to $O(\alpha_s^3)$, up and down by a factor of two. Because of $SU(2) \times U(1)$ relations, we assumed that nearly the same relative uncertainty applies to $gg \to Z\gamma$ and $gg \to ZZ$. See section 4.4 for more details.

Although it is possible that there are other large non-cancelling NNLO effects, we have not been able to identify them. In particular, although collinear effects make a large contribution at NLO, their contribution at NNLO appears to be much smaller. Moreover, there are no other new channels or new regions of phase space that open up at this order. Consequently we naively expect other NNLO shifts to the ratios to largely cancel. We estimated these effects in section 4.4 by seeing how varying the renormalization and factorization scales for the strictly NLO calculations independently affect the ratios; the $\sim 5\%$ corrections in each channel have very substantial correlations, and largely cancel in the ratios.

PDF uncertainties are extracted from the calculations that led to figure 12. We find that they are very small for R_{1a} , and even for the other ratios are significantly smaller in percentage terms than for the individual diboson processes.

Now we turn to the EW uncertainties. The leading-log EW uncertainties, dominated by the choice of matching scales, were extracted from the threshold resummation calculation of ref. [49] as described in section 4.5. We also account for the differing views of how to set the scale for $\alpha(\mu_{\rm QED})$ by varying $\mu_{\rm QED}$ between 0 and m_Z . Note this is a window and not in any sense a 1σ Gaussian uncertainty.

One item for which we do not have an error estimation is photon isolation. An essential part of our proposal involves the use of staircase isolation, an experimentally practical approximation to the Frixone smooth-cone method, discussed in section 5.1. The use of a hard cone for isolation would introduce a substantial shift to our result and significant sensitivity to $q \to \gamma$ fragmentation.²² Staircase isolation minimizes these effects. We saw in section 5.1 that the difference between smooth and staircase cone, most important at low \bar{m}_T , is at most 2% for R_{1a} and R_{1c} , and double this for R_{1b} . The effect of experimental uncertainties on the fragmentation function, which we estimated by varying the parameters in ALEPH's fit, appears to be negligible.

²²Note that uncertainties in the fragmentation function might be reducible. The ALEPH measurement could be repeated at the LHC, using W decays arising in $t\bar{t}$ events. Selecting events with a lepton, $\not E_T$, two b tags and a loose photon, one could then reconstruct the tops and extract the probability that $W \to \gamma$ + hadrons.

6.2 Final comments

6.2.1 General reflections on our methods

We have proposed a wide variety of ratios using LO reasoning about the $SU(2) \times U(1)$ structure of the SM. Interestingly, the structure of $SU(2) \times U(1)$ and the radiation zero in the amplitude a_3 means that the naive guess for custodial-SU(2) relationships among W and Z do not hold. The only interesting relation between ZZ, $W^{\pm}Z$ and $W^{-}W^{+}$ production is an imperfect (and somewhat impractical) relation between $W^{-}W^{+}$ and ZZ, which follows only because $|a_3|^2$ is subdominant in $W^{-}W^{+}$ production. This could be generalized to a relation between $W^{-}W^{+}$, $W^{\pm}Z$ and ZZ, but the relation is complicated as well as impractical. We also saw no interesting relation between $W^{\pm}\gamma$ and $Z\gamma$. That said, charge ratios of $W^{+}Z$ to $W^{-}Z$, and of $W^{+}\gamma$ to $W^{-}\gamma$, are important tools. Although we focused on diboson ratios at high \bar{m}_T , the nice properties of these charge ratios do not require $SU(2) \times U(1)$, and would remain interesting even down to low \bar{m}_T .

An issue that we have not addressed is the experimental systematic uncertainty from fake photons. We have seen in the Higgs boson search that the experiments have fairly large contributions to their $\gamma\gamma$ searches from γ + jet. Although these decrease at moderate \bar{m}_T , partially cancel in our ratios, and are typically smaller for photons in the barrel of ATLAS and CMS, they are by no means negligible, as can be seen in ref. [71]. We have implicitly assumed that the systematic uncertainties from these fakes will be under very good control for $p_T^{\gamma} \geq 150$ GeV by the time 300 fb⁻¹ has been accumulated. If this is not true it could make the R_1 ratios, and others we have proposed, somewhat less useful.

We have limited our detailed study to NLO QCD effects, for practical reasons. Many NNLO QCD and higher order EW corrections have been performed already, so it should soon be possible to improve upon our results and, most importantly, check our uncertainty estimates. At NNLO, with two jets accompanying the two bosons, one would encounter many new issues, including vector boson scattering and potential sensitivity to new phenomena therein, as well as SU(2)-quintet amplitudes, including same-sign WW production. However, few of these issues may be essential in the ratios we propose, since the low rates for diboson production mean that theoretical predictions more precise than a few percent may often not be needed at the LHC.

Our results for the R_1 ratios involved many arbitrary choices including specific kinematic cuts, isolation requirements, binning, etc. Although we have carefully considered these choices, we have not in any sense optimized them, and further consideration, both theoretical and experimental, should be given to them.

Finally, in our results we have imposed an isolation cone around photons but not around Zs. This appears to be a sub-percent effect (for each Z) with the isolation criteria that we selected. However, at a higher energy collider this must be revisited, since at sufficiently high energy the Z and photon will have to be treated on equal footing and a photon-like isolation on the reconstructed Z will have to be applied; otherwise large EW logarithms

will afflict our ratios.

6.2.2 Other Z decays

The R_1 ratios, especially the two involving ZZ, suffer from low statistics, due to the small $Z \to \ell^+\ell^-$ branching fraction. One might wonder whether one can gain by looking at $Z\gamma$ events in which the Z decays to neutrinos, and especially at ZZ events by looking for $\ell^+\ell^-$ plus missing transverse momentum (\cancel{E}_T) . We have not explored this, but in the ATLAS measurement of the ZZ production cross section [72], such signal events are incorporated.

An obvious downside to this approach would be an inability to put the same η cuts on Zs and γ s. Since these SU(2)-singlet processes are generated in the t and u channel, they are particularly sensitive to the η cut, so having different cuts for γ and Z could potentially cause large NLO corrections due to imperfect cancellations. Also, the excellent cancellation of PDF uncertainties in R_{1a} could potentially fail. There would also be backgrounds from $W\gamma$ and WZ events where the W decays to a hadronic tau or a soft lepton, and is mistaken for an invisibly decaying Z. The ideal balance between smaller statistical uncertainties and larger theoretical uncertainties will be time-dependent, and requires study by the experimental LHC groups at the time of the measurement.

Nevertheless, there might be a practical strategy using $Z \to \nu \bar{\nu}$ events. One could measure $\gamma \gamma$ differentially, and use the R_{1a} and R_{1b} ratios to predict, in the central region, the $Z\gamma$ and ZZ distributions. Then, assuming the SM, the full $Z\gamma$ and ZZ distributions extending to larger η could be predicted with lower uncertainties, and this prediction could then be checked against events with E_T and a single γ or leptonic Z.

The option of using hadronic decays of the Z seems daunting. The backgrounds from Z- or γ -plus-jet events, where a QCD jet fakes a boosted W or Z, are not small, and will leak into the diboson measurement. Moreover, mass- and charge resolution on hadronically decaying vector bosons is poor, so one cannot distinguish $Z\gamma$ from $W^{\pm}\gamma$, processes with completely different differential distributions even at LO.

A further tool that we have not explored is the use of Z polarization, potentially of interest due to the parity violation in the SM. BSM physics might alter polarization ratios.

6.2.3 Applications of the R_1 ratios

The R_1 ratios should be useful in several ways even within the SM. First, they allow high-precision tests of SM calculations, including Monte Carlo methods. Second, they may serve as a place to explore higher-order EW effects. As we described in section 4.5, EW corrections partly cancel in these ratios, but can reach the 10–20% level, above the level of theoretical uncertainties. The fact that QCD corrections cancel rather completely,

²³A similar method is presumably needed for any ratios involving W^+W^- production, where both η and especially \bar{m}_T are somewhat uncertain in each event.

especially at high \bar{m}_T , means these ratios may serve as a particularly clean place to examine logarithmically-enhanced EW effects.

In this paper we have not addressed the question of how sensitive these variables would be to BSM phenomena. An obvious potential use of these variables is in searching for BSM interactions of the SM gauge bosons, e.g. through anomalous triple and quartic gauge couplings (aTGCs, aQCSs). In exploring this, one should use an $SU(2) \times U(1)$ invariant classification of the various operators. We leave this for future work. Wide resonances decaying to EW bosons might also alter the ratios without being observable in some simpler way. Most other phenomena would introduce additional hard jets, which would often be vetoed by our cuts, or large amounts of E_T , which would not impact the R_1 ratios but could affect ratios involving leptonic Ws, as well as any measurements that try to use $Z \to \nu \bar{\nu}$ as we outlined above. Strategies for events with additional jets and/or E_T are worth further study, but it is far from clear whether our methods can be suitably generalized to such cases.

At higher collision energy, such as a 30 or 100 TeV pp collider, these observables are probably still useful, but will perhaps be more complicated. On the one hand, finite mass effects will be completely negligible, and the fragmentation contribution for Ws and Zs will become similar to that for photons. EW corrections become quite large and could easily be observed in these ratios, as would any TeV-scale new physics effects. However, other issues, such as the non-negligible rate for a hard lepton to radiate a real EW boson, as well as the general challenges of resolving and identifying gauge bosons at ultra-high boosts, will begin to have a practical impact on precise diboson measurements. A dedicated study of this question is needed.

6.2.4 Prospects for the other ratios

What can we expect for the other ratios of eq. (2.2) at NLO? The R_1 ratios are somewhat special. First, the $\gamma\gamma$, $Z\gamma$ and ZZ processes are fully reconstructible, though at the cost of $Z \to \ell^+\ell^-$ branching fractions. By contrast, $W\gamma$ and WZ events with a single neutrino are only reconstructible up to a two-fold ambiguity, and leptonic WW events cannot be reconstructed event-by-event.

Second, $\gamma\gamma$, $Z\gamma$ and ZZ cross sections are all proportional to the singlet amplitude-squared $|a_1|^2$ at LO, and many of their NLO corrections are identical at high energy. This is not true for the other processes. A particular complication is the fact that the SU(2)-triplet amplitude-squared $|a_3|^2$ vanishes at scattering angle $\pi/2$, or in other words at $\hat{s}=4\bar{m}_T^2$. The falling PDFs assure this is a kinematic region of particular importance for production rates at hadron colliders. Differential cross sections for $W^{\pm}\gamma$, $W^{\pm}Z$ and W^-W^+ are suppressed at LO by this "radiation zero", but to different degrees, and what remains behind is different in each case. The radiation zero is removed at NLO, and consequently some ratios, particularly certain asymmetries which are quite small at LO, may end up with large NLO corrections and NNLO uncertainties. Indeed it is already

well-known that the $K_{\rm NLO/LO}$ factor for $W\gamma$ is much larger than that for $Z\gamma$ [13, 65].

Despite these challenges, there are enough variables in our list that some may evade these concerns. We are optimistic that a few of the remaining variables will be as precisely predictable as the R_1 ratios, and we plan to explore this possibility further. In the meantime, we hope that our methods will inspire invention of other precision observables, perhaps more sophisticated and less obvious, for the LHC and for hadron colliders of the future.

Acknowledgments

We are grateful for conversations with T. Becher, Z. Bern, J. Campbell, C. Rogan, G. Salam, M. Schwartz, K. Tackmann, and C. Williams. The authors were supported in part by US Department of Energy grant DE-SC0013607, and National Science Foundation grants PHY-1258729, PHY-0855591, and PHY-1216270. The computations in this paper were run on the Odyssey cluster supported by the FAS Division of Science, Research Computing Group at Harvard University. M.J.S. thanks Harvard University for support and hospitality during this project, as well as the Simons Foundation for support. For hospitality and support during this research, M.F. and M.J.S. thank the Galileo Galilei Institute, C.F. thanks the Perimeter Institute, J.S. and M.J.S. thank the CERN theory group, J.S. thanks the Munich Institute for Astro- and Particle Physics, and M.F. thanks the Aspen Center for Physics (via NSF grant PHY-1066293) and the Center for Future High Energy Physics, Beijing.

A Partonic diboson cross sections with mass corrections

In this appendix, we give the partonic diboson cross sections at LO including all dependence on m_W , m_Z . This is a straightforward modification of the formulas given in the high-energy limit in eqs. (3.17)–(3.20), (3.24)–(3.25), and (3.28) above. The partonic rates including all finite-mass effects can be written as

$$\frac{d\hat{\sigma}}{d\hat{t}}(q\bar{q}\to\gamma\gamma) = \left(\frac{1}{2}\right) \frac{\pi \alpha_2^2 s_W^4}{N_c \,\hat{s}^2} \left(2 \, Q^4\right) |\mathcal{A}_1|^2,\tag{A.1}$$

$$\frac{d\hat{\sigma}}{d\hat{t}}(q\bar{q} \to Z\gamma) = \frac{\pi \alpha_2^2 s_W^2 c_W^2}{N_c \hat{s}^2} \left(L^2 Q^2 + R^2 Q^2 \right) |\mathcal{A}_1|^2, \tag{A.2}$$

$$\frac{d\hat{\sigma}}{d\hat{t}}(q\bar{q} \to ZZ) = \left(\frac{1}{2}\right) \frac{\pi \alpha_2^2 c_W^4}{N_c \,\hat{s}^2} \left(L^4 + R^4\right) |\mathcal{A}_1|^2,\tag{A.3}$$

$$\frac{d\hat{\sigma}}{d\hat{t}}(q\bar{q}' \to W^{\pm}\gamma) = \frac{\pi |V_{ud}|^2 \alpha_2^2 s_W^2}{N_c \,\hat{s}^2} \left[\frac{Y_L^2 |\mathcal{A}_1|^2}{2} \pm 2 \, Y_L \, (\mathcal{A}_1 \mathcal{A}_3) + 4 \, |\mathcal{A}_3^{\ell}|^2 \right],\tag{A.4}$$

$$\frac{d\hat{\sigma}}{d\hat{t}}(q\bar{q}' \to W^{\pm}Z) = \frac{\pi |V_{ud}|^2 \alpha_2^2}{N_c \,\hat{s}^2} \left[\frac{s_W^2 \, t_W^2 \, Y_L^2 \, |\mathcal{A}_1|^2}{2} \mp 2 \, s_W^2 \, Y_L \, (\mathcal{A}_1 \mathcal{A}_3) \right]$$

$$+4c_W^2 |\mathcal{A}_3^{\ell}|^2 + \frac{|\mathcal{A}_{\phi}^{\ell}|^2}{2}$$
, (A.5)

$$\frac{d\hat{\sigma}}{d\hat{t}}(q\bar{q} \to W^-W^+) = \frac{\pi \alpha_2^2}{N_c \,\hat{s}^2} \left[\frac{|\mathcal{A}_1|^2}{16} \pm \frac{(\mathcal{A}_1 \mathcal{A}_3)}{2} + 2 \,|\mathcal{A}_3^{\ell}|^2 + |\mathcal{A}_{\phi}^{\ell}|^2 + |\mathcal{A}_{\phi}^{r}|^2 \right], \tag{A.6}$$

where α_2, L, R were defined in section 3.3.1 and $q\bar{q}'$ is $u\bar{d}$ $(d\bar{u})$ for W^+V^0 (W^-V^0) . In $d\hat{\sigma}(W^-W^+)$, the upper (lower) sign holds for u-type (d-type) quarks. In these formulas, the superscripts ℓ, r refer to the handedness of the incoming quarks.

The partonic cross sections above are written in terms of A_i s, generalizations of the a_i s, defined as

$$|\mathcal{A}_1|^2 = (\hat{t}\,\hat{u} - m_1^2\,m_2^2)\left(\frac{1}{\hat{t}^2} + \frac{1}{\hat{u}^2}\right) + \frac{2\,\hat{s}\,(m_1^2 + m_2^2)}{\hat{t}\,\hat{u}}\,,\tag{A.7}$$

$$(\mathcal{A}_1 \mathcal{A}_3) = (N_T^{\ell} P_s) \left(\hat{T}\hat{U}\right) \left(\frac{1}{\hat{u}} - \frac{1}{\hat{t}}\right) + \frac{1}{4} \left(\hat{t}\,\hat{u} - m_1^2 m_2^2\right) \left(\frac{1}{\hat{u}^2} - \frac{1}{\hat{t}^2}\right), \tag{A.8}$$

$$|\mathcal{A}_{3}^{h}|^{2} = (N_{T}^{h} P_{s})^{2} (\hat{T}\hat{U}) + \delta_{h\ell} \left[\frac{(N_{T}^{\ell} P_{s})}{4} (\hat{T}\hat{U}) \left(\frac{1}{\hat{t}} + \frac{1}{\hat{u}} \right) \right]$$

$$+\frac{1}{32}(\hat{t}\,\hat{u}-m_1^2\,m_2^2)\left(\frac{1}{\hat{t}^2}+\frac{1}{\hat{u}^2}\right)-\frac{1}{16}\,\frac{\hat{s}\,(m_1^2+m_2^2)}{\hat{t}\,\hat{u}}\right]\,,\qquad(A.9)$$

$$|\mathcal{A}_{\phi}^{h}|^{2} = (N_{\phi}^{h} P_{s})^{2} \left[\hat{t} \, \hat{u} + 2 \, \hat{s} \, (m_{1}^{2} + m_{2}^{2}) - m_{1}^{2} \, m_{2}^{2} \right] , \tag{A.10}$$

where m_1, m_2 are the masses of V_1, V_2 . Here we have abbreviated

$$(\hat{T}\hat{U}) \equiv \hat{t}\,\hat{u} - \hat{s}\,(m_1^2 + m_2^2) - m_1^2\,m_2^2 \tag{A.11}$$

and defined \hat{s} -channel propagators

$$P_{s} \equiv \begin{cases} \frac{1}{\hat{s} - m_{W}^{2}} & \text{for } WV^{0}, \\ \frac{1}{\hat{s} - m_{Z}^{2}} & \text{for } W^{-}W^{+}. \end{cases}$$
 (A.12)

Each P_s appears with a coefficient:

$$N_T^{\ell} = N_{\phi}^{\ell} = \frac{1}{2} \text{ for } WV^0,$$
 (A.13)

while for W^-W^+ ,

$$N_T^{\ell} = |T_3| - \frac{|Q| \, m_Z^2 \, s_W^2}{\hat{s}} \,, \tag{A.14}$$

$$N_T^r = -\frac{|Q| \, m_Z^2 \, s_W^2}{\hat{s}} \,, \tag{A.15}$$

$$N_{\phi}^{\ell} = t_W^2 Y_L \left(\frac{1}{2} - \frac{m_Z^2 c_W^2}{\hat{s}} \right) + T_3 \left(\frac{1}{2} - \frac{m_Z^2 s_W^2}{\hat{s}} \right), \tag{A.16}$$

$$N_{\phi}^{r} = t_{W}^{2} Y_{R} \left(\frac{1}{2} - \frac{m_{Z}^{2} c_{W}^{2}}{\hat{s}} \right). \tag{A.17}$$

One can obtain these coefficients by combining the γ - and Z-propagators (along with their attached coupling constants) for \hat{s} -channel production of w^-w^+ or $\phi^-\phi^+$.

B On the approximations used in $gg \to VV$ estimates

In all our studies of $gg o V_1^0 V_2^0$, we have been using MCFM's implementation of the dominant $O(\alpha_s^3)$ correction to this process, which in turn relies on the calculation of ref. [45]. This calculation computes only part of the $O(\alpha_s^2)$ and $O(\alpha_s^3)$ corrections to $pp o V_1^0 V_2^0$ production, leaving out many terms. One may reasonably wonder whether it represents a consistent calculation, and whether we can safely use it to determine overall normalizations as in figure 11, to relate the contributions for different $V_1^0 V_2^0$ processes as in eq. (4.5), and to estimate remaining scale dependence as in section 4.4.

Our methods rely upon the fact that all $O(\alpha_s^2)$ and $O(\alpha_s^3)$ terms included in ref. [45] contain a single fermion loop at amplitude level which is squared in the matrix element. The loop is proportional to the number of quark generations N_g , so these terms are of order N_g^2 , and are also proportional to a particular combination of $SU(2) \times U(1)$ charges that arise because the V_1 and V_2 gauge bosons must attach to the loop.

In the perturbative expansion of $pp \to V_1^0 V_2^0$, this proportionality to N_g^2 arises first in the leading $gg \to V_1^0 V_2^0$ box graph, and not in any other graph at this or lower order. Therefore, at order $O(\alpha_s^2)$, we may parametrically separate the loop graph from all other terms. This justifies treating the scale choices in this part of the calculation as separate from those in the NLO calculation.

This would still be true at $O(\alpha_s^3)$ if all terms proportional to N_g^2 were included. Only these terms can be involved in moderating the μ_R dependence of the $O(\alpha_s^2)$ box graph. In turn, this would justify the methods used in figure 11 to fix the normalization and in section 4.4 to estimate remaining scale dependence. Furthermore, eq. (4.5) would be true, because the N_g^2 -dependent terms for the three $V_1^0V_2^0$ processes would differ only in the $SU(2) \times U(1)$ factors arising where the γ or Z bosons attach to the fermion loop or lines (up to small effects from the top quark and from m_Z).

However, ref. [45] presents the two-loop corrections to $gg \to \gamma\gamma$ and the radiative correction $gg \to \gamma\gamma g$, but omits a term from the interference between the tree-level and one-loop-level amplitudes for the process $gg \to \gamma\gamma q\bar{q}$. This interference term is also of order N_g^2 and needs to be included to capture the full scale dependence of the $O(N_g^2)$ piece at $O(\alpha_S^2)$.

We now argue that the $gg \to V_1^0 V_2^0 q\bar{q}$ processes at $O(\alpha_s^2)$ and $O(\alpha_s^3)$ are subleading compared to what we have included. The contribution of the tree-level rate for $gg \to V_1 V_2 q\bar{q}$ was studied for $V_1 V_2 = W \gamma$ and WZ in ref. [73], and for $Z\gamma$ in ref. [74], and it turns

out to be anomalously small. In particular, even for $Z\gamma$ it turns out to be less than 30% of the $O(\alpha_s^2)$ $gg \to Z\gamma$ rate, which, as discussed in section 4.3, itself has a partial $SU(2) \times U(1)$ cancellation in the loop. For $\gamma\gamma$ and ZZ we expect the corresponding graph to be significantly smaller relative to the $O(\alpha_s^2)$ rate.

Meanwhile, at $O(\alpha_s^3)$, the interference of the corresponding amplitude against its one-loop correction does not affect the scale sensitivity of the resulting calculation. No additional μ_R sensitivity appears, since the only loops that arise are all in the form of subdiagrams that are themselves finite. Simultaneously, μ_F sensitivity is already taken into account by varying the PDF scale appropriately: the tree-level $gg \to V_1^0 V_2^0 q\bar{q}$ process has no QCD infrared divergences in the final state, so the interference term contributes only universal divergences, which are already included in the PDF evolution.

This (along with the recent paper [46]) gives us some confidence that our method for normalizing $gg \to ZZ$ and $\gamma\gamma$ has a small relative uncertainty. The correction for $Z\gamma$, suppressed at $O(\alpha_s^2)$, may have a larger relative uncertainty, but this is still small in absolute terms. More quantitatively, in the R_{1a} ratio the contribution of $gg \to V_1^0 V_2^0$ in the lowest \bar{m}_T bin is roughly +5% from $Z\gamma$ and -13% from $\gamma\gamma$, and this drops off rapidly with \bar{m}_T . Even if we took an overly conservative 30% relative uncertainty estimate for the normalization of $gg \to Z\gamma$, and ignored any correlations with $gg \to \gamma\gamma$ that would cancel in the ratio, this would translate into at most a 1.5% (< 1%) uncertainty in the lowest (highest) bin in figure 1 for R_{1a} . A similar statement applies for R_{1c} .

C Further discussion of NNLO K factors

We have assumed NNLO corrections are small compared to our $K_{\rm NLO/LO}$ factors of order 1.5. Also, as suggested in ref. [45], we assumed that the gg loop contributions give the majority (or rather, more precisely and more importantly, the largest fraction that does not cancel in ratios) of the NNLO contributions. In several cases, recently computed fully differential NNLO cross sections for the $\gamma\gamma$, $Z\gamma$, and ZZ processes feature much larger corrections than what we have claimed to expect for our observables. Here we discuss how the cases where this is true are affected by one or more of the issues we discuss in section 4.1, causing the $K_{\rm NNLO/NLO}$ factors to be larger than would be the case for our cuts and observable.

In figure 1 of ref. [61], which shows the fully-differential NNLO calculation of the $\gamma\gamma$ cross section, one sees K factors of $K_{\rm NLO/LO}\sim 3$ and $K_{\rm NNLO/NLO}\sim 1.6$. Meanwhile the gg box contribution was found to be $\approx 15\%$ of the total NNLO correction. These results would appear to cast doubt on our assumptions. However, their calculation uses fixed asymmetric cuts for the photon of $p_T^{\rm hard} \geq 40~{\rm GeV}$ and $p_T^{\rm soft} \geq 25~{\rm GeV}$, with invariant diphoton mass $m_{\gamma\gamma}$ as the observable. As the authors point out, this allows a large NLO contribution, at any $m_{\gamma\gamma}$, from events with $p_T^{\rm soft} \sim 25~{\rm GeV}$ and a large $p_T^{\rm hard}$, which leads to large logarithms. This explains both the much larger NLO corrections and (since the

gg process at NNLO only occurs with LO kinematics) the smallness of the gg contribution compared to the total NNLO correction. This interpretation of the origin of the large K factors is supported by the cross section presented in ref. [75], figure 2, which, using more symmetric fixed cuts of $p_T^{\rm hard} \geq 25$ GeV and $p_T^{\rm soft} \geq 22$ GeV, found $K_{\rm NNLO/NLO} \sim 1.3$. Recall that we used scaling asymmetric cuts that never allow $p_T^{\rm hard} \gg p_T^{\rm soft}$, so we expect we have smaller quantum corrections than in either of these cases.

Large K factors are also reported for the NNLO $Z\gamma$ cross sections in ref. [65]; see figure 5 of that paper. Here the dominant issue is not p_T cuts (for the Z, at least, the calculation imposes none), but the treatment of resonances. A cut on the photon p_T of 40 GeV (combined with lepton isolation cuts) ensures that at leading order, the Z is kinematically forbidden from decaying to $\ell^+\ell^-\gamma$. However once the $\ell^+\ell^-\gamma$ system is allowed to recoil off a jet, such a configuration becomes kinematically accessible, resulting in a large K factor at small $m_{\ell^+\ell^-\gamma}$. But one sees much smaller K factors either if the p_T cut on the photon is reduced, allowing $Z \to \ell^+\ell^-\gamma$ to arise at LO, or if $m_{\ell^+\ell^-\gamma}$ is taken much larger than m_Z . In the latter case, which is more relevant for us, it is found that $K_{\rm NNLO/NLO} \sim 1.2$ for their cuts; while the $K_{\rm NLO/LO}$ factor is not reported, we estimate from the figure that it is $\sim 1.7 - 1.8$.

Meanwhile $K_{\rm NNLO/NLO}$ factors reported for ZZ in ref. [66], for cuts matching ATLAS and CMS analyses, are about 1.15 for the 8 TeV LHC. The figure in ref. [63] for the inclusive ZZ cross section shows a $K_{\rm NNLO/NLO}$ factor growing from 1.13 to 1.17 between 8 and 13 TeV, over an $K_{\rm NLO/LO}$ factor of about 1.5.

The same figure in ref. [63] shows that the $gg \to ZZ$ loop contribution to the inclusive cross section is about 60% of the total NNLO contribution. Since it is evaluated at lowest order, this percentage has a large μ_R uncertainty. Our discussion in section 4.3 supports using a low scale in evaluating this contribution, which may increase it further. (See also the recent result of ref. [46].) Some further evidence that the gg contribution is the majority, for an appropriate observable similar to ours, was given in ref. [76], figure 6, though this involved only a partial evaluation of the NNLO contribution.

We have less evidence for the relative size of the $gg \to \gamma\gamma$ loop, except that in the case of the very large K factors of ref. [61] it can be as small as 15% of the full NNLO contribution. Changing the cuts as was done in ref. [75] reduced the $K_{\rm NNLO/NLO}$ factor to 1.3 but should have no effect on the lowest-order $gg \to \gamma\gamma$ loop calculation, which has LO kinematics, so this could bring the contribution to $\sim 30\%$. If our cuts lead to even smaller NLO K factors, as we suspect, this could bring the $gg \to \gamma\gamma$ loop into the majority.

For $Z\gamma$, coherent cancellations between up and down quarks in the loop cause the $gg \to Z\gamma$ loop contribution to be a few times smaller than the other two, relative to the NLO calculation. (See our figure 10.) Although ref. [65] reports this loop is only 6–9% of the total NNLO correction, one can see from figure 5 of that paper that this percentage increases to $\sim 20\%$ once the $Z^*\gamma$ system is well above the Z pole. This is consistent with our estimate of the $Z\gamma$ contribution being quite uncertain in relative terms but of little importance in

absolute terms.

In sum, we find no clear inconsistencies in the literature between our assumptions and existing calculations.

References

- [1] R. W. Brown and K. O. Mikaelian, W^+W^- and Z^0Z^0 Pair Production in e^+e^- , pp, $\bar{p}p$ Colliding Beams, Phys. Rev. **D19** (1979) 922.
- [2] R. W. Brown, D. Sahdev, and K. O. Mikaelian, $W^{\pm}Z^{0}$ and $W^{\pm}\gamma$ Pair Production in νe , pp, and $\bar{p}p$ Collisions, Phys. Rev. **D20** (1979) 1164.
- [3] K. O. Mikaelian, M. A. Samuel, and D. Sahdev, *The Magnetic Moment of Weak Bosons Produced in pp and pp̄ Collisions, Phys. Rev. Lett.* **43** (1979) 746.
- [4] B. L. Combridge, Consequences of the Photon-Gluon Induced Couplings of QCD, Nucl. Phys. B174 (1980) 243.
- [5] E. W. N. Glover and J. J. van der Bij, Z boson pair production via gluon fusion, Nucl. Phys. B321 (1989) 561.
- [6] J. Smith, D. Thomas, and W. L. van Neerven, QCD Corrections to the Reaction $p\bar{p} \to W\gamma$ X, Z. Phys. C44 (1989) 267.
- [7] J. Ohnemus and J. F. Owens, An $O(\alpha_s)$ calculation of hadronic ZZ production, Phys. Rev. **D43** (1991) 3626–3639.
- [8] B. Mele, P. Nason, and G. Ridolfi, QCD radiative corrections to Z boson pair production in hadronic collisions, Nucl. Phys. **B357** (1991) 409–438.
- [9] J. Ohnemus, An $O(\alpha_s)$ calculation of hadronic $W^{\pm}Z$ production, Phys. Rev. **D44** (1991) 3477–3489.
- [10] J. Ohnemus, An $O(\alpha_s)$ calculation of hadronic W⁻W⁺ production, Phys. Rev. **D44** (1991) 1403–1414.
- [11] S. Frixione, P. Nason, and G. Ridolfi, Strong corrections to WZ production at hadron colliders, Nucl. Phys. **B383** (1992) 3–44.
- [12] B. Bailey, J. F. Owens, and J. Ohnemus, $An O(\alpha_s)$ Monte Carlo calculation of hadronic double photon production, Phys. Rev. **D46** (1992) 2018–2027.
- [13] J. Ohnemus, $O(\alpha_s)$ calculations of hadronic $W^{\pm}\gamma$ and $Z\gamma$ production, Phys. Rev. **D47** (1993) 940–955.
- [14] S. Frixione, A Next-to-leading order calculation of the cross-section for the production of W⁺W⁻ pairs in hadronic collisions, Nucl. Phys. **B410** (1993) 280–324.
- [15] L. J. Dixon, Z. Kunszt, and A. Signer, Helicity amplitudes for $O(\alpha_s)$ production of W^+W^- , $W^{\pm}Z$, ZZ, $W^{\pm}\gamma$, or $Z\gamma$ pairs at hadron colliders, Nucl. Phys. **B531** (1998) 3–23, [hep-ph/9803250].
- [16] J. M. Campbell and R. K. Ellis, An Update on vector boson pair production at hadron colliders, Phys. Rev. D60 (1999) 113006, [hep-ph/9905386].
- [17] J. M. Campbell, R. K. Ellis, and C. Williams, Vector boson pair production at the LHC, JHEP 07 (2011) 018, [arXiv:1105.0020].

- [18] CMS Collaboration, S. Chatrchyan et al., Measurement of $W\gamma$ and $Z\gamma$ production in pp collisions at $\sqrt{s} = 7$ TeV, Phys. Lett. B701 (2011) 535–555, [arXiv:1105.2758].
- [19] **CMS** Collaboration, S. Chatrchyan et al., Measurement of the Production Cross Section for Pairs of Isolated Photons in pp collisions at $\sqrt{s} = 7$ TeV, JHEP **01** (2012) 133, [arXiv:1110.6461].
- [20] **ATLAS** Collaboration, G. Aad et al., Measurement of isolated-photon pair production in pp collisions at $\sqrt{s} = 7$ TeV with the ATLAS detector, JHEP **01** (2013) 086, [arXiv:1211.1913].
- [21] **ATLAS** Collaboration, G. Aad et al., Measurements of $W\gamma$ and $Z\gamma$ production in pp collisions at $\sqrt{s} = 7$ TeV with the ATLAS detector at the LHC, Phys.Rev. **D87** (2013), no. 11 112003, [arXiv:1302.1283].
- [22] ATLAS Collaboration, Measurement of the total ZZ production cross section in proton-proton collisions at $\sqrt{s} = 8$ TeV in 20 fb⁻¹ with the ATLAS detector, Tech. Rep. ATLAS-CONF-2013-020, CERN, Geneva, Mar, 2013.
- [23] **ATLAS** Collaboration, A Measurement of $W^{\pm}Z$ Production in Proton-Proton Collisions at $\sqrt{s} = 8$ TeV with the ATLAS Detector, Tech. Rep. ATLAS-CONF-2013-021, ATLAS-COM-CONF-2013-016, CERN, Geneva, 2013.
- [24] CMS Collaboration, Measurement of WZ production rate, Tech. Rep. CMS-PAS-SMP-12-006, CERN, Geneva, 2013.
- [25] **ATLAS** Collaboration, A. collaboration, Measurement of the W^+W^- production cross section in proton-proton collisions at $\sqrt{s} = 8$ TeV with the ATLAS detector, Tech. Rep. ATLAS-CONF-2014-033, Geneva, Jul, 2014.
- [26] CMS Collaboration, V. Khachatryan et al., Measurement of the $pp \to ZZ$ production cross section and constraints on anomalous triple gauge couplings in four-lepton final states at $\sqrt{s} = 8$ TeV, Phys. Lett. B740 (2015) 250–272, [arXiv:1406.0113].
- [27] **CMS** Collaboration, V. Khachatryan et al., Measurement of the $Z\gamma$ production cross section in pp collisions at 8 TeV and search for anomalous triple gauge boson couplings, JHEP **04** (2015) 164, [arXiv:1502.05664].
- [28] CMS Collaboration, V. Khachatryan et al., Measurement of the W^+W^- cross section in pp collisions at $\sqrt{s} = 8$ TeV and limits on anomalous gauge couplings, arXiv:1507.03268.
- [29] **ATLAS** Collaboration, Inclusive spectra of isolated di-photon candidates using 6.4 pb⁻¹ of pp collisions at $\sqrt{s} = 13$ TeV, Tech. Rep. ATL-PHYS-PUB-2015-20, CERN, Geneva, Jul, 2015.
- [30] CKMfitter Group Collaboration, J. Charles, A. Hocker, H. Lacker, S. Laplace, F. R. Le Diberder, J. Malcles, J. Ocariz, M. Pivk, and L. Roos, CP violation and the CKM matrix: Assessing the impact of the asymmetric B factories, Eur. Phys. J. C41 (2005) 1–131, [hep-ph/0406184].
- [31] A. Djouadi, Precision Higgs coupling measurements at the LHC through ratios of production cross sections, Eur. Phys. J. C73 (2013) 2498, [arXiv:1208.3436].
- [32] F. Goertz, A. Papaefstathiou, L. L. Yang, and J. Zurita, Measuring the Higgs boson self-coupling at the LHC using ratios of cross sections, in 25th Rencontres de Blois on Particle Physics and Cosmology Blois, France, May 26-31, 2013, 2013. arXiv:1309.3805.
- [33] S. Banerjee, T. Mandal, B. Mellado, and B. Mukhopadhyaya, Cornering Dimension-6 HVV Interactions at High Luminosity LHC: The Role of Event Ratios, arXiv:1505.00226.

- [34] S. Ask, M. A. Parker, T. Sandoval, M. E. Shea, and W. J. Stirling, Using γ +jets production to calibrate the Standard Model $Z(\rightarrow \nu\nu)$ +jets background to new physics processes at the LHC, JHEP 10 (2011) 058, [arXiv:1107.2803].
- [35] Z. Bern, G. Diana, L. J. Dixon, F. Febres Cordero, S. Höche, H. Ita, D. A. Kosower, D. Maître, and K. J. Ozeren, *Driving Missing Data at Next-to-Leading Order*, *Phys. Rev.* D84 (2011) 114002, [arXiv:1106.1423].
- [36] Z. Bern, G. Diana, L. J. Dixon, F. Febres Cordero, S. Höche, H. Ita, D. A. Kosower, D. Maître, and K. J. Ozeren, Missing Energy and Jets for Supersymmetry Searches, Phys. Rev. D87 (2013), no. 3 034026, [arXiv:1206.6064].
- [37] CMS Collaboration, S. Chatrchyan et al., Search for new physics in the multijet and missing transverse momentum final state in proton-proton collisions at $\sqrt{s} = 8$ TeV, JHEP **06** (2014) 055, [arXiv:1402.4770].
- [38] S. A. Malik and G. Watt, Ratios of W and Z cross sections at large boson p_T as a constraint on PDFs and background to new physics, JHEP 1402 (2014) 025, [arXiv:1304.2424].
- [39] CMS Collaboration, V. Khachatryan et al., Comparison of the Z/γ^* +jets to γ +jets cross sections in pp collisions at $\sqrt{s}=8$ TeV, arXiv:1505.06520.
- [40] **ATLAS** Collaboration, G. Aad et al., Measurement of the inclusive W^{\pm} and Z/gamma cross sections in the electron and muon decay channels in pp collisions at $\sqrt{s} = 7$ TeV with the ATLAS detector, Phys. Rev. **D85** (2012) 072004, [arXiv:1109.5141].
- [41] **ATLAS** Collaboration, Measurement of W and Z Boson Production Cross Sections in pp Collisions at $\sqrt{s} = 13$ TeV in the ATLAS Detector, Tech. Rep. ATLAS-CONF-2015-039, CERN, Geneva, Aug, 2015.
- [42] D. Becciolini, M. Gillioz, M. Nardecchia, F. Sannino, and M. Spannowsky, Constraining new colored matter from the ratio of 3 to 2 jets cross sections at the LHC, Phys. Rev. D91 (2015), no. 1 015010, [arXiv:1403.7411].
- [43] M. L. Mangano and J. Rojo, Cross Section Ratios between different CM energies at the LHC: opportunities for precision measurements and BSM sensitivity, JHEP 08 (2012) 010, [arXiv:1206.3557].
- [44] M. L. Mangano, T. Plehn, P. Reimitz, T. Schell, and H.-S. Shao, *Measuring the Top Yukawa Coupling at 100 TeV*, arXiv:1507.08169.
- [45] Z. Bern, L. J. Dixon, and C. Schmidt, *Isolating a light Higgs boson from the diphoton background at the CERN LHC*, Phys. Rev. **D66** (2002) 074018, [hep-ph/0206194].
- [46] F. Caola, K. Melnikov, R. Rntsch, and L. Tancredi, QCD corrections to ZZ production in gluon fusion at the LHC, arXiv:1509.06734.
- [47] T. Binoth et al., The SM and NLO Multileg Working Group: Summary report, in Physics at TeV colliders. Proceedings, 6th Workshop, dedicated to Thomas Binoth, Les Houches, France, June 8-26, 2009, pp. 21–189, 2010. arXiv:1003.1241.
- [48] M. Hance, Measurement of Inclusive Isolated Prompt Photon Production in Proton-Proton Collisions at $\sqrt{s} = 7$ TeV with the ATLAS Detector. PhD thesis, Philadelphia U., 2011.
- [49] T. Becher and X. Garcia i Tormo, Electroweak Sudakov effects in W, Z and γ production at large transverse momentum, Phys.Rev. D88 (2013), no. 1 013009, [arXiv:1305.4202].

- [50] A. Bierweiler, T. Kasprzik, and J. H. Kühn, Vector-boson pair production at the LHC to $\mathcal{O}(\alpha^3)$ accuracy, JHEP 12 (2013) 071, [arXiv:1305.5402].
- [51] A. Denner, S. Dittmaier, M. Hecht, and C. Pasold, NLO QCD and electroweak corrections to $Z + \gamma$ production with leptonic Z-boson decays, arXiv:1510.08742.
- [52] J. Alwall, R. Frederix, S. Frixione, V. Hirschi, F. Maltoni, O. Mattelaer, H. S. Shao, T. Stelzer, P. Torrielli, and M. Zaro, The automated computation of tree-level and next-to-leading order differential cross sections, and their matching to parton shower simulations, JHEP 07 (2014) 079, [arXiv:1405.0301].
- [53] A. D. Martin, W. J. Stirling, R. S. Thorne, and G. Watt, Parton distributions for the LHC, Eur. Phys. J. C63 (2009) 189–285, [arXiv:0901.0002].
- [54] A. Banfi, G. P. Salam, and G. Zanderighi, NLL+NNLO predictions for jet-veto efficiencies in Higgs-boson and Drell-Yan production, JHEP 06 (2012) 159, [arXiv:1203.5773].
- [55] A. Banfi, P. F. Monni, G. P. Salam, and G. Zanderighi, Higgs and Z-boson production with a jet veto, Phys. Rev. Lett. 109 (2012) 202001, [arXiv:1206.4998].
- [56] F. J. Tackmann, J. R. Walsh, and S. Zuberi, Resummation Properties of Jet Vetoes at the LHC, Phys. Rev. D86 (2012) 053011, [arXiv:1206.4312].
- [57] M. Rubin, G. P. Salam, and S. Sapeta, Giant QCD K-factors beyond NLO, JHEP 09 (2010) 084, [arXiv:1006.2144].
- [58] S. Frixione and G. Ridolfi, Jet photoproduction at HERA, Nucl. Phys. B507 (1997) 315–333, [hep-ph/9707345].
- [59] A. Banfi and M. Dasgupta, Dijet rates with symmetric E(t) cuts, JHEP **01** (2004) 027, [hep-ph/0312108].
- [60] S. Frixione, Isolated photons in perturbative QCD, Phys. Lett. B429 (1998) 369–374, [hep-ph/9801442].
- [61] S. Catani, L. Cieri, D. de Florian, G. Ferrera, and M. Grazzini, Diphoton production at hadron colliders: a fully-differential QCD calculation at NNLO, Phys. Rev. Lett. 108 (2012) 072001, [arXiv:1110.2375].
- [62] M. Grazzini, S. Kallweit, D. Rathlev, and A. Torre, $Z\gamma$ production at hadron colliders in NNLO QCD, Phys. Lett. **B731** (2014) 204–207, [arXiv:1309.7000].
- [63] F. Cascioli, T. Gehrmann, M. Grazzini, S. Kallweit, P. Maierhöfer, A. von Manteuffel, S. Pozzorini, D. Rathlev, L. Tancredi, and E. Weihs, ZZ production at hadron colliders in NNLO QCD, Phys. Lett. B735 (2014) 311–313, [arXiv:1405.2219].
- [64] T. Gehrmann, M. Grazzini, S. Kallweit, P. Maierhöfer, A. von Manteuffel, S. Pozzorini, D. Rathlev, and L. Tancredi, W⁺W⁻ Production at Hadron Colliders in Next to Next to Leading Order QCD, Phys. Rev. Lett. 113 (2014), no. 21 212001, [arXiv:1408.5243].
- [65] M. Grazzini, S. Kallweit, and D. Rathlev, $W\gamma$ and $Z\gamma$ production at the LHC in NNLO QCD, JHEP **07** (2015) 085, [arXiv:1504.01330].
- [66] M. Grazzini, S. Kallweit, and D. Rathlev, ZZ production at the LHC: fiducial cross sections and distributions in NNLO QCD, arXiv:1507.06257.
- [67] E. Accomando, A. Denner, and A. Kaiser, Logarithmic electroweak corrections to gauge-boson pair production at the LHC, Nucl. Phys. B706 (2005) 325–371, [hep-ph/0409247].

- [68] **ALEPH** Collaboration, D. Buskulic et al., First measurement of the quark to photon fragmentation function, Z. Phys. **C69** (1996) 365–378.
- [69] E. W. N. Glover and A. G. Morgan, Measuring the photon fragmentation function at LEP, Z. Phys. C62 (1994) 311–322.
- [70] T. Gehrmann, L. Tancredi, and E. Weihs, Two-loop QCD helicity amplitudes for $gg \to Zg$ and $gg \to Z\gamma$, JHEP **04** (2013) 101, [arXiv:1302.2630].
- [71] **CMS** Collaboration, V. Khachatryan et al., Search for diphoton resonances in the mass range from 150 to 850 GeV in pp collisions at sqrt(s) = 8 TeV, Phys. Lett. **B750** (2015) 494–519, [arXiv:1506.02301].
- [72] **ATLAS** Collaboration, G. Aad et al., Measurement of ZZ production in pp collisions at $\sqrt{s} = 7$ TeV and limits on anomalous ZZZ and ZZ γ couplings with the ATLAS detector, JHEP **03** (2013) 128, [arXiv:1211.6096].
- [73] K. L. Adamson, D. de Florian, and A. Signer, Gluon induced contributions to WZ and W gamma production at NNLO, Phys. Rev. **D65** (2002) 094041, [hep-ph/0202132].
- [74] K. L. Adamson, D. de Florian, and A. Signer, Gluon induced contributions to $Z\gamma$ production at hadron colliders, Phys. Rev. **D67** (2003) 034016, [hep-ph/0211295].
- [75] L. Cieri, NNLO QCD results for diphoton production at the LHC and the Tevatron, Nuovo Cim. C036 (2013), no. 06 169–176, [arXiv:1305.5101].
- [76] F. Campanario, M. Rauch, and S. Sapeta, ZZ production at high transverse momenta beyond NLO QCD, JHEP 08 (2015) 070, [arXiv:1504.05588].