High-density hyperuniform materials can be transparent

O. Leseur, R. Pierrat, and R. Carminati* ESPCI ParisTech, PSL Research University, CNRS, Institut Langevin, 1 rue Jussieu, F-75005, Paris, France (Dated: August 15, 2018)

We show that materials made of scatterers distributed on a stealth hyperuniform point pattern can be transparent at densities for which an uncorrelated disordered material would be opaque due to multiple scattering. The conditions for transparency are analyzed using numerical simulations, and an explicit criterion is found based on a perturbative theory. The broad applicability of the concept offers perspectives for various applications in photonics, and more generally in wave physics.

PACS numbers: 42.25.Dd, 61.43.Dq

INTRODUCTION

The study of light propagation in scattering media has been a very active field in the past decades, stimulated by fundamental questions in mesoscopic physics [1, 2] and by the development of innovative imaging techniques [3]. Recently, a new trend has emerged, with the possibility to control electromagnetic wave propagation in disordered media up to the optical frequency range. On the one hand, wavefront shaping techniques offer the possibility to overcome the distorsions induced by a scattering material, even in the multiple scattering regime [4–6]. On the other hand, the possibility to engineer the disorder itself, by controlling the degree of structural correlation, opens new perspectives for the design of materials with specific properties (e.g., absorbers or filters for photonics) [7–11]. These materials combine the advantages of disordered materials, in terms of process scalability and robustness to fabrication errors, with the possibility to develop a real engineering of their scattering and transport properties through the control of the degree of correlation in the disorder. For example, it has been shown that correlations can substantially change basic transport properties, such as the mean-free path [12], the density of states [13, 14] including the appearance of bandgaps [15–17], or the Anderson localization length [18].

A specific class of correlated materials has appeared recently, initially referred to as "superhomogeneous materials" [19], and now called "hyperuniform materials" [20]. These materials are made of discrete scatterers distributed on a hyperuniform point pattern, a correlated pattern with a structure factor $S(\mathbf{q})$ vanishing in the neighborhood of $|\mathbf{q}| = 0$. The geometrical properties of hyperuniform point patterns have been extensively studied, in particular in terms of packing properties [21–25]. Regarding wave propagation, it has been shown that bandgaps could be observed for electromagnetic waves in two-dimensional (2D) disordered hyperuniform materials [26–30]. Although understanding the origin of the bandgaps is still a matter of study [31, 32], these results have stimulated the design and fabrication of threedimensional (3D) hyperuniform structures for wave control at optical frequencies [33, 34].

In this Letter, we demonstrate that stealth hyperuniform point patterns, a special class of hyperuniform structures for which $S(\mathbf{q}) = 0$ in a finite domain around $|\mathbf{q}| = 0$, offer the possibility to design disordered materials that can be both dense and transparent, in a specific and broad range of frequencies and directions of incidence. The analysis is based on full numerical simulations and theoretical modelling. In the single scattering regime, transparency can be explained in simple terms, as a direct consequence of the vanishing of the structure factor. Interestingly, transparency can survive in the multiple scattering regime, under a general condition that we establish using a theoretical analysis that applies to a broad range of materials.

HYPERUNIFORM POINT PATTERNS

A distribution of points in space is hyperuniform when the normalized variance of the number of points within a sphere of radius R vanishes when R tends to infinity [20]. In other words, the fluctuations in the number of points in a volume increase slower with the volume than the average number of points, a feature at the origin of the name "hyperuniform". In Fourier space, this is equivalent to stating that the structure factor defined as [35, 36]

$$S(\mathbf{q}) = \frac{1}{N} \left| \sum_{j=1}^{N} \exp[i\mathbf{q} \cdot \mathbf{r}_j] \right|^2$$
 (1)

vanishes in the neighborhood of $|\mathbf{q}| = 0$ [23], with N the number of points and \mathbf{r}_j their positions. In this work we study scattering of light or other electromagnetic waves by disordered materials made of discrete scatterers whose positions coincide with a hyperuniform point pattern. In the present work, we restrict the numerical study to 2D materials, which is convenient for the sake of computer time, while the theory developed in the last section covers both 2D and 3D geometries. Although the design of 3D materials is a major goal, the interest of 2D architectures should not be underestimated. Artificial 2D

2D microstructure [38].

The first step consists in generating 2D stealth hyperuniform point patterns. We have adapted the algorithm described in Refs. [21, 39, 40], and based on the minimization of an interaction potential (see section 1 of link). The 2D medium used in the numerical simulations fills a square region with size L and volume $V = L^2$, with periodic boundary conditions to avoid finite-size effects. We consider hyperuniform point distributions such that $S(\mathbf{q}) = 0$ in a square domain Ω of reciprocal space with size K, and centered at the origin. The square shape of Ω has been chosen for convenience. Although it induces an anisotropy in the structure factor, this choice does not affect the generality of the transparency property discussed in this work. Due to the periodic boundary conditions, the structure factor $S(\mathbf{q})$ is controlled on a finite number of points located on a square lattice inside Ω , and separated by $2\pi/L$. The number of points M(K) depends on the size K of the domain Ω , and satisfies $2M(K) + 1 = (K^2L^2)/(4\pi^2)$, where the factor of 2 results from the symmetry property $S(\mathbf{q}) = S(-\mathbf{q})$ and the "+1" correction accounts for the fact that the value of the structure factor at the exact point $\mathbf{q} = 0$ cannot be controlled $[S(\mathbf{q}=0)=N]$. For large K, the system is very constraint, creating stronger correlations in the point pattern. The degree of order in hyperuniform structures is usually measured by the parameter $\chi = M(K)/(2N)$. For $\chi = 0$, the system is uncorrelated (fully disordered), while for $\chi = 1$, the system is a perfect crystal [21]. From the expression of M(K), one immediatly gets $K = (2\pi)L^{-1}\sqrt{4N\chi+1}$, showing that by increasing K, one increases the degree of order in the point pattern. An example of point distribution generated numerically is shown in Fig. 1 (a), together with the corresponding structure factor averaged over 20 configurations in Fig. 1 (b). In the square area Ω , the structure factor vanishes [except at the origin where $S(\mathbf{q}=0)=N$]. For the sake of comparison, an uncorrelated pattern with the same number of points is shown in Fig. 1 (c), with the corresponding structure factor in Fig. 1 (d). The structure factor of the uncorrelated disordered medium is almost everywhere close to unity.

SCATTERING FROM STEALTH HYPERUNIFORM MATERIALS

A hyperuniform scattering material is built by dressing each point with an electric polarizability $\alpha(\omega)$ describing the electrodynamic response of the individual scatterers at frequency ω (in this study the scatterers are assumed

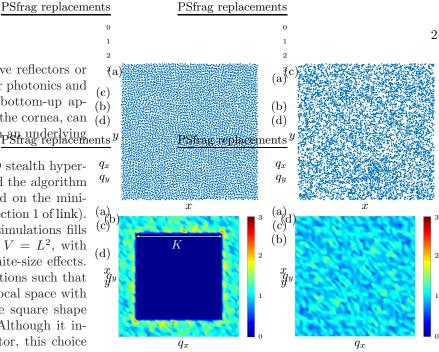


FIG. 1: (a) Hyperuniform medium generated with N = 90000and $\chi = 0.222$. (b) Structure factor of the hyperuniform medium averaged over 20 configurations. (c) Uncorrelated medium generated with N = 90000 and $\chi = 0$. (d) Structure factor of the uncorrelated medium.

to be much smaller than the wavelength and treated in the electric-dipole limit). For 2D waves with an electric field parallel to the invariance axis of the scatterers, the polarizability is $\alpha(\omega) = -4\gamma c^2/[\omega_0(\omega^2 - \omega_0^2 + i\gamma\omega^2/\omega_0)],$ where ω_0 is the resonant frequency and γ the linewidth, this expression being consistent with the optical theorem (energy conservation). The scattering medium is illuminated by a Gaussian beam at normal incidence (direction defined by wavevector \mathbf{k}_i) and focused in the middle of the medium, as shown in Fig. 2 (a). The beam waist wis chosen large compared to the wavelength to mimic a weakly focussed beam similar to a plane wave. The electric field is calculated numerically by solving Maxwell's equations using the coupled dipoles method [41]. A description of the method in a similar geometry can be found in Ref. [42]. It allows us to compute the scattered electric field $E_{\rm sca}(\mathbf{r})$ at any position inside or outside the medium. In wave scattering by disordered media, a measurable quantity is the average diffuse intensity, proportional to the average power radiated in a given direction in the far field (defined by wavevector \mathbf{k}_s). When $k_0 r \gg 1$, r being the observation distance and $k_0 = \omega/c = 2\pi/\lambda$, with c the speed of light and λ the wavelength in vaccum, the scattered field takes the asymptotic form

$$E_{\rm sca}(\mathbf{r},\omega) = \frac{i(1-i)}{4\sqrt{\pi k_0 r}} \exp[ik_0 r] E_{\rm sca}(\theta,\omega)$$
 (2)

where θ is the observation angle (angle between \mathbf{k}_i and \mathbf{k}_{s}) indicated in Fig. 2 (a). By definition, the far-field average diffuse intensity is

$$I_{\text{diff}}(\theta,\omega) = \langle |E_{\text{sca}}(\theta,\omega)|^2 \rangle - |\langle E_{\text{sca}}(\theta,\omega) \rangle|^2$$
 (3)

where $\langle \ldots \rangle$ denotes an average over the configurations of disorder (positions of scatterers).

We first consider the single scattering regime, defined by $b_B(\omega) < 1$, where $b_B(\omega) = L/\ell_B(\omega)$ is the optical thickness in the independent scattering (or Boltzmagig) = 0 approximation, for which the scattering mean free path q_y is $\ell_B(\omega) = [\rho \sigma_s(\omega)]^{-1}$ and the condition $k_0 \ell_B(\omega) \gg 1$ is satisfied. Here $\rho = N/V$ is the number density of scatterers and $\sigma_s(\omega) = (k_0^3/4)|\alpha(\omega)|^2$ their scattering cross section. Under plane-wave illumination with amplitude E_0 , it is well-known that the diffuse intensity can be directly written in terms of the average structure factor. The full expression takes the following form (see section 2 of link):

$$I_{\text{diff}}(\theta,\omega) \propto N \langle S(\mathbf{q}) \rangle |E_0|^2 - \frac{N^2}{V^2} |\Theta(\mathbf{q})|^2 |E_0|^2$$
 (4)

where $\mathbf{q} = \mathbf{k}_s - \mathbf{k}_i$ is the scattered wavevector. In the right-hand side, $\Theta(\mathbf{q})$ is the Fourier transform of a window function equal to unity inside the volume V occupied by the medium and vanishing outside. This function describes the diffraction pattern of the finite size volume V, and in practice is sharply peaked around $\mathbf{q} = 0$. In particular, for $\mathbf{q} = 0$ corresponding to forward scattering, the two terms in the right-hande side in (4) exactly compensate each other.

In the single scattering regime, the vanishing of $S(\mathbf{q})$ in a finite domain Ω suppresses scattering for a given frequency and/or angular range, a property at the origin of the denomination stealth hyperuniform materials [39]. To illustrate this interesting behavior, we choose the parameters such that $b_B = 0.5$, and we change the incident wavelength, or equivalently k_0 , in order to tune the range of scattered wavevector $\mathbf{q} = \mathbf{k}_s - \mathbf{k}_i = k_0 \hat{\mathbf{k}}_s - k_0 \hat{\mathbf{k}}_i$ that is involved in the scattering process (here denotes a unit vector). The first situation is chosen with $k_0 = K/8$, so that the circle described by the scattered wavevector q in Fig. 2 (b) lies entirely within the domain Ω . In this case we expect a substantial reduction of scattering for a hyperuniform material [with $S(\mathbf{q}) \simeq 0$ in Ω], compared to a fully disordered material with the same density of scatterers. This is observed in Fig. 2 (c), where we plot the average diffuse intensity versus the observation angle θ calculated from the full numerical simulation without approximation (the averaging is performed over 20 configurations). Also note that this regime is observed as long as the circle described by the scattered wavevector \mathbf{q} lies entirely within the domain Ω , independently on the exact shape of Ω . For the uncorrelated disordered medium (red dashed line), a diffuse intensity pattern is observed, while for the hyperuniform structure made with the same scatterers and the same density, the diffuse intensity (blue line) is negligible [reduced by a factor of about 800, so that it is hardly visible in Fig. 2 (c)].

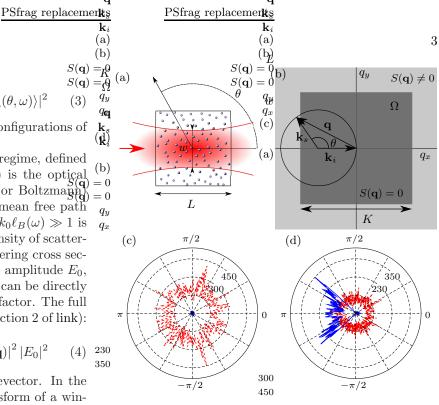


FIG. 2: (a) Scattering geometry. The 2D medium is illuminated by a Gaussian beam at normal incidence (beam waist $w=60/k_0$), and the diffuse intensity is calculated in direction θ . (b) Schematic view of the domain described by the scattered wavevector $\mathbf{q}=\mathbf{k}_s-\mathbf{k}_i$ in Fourier space. For a hyperuniform material, the structure factor vanishes in the square domain Ω . (c) Angular pattern of the average diffuse intensity in the single-scattering regime $(b_B=0.5)$ for a hyperuniform medium with $k_0=K/8$ (blue line) and for uncorrelated disorder (red dashed line). The same scatterers and the same density are used in both cases, the intensity is averaged over 20 configurations, and $k_0\ell_B=444$. (d) Same as (c) with $k_0=K/3.5$ and $k_0\ell_B=1015$.

For smaller wavelengths (larger k_0), another behavior can be observed. Choosing $k_0 = K/3.5$ as an illustrative example, the circle described by the scattered wavevector q in Fig. 2 (b) is now only partially included inside the domain Ω . Therefore, a reduced level of scattering, due to a vanishing structure factor, is expected only for the observation angles $\theta \in [-\theta_{\lim}, +\theta_{\lim}]$ such that **q** falls within Ω . Theoretically, we find $\theta_{\lim} = \arccos[1 - K/(2k_0)] =$ 138°. The result of the full numerical simulation of the diffuse intensity pattern is shown in Fig. 2 (d). The change between the pattern produced by an uncorrelated disordered medium (red dashed line) and the hyperuniform material (blue line) is clearly visible. For the latter, scattering is suppressed for a wide angular range, with a value $\theta_{\rm lim} = 134^{\circ}$ in good agreement with the estimate from single-scattering theory (for $b_B = 0.5$ higher order scattering is not fully negligible). Finally, let us note that in terms of frequency bandwidth for a predefined angular range $[-\theta_{\lim}, +\theta_{\lim}]$, scattering would be suppressed for all wavelengths satisfying $\lambda > \lambda_{\text{lim}}$, with $\lambda_{\lim} = (4\pi/K)(1 - \cos\theta_{\lim}).$

The examples above have illustrated the interest of hyperuniform point patterns in the design of materials with a tunable level of scattering. An interesting question is to see under which conditions these properties could survive in the multiple scattering regime. The transport of the average intensity in this case is well described by the radiative transfer equation (RTE) [43], that is derived from the Bethe-Salpeter equation in the limit $k_0 \ell_B \gg 1$ [2]. In this framework, the angular dependence of the diffuse intensity is driven by the phase function $p(\mathbf{u}, \mathbf{u}')$, where \mathbf{u}' and \mathbf{u} are unit vectors denoting the incoming and outgoing directions. For subwavelength scatterers, the phase function is connected to the average structure factor through the relation (see section 3 of link):

$$p(\mathbf{u}, \mathbf{u}') \propto \langle S[k_0(\mathbf{u} - \mathbf{u}')] \rangle - \frac{N-1}{V^2} |\Theta[k_0(\mathbf{u} - \mathbf{u}')]|^2$$
 (5)

where the term involving Θ appears as in (4), but with a different weighting factor. This difference results from the connection between the phase function and the vertex of the Bethe-Salpeter equation that contains irreducible terms only. Note that for an uncorrelated disordered medium, the phase function is constant [i.e. $p(\mathbf{u}, \mathbf{u}') = 1$]. In the case of a hyperuniform structure, under the condition $k_0 < K/4$, the scattered wavevector $k_0(\mathbf{u} - \mathbf{u}')$ falls inside the domain Ω [see the construction in Fig. 2 (b)], and the phase function vanishes for all directions, except in the forward direction $\mathbf{u} = \mathbf{u}'$. Indeed, the second term involving Θ in (5) does not exactly compensates the value of the structure factor at the origin. This means that scattering occurs, but only in the forward direction. For an infinite medium, this would lead to an effective scattering mean free path ℓ tending to infinity. In practice, for a medium with size L, the width of $\Theta(\mathbf{k})$ is on the order of $2\pi/L$, keeping ℓ finite but permitting in principle to reach arbitary large values. This is particularly intersting since getting $\ell \gg L$ leads to transparency. To check this idea, we have used numerical simulations in the multiple scattering regime ($b_B = 5$), with $k_0 = K/8$ and $k_0 \ell_B = 44.4$. The result is displayed in Fig. 3, were we clearly observe that the average diffuse intensity for the hyperuniform medium (blue line) is extremely small compared to that obtained for a fully disordered medium (red dashed line), except in the forward direction, as expected. Our analysis demonstrates that, in conditions (in terms of type and density of scatterers) under which a fully disordered material would induce strong multiple scattering, a hyperuniform material can chiefly generate forward scattering, leading to an effective scattering mean free path $\ell \gg L$, which is the condition for transparency.

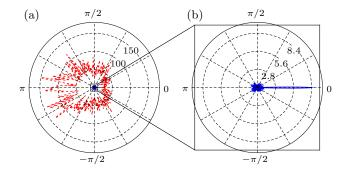


FIG. 3: (a) Angular pattern of the average diffuse intensity in the multiple-scattering regime $(b_B=5)$ for a hyperuniform medium with $k_0=K/8$ (blue line) and for uncorrelated disorder (red dashed line). The same scatterers and the same density are used in both cases, the intensity is averaged over 20 configurations, and $k_0\ell_B=44.4$. (b) Zoom on the central part of the polar plot.

AN EXPLICIT CRITERION FOR TRANSPARENCY

It is possible to establish a criterion for the existence of transparency in a dense (stealth) hyperuniform disordered material, based on a perturbative theory valid for both 2D and 3D materials. To proceed, we use a diagrammatic expansion of the phase function in the form [44]

where circles denote scatterers, horizontal solid lines represent free-space Green functions G_0 , vertical solid lines stand for identical scatterers and dashed lines connect different but correlated scatterers. The first two terms in (6) correspond to (5), and according to the analysis above, they compensate for a stealth hyperuniform medium provided that $k_0 < K/4$. The value of the effective scattering mean-free path is obtained by an angular integration (over direction **u**) of the phase function [44]. For "standard" short-range order, the first-order correction is obtained by integrating the first two terms, leading to an expression equivalent to that introduced initially in Ref. [12] to describe multiple scattering in interacting (but non-hyperuniform) suspensions. In the specific case of stealth hyperuniform disorder, the first two terms do not contribute, and the effective scattering mean-free path is obtained by an angular integration of the next four diagrams. For subwavelength scatterers with polarizability $\alpha(\omega)$, this leads to

$$\frac{1}{\ell} = \frac{8\pi\rho k_0^2}{\ell_B} \int_0^\infty \Re\left[\alpha(\omega)G_0(r)\right] h(r) F(k_0 r) r^{d-1} dr \quad (7)$$

where h is the pair correlation function [20] and d the dimension of space. Note that for large scatterers with size comparable with the wavelength (such as Mie spheres), the dependence of the scattering amplitude of an individual scatterer on the scattered wavevector \mathbf{q} would change the analytical expressions. We can expect in this case the results to change qualitatively. For scalar waves in 2D, $F(x) = J_0(x)$ and $G_0(r) = (i/4) H_0^{(1)}(k_0 r)$, with J_0 ($H_0^{(1)}$) the zero-order Bessel (Hankel) function of the first kind. For scalar waves in 3D, $F(x) = 2 \operatorname{sinc}(x)$ and $G_0(r) = \exp(ik_0 r)/(4\pi r)$. An estimate of the right-hand side can be obtained by computing the self-energy Σ . To first order in $(k_0 \ell_B)^{-1}$, one has [2]

$$\Sigma = O + O \longrightarrow O \tag{8}$$

which in Fourier space with $\mathbf{k} = k_0 \mathbf{u}$ reads

$$\Sigma = \rho k_0^2 \alpha(\omega) \left[1 + \rho k_0^2 \alpha(\omega) \int_0^\infty G_0(r) h(r) F(k_0 r) r^{d-1} dr \right].$$
(9)

The integral term in (9) is on the order of $(k_0\ell_B)^{-1}$, which can be used to estimate the right-hand side in (7), leading to $\ell \sim \ell_B \times k_0\ell_B$. Transparency is observed provided that $\ell \gg L$, which leads to the criterion

$$b_B \ll k_0 \ell_B. \tag{10}$$

Under this condition, a stealth hyperuniform material becomes transparent for frequencies satisfying $k_0 < K/4$. In particluar, this means that even for $b_B \gg 1$ (corresponding to the multiple scattering regime for a fully disordered material), transparency can be reached provided that Eq. (10) is satisfied. Therefore our analysis establishes a criterion for transparency of a hyperuniform material even at high density, *i.e.* far beyond the single-scattering regime.

CONCLUSION

In summary, we have shown that materials made of non-absorbing subwavelength scatterers distributed on a stealth hyperuniform point pattern can be transparent, even in conditions under which, for the same density of scatterers, an uncorrelated disordered material would be opaque due to multiple scattering. This occurs under very general conditions, that we have established theoretically for 2D and 3D materials. In this first study, the numerical examples have been restricted to 2D materials (which by themselves are of practical interest) for the sake of computer time, but there is no fundamental limitation for the extension of the numerical simulations to 3D. The transparency property of dense hyperuniform media opens new perspectives in the engineering of disordered materials combining specific photonic properties

with a high robustness to fabrication errors. More generally, the design of dense and transparent hyperuniform materials is in principle achievable for any kind of waves, and the applications of the concept cover many fields of wave physics.

Acknowledgments

We thank Kevin Vynck for helpful discussions.

Funding

This work was supported by LABEX WIFI (Laboratory of Excellence within the French Program "Investments for the Future") under references ANR-10-LABX-24 and ANR-10-IDEX-0001-02 PSL* and by the PEPS program of the French CNRS through project LILAS.

- * Electronic address: remi.carminati@espci.fr
- P. Sheng, Introduction to Wave Scattering, Localization and Mesoscopic Phenomena (Academic Press, New York, 1995).
- [2] E. Akkermans and G. Montambaux, Mesoscopic Physics of Electrons and Photons (Cambridge University Press, Cambridge, 2007).
- [3] P. Sebbah, ed., Waves and Imaging through Complex Media (Kluwer Academic, Dordrecht, 2001).
- [4] I. M. Vellekoop and A. P. Mosk, "Focusing coherent light through opaque strongly scattering media," Opt. Lett. 32, 2309 (2007).
- [5] S. M. Popoff, G. Lerosey, R. Carminati, M. Fink, A. C. Boccara, and S. Gigan, "Measuring the transmission matrix in optics: An approach to the study and control of light propagation in disordered media," Phys. Rev. Lett. 104, 100601 (2010).
- [6] A. P. Mosk, A. Lagendijk, G. Lerosey, and M. Fink, "Controlling waves in space and time for imaging and focusing in complex media," Nat. Phot. 6, 283 (2012).
- [7] L. F. Rojas-Ochoa, J. M. Mendez-Alcaraz, J. J. Sáenz, P. Schurtenberger, and F. Scheffold, "Photonic properties of strongly correlated colloidal liquids," Phys. Rev. Lett. 93, 073903 (2004).
- [8] M. Reufer, L. F. Rojas-Ochoa, S. Eiden, J. J. Sáenz, and F. Scheffold, "Transport of light in amorphous photonic materials," Appl. Phys. Lett. 91, 171904 (2007).
- [9] L. Corté, P. M. Chaikin, J. P. Gollub, and D. J. Pine, "Random organization in periodically driven systems," Nat. Phys. 4, 420–424 (2008).
- [10] P. D. García, R. Sapienza, A. Blanco, and C. López, "Photonic glass: a novel random material for light," Adv. Mater. 19, 2597 (2007).
- [11] P. D. García, R. Sapienza, and C. López, "Photonic glasses: A step beyond white paint," Adv. Mater. 22, 12 (2010).

- [12] S. Fraden and G. Maret, "Multiple light scattering from concentrated, interacting suspensions," Phys. Rev. Lett. 65, 512 (1990).
- [13] J.-K. Yang, C. Schreck, H. Noh, S.-F. Liew, M. I. Guy, C. S. OHern, and H. Cao, "Photonic-band-gap effects in two-dimensional polycrystalline and amorphous structures," Phys. Rev. A 82, 053838 (2010).
- [14] A. Yamilov and H. Cao, "Density of resonant states and a manifestation of photonic band structure in small clusters of spherical particles," Phys. Rev. B 68, 085111 (2003).
- [15] K. Edagawa, S. Kanoko, and M. Notomi, "Photonic amorphous diamond structure with a 3d photonic band gap," Phys. Rev. Lett. 100, 013901 (2008).
- [16] M. Rechtsman, A. Szameit, F. Dreisow, M. Heinrich, R. Keil, S. Nolte, and M. Segev, "Amorphous photonic lattices: Band gaps, effective mass, and suppressed transport," Phys. Rev. Lett. 106, 193904 (2011).
- [17] C. Jin, X. Meng, B. Cheng, Z. Li, and D. Zhang, "Photonic gap in amorphous photonic materials," Phys. Rev. B 63, 195107 (2001).
- [18] G. M. Conley, M. Burresi, F. Pratesi, K. Vynck, and D. S. Wiersma, "Light transport and localization in twodimensional correlated disorder," Phys. Rev. Lett. 112, 143901 (2014).
- [19] A. Gabrielli, M. Joyce, and F. Sylos Labini, "Glass-like universe: Real-space correlation properties of standard cosmological models," Phys. Rev. D 65, 083523 (2002).
- [20] S. Torquato and F. H. Stillinger, "Local density fluctuations, hyperuniformity, and order metrics," Phys. Rev. E 68, 041113 (2003).
- [21] O. U. Uche, F. H. Stillinger, and S. Torquato, "Constraints on collective density variables: Two dimensions," Phys. Rev. E 70, 046122 (2004).
- [22] A. Donev, F. Stillinger, and S. Torquato, "Unexpected density fluctuations in jammed disordered sphere packings," Phys. Rev. Lett. 95, 090604 (2005).
- [23] A. Gabrielli, M. Joyce, and S. Torquato, "Tilings of space and superhomogeneous point processes," Phys. Rev. E 77, 031125 (2008).
- [24] C. E. Zachary, Y. Jiao, and S. Torquato, "Hyperuniform long-range correlations are a signature of disordered jammed hard-particle packings," Phys. Rev. Lett. 106, 178001 (2011).
- [25] R. Dreyfus, Y. Xu, T. Still, L. A. Hough, A. G. Yodh, and S. Torquato, "Diagnosing hyperuniformity in two-dimensional, disordered, jammed packings of soft spheres," Phys. Rev. E 91, 012302 (2015).
- [26] M. Florescu, S. Torquato, and P. J. Steinhardt, "Designer disordered materials with large, complete photonic band gaps," Proc. Natl. Acad. Sci. U.S.A. 106, 20658 (2009).
- [27] W. Man, M. Florescu, K. Matsuyama, P. Yadak, G. Nahal, S. Hashemizad, E. Williamson, P. Steinhardt, S. Torquato, and P. Chaikin, "Photonic band gap in isotropic hyperuniform disordered solids with low dielectric contrast," Opt. Express 21, 19972 (2013).
- [28] N. Muller, J. Haberko, C. Marichy, and F. Scheffold, "Silicon hyperuniform disordered photonic materials with a

- pronounced gap in the shortwave infrared," Advanced Optical Materials 2, 115–119 (2013).
- [29] M. Florescu, P. J. Steinhardt, and S. Torquato, "Optical cavities and waveguides in hyperuniform disordered photonic solids," Phys. Rev. B 87, 165116 (2013).
- [30] W. Man, M. Florescu, E. P. Williamson, Y. He, S. R. Hashemizad, B. Y. C. Leung, D. R. Liner, S. Torquato, P. M. Chaikin, and P. J. Steinhardt, "Isotropic band gaps and freeform waveguides observed in hyperuniform disordered photonic solids," Proc. Natl. Acad. Sci. U.S.A. 110, 15886 (2013).
- [31] T. Amoah and M. Florescu, "High-q optical cavities in hyperuniform disordered materials," Phys. Rev. B **91**, 020201 (2015).
- [32] L. S. Froufe-Pérez, M. Engel, P. F. Damasceno, N. Muller, J. Haberko, S. C. Glotzer, and F. Scheffold, "The role of short-range order and hyperuniformity in the formation of band gaps in disordered photonic materials," arXiv:1602.01002 (2016).
- [33] J. Haberko and F. Scheffold, "Fabrication of mesoscale polymeric templates for three-dimensional disordered photonic materials," Opt. Express 21, 1057 (2013).
- [34] J. Haberko, N. Muller, and F. Scheffold, "Direct laser writing of three-dimensional network structures as templates for disordered photonic materials," Phys. Rev. A 88, 043822 (2013).
- [35] J. M. Ziman, Models of Disorder: The Theoretical Physics of Homogeneously Disordered Systems (Cambridge University Press, Cambridge, 1979).
- [36] J.-P. Hansen and I. R. McDonald, Theory of Simple Liquids (Academic Press, 2005).
- [37] J.-H. Tian, J. Hu, S.-S. Li, F. Zhang, J. Liu, J. Shi, X. Li, Z.-Q. Tian, and Y. Chen, "Improved seedless hydrothermal synthesis of dense and ultralong zno nanowires," Nanotechnology 22, 245601 (2011).
- [38] R. A. Farrell and R. L. McCally, "On corneal transparency and its loss with swelling," J. Opt. Soc. Am. 66, 342 (1976).
- [39] R. B. Batten, G. H. Stillinger, and S. Torquato, "Classical disordered groundequi-luminous materials states: Super-ideal gases and stealth and equi-luminous materials," J. Appl. Phys. 104, 033504 (2008).
- [40] O. U. Uche, S. Torquato, and F. H. Stillinger, "Collective coordinate control of density distributions," Phys. Rev. E 74, 031104 (2006).
- [41] M. Lax, "Multiple scattering of waves. ii. the effective field in dense systems," Phys. Rev. 85, 621 (1952).
- [42] O. Leseur, R. Pierrat, J. J. Sáenz, and R. Carminati, "Probing two-dimensional anderson localization without statistics," Phys. Rev. A 90, 053827 (2014).
- [43] S. Chandrasekhar, Radiative Transfer (Dover, New-York, 1950).
- [44] S. M. Rytov, Y. A. Kravtsov, and V. I. Tatarskii, Principles of Statistical Radiophysics, vol. 4 (Springer-Verlag, Berlin, 1989).

Supplemental Material for "High-density hyperuniform materials can be transparent"

O. Leseur, 1 R. Pierrat, 1 and R. Carminati 1, *

¹ESPCI ParisTech, PSL Research University, CNRS, Institut Langevin, 1 rue Jussieu, F-75005, Paris, France (Dated: August 15, 2018)

This document contains a brief description of the method used to generate hyperuniform point patterns, and a derivation of the relationship between the averaged structure factor and, respectively, the single-scattering diffuse intensity and the phase function.

I. METHOD TO GENERATE HYPERUNIFORM POINT PATTERNS

This section is dedicated to the presentation of the method used to generate 2D hyperuniform point patterns. The algorithm is adapted from Refs. [1–3]. Numerically we can only manipulate a finite number of points and to mimic an infinite medium, we divide the space into identical square cells of size L, each containing N points, as shown in Fig. 1. The system is supposed to be L-periodic and we only consider points in one unit cell.

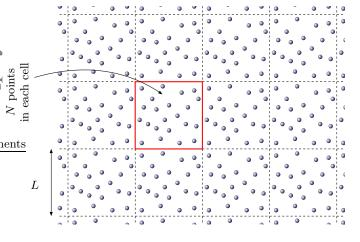


FIG. 1: Periodic system considered to generate hyperuniform point patterns.

The structure factor for the full system is thus given by

$$S_{\text{tot}}(\mathbf{q}) = \lim_{R \to \infty} \frac{1}{(2R+1)^2} \frac{1}{N}$$

$$\times \left| \sum_{n_x, n_y = -R}^{R} \sum_{j=1}^{N} \exp[i\mathbf{q} \cdot (n_x L \mathbf{u}_x + n_y L \mathbf{u}_y + \mathbf{r}_j)] \right|^2$$
(1)

where \mathbf{u}_x and \mathbf{u}_y are unit vectors along the x and y axes

respectively. This leads to the following expression

$$S_{\text{tot}}(\mathbf{q}) = \lim_{R \to \infty} \frac{1}{(2R+1)^2} \left| \frac{\sin[(R+1/2)q_x L]}{\sin(q_x L/2)} \right|^2 \times \left| \frac{\sin[(R+1/2)q_y L)}{\sin(q_y L/2)} \right|^2 S(\mathbf{q}) \quad (2)$$

where $\mathbf{q} = (q_x, q_y)$ and

$$S(\mathbf{q}) = \frac{1}{N} \left| \sum_{j=1}^{N} \exp(i\mathbf{q} \cdot \mathbf{r}_j) \right|^2$$
 (3)

is the structure factor of the unit cell. This expression implies that $S_{\text{tot}}(\mathbf{q}) = 0$ for all \mathbf{q} such that q_x and q_y are not multiple of $2\pi/L$. Thus to get $S_{\text{tot}}(\mathbf{q}) = 0$ for all $\mathbf{q} \in \Omega$, we only have to require a vanishing of the last term for any $\mathbf{q} = (2\pi n/L, 2\pi m/L) \in \Omega$, that is

$$B(\mathbf{q}) = \left| \sum_{j=1}^{N} \exp(i\mathbf{q} \cdot \mathbf{r}_j) \right|^2 = 0 \quad \forall \mathbf{q} \in \Omega'$$
 (4)

where Ω' is the ensemble corresponding to all $\mathbf{q} \in \Omega$ such that $\mathbf{q} = (2\pi n/L, 2\pi m/L)$, as shown in Fig. 2. $B(\mathbf{q})$ is always positive or zero. As a result, to make the structure factor vanishing in Ω' , $B(\mathbf{q})$ must reach its global minimum (i.e. zero) for all $\mathbf{q} \in \Omega'$. The simplest way to implement this is to define a potential ϕ by

$$\phi(\mathbf{r}_1, \dots, \mathbf{r}_N) = \sum_{\mathbf{q} \in \Omega'} B(\mathbf{q})$$
 (5)

and to minimize this potential. In the case of a square domain Ω with size K, this leads to the following expression for ϕ :

$$\phi(\mathbf{r}_{1},...,\mathbf{r}_{N}) = \sum_{j=1}^{N} \sum_{l=1}^{N} \frac{\sin\left[(2P+1)\pi(x_{j}-x_{l})/L\right]}{\sin\left[\pi(x_{j}-x_{l})/L\right]} \times \frac{\sin\left[(2P+1)\pi(y_{j}-y_{l})/L\right]}{\sin\left[\pi(y_{j}-y_{l})/L\right]}$$
(6)

where $P = E[KL/(4\pi)]$.

^{*}Electronic address: remi.carminati@espci.fr

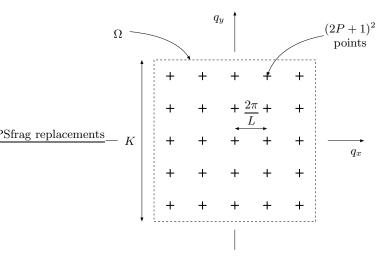


FIG. 2: Ensemble Ω' of points where the structure factor of the elementary cell should vanish to get a hyperuniform point pattern.

II. RELATIONSHIP BETWEEN THE AVERAGE DIFFUSE INTENSITY AND THE STRUCTURE FACTOR IN THE SINGLE-SCATTERING REGIME

In this section, we derive the relationship between the average diffuse intensity and the structure factor in the single scattering regime. We consider a 3D geometry, but the derivation is essentially the same in 2D (and can be easily adapted). The average diffuse intensity is given by the difference between the average intensity and the intensity of the average field (ballistic component) through the relation

$$I_{\text{diff}}(\theta,\omega) = \left\langle |E_{\text{sca}}(\theta,\omega)|^2 \right\rangle - |\langle E_{\text{sca}}(\theta,\omega) \rangle|^2$$

$$\propto \left[\left\langle \left| \sum_{j=1}^{N} \exp[i\mathbf{q} \cdot \mathbf{r}_j] \right|^2 \right\rangle - \left| \left\langle \sum_{j=1}^{N} \exp[i\mathbf{q} \cdot \mathbf{r}_j] \right\rangle \right|^2 \right] |E_0|^2$$
(7)

where $\mathbf{q} = \mathbf{k}_s - \mathbf{k}_i$. The first term corresponds to the average structure factor and is given by

$$\left\langle \left| \sum_{j=1}^{N} \exp[i\mathbf{q} \cdot \mathbf{r}_j] \right|^2 \right\rangle = N \left\langle S(\mathbf{q}) \right\rangle. \tag{8}$$

The second term is more complex. To have a more explicit expression, we have to consider the probability $P(\mathbf{r}) = V^{-1}$ of having a scatterer at position \mathbf{r} which

gives

$$\left| \left\langle \sum_{j=1}^{N} \exp[i\mathbf{q} \cdot \mathbf{r}_{j}] \right\rangle \right|^{2} = \left| \sum_{j=1}^{N} \left\langle \exp[i\mathbf{q} \cdot \mathbf{r}_{j}] \right\rangle \right|^{2}$$

$$= \left| \sum_{j=1}^{N} \int \exp[i\mathbf{q} \cdot \mathbf{r}_{j}] P(\mathbf{r}_{j}) d^{3} \mathbf{r}_{j} \right|^{2}$$

$$= \frac{N^{2}}{V^{2}} \left| \int \exp[i\mathbf{q} \cdot \mathbf{r}] d^{3} \mathbf{r} \right|^{2}. \quad (9)$$

We now define Θ as

$$\Theta(\mathbf{r}) = \begin{cases} 1 & \text{if } \mathbf{r} \in V \\ 0 & \text{everywhere else.} \end{cases}$$
 (10)

Thus Θ is a window function, the Fourier transform of which gives the second term in the average diffuse intensity. Finally, we obtain

$$\left| I_{\text{diff}}(\theta, \omega) \propto N \left\langle S(\mathbf{q}) \right\rangle |E_0|^2 - \frac{N^2}{V^2} |\Theta(\mathbf{q})|^2 |E_0|^2 \right|$$
 (11)

which corresponds to Eq. (4) of the main text.

III. RELATIONSHIP BETWEEN THE PHASE FUNCTION AND THE STRUCTURE FACTOR

In this section, we derive the relationship between the phase function that enters the radiative transfer equation (RTE) [4] and the structure factor in a 3D geometry (the derivation can be easily adapted to 2D). We recall that the phase function corresponds to the radiation pattern of a single scattering event in a macroscopic sense (after averaging over disorder), and the RTE is a transport equation for the specific intensity (averaged over disorder as well). The RTE can be derived from first principles (Maxwell equations) [5, 6]. More precisely, the starting point of the derivation is the Bethe-Salpeter equation [7–9] which, in statistically homogeneous medium, reads as

$$\langle E(\mathbf{r}, \omega) E^*(\mathbf{\rho}, \omega) \rangle = \langle E(\mathbf{r}, \omega) \rangle \langle E^*(\mathbf{\rho}, \omega) \rangle$$

$$+ \int \langle G(\mathbf{r} - \mathbf{r}', \omega) \rangle \langle G^*(\mathbf{\rho} - \mathbf{\rho}', \omega) \rangle \Gamma(\mathbf{r}', \mathbf{r}'', \mathbf{\rho}', \mathbf{\rho}'', \omega)$$

$$\times \langle E(\mathbf{r}'', \omega) E^*(\mathbf{\rho}'', \omega) \rangle d^3 \mathbf{r}' d^3 \mathbf{r}'' d^3 \mathbf{\rho}' d^3 \mathbf{\rho}'' \quad (12)$$

where $\langle \ldots \rangle$ denotes the ensemble average over the configurations of disorder, $\langle E(\mathbf{r},\omega)E^*(\mathbf{\rho},\omega)\rangle$ being the spatial correlation of the field and $\langle G(\mathbf{r}-\mathbf{r}',\omega)\rangle$ the average Green function. Γ is called the intensity vertex operator. It is a very complex object that contains all multiple scattering events that cannot be factorized when averaging over disorder. In particular, Γ contains the information on the spatial correlations of the disrodered medium. From (12), and considering a dilute system with

 $k_0\ell_B\gg 1$, one can derive the RTE, and in particular the expression of the phase function that reads

$$p(\mathbf{u}, \mathbf{u}') = A\widetilde{\Gamma}(k_r \mathbf{u}, k_r \mathbf{u}', k_r \mathbf{u}, k_r \mathbf{u}', \omega)$$
(13)

where the constant factor A is such that $\int p(\mathbf{u}, \mathbf{u}') d\mathbf{u} =$ 4π . $k_r = \sqrt{\Re[k_{\text{eff}}^2]}$ where $k_{\text{eff}} = k_0 + i/(2\ell)$ is the effective wave vector (i.e. the wave vector appearing in the wave equation for the average field). In a dilute system, we have $k_r \sim k_0$. Γ is the reduced vertex operator in Fourier space, given by

$$\Gamma(\mathbf{k}, \mathbf{k}', \boldsymbol{\kappa}, \boldsymbol{\kappa}', \omega) = (2\pi)^3 \delta(\mathbf{k} - \mathbf{k}' - \boldsymbol{\kappa} + \boldsymbol{\kappa}') \times \widetilde{\Gamma}(\mathbf{k}, \mathbf{k}', \boldsymbol{\kappa}, \boldsymbol{\kappa}', \omega). \quad (14)$$

In a dilute system, it is convenient to use a Taylor expansion of Γ with respect to the small parameter $[k_0\ell_B]^{-1}$. In the case of a correlated medium (such as a hyperuniform material), the first two terms are needed, and the expansion is

$$\Gamma = \begin{bmatrix} 0 & 0 \\ + & 1 \\ 0 & 0 \end{bmatrix} \tag{15}$$

where the first term corresponds to a scattering process for the field and its complex conjugate involving the same scatterer (solid line between both circles representing the scatterers, the upper row being related to the field and the lower row to its conjugate). The second term describes a scattering process involving two different but correlated scatterers (dashed line). Analytically, for subwavelength satterers with polarizability $\alpha(\omega)$, we obtain

$$\Gamma(\mathbf{r}', \mathbf{r}'', \boldsymbol{\rho}', \boldsymbol{\rho}'', \boldsymbol{\omega}) = \frac{N}{V} k_0^4 |\alpha(\omega)|^2 \delta(\mathbf{r}'' - \mathbf{r}') \delta(\boldsymbol{\rho}'' - \boldsymbol{\rho}')$$

$$\times \left[\delta(\boldsymbol{\rho}' - \mathbf{r}') + \frac{N-1}{V} h(\boldsymbol{\rho}' - \mathbf{r}') \right] \quad (16)$$

to the following expression for the phase function:

$$p(\mathbf{u}, \mathbf{u}') = \frac{AN}{V} k_0^4 |\alpha(\omega)|^2 \left\{ 1 + \frac{N-1}{V} h[k_0(\mathbf{u} - \mathbf{u}')] \right\}. \tag{17}$$

 $\times \left[\delta(\mathbf{\rho}' - \mathbf{r}') + \frac{N-1}{V} h(\mathbf{\rho}' - \mathbf{r}') \right] \quad (16)$ where h is the pair correlation function [10]. This leads

To get the relationship with the structure factor, we now explicitely write $\langle S \rangle$ in terms of the pair correlation function. We have

$$\langle S(\mathbf{q}) \rangle = \frac{1}{N} \left\langle \left| \sum_{j=1}^{N} \exp\left[i\mathbf{q} \cdot \mathbf{r}_{j}\right] \right|^{2} \right\rangle$$

$$= 1 + \frac{1}{N} \left\langle \sum_{j=1}^{N} \sum_{\substack{k=1\\k \neq j}}^{N} \exp\left[i\mathbf{q} \cdot (\mathbf{r}_{j} - \mathbf{r}_{k})\right] \right\rangle$$

$$= 1 + \frac{1}{N} \int_{V^{2}} \sum_{j=1}^{N} \sum_{\substack{k=1\\k \neq j}}^{N} \exp\left[i\mathbf{q} \cdot (\mathbf{r}_{j} - \mathbf{r}_{k})\right]$$

$$\times P(\mathbf{r}_{j}) P(\mathbf{r}_{k}) \left[1 + h(\mathbf{r}_{j}, \mathbf{r}_{k})\right] d^{3} \mathbf{r}_{j} d^{3} \mathbf{r}_{k}$$

$$= 1 + \frac{N-1}{V^{2}} \int_{V^{2}} \exp\left[i\mathbf{q} \cdot (\mathbf{r}_{1} - \mathbf{r}_{2})\right]$$

$$\times \left[1 + h(\mathbf{r}_{1} - \mathbf{r}_{2})\right] d^{3} \mathbf{r}_{1} d^{3} \mathbf{r}_{2}$$

$$= 1 + \frac{N-1}{V} h(\mathbf{q}) + \frac{N-1}{V^{2}} |\Theta(\mathbf{q})|^{2}. \tag{18}$$

From Eqs. (17) and (18), we finally obtain Eq. (5) of the main text:

$$p(\mathbf{u}, \mathbf{u}') \propto \langle S[k_0(\mathbf{u} - \mathbf{u}')] \rangle - \frac{N-1}{V^2} |\Theta[k_0(\mathbf{u} - \mathbf{u}')]|^2.$$
(19)

The appearence of the correction term in the right-hand side results from the definition of the phase function, that does not involve the same diagrams as the structure factor. In the phase function, or equivalently in the intensity vertex, we only take into account irreductible diagrams (i.e. diagrams that can not be factorized after the average process). In the structure factor, we have an additionnal diagram corresponding to two different scatterers that are not correlated, so that the expression of the averaged structure factor reads reads

$$\langle S \rangle = \begin{array}{c} O & O \\ + & + \\ O & O \end{array}$$
 (20)

- [1] O. U. Uche, F. H. Stillinger, and S. Torquato, "Constraints on collective density variables: Two dimensions," Phys. Rev. E **70**, 046122 (2004).
- [2] O. U. Uche, S. Torquato, and F. H. Stillinger, "Collective coordinate control of density distributions," Phys. Rev. E **74**, 031104 (2006).
- [3] R. B. Batten, G. H. Stillinger, and S. Torquato, "Classical disordered groundequi-luminous materials states: Super-ideal gases and stealth and equi-luminous materials," J. Appl. Phys. 104, 033504 (2008).
- [4] S. Chandrasekhar, Radiative Transfer (Dover, New-York,
- Y. N. Barabanenkov and V. M. Finkelberg, "Radiation transport equation for correlated scatterers," Sov. Phys. JETP 26, 587 (1968).
- S. M. Rytov, Y. A. Kravtsov, and V. I. Tatarskii, Principles of Statistical Radiophysics, vol. 4 (Springer-Verlag, Berlin, 1989).
- P. Sheng, Introduction to Wave Scattering, Localization and Mesoscopic Phenomena (Academic Press, New York,

- 1995).
- [8] L. A. Apresyan and Y. A. Kravtsov, Radiation Transfer: Statistical and Wave Aspects (Gordon and Breach Publishers, Amsterdam, 1996).
- [9] E. Akkermans and G. Montambaux, *Mesoscopic Physics of Electrons and Photons* (Cambridge University Press,
- Cambridge, 2007).
- [10] S. Torquato and F. H. Stillinger, "Local density fluctuations, hyperuniformity, and order metrics," Phys. Rev. E 68, 041113 (2003).