Heteroscedasticity Testing for Regression Models: A Dimension Reduction-based Model Adaptive Approach *

Xuehu Zhu¹, Fei Chen², Xu Guo³ and Lixing Zhu¹

¹ Hong Kong Baptist University, Hong Kong
 ² Yunnan University of Finance and Economics, Yunnan
 ³ Nanjing University of Aeronautics and Astronautics. Nanjing

Abstract. Heteroscedasticity testing is of importance in regression analysis. Existing local smoothing tests suffer severely from curse of dimensionality even when the number of covariates is moderate because of use of nonparametric estimation. In this paper, a dimension reduction-based model adaptive test is proposed which behaves like a local smoothing test as if the number of covariates were equal to the number of their linear combinations in the mean regression function, in particular, equal to 1 when the mean function contains a single index. The test statistic is asymptotically normal under the null hypothesis such that critical values are easily determined. The finite sample performances of the test are examined by simulations and a real data analysis.

 $Key\ words:$ Heteroscedasticity testing, Model-adaption, Sufficient dimension reduction

^{*}Lixing Zhu is a Chair professor of Department of Mathematics at Hong Kong Baptist University, Hong Kong, China. He was supported by a grant from the University Grants Council of Hong Kong, Hong Kong, China. Fei Chen was supported by a grant from the National Natural Science Foundation of China (Grant No. 11261064).

1 Introduction

As heteroscedasticity structure would make a regression analysis more different than that under homoscedasticity structure, a heteroscedasticity check is required to accompany before stepping to any further analysis since ignoring the presence of heteroscedasticity may result in inaccurate inferences, say, inefficient or even inconsistent estimates. Consider a regression model with the nonparametric variance model:

$$Var(Y|X)) = Var(\varepsilon|X), \tag{1.1}$$

where Y is the response variable with the vector of covariates $X \in \mathbb{R}^p$ and the error term ϵ satisfies $E(\varepsilon|X) = 0$. Heteroscedasticity testing for the regression model (1.1) has received much attention in the literature. Cook and Weisberg (1983) and Tsai (1986) proposed respectively two score tests for a parametric structure variance function under linear regression model and first-order autoregressive model. Simonoff and Tsai (1994) further developed a modified score test under linear models. Zhu et. al. (2001) suggested a test that is based on squared residual-marked empirical process. Liero (2003) advised a consistent test for heteroscedasticity in nonparametric regression models, which is based on the L^2 -distance between the underlying and hypothetical variance function. This test is analogous to the one proposed by Dette and Munk (1998). Dette (2002), Zheng (2009) and Zhu et. al. (2015), extended the idea of Zheng (1996), which was primitively used for testing mean regressions, to heteroscedasticity check under several different regression models. Further, Lin and Qu (2012) extended the idea of Dette (2002) to semi-parametric regressions. Moreover, Dette et al (2007) studied a more general problem of testing the parametric form of the conditional variance under nonparametric regression model.

The hypotheses of interest are:

$$H_0: \exists \sigma^2 > 0 \text{ s.t. } P\{Var(\varepsilon|X) = \sigma^2\} = 1$$

against
$$H_1: P\{Var(\varepsilon|X) = \sigma^2\} < 1, \forall \sigma^2.$$
(1.2)

To motivate the test statistic construction, we comment on Zhu et. al. (2001)'s test and Zheng (2009)'s test as the representatives of global smoothing tests and local smoothing tests, respectively. Thanks to the fact that under the null hypothesis,

$$E(\varepsilon^2 - \sigma^2 | X) = 0 \Leftrightarrow E\left\{(\varepsilon^2 - \sigma^2)I(X \le t)\right\} = 0 \quad \text{for all} \quad t \in \mathbb{R}^p,$$

Zhu et. al. (2001) then developed a squared residual-marked empirical process as

$$V_n(x) = n^{-1/2} \sum_{i=1}^n \hat{\varepsilon}_i^2 \{ I(x_i \le x) - F_n(x) \},\$$

where $\hat{\varepsilon}_i^2 = \{y_i - \hat{g}(x_i)\}^2$ where $\hat{g}(\cdot)$ is an estimate of the regression mean function. A quadratic functional form such as the Crämer-von Mises type test can be constructed. But, there exist two obvious disadvantages of this global smoothing test though it works well even when the local alternative hypotheses converge to the null hypothesis at a rate of $O(1/\sqrt{n})$. First, it may be invalid in numerical studies of finite samples when the dimension of X is high. This is because the residual-marked empirical process for over heteroscedasticity involves nonparametric estimation of the mean function g and thus, the curse of dimensionality severely affects the estimation efficiency. As a local smoothing-based test, Zheng (2009)'s test can work in the scenario where the local alternative models converge to the hypothetical model at the rate of $O(n^{-1/2}h^{-p/4})$, where p denotes the dimension of the covariate X and h is a bandwidth in kernel estimation. Note that the bandwidth h converges to zero at a certain rate. Thus, $O(n^{-1/2}h^{-p/4})$ can be very slow when the dimension p is large. Local smoothing tests severely suffer from the curse of dimensionality. To illustrate those disadvantages, Figure 1 in Section 4 depicts the empirical powers of Zheng (2009)'s test and Zhu et. al (2001)'s test across 2000 replications with the sample size of n = 400 against the dimension p = 2, 4, 6, 8, 10, 12 for a model. This figure clearly suggests a very significant and negative impact from the dimension for the power performance of Zheng (2009)'s test and Zhu et. al (2001)'s test: when p is getting larger, the power is getting down to a very low level around 0.1 no matter the mean regression function $g(\cdot)$ is fully nonparametric or semiparametric with $\beta^{\top}X$ in the lieu of X. The details are presented in Section 4.

Therefore, how to handle the serious dimensionality problem is of great importance. The goal of the present paper is to propose a new test that has a dimension reduction nature.

Consider a general regression model in the following form:

$$Y = g(B_1^{\top}X) + \delta(B_2^{\top}X)e, \qquad (1.3)$$

where $\varepsilon = \delta(B_2^\top X)e$, B_1 is a $p \times q_1$ matrix with q_1 orthonormal columns and q_1 is a known number satisfying $1 \leq q_1 \leq p$, B_2 is a $p \times q_2$ matrix with q_2 orthonormal columns, q_2 is an unknown number satisfying $1 \leq q_2 \leq p$, e is independent of X with E(e|X) = 0 and the functions g and δ are unknown. This model is semiparametric in the mean regression function. We assume that under the null hypothesis, the function $\delta(\cdot)$ is a constant. It is worth noting that because the functions g and δ are unknown, the following model with nonparametric variance function $\delta(\cdot)$ can also be reformulated in this form:

$$Y = g(B_1^{\top}X) + \delta(X)\varepsilon = g(B_1^{\top}X) + \delta(B_2B_2^{\top}X)e$$
$$\equiv g(B_1^{\top}X) + \tilde{\delta}(B_2^{\top}X)e,$$

where B_2 is any orthogonal $p \times p$ matrix. That is, $q_2 = p$. In other words, any nonparametric variance model (1.1), up to the mean function, can be reformulated

as a special multi-index model with $q_2 = p$. This model covers many popularly used models in the literature, including the single-index models, the multi-index models and the partially linear single index models. When the model (1.3) is a single index model or partially linear single index model, the corresponding number of the index becomes one or two, respectively.

In this paper, we propose a dimension reduction-based model adaptive test (DR-MAT). The basic idea is to construct a test that is based on the local smoothing test proposed by Zheng (2009) when a model-adaptive strategy is utilized to adapt the structures under hypothetical model and alternatives. The method is motivated by Guo et. al. (2014) who considered model checks for mean regression function. However, the construction is very different as the test not only use the model structure of conditional variance, but also the dimension reduction structure of the mean function. The advantages of this method include: (1) DRMAT computes critical values by simply applying its limiting null distribution without heavy computational burden, which is often an inherent property of local smoothing testing methodologies; (2) the embedded dimension reduction procedure is model-adaptive, that is, it is automatically adaptive to the underlying model (1.3) by using more information on data such that the test can still be omnibus; more importantly, (3) under the null hypothesis, DRMAT has a significant faster convergence rate of $O(n^{1/2}h^{q_1/4})$ to its limit than $O(n^{1/2}h^{p/4})$ in existing tests when $q_1 \ll p$; and (4) DRMAT can also detect the local alternative hypotheses converge to the null hypothesis at a much faster rate of $O(n^{-1/2}h^{-q_1/4})$ than the typical rate of $O(n^{-1/2}h^{-p/4})$. More details are presented in the next section.

The rest of the paper is organized as follows: In Section 2, we will give a brief review for the discretization-expectation estimation and suggest a minimum ridgetype eigenvalue ratio to determine the structural dimension of the model. Moreover, the dimension reduction adaptive heteroscedasticity test is also constructed in Section 2. The asymptotic properties of the proposed test statistic under the null and alternative hypotheses are investigated in Section 3. In Section 4, the simulation results are reported and a real data analysis is carried out for illustration. Because when there are no more specific conditional variance structure assumed, the convergence rate $O(n^{-1/2}h^{-q_1/4})$ is optimal for local smoothing tests, thus, in Section 5, we discuss how to further improve the performance of DRMAT when there are some specific conditional variance structures. The proofs of the theoretical results are postponed to the appendix.

2 Test statistic construction

2.1 Basic construction

Under the model (1.3), the null hypothesis is

$$H_0: P\{Var(\varepsilon|X) = Var(\varepsilon|B_1^{\top}X) = \sigma^2\} = 1 \text{ for some } \sigma^2$$

and the alternative hypothesis

$$H_1: P\{Var(\varepsilon | B_2^\top X) = \sigma^2\} < 1, \text{ for all } \sigma^2.$$

Write B to be a $p \times q$ matrix where q orthogonal columns contained in the matrix (B_1, B_2) . Then, under the null hypothesis, we have the following moment condition:

$$E(\varepsilon^2 - \sigma^2 | X) = 0.$$

All existing local smoothing tests are based on this equation when the left hand side is estimated by a chosen nonparametric smoother such as kernel estimator. As was mentioned before, this severely suffers from the curse of dimensionality. Note that, under the null hypothesis, it is unnecessary to use this technique because $E(\varepsilon^2 - \sigma^2 | X) = E(\varepsilon^2) - \sigma^2$. Thus, how to sufficiently use the information provided by the hypothetical model is a key to improve the efficiency of a test. It is clear that we cannot simply use two estimates in lieu of $E(\varepsilon^2)$ and σ^2 respectively to construct a test. Therefore, we consider the following idea. Note that under the null hypothesis, B_2 needs not to consider and thus, B is reduced to B_1 and

$$E(\varepsilon^2 - \sigma^2 | X) = E(\varepsilon^2 - \sigma^2 | B^\top X) = 0,$$

and then

$$E[(\varepsilon^2 - \sigma^2)E(\varepsilon^2 - \sigma^2|B^\top X)W(B^\top X)] = E[E^2(\varepsilon^2 - \sigma^2|B^\top X)W(B^\top X)] = 0, (2.1)$$

where $W(\cdot)$ is some positive weight function which will be specified latter. Under the alternative,

$$E(\varepsilon^2 - \sigma^2 | X) = E(\varepsilon^2 - \sigma^2 | B^\top X) \neq 0.$$

and then the left hand side of (2.1) is greater than zero. Thus, its empirical version, as a base, can be devoted to constructing a test statistic. The null hypothesis is rejected for large values of the test statistic. We note that there are two identifiability issues.

1. First, for any $q \times q$ orthogonal matrix C (2.1)holds true when the matrix B is replaced by BC^{\top} . This means B is not identifiable while BC^{\top} for an orthogonal matrix C is. But such an unidentifiability problem does not affect the properties under the null and alternative hypothesis as for any $q \times q$ orthogonal matrix C, under the null,

$$E(\varepsilon^2 - \sigma^2 | X) = E(\varepsilon^2 - \sigma^2 | CB^\top X) = 0,$$

and under the alternative hypothesis, this function is not equal to a zero function. Thus, in the following, we write BC^{\top} as B in the estimation procedure without notational confusion.

2. Second, under the null hypothesis, B is reduced to B_1 with q_1 columns and under the alternative, B has q columns. Ideally, B can be identified to be B_1 under the null hypothesis such that we can reduce the dimension of B from q to q_1 and the nonparametric estimation can be lower-dimensional. On the other hand, under the alternative hypothesis, we wish to keep B such that the criterion can fully use the information provided by the alternative and the constructed test can be omnibus. To achieve this goal, we need a test that can automatically adapt the projected $B^{\top}X$ with the respective dimension q_1 and q.

In the following estimation procedure, we introduce a model-adaptive approach. Let $\{(x_1, y_1), \dots, (x_n, y_n)\}$ denote an *i.i.d* sample from (X, Y) and $\varepsilon_i = y_i - g(B^{\top} x_i)$. Then $E(\varepsilon^2 - \sigma^2 | B^{\top} X)$ can be estimated by the following form:

$$\hat{E}(\varepsilon^{2} - \sigma^{2} | \hat{B}_{\hat{q}}^{\top} x_{i}) = \frac{\frac{1}{(n-1)} \sum_{j \neq i, j=1}^{n} K_{h} \left(\hat{B}_{\hat{q}}^{\top} x_{j} - \hat{B}_{\hat{q}}^{\top} x_{i} \right) (\hat{\varepsilon}_{j}^{2} - \hat{\sigma}^{2})}{\frac{1}{(n-1)} \sum_{j \neq i, j=1}^{n} K_{h} \left(\hat{B}_{\hat{q}}^{\top} x_{j} - \hat{B}_{\hat{q}}^{\top} x_{i} \right)}.$$

where $\hat{\varepsilon}_i^2 = (y_i - \hat{g}(\hat{B}^{\tau}x_i))^2$, $\hat{\sigma}^2 = n^{-1} \sum_{i=1}^n \hat{\varepsilon}_i^2$, $K_h(\cdot) = K(\cdot/h)/h^{\hat{q}}$ with a \hat{q} -dimensional multivariate kernel function $K(\cdot)$, h is a bandwidth and $\hat{B}_{\hat{q}}$ is an estimate of B with an estimate \hat{q} of q, which will be discussed later. We choose the weight function $W(\cdot)$ to be the density function $p(\cdot)$ of $\hat{B}_{\hat{q}}^{\top}X$, and for any $\hat{B}_{\hat{q}}^{\top}X$, we can estimate the density function $p(\cdot)$ as the following form:

$$\hat{p}(\hat{B}_{\hat{q}}^{\top}x_i) = \frac{1}{(n-1)} \sum_{j \neq i, j=1}^n K_h\left(\hat{B}_{\hat{q}}^{\top}x_j - \hat{B}_{\hat{q}}^{\top}x_i\right).$$

Therefore, a non-standardized test statistic can be constructed as S_n by:

$$S_n = \frac{1}{n(n-1)} \sum_{i=1}^n \sum_{j \neq i, j=1}^n K_h \left(\hat{B}_{\hat{q}}^\top x_i - \hat{B}_{\hat{q}}^\top x_j \right) (\hat{\varepsilon}_i^2 - \hat{\sigma}^2) (\hat{\varepsilon}_j^2 - \hat{\sigma}^2).$$
(2.2)

The resulting test statistic is

$$nh^{\frac{q_1}{2}}S_n. \tag{2.3}$$

Remark 2.1. From the construction, it seems that except an estimate of B, the test statistic has no difference in spirit from that by Zheng (2009) as follows:

$$\tilde{S}_{n} = \frac{1}{n(n-1)} \sum_{i=1}^{n} \sum_{j \neq i, j=1}^{n} \tilde{K}_{h} \left(x_{i} - x_{j} \right) \left(\hat{\varepsilon}_{i}^{2} - \hat{\sigma}^{2} \right) \left(\hat{\varepsilon}_{j}^{2} - \hat{\sigma}^{2} \right),$$
(2.4)

where $\tilde{K}_h(\cdot) = \tilde{K}(\cdot/h)/h^p$ with a p-dimensional multivariate kernel function $\tilde{K}(\cdot)$. Our test statistic is even more complicated in the case where q = p because even qis given, our test still involves an estimate of q. However, we note that if we do not have this estimate that can automatically adapt to q_1 and q, we do not have chance to construct a test that can use the standardizing constant $nh^{\frac{q_1}{2}}$. Zheng (2009)'s test statistic must use, actually all existing local smoothing tests, the standardizing constant $nh^{\frac{p}{2}}$, otherwise, the limit goes to infinity if $nh^{\frac{q_1}{2}}$ is used. Comparing (2.2) with (2.4), we observe that the different dimensions of the kernel estimators in S_n and \tilde{S}_n make this significant improvement of S_n than \tilde{S}_n . Clearly, under the null hypothesis, the curse of dimensionality is largely avoided. As we will see in Section 3, S_n is asymptotically normal at the rate of order $nh^{q_1/2}$ under the null hypothesis, whereas \tilde{S}_n has the asymptotic normality at the rate of order $nh^{p/2}$. Particularly, when the model (1.3) is a single-index model or generalized linear model, $q_1 = 1$. More importantly, in Section 3, we will show that our test can be much more sensitive than existing local smoothing tests in the sense that it can detect local alternatives converging to the null at the rate of $1/(\sqrt{n}h^{q_1/4})$ that is a much faster rate than

 $1/(\sqrt{n}h^{p/4})$ existing local smoothing tests can achieve. This gain is again due to the adaptive estimation of the matrix B under the null and alternative respectively. In the next section, we will use sufficient dimension reduction technique to construct an estimate of q.

Remark 2.2. In the construction, we consider the conditional expectation given $B^{\top}X$ where B consists of both B_1 and B_2 . Under the null, B is reduced to B_1 , but under the alternative the dimension q can be greater than q_2 and thus, we have to use higher order kernel in local smoothing step. A natural idea is to estimate B_1 and B_2 separately. However, we find that such a procedure makes the implementation more complicated. Thus, in the present paper, we do not use this idea and a further research is ongoing to see how to improve the performance of the test.

2.2 A review on discretization-expectation estimation

As illustrated in Subsection 2.1, estimating B plays an important role for the test statistic construction. To this end, we consider sufficient dimension reduction technique. Since B is not identifiable in the model (1.3) and the functions $g(\cdot)$ and $\delta(\cdot)$ are unknown, what we can identify is BC^{\top} because for any $q \times q$ orthogonal matrix $C, g(B^{\top}X)$ and $\delta(B^{\top}X)$ can be further rewritten as $\tilde{g}(C^{\top}B^{\top}X)$ and $\tilde{\delta}(C^{\top}B^{\top}X)$. Sufficient dimension reduction technique helps us identify the subspace spanned by B called the central subspace (Cook 1998). More precisely, from the definition of the central subspace, it is the intersection of all subspaces S such that

$$Y \perp \!\!\!\perp X | (P_S X),$$

where \perp denotes the statistics independence and $P_{(\cdot)}$ stands for a projection operator with respect to the standard inner product. $dim(P_SX)$ is called the structure dimension of $P_S X$ and is q in our setup. In other words, P_S is equal to CB^{\top} for some $q \times q$ orthogonal matrix C. As we mentioned, we still use B without confusion.

There exist several promising dimension reduction proposals available in the literature. For example, Li (1991) proposed sliced inverse regression (SIR), Cook and Weisberg (1991) advised sliced average variance estimation (SAVE), Xia et al, (2002) discussed minimum average variance estimation (MAVE), and Zhu et al. (2010) suggested discretization-expectation estimation (DEE). As DEE does not need to select the number of slices and has been proved in the simulation studies to have a good performance, we then adopt it to estimate B for the test statistic construction. From Zhu et al (2010), the SIR-based DEE can be carried out by the following estimation steps.

- 1. Discretize the response variable Y into a set of binary variables by defining $Z(t) = I\{Y \le t\}$, where the indicator function $I\{Y \le t\}$ takes value 1 if $I\{Y \le t\}$ and 0 otherwise.
- 2. Let $S_{Z(t)|X}$ denote the central subspace of Z(t)|X. When SIR is used, the related SIR matrix M(t) is an $p \times p$ positive semi-definite matrix satisfied that $Span\{M(t)\} = S_{Z(t)|X}$.
- 3. Let \tilde{Y} be an independent copy of Y. The target matrix is $M = E\{M(\tilde{Y})\}$. B consists of the eigenvectors associated with the nonzero eigenvalues of M.
- 4. Obtain an estimate of M as:

$$M_n = \frac{1}{n} \sum_{i=1}^n M_n(y_i),$$

where $M_n(y_i)$ is the estimate of the SIR matrix $M(y_i)$. When q is given, an estimate \hat{B}_q of B consists of the eigenvectors associated with the largest q

eigenvalues of M_n . \hat{B}_q can be root-*n* consistent to *B*. More details can be referred to Zhu et. al. (2010).

2.3 The estimation of structural dimension

To completely estimate B, we also need to estimate the structural dimension q. Thus, an estimate of q is essential for the test statistic. The BIC-type criterion was suggested by Zhu et. al. (2010). However, choosing an appropriate tuning parameter is an issue. Thus, we suggest another method that is very easy to implement. In the aforementioned sufficient dimension reduction procedure, the estimating matrix M_n is a root-n consistent estimation of the target matrix M. Let $\hat{\lambda}_p \leq \hat{\lambda}_{(p-1)} \leq \cdots \leq \hat{\lambda}_1$ be the eigenvalues of the estimating matrix M_n . In spirit similar to that in Xia et al (2014), we advise a ridge-type eigenvalue ratio estimate (RERE) to determine qas:

$$\hat{q} = \arg\min_{1 \le j \le p} \left\{ \frac{\hat{\lambda}_{j+1}^2 + c_n}{\hat{\lambda}_j^2 + c_n} \right\}.$$
 (2.5)

The following theorem shows that the structure dimension q can be consistently determined by RERE criterion.

Theorem 2.1. Under Conditions A1 and A2 in Appendix, the estimate \hat{q} of (2.5) with $\frac{\log n}{n} \leq c_n \rightarrow 0$ satisfies that as $n \rightarrow 0$ in a probability going to 1,

- (i) under $H_0, \hat{q} \rightarrow q_1;$
- (ii) under H_1 , $\hat{q} \rightarrow q$.

This theorem implies that, in the test statistic construction, the structure dimension estimate \hat{q} can be automatically adaptive to the model (1.3) rather than the nonparametric model (1.1). An consistent estimate of B is denoted by $\hat{B}_{\hat{q}}$. In the above test statistic construction, this estimate plays a crucial role as $\hat{B}_{\hat{q}}$ converges to a $p \times q$ matrix B B under H_1 and to a $p \times q_1$ matrix B under H_0 .

3 Asymptotic properties

3.1 Limiting null distribution

Define two notations first. Let

$$s^{2} = 2 \int K^{2}(u) du E\{ [Var(\varepsilon^{2}|B^{\top}X)]^{2} p(B^{\top}X) \}, \qquad (3.1)$$

and

$$\hat{s}^{2} = \frac{2}{n(n-1)} \sum_{i=1}^{n} \sum_{j \neq i, j=1}^{n} K_{h}^{2} \left(\hat{B}_{\hat{q}}^{\top} x_{i} - \hat{B}_{\hat{q}}^{\top} x_{j} \right) (\hat{\varepsilon}_{i}^{2} - \hat{\sigma}^{2})^{2} (\hat{\varepsilon}_{j}^{2} - \hat{\sigma}^{2})^{2}.$$
(3.2)

We will prove that \hat{s}^2 is a consistent estimate of s^2 under the null and local alternative hypotheses. Further, we have the following asymptotic properties of the test statistic under the null hypothesis.

Theorem 3.1. Given Conditions A1-A8 in Appendix and under H_0 , we have

$$nh^{\frac{q_1}{2}}S_n \stackrel{\mathrm{d}}{\to} N(0,s^2),$$

where the notation $\stackrel{d}{\rightarrow}$ denotes convergence in distribution and s^2 is defined by (3.1). Further, s^2 can be consistently estimated by \hat{s}^2 given by (3.2).

According to Theorem 3.1, by standardizing S_n , we then get an standardized test statistic T_n as:

$$T_n = nh^{q_1/2} S_n / \hat{s}. ag{3.3}$$

Furthermore, using the Slusky theorem yields the following corollary.

Corollary 3.1. Under the conditions in Theorem 3.1 and H_0 , we have

$$T_n \stackrel{\mathrm{d}}{\to} N(0,1),$$

and then

$$T_n^2 \xrightarrow{\mathrm{d}} \chi_1^2$$

where χ_1^2 is the chi-square distribution with one degree of freedom.

Based on Theorem 3.1 and Corollary 3.1, it is easy to calculate p-values by its limiting null distribution of T_n^2 . As a popularly used approach, Monte Carlo simulation can also be employed.

Summarizing all the aforementioned constructing procedure gives the following steps:

Step 1: Use a sufficient dimension reduction method such as DEE (Zhu et. al. 2010) to detain the estimators $\hat{B}_{\hat{q}}$ with \hat{q} determined by MRRE criterion, and then apply the nonparametric kernel method to estimate the mean function $g(\cdot)$ as follows:

$$\hat{g}(\hat{B}_{\hat{q}}^{\top}x_i) = \frac{\sum_{i=1}^{n} Q_{h_1} \left(\hat{B}_{\hat{q}}^{\top}x_j - \hat{B}_{\hat{q}}^{\top}x_i\right) y_i}{\sum_{i=1}^{n} Q_{h_1} \left(\hat{B}_{\hat{q}}^{\top}x_j - \hat{B}_{\hat{q}}^{\top}x_i\right)},$$

where $Q_{h_1}(\cdot) = Q(\cdot/h_1)/h_1$ with $Q(\cdot)$ being a \hat{q} -dimensional kernel function and h_1 being a bandwidth.

Step 2: Calculate the test statistic $T_n = nh^{q_1/2}S_n/\hat{s}$ with S_n and \hat{s} given by (2.2) and (3.2), respectively.

3.2 Power study

To study the power performance of the proposed test statistic, consider the sequence of local alternative hypotheses with the following form:

$$H_{1n}: Y = g(B_1^{\top}X) + \eta, Var(\eta|X) = \sigma^2 + C_n f(B^{\top}X)$$
(3.4)

where $f(\cdot)$ is some continuously differentiable function satisfying $E[f^2(X)] < \infty$ and the columns of B_1 can be the linear combination of the columns of B.

Under the global alternative with fixed C_n , Theorem 2.1 shows that \hat{q} converges to q in a probability going to 1. Under the local alternative, C_n goes to zero and the part with B_2 vanishes as $n \to \infty$, we may expect that \hat{q} also tends to q_1 although at the population level, the structural dimension is still q. In other words, the estimate \hat{q} is not consistent. But this is just what we want because it will make the test more sensitive to the local alternative. The following states this result.

Lemma 3.1. Under the local alternative H_{1n} in (3.4) with $C_n = n^{-\frac{1}{2}}h^{-\frac{q_1}{4}}$ and the same conditions in Theorem 2.1 except that $C_n^2 \log n \le c_n \to 0$, the estimate \hat{q} given by (2.5) satisfies that $\hat{q} \to q_1$ in probability as $n \to 0$.

Now, we state the power performance of the test.

Theorem 3.2. Under Conditions A1-A8 in Appendix, we have the following results.

(I) Under the global alternative hypothesis H_1 , we have

$$S_n \xrightarrow{\mathbf{p}} E\{[Var(\varepsilon | B^\top X) - Var(\varepsilon)]^2 p(B^\top X)\},\$$

and

$$\hat{s}^2 \xrightarrow{\mathbf{p}} 2 \int K^2(u) du E \left\{ [Var(\varepsilon^2 | B^\top X) + (Var(\varepsilon | B^\top X) - \sigma^2)^2]^2 p(B^\top X) \right\},$$

where the notation $\xrightarrow{\mathbf{p}}$ denotes convergence in probability and \hat{s}^2 is defined in (3.2). Thus,

$$T_n/(nh^{q_1/2}) \xrightarrow{\mathrm{p}} Constant.$$

(II) Under the local alternative hypothesis H_{1n} in (3.4) with $C_n = n^{-\frac{1}{2}}h^{-\frac{q_1}{4}}$, we have

$$T_n \stackrel{\mathrm{d}}{\to} N(m, 1),$$

and

$$T_n^2 \stackrel{\rm d}{\to} \chi_1^2(m^2),$$

where $m = E\{[E\{f(B^{\top}X)|B_1^{\top}X\}]^2 p(B_1^{\top}X)\}/s$ with s given by (3.1) and $\chi_1^2(m^2)$ is a noncentral chi-squared random variable with one degree of freedom and the noncentrality parameter m.

Remark 3.1. The above results confirm the claims we made in Section 1. Unlike the convergence rates in Zheng (2009), our test can have the following rates under the null and alternative hypothesis. (I) Under the null hypothesis, S_n converges to its limit at the rate of order $nh^{q_1/2}$ whereas \tilde{S}_n has a much slower rate of order $nh^{p/2}$. Particularly, when the null hypothesis belongs to the single index models or the generalized linear models, S_n has a fastest convergence rate as if the dimension p = 1, namely, $nh^{1/2}$. (II) T_n can detect the local alternative models converging to the hypothetical model at the rate of order $n^{-\frac{1}{2}}h_1^{-\frac{q_1}{4}}$ rather than $n^{-\frac{1}{2}}h_1^{-\frac{p}{4}}$ that Zheng's test can achieve.

4 Numerical Studies

4.1 Simulations

In this subsection, we conduct the following simulations to illustrate the performance of the proposed test. We choose the product of \hat{q} Quartic kernel function as $K(u) = Q(u) = 15/16(1 - u^2)^2$, if $|u| \leq 1$ and 0 otherwise. In the test statistic, B is estimated by the SIR-based DEE procedure and q is used by the RERE criterion (2.5) with $c_n = \log n/(nh^{q_1/2})$. Let T_n^{DEE} , T_n^{ZH} and T_n^{ZFN} denote the proposed test in the present paper, Zhu et. al. (2002)'s test and Zheng (2009)'s test, respectively. We focus on the performance of these tests under different settings of the dimension and the correlation structure of the covariate vector X and the distribution of the error term ε . The sample sizes are 50, 200, 400. The empirical sizes and powers are computed through 2000 replications for each experiment at the significance level $\alpha = 0.05$.

The observations x_i , for $i = 1, 2, \dots, n$ are i.i.d. from multivariate normal distribution $N(0, \Sigma_1)$ or $N(0, \Sigma_2)$ and independent of the standard normal errors ε , where $\Sigma_1 = (\sigma_{ij}^{(1)})_{p \times p}$ and $\Sigma_2 = (\sigma_{ij}^{(2)})_{p \times p}$ with the elements respectively

$$\sigma_{ij}^{(1)} = I(i=j) + 0.5^{|i-j|}I(i\neq j) \text{ and } \sigma_{ij}^{(2)} = I(i=j) + 0.3I(i\neq j).$$

Example 1. Consider the following single-index model:

$$Y = \beta^{\top} X + \exp(-(\beta^{\top} X)^2) + 0.5(1 + a \times |\beta^{\top} X|) \times \epsilon$$

where X follows normal distribution $N(0, \Sigma_1)$, independent of the standard normal errors ϵ and $\beta = (\underbrace{1, \dots, 1}_{p/2}, 0, \dots, 0)^{\tau} / \sqrt{p/2}$ and p is set to be 2, 4 and 8 to reveal

the impact from dimension. Moreover, a = 0 and $a \neq 0$ respectively, correspond to the null and the alternative hypothesis. First, we investigate the impact from bandwidth selection. We choose different bandwidths $(0.5 + 0.25 \times i)n^{-1/(4+\hat{q})}$ for $i = 0, \dots, 5$ and obtain the empirical sizes and powers when the dimension of X is relatively high, namely, p = 4, 8.

Figures 2 and 3 about here

From Figures 2 and 3, it can be clearly observed that the test is robust against different bandwidths and the type I error can be controlled well. On the other hand, when the sample size is small, the bandwidth selection has little impact for the power performance when the bandwidth becomes small. Therefore, we recommend $h = 1.25 \times n^{-1/(4+\hat{q})}$ in the simulations.

Now we turn to compare the empirical sizes (type I errors) and powers of all the three tests under different combinations of sample sizes and dimensions of covariate vector X. The results are reported in Table 1.

Table 1 about here

It is clear that the empirical power increases as a gets larger. Further, our test T_n^{DEE} is significantly more powerful than T_n^{ZH} and T_n^{ZFN} . In addition, T_n^{DEE} can control the size very well for the different dimensions of X and the sample sizes. However, for T_n^{ZH} and T_n^{ZFN} , the impact from the dimension of X is very significant. When the dimension of X becomes larger, the empirical power of our test slightly changes whereas the empirical powers of T_n^{ZH} and T_n^{ZFN} drop down quickly. Even when the sample size is n = 400, the situation does not become significantly better. This implies that the dimensionality is a big obstacle for these two tests to perform well.

Next, we use the following example that has two different B under the null and alternative hypothesis to check the usefulness of model-adaptiveness in promoting the performance of test. Further, we examine the robustness of the test against different error ε .

Example 2. Consider the following model in which the dimension of B_1 and that of B are different under H_1 :

•
$$Y = \beta_1^\top X + 0.5[a \times \{(\beta_1^\top X)^2 + (\beta_2^\top X)^2\} + 1] \times \epsilon.$$

where $\beta_1 = (1, 1, 0, 0)^{\tau} / \sqrt{2}$ and $\beta_2 = (0, 0, 1, 1)^{\tau} / \sqrt{2}$. Further, ϵ follows the Student's t-distribution t(6) with degrees of freedom 6. Two cases are investigated, where X follows $N(0, \Sigma_1)$ and $N(0, \Sigma_2)$, respectively. In this example, under H_0 with a = 0, $B = \beta_1$ and under H_1 with $a \neq 0$, $B = (\beta_1, \beta_2)$. The results are presented in Table 2.

Table 2 about here

From Table 2, we have the following findings. First, the comparison between the two cases of this example shows that the correlation structure of X would not deteriorate the power performance. Second, in the limited simulations, the heavy tail of the error term does not have a significant impact on the performance of our test. Third, we can observe that although B has higher dimension q = 2 under the alternative hypothesis than $q_1 = 1$ under the null in this example, the results are still similar to those in Example 1 that has the same B in the hypothetical and alternative model. These findings suggest that the proposed test is robust against the correlation structure of X and the different error ε . The power performance is less negatively affected by the dimension under the alternative model.

Example 3. To further examine the performance of the proposed test, consider the following model:

•
$$Y = \beta_1^\top X + 2\sin(\beta_2^\top X/2) + 0.5[a \times \{(\beta_1^\top X)^2 + (\beta_2^\top X)^2\} + 1]^{0.5} \times \epsilon.$$

where the values of β_1 , β_2 and p are set to be the same as those in example 2 and ϵ is from normal distribution. In this example, B is identical under the null and alternative hypotheses as that in Example 1, but $q = q_1 = 2$.

Table 3 about here

Because the results of T_n^{ZH} and T_n^{ZFN} are similar to those in Example 2, we omit to present the detailed results and only present the results of our test T_n^{DEE} to save the space. By the comparison between Tables 2 and 3, we can find that the test power with $q_1 = 2$ in Example 3 is lower than that with $q_1 = 1$ in Example 2.

These numerical results support the aforementioned theoretical results indicating that DRMAT has significantly improved the performance of existing local smoothing tests. The empirical sizes also show that, in our test, critical values computed by simply applying the limiting null distribution is reliable. Hence, the computational workload of DRMAT is not heavy.

4.2 Real Data Analysis

We consider the well-known 1984 Olympic records data on various track events, which has been analyzed by Naik and Khattree (1996) using the method of principal component analysis for the investigation of their athletic excellence and the relative strength on certain countries at the different running. Further, Zhu (2003) once analyzed this data in checking certain parametric structure. The data for men consists of 55 countries with eight running events presented, which are the 100 meters, 200 meters, 400 meters, 800 meters, 1,500 meters, 5,000 meters, 10,000 meters and the Marathon distance, see Naik and Khattree (1996).

As argued by Naik and Khattree (1996), it may be more tenable to use the speed rather than the winning time for the study. Here, what we are interested in is to examine whether the performance of a nation in running long distances has a significant effect on that in short running speed, see Zhu (2003). We also take the speed of the 100 meters running event as the response and the speed of the 1,500 meters, 5,000 meters, 10,000 meters and the Marathon distance as covariates.

Figure 4 about here

Figure (4) presents the plots of the residuals versus $B^{\top}X$ with the different bandwidth $h = n^{-1/(4+\hat{q})}$ and $h = 1.5n^{-1/(4+\hat{q})}$, where the estimator of B is constructed by DEE and q by RERE. From the plots we see that a heteroscedasticity structure may exist. The values of the test statistic are computed as $T_1 = 3.4230$ and $T_2 = 3.9028$ with $h = n^{-1/(4+\hat{q})}$ and $h = 1.5n^{-1/(4+\hat{q})}$, respectively and the corresponding p-values are 0.0003 and 0.0000. Thus, a heteroscedasticity model may be tenable for this data set. The result of this analysis implies that the volatility of the performance in running short distances depends on the performance in running long distances.

5 Discussions

Heteroscedasticity checking is an important step in regression analysis. In this paper, we develop a dimension reduction model-adaptive test. The critical ingredient in the test statistic construction is that the test embeds the dimension reduction structure under the null hypothesis to overcome the curse of dimensionality and adopts to model structure under the alternative such that it is still an omnibus test. The test statistic has the limit at the rate as if the number of covariates was the number of linear combinations in the mean regression function. Note that under the null hypothesis, the number of covariates is 0. Thus could we further improve our test to have a faster rate? Looking at the construction procedure, it seems not possible if we do not have any other extra assumptions on the conditional variance structure. However, if we have prior information that under the alternative hypothesis, an improvement seems possible. For instance, when we know that q is greater than q_1 , the consistency of the estimator \hat{q} gives us the chance to have idea whether the underlying model is hypothetical or alternative model. Of course, we cannot simply use this information to be a test as type I and II errors cannot be determined. We then use an estimate $\hat{B}_{\tilde{q}}$ where $\tilde{q} = I(\hat{q} = q_1) + \hat{q}I(\hat{q} > q_1)$ and the test statistic is based on $\hat{B}_{\tilde{q}}$. This means that under the null hypothesis, with a probability going to 1, the test statistic is only with one linear combination of the covariates, rather than q_1 linear combinations. The standardizing constant is $nh^{1/2}$ rather than $nh^{q_1/2}$. It is expectable to have the asymptotic normality under the null hypothesis. It can also detect the local alternatives distinct from the null at the rate of $1/\sqrt{nh^{1/2}}$. The study is ongoing.

Further, this method can also be extended to handle other conditional variance models such as single-index and multi-index models. The relevant research is ongoing.

6 Appendix.

6.1 Regularity Conditions

To investigate the theorems in Section 3, the following regularity conditions are designed.

A1 $M_n(t)$ has the following expansion:

$$M_n(t) = M(t) + E_n\{\psi(X, Y, t)\} + R_n(t),$$

where $E_n(\cdot)$ denotes sample averages, $E(\psi(X, Y, t)) = 0$ and $\psi(X, Y, t)$ has a finite second-order moment.

- A2 $\sup_{t \in \mathbb{R}^{p_2}} ||R_n(t)||_F = o_p(n^{-1/2})$, where $||\cdot||_F$ denotes the Frobenius norm of a matrix.
- A3 $(B^{\top}x_i, y_i)_{i=1}^n$ follows a probability distribution $F(B^{\top}x, y)$ on $\mathbb{R}^q \times \mathbb{R}$. $E(\varepsilon^8 | B^{\top}X = B^{\top}x)$ is continuously differentiable and $E(\varepsilon^8 | B^{\top}X = B^{\top}x) \leq b(B^{\top}x)$ almost surely, where $b(B^{\top}x)$ is a measurable function satisfied $E(b^2(B^{\top}X)) < \infty$.
- A4 The density function $p(\cdot)$ of $B^{\top}X$ exists with support \mathbb{C} and has a continuous and bounded second-order derivative on the support \mathbb{C} . The density $p(\cdot)$ satisfies

$$0 < \inf_{B^{\top}X \in \mathbb{C}} p(B^{\top}X) \le \sup_{B^{\top}X \in \mathbb{C}} p(B^{\top}X) < \infty.$$

A5 For some positive integer r, the rth derivative of $g(\cdot)$ is bounded.

- A6 $Q(\cdot)$ is a bounded, symmetric and twice continuously differentiable kernel function such that $\int Q(u)du = 1$, $\int u^i Q(u)du = 0$ and $\int u^r Q(u)du \neq 0$ for 0 < i < r, where *i* is a nonnegative integer and *r* is given by Condition A5.
- A7 $K(\cdot)$ is a bounded, symmetric and twice continuously differentiable kernel function satisfying $\int K(u)du = 1$.
- A8 $n \to \infty, h_1 \to 0, h \to 0,$
 - 1) under the null or local alternative hypotheses, $nh^{q_1} \to \infty$, $h_1 = O(n^{-\frac{1}{4+q_1}})$, $nh_1 \to \infty$ and $nh^{q_1/2}h_1^{4r} \to 0$;
 - 2) under global alternative hypothesis H_1 , $nh^q \to \infty$, $h_1 = O(n^{-1/(4+q)})$ and $nh^{q/2}h_1^{4r} \to 0$,

where η is given by Condition A6.

Remark 6.1. It is needed for DEE to assume Conditions A1 and A2. Under the linearity condition and constant conditional variance condition, DEE_{SIR} satisfies Conditions A1 and A2. See Zhu et al (2010). Conditions A3, A4, A5 and A6 are widely used for nonparametric estimation in the literature and are also needed for obtaining uniform convergence of $\hat{p}(\cdot)$ and $\hat{g}(\cdot)$. Conditions A4 and A7 guarantee the asymptotic normality of our test statistic. Applying a higher order kernel in A6 guarantees that the estimator \hat{g} and $\hat{\sigma}^2$ have sufficiently small biases, respectively, see Powell et. al. (1989) and Hall and Marron (1990). To be specific, $\hat{\sigma}^2$ has a convergence rate as $O_p(h_1^r)$. Note that the density estimator $\hat{p}(\cdot)$ appears in the denominator of $\hat{g}(\cdot)$ and small values of $\hat{p}(\cdot)$ may cause the estimator $\hat{g}(\cdot)$ and then the test statistic to be ill-behaved. Thus, Condition A4 can evade this problem. Thus, Conditions A4, A5 and A6 are needed for the test to be well-behaved. Condition A8 is similar to that in Fan and Li (1996), which was originally for model checking about the mean regression. We note that Zheng (2009) used a single bandwidth. Actually, in our case, we could also use a single bandwidth. However, we found that when we respectively use different bandwidths h and h_1 for estimating the mean function \hat{g} and constructing the test statistic T_n , the final test statistic is less sensitive to the bandwidth selection. This phenomenon has been discussed in the literature such as Stute and Zhu (2005) pointing out that the optimal bandwidth for estimation is different from that for test statistic construction.

6.2 Proofs of the theorems

Proof of Theorem 2.1. Under the assumptions designed in Zhu et. al. (2010), their Theorem 2 shows that $M_n - M = O_p(n^{-1/2})$. Following the similar arguments used in Zhu and Ng (1995) or Zhu and Fang (1996), it is proved that the root-*n* consistency of the eigenvalues of M_n , namely, $\hat{\lambda}_i - \lambda_i = O_p(n^{-1/2})$.

Prove (i). It is obvious that under H_0 , for any l with $1 < l \leq q_1$, $\lambda_l > 0$. Therefore, we have $\hat{\lambda}_l^2 = \lambda_l^2 + O_p(1/\sqrt{n})$. Since for any l with $q_1 < l \leq p$, $\lambda_l = 0$, we have $\hat{\lambda}_l^2 = O_p(1/n) = O_p(1/n)$. For any $l < q_1$, we have $\lambda_l > 0$, $\lambda_{l+1} > 0$ and

$$\frac{\hat{\lambda}_{(q_1+1)}^2 + c_n}{\hat{\lambda}_{q_1}^2 + c_n} - \frac{\hat{\lambda}_{(l+1)}^2 + c_n}{\hat{\lambda}_l^2 + c_n} = \frac{\lambda_{(q_1+1)}^2 + c_n + O_p(1/n)}{\lambda_{q_1}^2 + c_n + O_p(1/\sqrt{n})} - \frac{\lambda_{(l+1)}^2 + c_n + O_p(1/\sqrt{n})}{\lambda_l^2 + c_n + O_p(1/\sqrt{n})} \\
= \frac{c_n + O_p(1/n)}{\lambda_{q_1}^2 + c_n + O_p(1/\sqrt{n})} - \frac{\lambda_{(l+1)}^2 + c_n + O_p(1/\sqrt{n})}{\lambda_l^2 + c_n + O_p(1/\sqrt{n})}.$$

Taking $\frac{\log n}{n} \le c_n \to 0$, we can obtain

$$\frac{\hat{\lambda}_{(q_1+1)}^2 + c_n}{\hat{\lambda}_{q_1}^2 + c_n} - \frac{\hat{\lambda}_{(l+1)}^2 + c_n}{\hat{\lambda}_l^2 + c_n} \to \frac{0}{\lambda_{q_1}^2} - \frac{\lambda_{(l+1)}^2}{\lambda_l^2} = -\frac{\lambda_{(l+1)}^2}{\lambda_l^2} < 0.$$

Further, since for any $l>q_1,$ we have $\lambda_l=0$ and $\lambda_{q_1}^2>0$, we have

$$\frac{\hat{\lambda}_{(q_1+1)}^2 + c_n}{\hat{\lambda}_{q_1}^2 + c_n} - \frac{\hat{\lambda}_{(l+1)}^2 + c_n}{\hat{\lambda}_l^2 + c_n} = \frac{\lambda_{q_1+1}^2 + c_n + O_p(1/n)}{\lambda_{q_1}^2 + c_n + O_p(1/\sqrt{n})} - \frac{\lambda_{l+1}^2 + c_n + O_p(1/n)}{\lambda_l^2 + c_n + O_p(1/n)} \\
= \frac{c_n + o_p(c_n)}{\lambda_{q_1}^2 + c_n + O_p(1/\sqrt{n})} - \frac{c_n + o_p(c_n)}{c_n + o_p(c_n)} \\
\rightarrow -1 < 0.$$

Therefore, altogether, we can conclude that $\hat{q} \to q_1$.

For part (ii), by replacing q_1 by q, and using the same arguments as the above we can obtain $\hat{q} \to q$ in probability.

Proof of Theorem 3.1. For notational convenience, denote $z_i = B^{\top} x_i g_i = g(B^{\top} x_i), \hat{g}_i = \hat{g}(\hat{B}_{\hat{q}}^{\top} x_i), \mu_i = (y_i - g_i)^2 - \sigma^2, \epsilon_i = y_i - g_i, K_{Bij} = K(B^{\top}(x_i - x_j)/h).$ Under the null hypothesis, without loss of generality, write $B_1 = B$.

Since $\hat{\mu}_i \equiv (y_i - \hat{g}_i)^2 - \hat{\sigma}^2 = \mu_i - 2\epsilon_i(\hat{g}_i - g_i) + (\hat{g}_i - g_i)^2 - (\hat{\sigma}^2 - \sigma^2)$, we decompose

the term S_n to be:

$$\begin{split} S_n &= \frac{1}{n(n-1)} \sum_{i=1}^n \sum_{i \neq j} \frac{1}{h^{q_1}} K_{\hat{B}ij} \mu_i \mu_j + 4 \frac{1}{n(n-1)} \sum_{i=1}^n \sum_{i \neq j} \frac{1}{h^{q_1}} K_{\hat{B}ij} \epsilon_i \epsilon_j (\hat{g}_i - g_i) (\hat{g}_j - g_j) \\ &+ \frac{1}{n(n-1)} \sum_{i=1}^n \sum_{i \neq j} \frac{1}{h^{q_1}} K_{\hat{B}_{\bar{q}}ij} (\hat{g}_i - g_i)^2 (\hat{g}_j - g_j)^2 + \frac{1}{n(n-1)} \sum_{i=1}^n \sum_{i \neq j} \frac{1}{h^{q_1}} K_{\hat{B}_{\bar{q}}ij} (\hat{\sigma}^2 - \sigma^2) \\ &- 4 \frac{1}{n(n-1)} \sum_{i=1}^n \sum_{i \neq j} \frac{1}{h^{q_1}} K_{\hat{B}_{\bar{q}}ij} \mu_i \epsilon_j (\hat{g}_j - g_j) + 2 \frac{1}{n(n-1)} \sum_{i=1}^n \sum_{i \neq j} \frac{1}{h^{q_1}} K_{\hat{B}_{\bar{q}}ij} \mu_i (\hat{g}_j^2 - \sigma_j^2) \\ &- 2 \frac{1}{n(n-1)} \sum_{i=1}^n \sum_{i \neq j} \frac{1}{h^{q_1}} K_{\hat{B}_{\bar{q}}ij} \mu_i (\hat{\sigma}_j^2 - \sigma_j^2) - 4 \frac{1}{n(n-1)} \sum_{i=1}^n \sum_{i \neq j} \frac{1}{h^{q_1}} K_{\hat{B}_{\bar{q}}ij} \epsilon_i (\hat{g}_i - g_i) (\hat{\sigma}_j^2 - \sigma_j^2) \\ &+ \frac{1}{n(n-1)} \sum_{i=1}^n \sum_{i \neq j} \frac{1}{h^{q_1}} K_{\hat{B}_{\bar{q}}ij} \epsilon_i (\hat{g}_i - g_i) (\hat{\sigma}_j^2 - \sigma_j^2) \\ &- 2 \frac{1}{n(n-1)} \sum_{i=1}^n \sum_{i \neq j} \frac{1}{h^{q_1}} K_{\hat{B}_{\bar{q}}ij} \epsilon_i (\hat{g}_i - g_i) (\hat{\sigma}_j^2 - \sigma_j^2) \\ &- 2 \frac{1}{n(n-1)} \sum_{i=1}^n \sum_{i \neq j} \frac{1}{h^{q_1}} K_{\hat{B}_{\bar{q}}ij} \epsilon_i (\hat{g}_i - g_i)^2 (\hat{\sigma}^2 - \sigma^2) + o_p (n^{-1}h^{-q_1/2}) \\ &\equiv: \sum_{i=1}^{10} Q_{in} + o_p (n^{-1}h^{-q_1/2}). \end{split}$$

The final equation is derived by applying Lemma 2 of Guo et. al (2014), where $\hat{q} = q_1$. We now deal with the terms. First, consider the term Q_{1n} . By Taylor expansion for Q_{1n} with respect to B, we have

$$Q_{1n} \equiv :Q_{11n} + Q_{12n} + Q_{13n},$$

where Q_{11n} , Q_{12n} and Q_{13n} have following forms:

$$Q_{11n} = \frac{1}{n(n-1)} \sum_{i=1}^{n} \sum_{i \neq j} \frac{1}{h^{q_1}} K_{Bij} \mu_i \mu_j,$$

$$Q_{12n} = \frac{1}{n(n-1)} \sum_{i=1}^{n} \sum_{i \neq j} \frac{1}{h^{2q_1}} K'_{Bij} \mu_i \mu_j (\hat{B}_{\hat{q}} - B)^\top (x_i - x_j)$$

and

$$Q_{13n} = \frac{1}{n(n-1)} \sum_{i=1}^{n} \sum_{i \neq j} \frac{1}{h^{3q_1}} K_{\tilde{B}ij}'' \mu_i \mu_j (\hat{B}_{\hat{q}} - B)^\top (x_i - x_j) (x_i - x_j)^\top (\hat{B}_{\hat{q}} - B).$$

where $\tilde{B} = {\{\tilde{B}_{ij}\}_{p \times q_1}}$ with $\tilde{B}_{ij} \in [\min\{\hat{B}_{ij}, B_{ij}\}, \max\{\hat{B}_{ij}, B_{ij}\}]$. Due to the two facts that $||\hat{B}_{\hat{q}} - B|| = O_p(1/\sqrt{n})$ and the second-order differential function of $K_B(\cdot)$ is a bounded continuous function of B, we assert that replacing \tilde{B} by $\hat{B}_{\hat{q}}$ does not affect the convergence rate of Q_{13n} .

By Theorem 1 in Zheng (2009), we obtain that:

$$nh^{q_1/2}Q_{11n} \to N(0, s^2).$$

Since $E(\mu_i) = 0$, we have $E(Q_{21n}) = 0$. Then we compute the second order moment of Q_{12n} as follows:

$$E(Q_{12n}^2) = E\left[\frac{1}{n(n-1)}\sum_{i=1}^n \sum_{i\neq j} \frac{1}{h^{2q_1}} K'_{Bij} \mu_i \mu_j (\hat{B}_{\hat{q}} - B)^\top (x_i - x_j)\right]^2$$

$$= E\left[\frac{1}{n^2(n-1)^2} \frac{1}{h^{4q_1}} \sum_{i=1}^n \sum_{i'\neq j'} \sum_{i=1}^n \sum_{i'\neq j'} K'_{Bij} K'_{Bi'j'} \mu_i \mu_j \mu_{i'} \mu_{j'} (\hat{B}_{\hat{q}} - B)^\top (x_i - x_j) (x_{i'} - x_{j'})^\top (\hat{B}_{\hat{q}} - B)\right]$$

Noting that $E(\mu_i \mu_j \mu_{i'} \mu_{j'}) \neq 0$ only if i = i', j = j' or i = j', j = i', we have

$$E(Q_{12n}^2) = \frac{n(n-1)}{n^2(n-1)^2} \frac{1}{h^{4q_1}} E\left[(K'_{Bij})^2 \mu_i^2 \mu_j^2 (\hat{B}_{\hat{q}} - B)^\top (X_i - X_j) (x_i - x_j)^\top (\hat{B}_{\hat{q}} - B) \right]$$

$$= \frac{1}{n(n-1)} \frac{1}{h^{4q_1}} E\left[(K'_{Bij})^2 \mu_i^2 \mu_j^2 (\hat{B}_{\hat{q}} - B)^\top (x_i - x_j) (x_i - x_j)^\top (\hat{B}_{\hat{q}} - B) \right]$$

$$= \frac{1}{n(n-1)} \frac{1}{h^{4q_1}} \{ E(\mu_i^2) \}^2 (\hat{B}_{\hat{q}} - B)^\top E\left\{ (K'_{Bij})^2 (x_i - x_j) (x_i - x_j)^\top \right\} (\hat{B}_{\hat{q}} - B)$$

By a variable transformation as $u_1 = (x_i - x_j)/h$, the above value is as

$$E(Q_{12n}^2) = \frac{1}{n(n-1)} \frac{1}{h^{4q_1}} \{E(\mu_i^2)\}^2 \int \int (K'_{Bij})^2 (\hat{B}_{\hat{q}} - B)^\top (x_i - x_j) (x_i - x_j)^\top (\hat{B}_{\hat{q}} - B) p(B^\top x_i) p(B^\top x_j) dx_i dx_j = \frac{1}{n(n-1)} \frac{1}{h^{q_1}} \{E(\mu_i^2)\}^2 \int \int (K'(u))^2 (\hat{B}_{\hat{q}} - B)^\top u u^\top (\hat{B}_{\hat{q}} - B) p(B^\top x_i) p(B^\top (x_i - hu)) dx_i du.$$

By Taylor expansion of $p(B^{\top}(x_i - hu))$ about x_i and Conditions A3-A7 in Appendix, we have

$$\begin{split} E(Q_{12n}^2) &= \frac{1}{n(n-1)} \frac{1}{h^{q_1}} \{ E(\mu_i^2) \}^2 \int \int (K'(u))^2 (\hat{B}_{\hat{q}} - B)^\top u u^\top (\hat{B}_{\hat{q}} - B) \\ & p(B^\top x_i) p(B^\top (x_i - hu)) dx_i du \\ &= \frac{1}{n(n-1)} \frac{1}{h^{q_1}} \{ E(\mu_i^2) \}^2 \int \int (K'(u))^2 (\hat{B}_{\hat{q}} - B)^\top u u^\top (\hat{B}_{\hat{q}} - B) \\ & (p^2 (B^\top x_i) + p(B^\top x_i) p'(B^\top x_i) h^p u) dx_i du + o_p(\frac{1}{n(n-1)}) \\ &= \frac{1}{n(n-1)} \frac{1}{h^{q_1}} \{ E(\mu_i^2) \}^2 \int \int (K'(u))^2 (\hat{B}_{\hat{q}} - B)^\top u u^\top (\hat{B}_{\hat{q}} - B) p^2 (B^\top x_i) dx_i du \\ & + \frac{1}{n(n-1)} \frac{1}{h^{q_1}} \{ E(\mu_i^2) \}^2 \int \int (K'(u))^2 (\hat{B}_{\hat{q}} - B)^\top u u^\top (\hat{B}_{\hat{q}} - B) \\ & p(B^\top x_i) p'(B^\top x_i) h^{q_1} u) dx_i du + o_p(\frac{1}{n(n-1)}) O(\frac{1}{n}) \\ &= O_p(\frac{1}{n^2(n-1)h^{q_1}}). \end{split}$$

The application of Chebyshiev's inequality yields that $|Q_{12n}| = o_p(n^{-1}h^{-q_1/2})$. Similarly, we can prove the term Q_{13n} to have the rate: $Q_{13n} = o_p(n^{-1}h^{-q_1/2})$. Therefore, the above decomposition term Q_{1n} convergences to a normal distribution:

$$nh^{q_1/2}Q_{1n} \xrightarrow{\mathrm{d}} N(0, s_1^2).$$

To obtain the results of the theorem, it remains to prove that $nh^{q_1/2}Q_{in} = o_p(1)$, $i = 2, 3, \dots, 10$.

Second, we consider the term Q_{2n} . Since

$$\frac{Q_{2n}}{4} = \frac{1}{n(n-1)} \sum_{i=1}^{n} \sum_{j \neq i} \frac{1}{h^{q_1}} K_{\hat{B}_{\hat{q}} i j} \varepsilon_i \varepsilon_j (\hat{g}_i - g_i) (\hat{g}_j - g_j) \frac{\hat{p}_i}{p_i} \frac{\hat{p}_j}{p_j}
+ \frac{1}{n(n-1)} \sum_{i=1}^{n} \sum_{j \neq i} \frac{1}{h^{q_1}} K_{\hat{B}_{\hat{q}} i j} \varepsilon_i \varepsilon_j (\hat{g}_i - g_i) (\hat{g}_j - g_j) \left(\frac{\hat{p}_i - p_i}{p_i} \frac{\hat{p}_j - p_j}{p_j} - 2 \frac{(\hat{p}_i - p_i)\hat{p}_j}{p_i p_j} \right)
\equiv \tilde{Q}_{2n} + o_p (\tilde{Q}_{2n}).$$

Substituting the kernel estimates \hat{g} and \hat{p} into \tilde{Q}_{2n} , we have

$$\tilde{Q}_{2n} = \frac{1}{n^3(n-1)} \sum_{i=1}^n \sum_{j\neq i} \sum_{k=1}^n \sum_{l=1}^n \frac{1}{h^{q_1} h_1^{2q_1}} \frac{1}{p_i p_j} K_{\hat{B}_{\hat{q}}ij} Q_{\hat{B}_{\hat{q}}il} Q_{\hat{B}_{\hat{q}}jk} \epsilon_i \epsilon_j \times (y_l - g(B^\top x_i))(y_k - g(B^\top x_j)).$$

By the two order Taylor expansion for \tilde{Q}_{2n} with respect to B, we can have

$$\tilde{Q}_{2n} \equiv Q_{21n} + Q_{22n} + Q_{23n}$$

where Q_{21n} , Q_{22n} and Q_{23n} have following forms:

$$Q_{21n} = \frac{1}{n^3(n-1)} \sum_{i=1}^n \sum_{j\neq i} \sum_{k=1}^n \sum_{l=1}^n \frac{1}{h^{q_1} h_1^{2q_1}} \frac{1}{p_i p_j} K_{Bij} Q_{Bil} Q_{Bjk} \varepsilon_i \varepsilon_j (y_l - g(B^\top x_i))(y_k - g(B^\top x_j));$$

$$Q_{22n} = \frac{1}{n^{3}(n-1)} \sum_{i=1}^{n} \sum_{j \neq i} \sum_{k=1}^{n} \sum_{l=1}^{n} \frac{1}{h^{q_{l}} h_{1}^{3q_{1}}} \frac{1}{p_{i}p_{j}} K_{Bij} Q'_{Bil} Q_{Bjk} \varepsilon_{i} \varepsilon_{j}$$

$$(y_{l} - g(B^{\top}x_{i}))(y_{k} - g(B^{\top}x_{j}))(\hat{B}_{\hat{q}} - B)^{\top}(x_{i} - x_{l})$$

$$+ \frac{1}{n^{3}(n-1)} \sum_{i=1}^{n} \sum_{j \neq i} \sum_{k=1}^{n} \sum_{l=1}^{n} \frac{1}{h^{q_{1}} h_{1}^{3q_{1}}} \frac{1}{p_{i}p_{j}} K_{Bij} Q_{Bil} Q'_{Bjk} \varepsilon_{i} \varepsilon_{j}$$

$$(y_{l} - g(B^{\top}x_{i}))(y_{k} - g(B^{\top}x_{j}))(\hat{B}_{\hat{q}} - B)^{\top}(x_{j} - x_{k})$$

$$+ \frac{1}{n^{3}(n-1)} \sum_{i=1}^{n} \sum_{j \neq i} \sum_{k=1}^{n} \sum_{l=1}^{n} \frac{1}{h^{q_{1}} h_{1}^{3q_{1}}} \frac{1}{p_{i}p_{j}} K'_{Bij} Q_{Bil} Q_{Bjk} \varepsilon_{i} \varepsilon_{j}$$

$$(y_{l} - g(B^{\top}x_{i}))(y_{k} - g(B^{\top}x_{j}))(\hat{B}_{\hat{q}} - B)^{\top}(x_{i} - x_{j})$$

$$\equiv (\hat{B}_{\hat{q}} - B)^{\top} Q_{221n} + (\hat{B}_{\hat{q}} - B)^{\top} Q_{222n} + (\hat{B}_{\hat{q}} - B)^{\top} Q_{223n};$$

and

$$\begin{split} Q_{23n} &= \frac{1}{n^3(n-1)} \frac{2}{h^{q_1} h_1^{4q_1}} \sum_{i=1}^n \sum_{j \neq i} \sum_{k=1}^n \sum_{l=1}^n \sum_{l=1}^n \frac{1}{p_{1i} p_{1j}} K_{\tilde{B}ij} Q'_{\tilde{B}il} Q'_{\tilde{B}jk} \varepsilon_i \varepsilon_j \\ &(y_l - B^\top x_i))(y_k - g(B^\top x_j))(\hat{B}_{\bar{q}} - B)^\top (x_i - X_l)(x_j - x_k)^\top (\hat{B}_{\bar{q}} - B) \\ &+ \frac{1}{n^3(n-1)} \frac{2}{h^{q_1} h_1^{4q_1}} \sum_{i=1}^n \sum_{j\neq i} \sum_{k=1}^n \sum_{l=1}^n \frac{1}{p_i p_j} K'_{\tilde{B}ij} Q'_{\tilde{B}il} Q_{\tilde{B}jk} \varepsilon_i \varepsilon_j \\ &(y_l - B^\top x_i))(y_k - g(B^\top x_j))(\hat{B}_{\bar{q}} - B)^\top (x_i - x_j)(x_i - x_l)^\top (\hat{B}_{\bar{q}} - B) \\ &+ \frac{1}{n^3(n-1)} \frac{2}{h^{q_1} h_1^{4q_1}} \sum_{i=1}^n \sum_{j\neq i} \sum_{k=1}^n \sum_{l=1}^n \frac{1}{p_i p_j} K'_{\tilde{B}ij} Q_{\tilde{B}il} Q'_{\tilde{B}jk} \varepsilon_i \varepsilon_j \\ &(y_l - B^\top x_i))(y_k - g(B^\top x_j))(\hat{B}_{\bar{q}} - B)^\top (x_i - x_j)(x_j - x_k)^\top (\hat{B}_{\bar{q}} - B) \\ &+ \frac{1}{n^3(n-1)} \frac{1}{h^{q_1} h_1^{4q_1}} \sum_{i=1}^n \sum_{j\neq i} \sum_{k=1}^n \sum_{l=1}^n \frac{1}{p_{1i} p_{1j}} K'_{\tilde{B}ij} Q_{\tilde{B}il} Q_{\tilde{B}jk} \varepsilon_i \varepsilon_j \\ &(y_l - B^\top x_i))(y_k - g(B^\top x_j))(\hat{B}_{\bar{q}} - B)^\top (x_i - x_j)(x_i - x_j)^\top (\hat{B}_{\bar{q}} - B) \\ &+ \frac{1}{n^3(n-1)} \frac{1}{h^{q_1} h_1^{4q_1}} \sum_{i=1}^n \sum_{j\neq i} \sum_{k=1}^n \sum_{l=1}^n \frac{1}{p_{1i} p_{1j}} K_{\tilde{B}ij} Q'_{\tilde{B}il} Q_{\tilde{B}jk} \varepsilon_i \varepsilon_j \\ &(y_l - B^\top x_i))(y_k - g(B^\top x_j))(\hat{B}_{\bar{q}} - B)^\top (x_i - x_j)(x_i - x_j)^\top (\hat{B}_{\bar{q}} - B) \\ &+ \frac{1}{n^3(n-1)} \frac{1}{h^{q_1} h_1^{4q_1}} \sum_{i=1}^n \sum_{j\neq i} \sum_{k=1}^n \sum_{l=1}^n \frac{1}{p_{1i} p_{1j}} K_{\tilde{B}ij} Q'_{\tilde{B}il} Q_{\tilde{B}jk} \varepsilon_i \varepsilon_j \\ &(y_l - B^\top x_i))(y_k - g(B^\top x_j))(\hat{B}_{\bar{q}} - B)^\top (x_i - x_l)(x_i - x_l)^\top (\hat{B}_{\bar{q}} - B) \\ &+ \frac{1}{n^3(n-1)} \frac{1}{h^{q_1} h_1^{4q_1}} \sum_{i=1}^n \sum_{j\neq i} \sum_{k=1}^n \sum_{l=1}^n \frac{1}{p_{1i} p_{1j}} K_{\tilde{B}ij} Q_{\tilde{B}il} Q'_{\tilde{B}jk} \varepsilon_i \varepsilon_j \\ &(y_l - B^\top x_i))(y_k - g(B^\top x_j))(\hat{B}_{\bar{q}} - B)^\top (x_j - x_k)(x_j - x_k)^\top (\hat{B}_{\bar{q}} - B) \\ &= (\hat{B}_{\bar{q}} - B)^\top (Q_{231n} + Q_{232n} + Q_{233n} + Q_{234n} + Q_{235n} + Q_{236n})(\hat{B}_{\bar{q}} - B); \end{split}$$

and where $\tilde{B} = {\{\tilde{B}_{ij}\}_{p \times q_1}}$ with $\tilde{B}_{ij} \in [\min\{\hat{B}_{ij}, B_{ij}\}, \max\{\hat{B}_{ij}, B_{ij}\}]$. As described for the term Q_{23n} , we also assert that that replacing \tilde{B} by $\hat{B}_{\hat{q}}$ does not affect the convergence rate.

For the term \tilde{Q}_{2n} , we first consider Q_{21n} . Since for any fixed $\hat{B}_{\hat{q}}$, $E(Q_{21n}) = 0$, we compute its second order moment as follows:

$$E(Q_{21n}^{2}) = E\left[\frac{1}{n^{3}(n-1)}\sum_{i=1}^{n}\sum_{j\neq i}\sum_{k=1}^{n}\sum_{l=1}^{n}\frac{1}{h^{q_{1}}h_{1}^{2q_{1}}}\frac{1}{p_{i}p_{j}}K_{Bij}Q_{Bil}Q_{Bjk}\varepsilon_{i}\varepsilon_{j}\right]$$

$$= E\left[\frac{1}{n^{6}(n-1)^{2}}\sum_{i=1}^{n}\sum_{j\neq i}\sum_{k=1}^{n}\sum_{l=1}^{n}\sum_{i'=1}^{n}\sum_{j'\neq i'}\sum_{k'=1}^{n}\sum_{l'=1}^{n}\frac{1}{h^{2q_{1}}h_{1}^{4q_{1}}}\frac{1}{p_{i}p_{i'}p_{j}p_{j'}}\right]$$

$$K_{Bij}Q_{Bil}Q_{Bjk}K_{Bi'j'}Q_{Bi'l'}Q_{Bj'k'}\varepsilon_{i}\varepsilon_{j}\varepsilon_{i}'\varepsilon_{j}'(Y_{l}-g(B^{\top}X_{i}))$$

$$(y_{l'}-g(B^{\top}X_{i'}))(y_{k}-g(B^{\top}X_{j}))(y_{k'}-g(B^{\top}X_{j'}))].$$

Noting that $E(\varepsilon_i \varepsilon_j \varepsilon_{i'} \varepsilon_{j'}) \neq 0$ only if i = i', j = j' or i = j', j = i', we have

$$= \frac{E(Q_{21n}^2)}{n^6(n-1)^2 h^{2q_1} h_1^{4q_1}} n(n-1)(n-2)^2(n-3)^2 E(\frac{1}{p_i^2} \frac{1}{p_j^2} K_{Bij}^2 Q_{Bil} Q_{Bjk} Q_{Bil'} Q_{Bjk'} (g_l - g_i)(g_k - g_j)(g_{l'} - g_i)(g_{k'} - g_j) \delta^4 + o((n^2h)^{-q}).$$

By transforming variables as $u_1 = (z_i - z_j)/h$, $u_2 = (z_i - z_l)/h_1$, $u_3 = (z_j - z_k)/h_1$, $u_4 = (z_i - z_{l'})/h_1$ and $u_5 = (z_j - z_{k'})/h_1$, we can have

$$E(Q_{21n}^2) = \frac{h^{q_1}h_1^{4q_1}}{n^6(n-1)^2h^{2q_1}h_1^{4q_1}}n(n-1)(n-2)^2(n-3)^2$$

$$\int \int \int \int \int \int \int \int \frac{1}{p^2(Z_i)p^2(Z_i-hu_1)}K_{Bij}^2(u_1)Q_{Bil}(u_2)Q_{Bjk}(u_3)Q_{Bil'}(u_4)$$

$$Q_{Bjk'}(u_5)[g(z_i-h_1u_2)-g(z_i)][g(z_i-hu_1-h_1u_3)-g(z_i-hu_1]]$$

$$[g(z_i-h_1u_4)-g(Z_i)][g(z_i-hu_1-h_1u_5)-g(z_i-hu_1]p(z_i)p(z_i-hu_1))$$

$$p_1(z_i-h_1u_2)p_1(z_i-hu_1-h_1u_3)p_1(z_i-h_1u_4)p_1(z_i-hu_1-h_1u_5)$$

$$dz_idu_1du_2du_3du_4du_5+o((n^2h^q)^{-1}).$$

By taking Taylor expansions of $g(z_i - hu_1) - g(z_i)$ and similar terms at z_i and using Conditions A4, A5 and A6, we have

$$E(Q_{21n}^2) = O_p(\frac{h^{q_1}h_1^{4q_1}h_1^{4r}}{n^2h^{2q_1}h_1^{4q_1}}) = O_p(\frac{h_1^{4r}}{n^2h^{q_1}}).$$

the application of Chebyshiev's inequality leads to $|Q_{21n}| = o_p(1/(nh^{q_1/2}))$.

Similarly, the terms Q_{22in} and Q_{23jn} for $\{i = 1, 2, 3, j = 1, \cdots, 6\}$ can be proved to have the following rates: $Q_{22in} = o_p(\frac{h_1^r}{nh^{q_1/2}} \cdot \frac{1}{h_1^{q_1/2}}) = o_p(\frac{h_1^r}{nh^{q_1/2}h_1^{q_1/2}})$ and $Q_{23jn} = o_p(\frac{h_1^{r/2}}{nh^{q_1/2}} \cdot \frac{1}{h_1^{q_1}}) = o_p(\frac{h_1^{r/2}}{nh^{q_1/2}h_1^{q_1}})$. As $h_1 = O(n^{-1/(4+q_1)})$, we can get $|Q_{22n}| = o_p(\frac{h_1^r}{nh^{q_1/2}h_1^{q_1/2}} \cdot \frac{1}{\sqrt{n}}) = o_p(1/(nh^{q_1/2}))$ and $|Q_{23n}| = o_p(\frac{h_1^{r/2}}{nh^{q_1/2}h_1^{q_1}} \cdot \frac{1}{n}) = o_p(1/(nh^{q_1/2}))$. Thus we arrive at the result that $nh^{q_1/2}Q_{2n} = o_p(1)$.

Now we consider Q_{3n} . Following the similar argument for proving Theorem 3 of Collomb and Härdle (1986), we have

$$\sup_{t \in C^q} |\hat{g}(t) - g(t)| = O_p \left(\sqrt{\frac{\ln n}{nh_1^{q_1}}} \right)$$

Further,

$$Q_{3n} \leq \frac{1}{n(n-1)} \sum_{i=1}^{n} \sum_{j \neq i} \frac{1}{h^{q_1}} K_{Bij}(\sup_{t \in C^q} |\hat{g}_i(t) - g_i(t)|^4)$$

= $O_p\left(\frac{\ln^2 n}{n^2 h_1^{2q_1}}\right) = o_p(\frac{1}{nh^{q_1/2}}),$

we can obtain $nh^{q_1/2}Q_{3n} = o_p(1)$.

Similarly as Hall and Marron (1990), we can easily obtain that under the null hypothesis, $\hat{\sigma}^2 = \sigma^2 + O_p(h_1^{2r})$. Since $nh^{q_1/2}h_1^{4r} \to 0$, we have $Q_{4n} = O_p(h_1^{4r}) = o_p((nh^{q_1/2})^{-1})$. Using the same argument as the above, we can prove $nh^{q_1/2}Q_{5n} = o_p(1), \dots, nh^{q_1/2}Q_{10n} = o_p(1)$. Hence, we can conclude that

$$nh^{q_1/2}S_{1n} \xrightarrow{\mathrm{d}} N(0,s^2)$$

Second, we also need to prove $\hat{s}^2 \xrightarrow{p} s^2$. Note that $\hat{\beta}$, $\hat{B}_{\hat{q}}$ and \hat{g} are respectively the uniform consistency estimators of β , B and g. Thus,

$$\hat{s}^2 = \frac{2}{n(n-1)} \sum_{i=1}^n \sum_{j \neq i} \frac{1}{h^{q_1}} K_{Bij}^2 (\varepsilon_i^2 - \sigma^2)^2 (\varepsilon_i^2 - \sigma^2)^2 + o_p(1) \equiv :s_n + o_p(1),$$

where s_n is an U-statistic with the kernel as:

$$H_n(w_i, w_j) = \frac{1}{h^{q_1}} K_{Bij}^2 (\varepsilon_i^2 - \sigma^2)^2 (\varepsilon_j^2 - \sigma^2)^2,$$

with $w_i = (x_i, \varepsilon_i^2)$ for $i = 1, \dots, n$. It can be computed to obtain that

$$E(H_{n}(w_{i}, w_{j})) = \int \int \frac{1}{h^{q_{1}}} K^{2}(\frac{z_{i} - z_{j}}{h}) Var(\varepsilon_{i}^{2}|z_{i}) Var(\varepsilon_{j}^{2}|z_{j}) p(z_{i}) p(z_{j}) dz_{i} dz_{j}$$

$$= \frac{1}{h^{q_{1}}} \int \int K^{2}(u) Var(\varepsilon_{i}^{2}|z_{i}) Var(\varepsilon_{j}^{2}|z_{i} - hu) p(z_{i}) p(z_{i} - hu) h^{q_{1}} dz_{i} du$$

$$= \int K^{2}(u) du \int [Var(\varepsilon_{i}^{2}|z_{i})]^{2} p^{2}(z_{i}) dz_{i} + o_{p}(1) = s_{1}^{2} + o_{p}(1).$$

Here the variable transformation $u = (z_i - z_j)/h$ is used. Using the similar argument used to prove Lemma 3.1 of Zheng (1996), we have $s_n = E(H_{1n}(w_i, w_j)) + o_p(1) =$ $s^2 + o_p(1)$. Thus,

$$\hat{s}_1^2 \xrightarrow{\mathrm{p}} s^2.$$

Finally, Slutsky lemma is applied to detain

$$T_n \stackrel{\mathrm{d}}{\to} N(0,1).$$

The proof of Theorem 3.1 is concluded.

Proof of Lemma 3.1. Consider MRRE when SIR-based DEE is used. To derive $M_n - M = O_p(C_n)$, we only need to prove that $M_n(t) - M(t) = O_p(C_n)$ uniformly, where $M(t) = \Sigma^{-1} Var(E(X|I(Y \le t)) = \Sigma^{-1}(\nu_1 - \nu_0)(\nu_1 - \nu_0)^{\top} p_t(1 - p_t), \Sigma$ is the covariance matrix of X, $\nu_0 = E(X|I(Y \le t) = 0), \nu_0 = E(X|I(Y \le t) = 1)$ and $p_t = E(I(Y \le t))$. It is easy to see that

$$\nu_{1} - \nu_{0} = \frac{E(XI(Y \le t))}{p_{t}} - \frac{E(XI(Y > t))}{1 - p_{t}}$$
$$= \frac{E(XI(Y \le t) - E(X))E(I(Y \le t))}{p_{t}(1 - p_{t})}.$$

Thus, M(t) can also be rewritten as

$$M(t) = \Sigma^{-1} [E\{(X - E(X))I(Y \le t)\}] [E\{(X - E(X))I(Y \le t)\}]^{\top}$$

=: $\Sigma^{-1} m(t)m(t)^{\top}$

where $m(t) = E\{(X - E(X))I(Y \le t)\}$. Therefore, m(t) can be estimated by:

$$m_n(t) = n^{-1} \sum_{i=1}^n (x_i - \bar{x}) I(y_i \le t),$$

and then M(t) can be estimated by

$$M_n(t) = \hat{\Sigma}^{-1} L_n(t),$$

where $\bar{x} = \frac{1}{n} \sum_{i=1}^{n} x_i$, $L_n(t) = m_n(t)m_n(t)^{\top}$ and $\hat{\Sigma}$ is the sample version of Σ . Since the response under the local alternative is related to n, we write the response under the null and local alternative hypotheses as Y and Y_n respectively. Further, it is noted that:

$$E\{XI(Y_n \le t)\} - E\{XI(Y \le t)\} = E[X\{P(Y_n \le t|X)\}] - E[X\{P(Y \le t|X)\}].$$

Under H_{1n} , because $Var(\varepsilon|X) = \sigma^2 + C_n f(B^\top X)$, we rewrite the local alternative model as $Y = g(B_1^\top X) + \varepsilon(1 + C_n f(B^\top X)/2)$. Thus, we have for all t,

$$\begin{split} &P(Y_n \le t | X) - P(Y \le t | X) \\ = & P(\varepsilon \le \frac{t - g(B_1^\top X)}{1 + C_n f(B^\top X)/2} | X) - P(\varepsilon \le t - g(B_1^\top X) | X) \\ = & P(\varepsilon \le t - g(B_1^\top X) + C_n (t - g(B_1^\top X)) f(B^\top X)/2 | X) \\ & - P(\varepsilon \le t - g(B_1^\top X) | X) + o_p(C_n) \\ = & F_{Y|X} (t - C_n (t - g(B_1^\top X)) f(B^\top X)/2) - F_{Y|X} (t) \\ = & -C_n (t - g(B_1^\top X)) f(B^\top X)/2 f_{Y|X} (t) + o_p(C_n). \end{split}$$

Therefore, under Condition A2, we can conclude that

$$n^{-1} \sum_{i=1}^{n} x_i I(y_{ni} \le t) - E\{XI(Y \le t)\}$$

= $n^{-1} \sum_{i=1}^{n} x_i I(y_{ni} \le t) - E\{XI(Y_n \le t)\} + \{E\{XI(Y_n \le t) - E\{XI(Y \le t)\}\}$
= $O_p(\max(C_n, n^{-1/2})).$

Using the similar arguments used for proving Theorem 3.2 of Li et al. (2008), we can derive that $M_n(t) - M(t) = O_p(\max(C_n, n^{-1/2}))$ uniformly. Thus, $M_n - M = O_p(\max(C_n, n^{-1/2}))$.

As Zhu and Fang (1996) and Zhu and Ng (1995) demonstrated, since $M_n - M = O_p(\max(C_n, n^{-1/2}))$, we conclude $\hat{\lambda}_i - \lambda_i = O_p(\max(C_n, n^{-1/2}))$ where $\hat{\lambda}_p \leq \hat{\lambda}_{(p-1)} \leq \cdots \leq \hat{\lambda}_1$ are the eigenvalues of the matrix M_n .

Note that under the null hypothesis, we have $\lambda_p = \cdots = \lambda_{p-q_1} = 0$ and $0 < \lambda_{q_1} \leq \cdots \leq \lambda_1$ to be the eigenvalues of the matrix M. Since $\frac{\log n}{nh^{q_1/2}} = c_n \to 0$ and under the local alternative hypotheses H_{1n} with $C_n = 1/(n^{1/2}h^{q_1/4})$, we have $C_n^2 = o_p(c_n)$. Similarly as the proof for Theorem 2.1. It is clear that for any $l \leq q_1$, we have $\lambda_1 > 0$. Then we have $\hat{\lambda}_1^2 = \lambda_1^2 + O_p(C_n)$. On the other hand, for any $q_1 < l \leq p$, as we have $\lambda_l = 0$, $\hat{\lambda}_l^2 = \lambda_l^2 + O_p(C_n^2) = O_p(C_n^2)$. When $l > q_1$, MRRE is computed to be

$$\begin{aligned} \hat{\lambda}_{q_{1}+1}^{2} + c_{n} &- \frac{\hat{\lambda}_{(l+1)}^{2} + c_{n}}{\hat{\lambda}_{l}^{2} + c_{n}} &= \frac{\lambda_{q_{1}+1}^{2} + c_{n} + O_{p}(C_{n}^{2})}{\lambda_{q_{1}}^{2} + c_{n} + O_{p}(C_{n})} - \frac{\lambda_{l+1}^{2} + c_{n} + O_{p}(C_{n}^{2})}{\lambda_{l}^{2} + c_{n} + O_{p}(C_{n}^{2})} \\ &= \frac{\lambda_{q_{1}+1}^{2} + c_{n} + o_{p}(c_{n})}{\lambda_{q_{1}}^{2} + c_{n} + O_{p}(C_{n}^{2})} - \frac{\lambda_{l+1}^{2} + c_{n} + O_{p}(C_{n}^{2})}{\lambda_{l}^{2} + c_{n} + o_{p}(c_{n})} \\ &= \frac{c_{n} + o_{p}(c_{n})}{\lambda_{q_{1}}^{2} + c_{n} + O_{p}(C_{n}^{2})} - \frac{c_{n} + o_{p}(c_{n})}{c_{n} + o_{p}(c_{n})}.\end{aligned}$$

Thus, we have

$$\frac{\hat{\lambda}_{q_1+1}^2 + c_n}{\hat{\lambda}_{q_1}^2 + c_n} - \frac{\hat{\lambda}_{(l+1)}^2 + c_n}{\hat{\lambda}_l^2 + c_n} \to -1 < 0.$$

When $1 \leq l < q_1$, MRRE is computed to be:

$$\frac{\hat{\lambda}_{q_1+1}^2 + c_n}{\hat{\lambda}_{q_1}^2 + c_n} - \frac{\lambda_{(l+1)}^2 + c_n}{\hat{\lambda}_l^2 + c_n} = \frac{\lambda_{q_1+1}^2 + c_n + O_p(C_n^2)}{\lambda_{q_1}^2 + c_n + O_p(C_n)} - \frac{\lambda_{l+1}^2 + c_n + O_p(C_n)}{\lambda_l^2 + c_n + O_p(C_n)}$$
$$= \frac{c_n + o_p(c_n)}{\lambda_{q_1}^2 + c_n + O_p(C_n^2)} - \frac{\lambda_{l+1}^2 + c_n + o_p(c_n)}{\lambda_l^2 + c_n + o_p(c_n)}.$$

Then

$$\frac{\hat{\lambda}_{q_1+1}^2 + c_n}{\hat{\lambda}_{q_1}^2 + c_n} - \frac{\hat{\lambda}_{(l+1)}^2 + c_n}{\hat{\lambda}_l^2 + c_n} \to -\frac{\lambda_{l+1}^2}{\lambda_l^2} < 0$$

Therefor, we can conclude that $\hat{q} \to q_1$.

Proof of Theorem 3.2. First, we prove Part (I). Applying the same decomposition technique as that in Theorem 3.1, S_n can be decomposed in the following form:

$$S_n \equiv : \sum_{i=1}^{10} Q_{in},$$

where $\{Q_{in}\}_{i=1}^{10}$ is defined in Theorem 3.1. Note that $\hat{B}_{\hat{q}}$, \hat{g} and $\hat{\sigma}^2$ are respectively uniform consistent estimators of B, g and σ^2 . Then we have $S_n = Q_{1n} + o_p(1)$. It is clear that Q_{1n} is a U-statistic with kernel $H_n = \frac{1}{h^q} K_{Bij} u_i u_j$. Denote $w_i = (x_i, \varepsilon_i^2)$ for $i = 1, \dots, n$. Under the alternative hypothesis, due to the fact $E(u_i|B^{\top}x_i) =$ $Var(\varepsilon_i^2|B^{\top}x_i) - Var(\varepsilon_i^2)$, we have

$$E[H_n(w_i, w_i)] = \int \int K_h(B^\top x_i - B^\top x_j) [Var(\varepsilon_i | B^\top x_i) - Var(\varepsilon_i)] [Var(\varepsilon_j | B^\top x_j) - Var(\varepsilon_j)] p(B^\top x_i) p(B^\top x_j) dB^\top x_i dB^\top x_j$$

using the transformed variable $u = (z_i - z_j)/h$, we have

$$E[H_n(Z_i, Z_j)] = \frac{1}{h^p} \int \int K(u) [Var(\varepsilon_i | B^\top x_i) - Var(\varepsilon_i)] [Var(\varepsilon_j | B^\top x_i - hu) - Var(\varepsilon_j)] p(B^\top x_i) p(B^\top x_i - hu) dB^\top x_i du = E([Var(\varepsilon | B^\top x) - Var(\varepsilon)]^2 p(B^\top x)).$$

Lemma 3.1 of Zheng (1996) yields that

$$S_n = Q_{1n} + o_p(1) = E[H_n(w_i, w_j)] + o_p(1) = E\{[Var(\varepsilon | B^\top X) - Var(\varepsilon)]^2 p(B^\top X)\} + o_p(1) = E\{[Var(\varepsilon | B^\top X) - Var(\varepsilon)]^2 p(B^\top X)\} + o_p(1) = E\{[Var(\varepsilon | B^\top X) - Var(\varepsilon)]^2 p(B^\top X)\} + o_p(1) = E\{[Var(\varepsilon | B^\top X) - Var(\varepsilon)]^2 p(B^\top X)\} + o_p(1) = E\{[Var(\varepsilon | B^\top X) - Var(\varepsilon)]^2 p(B^\top X)\} + o_p(1) = E\{[Var(\varepsilon | B^\top X) - Var(\varepsilon)]^2 p(B^\top X)\} + o_p(1) = E\{[Var(\varepsilon | B^\top X) - Var(\varepsilon)]^2 p(B^\top X)\} + o_p(1) = E\{[Var(\varepsilon | B^\top X) - Var(\varepsilon)]^2 p(B^\top X)\} + o_p(1) = E\{[Var(\varepsilon | B^\top X) - Var(\varepsilon)]^2 p(B^\top X)\} + o_p(1) = E\{[Var(\varepsilon | B^\top X) - Var(\varepsilon)]^2 p(B^\top X)\} + o_p(1) = E\{[Var(\varepsilon | B^\top X) - Var(\varepsilon)]^2 p(B^\top X)\} + o_p(1) = E\{[Var(\varepsilon | B^\top X) - Var(\varepsilon)]^2 p(B^\top X)\} + o_p(1) = E\{[Var(\varepsilon | B^\top X) - Var(\varepsilon)]^2 p(B^\top X)\} + o_p(1) = E\{[Var(\varepsilon | B^\top X) - Var(\varepsilon)]^2 p(B^\top X)\} + o_p(1) = E\{[Var(\varepsilon | B^\top X) - Var(\varepsilon)]^2 p(B^\top X)\} + o_p(1) = E\{[Var(\varepsilon | B^\top X) - Var(\varepsilon)]^2 p(B^\top X)\} + o_p(1) = E\{[Var(\varepsilon | B^\top X) - Var(\varepsilon)]^2 p(B^\top X)\} + o_p(1) = E\{[Var(\varepsilon | B^\top X) - Var(\varepsilon)]^2 p(B^\top X)\} + o_p(1) = E\{[Var(\varepsilon | B^\top X) - Var(\varepsilon)]^2 p(B^\top X)\} + o_p(1) = E\{[Var(\varepsilon | B^\top X) - Var(\varepsilon)]^2 p(B^\top X)\} + o_p(1) = E\{[Var(\varepsilon | B^\top X) - Var(\varepsilon)]^2 p(B^\top X)\} + o_p(1) = E\{[Var(\varepsilon | B^\top X) - Var(\varepsilon)]^2 p(B^\top X)\} + o_p(1) = E\{[Var(\varepsilon | B^\top X) - Var(\varepsilon)]^2 p(B^\top X)\} + o_p(1) = E\{[Var(\varepsilon | B^\top X) - Var(\varepsilon)]^2 p(B^\top X)\} + o_p(1) = E\{[Var(\varepsilon | B^\top X) - Var(\varepsilon)]^2 p(B^\top X)\} + o_p(1) = E\{[Var(\varepsilon | B^\top X) - Var(\varepsilon)]^2 p(B^\top X)\} + o_p(1) = E\{[Var(\varepsilon | B^\top X) - Var(\varepsilon)]^2 p(B^\top X)\} + o_p(1) = E\{[Var(\varepsilon | B^\top X) - Var(\varepsilon)]^2 p(B^\top X)\} + o_p(1) = E\{[Var(\varepsilon | B^\top X) - Var(\varepsilon)]^2 p(B^\top X)\} + o_p(1) = E\{[Var(\varepsilon | B^\top X) - Var(\varepsilon)]^2 p(B^\top X)\} + o_p(1) = E\{[Var(\varepsilon | B^\top X) - Var(\varepsilon)]^2 p(B^\top X) + o_p(1) = E\{[Var(\varepsilon | B^\top X) - Var(\varepsilon)]^2 p(B^\top X)\} + o_p(1) = E\{[Var(\varepsilon | B^\top X) - Var(\varepsilon)]^2 p(B^\top X) + o_p(1) = E\{[Var(\varepsilon | B^\top X) - Var(\varepsilon)]^2 p(B^\top X)\} + o_p(1) = E\{[Var(\varepsilon | B^\top X) - Var(\varepsilon)]^2 p(B^\top X) + o_p(1) = E\{[Var(\varepsilon | B^\top X) + O_p(1) = E\{[Var(\varepsilon | B^\top X) + O_p(1)] + o_p(1) = E\{[Var(\varepsilon | B^\top X) + O_p(1)] + o_p(1) = E\{[Var(\varepsilon | B^\top X) + O_p(1)] + o_p(1) = E\{[Var(\varepsilon | B^\top X) + O_p(1)] + o_p(1) = E\{[Var(\varepsilon | B^\top X) + O_p(1$$

Similarly, we can prove that $\hat{s}^2 \xrightarrow{p} s^2$, and then

$$T_n/(nh^{\frac{q}{2}}) \xrightarrow{d} E\left\{ [Var(\varepsilon|B^{\top}X) - Var(\varepsilon)]^2 p(B^{\top}X) \right\}/s.$$

Prove Part (II). Under the local alternative hypotheses H_{1n} , similar arguments used for proving Theorem 3.1, we can show that $S_n = Q_{1n} + o_p((nh^{q_1})^{-1})$. Let $\varepsilon_{2i}^2 = \varepsilon_i^2 - C_n f(B^{\top} x_i)$. Under the local alternative, $E(\varepsilon_{2i}^2 | x_i) = \sigma^2$. Q_{1n} is then decomposed as:

$$Q_{1n} = \frac{1}{n(n-1)} \sum_{i=1}^{n} \sum_{j \neq i} \frac{1}{h^{q_1}} K_{\hat{B}_{\hat{q}}ij} u_i u_j$$

$$= \frac{1}{n(n-1)} \sum_{i=1}^{n} \sum_{j \neq i} \frac{1}{h^{q_1}} K_{\hat{B}_{\hat{q}}ij} (\varepsilon_{2i}^2 - \sigma^2) (\varepsilon_{2j}^2 - \sigma^2) \}$$

$$+ C_n \{ \frac{1}{n(n-1)} \sum_{i=1}^{n} \sum_{j \neq i} \frac{1}{h^{q_1}} K_{\hat{B}_{\hat{q}}ij} f(B^{\top} x_i) (\varepsilon_{2j}^2 - \sigma^2) \}$$

$$+ C_n^2 \{ \frac{1}{n(n-1)} \sum_{i=1}^{n} \sum_{j \neq i} \frac{1}{h^{q_1}} K_{\hat{B}_{\hat{q}}ij} f(B^{\top} x_i) f(B^{\top} x_j) \}$$

$$\equiv W_{1n} + C_n W_{2n} + C_n^2 W_{3n}.$$

 W_{1n} has the following decomposition by Taylor expansion:

$$W_{1n} = \frac{1}{n(n-1)} \sum_{i=1}^{n} \sum_{j \neq i} \frac{1}{h^{q_1}} K_{B_1 i j} (\varepsilon_{2i}^2 - \sigma^2) (\varepsilon_{2j}^2 - \sigma^2) + (\hat{B}_{\hat{q}} - B_1)^\top \{ \frac{1}{n(n-1)} \sum_{i=1}^{n} \sum_{j \neq i} \frac{1}{h^{2q_1}} K'_{B_1 i j} (\varepsilon_{2i}^2 - \sigma^2) (\varepsilon_{2j}^2 - \sigma^2) (x_i - x_j) \} \} + (\hat{B}_{\hat{q}} - B_1)^\top \{ \frac{1}{n(n-1)} \sum_{i=1}^{n} \sum_{j \neq i} \frac{1}{h^{3q_1}} K''_{\hat{B} i j} (\varepsilon_{2i}^2 - \sigma^2) (\varepsilon_{2j}^2 - \sigma^2) (x_i - x_j) (x_{i'} - x_{j'})^\top \} (\hat{B}_{\hat{q}} - B_1) \equiv: W_{11n} + (\hat{B}_{\hat{q}} - B_1)^\top W_{12n} + (\hat{B}_{\hat{q}} - B_1)^\top W_{13n} (\hat{B}_{\hat{q}} - B_1),$$

where $\tilde{B} = {\{\tilde{B}_{ij}\}_{p \times q_1}}$ with $\tilde{B}_{ij} \in [\min\{\hat{B}_{1ij}, B_{ij}\}, \max\{\hat{B}_{ij}, B_{1ij}\}]$. Here for the terms W_{12n} and W_{12n} , using the similar argument of terms Q_{21n} and Q_{23n} in Theorem 3.1, respectively, we prove to have the following rates: $W_{22n} = o_p(\frac{1}{\sqrt{n}h^{q_1/2}}), W_{23n} = (\frac{1}{\sqrt{n}h^{q_1/2}})$. On the other hand, in the same way as that for proving Theorem 1 in Zheng (2009), we can easily derive that $nh^{\frac{q_1}{2}}W_{11n} \stackrel{d}{\to} N(0, s^2)$. Thus, we have

$$nh^{\frac{q_1}{2}}W_{1n} \xrightarrow{\mathrm{d}} N(0,s^2).$$

According to Lemma 3.1 of Zheng (1996), it is easy to prove that $\sqrt{n}W_{2n} = O_p(1)$. Thus, when $C_n = n^{-\frac{1}{2}}h^{-\frac{q_1}{4}}$, $nh^{\frac{q_1}{2}}W_{2n} = o_p(1)$.

Finally, consider the term W_{3n} . Also by Taylor expansion, we have

$$W_{3n} = \left\{ \frac{1}{n(n-1)} \sum_{i=1}^{n} \sum_{j \neq i} \frac{1}{h^{p}} K_{B_{1}ij} f(B^{\top} x_{i}) f(B^{\top} x_{j}) \right. \\ \left. + (\hat{B}_{\hat{q}} - B_{1})^{\top} \left\{ \frac{1}{n(n-1)} \sum_{i=1}^{n} \sum_{j \neq i} \frac{1}{h^{2q}} K_{\tilde{B}ij}' f(B^{\top} x_{i}) f(B^{\top} x_{j}) (x_{i} - x_{j}) \right\} \right\} \\ \equiv : W_{31n} + (\hat{B}_{\hat{q}} - B_{1})^{\top} W_{32n},$$

where $\tilde{B} = {\{\tilde{B}_{ij}\}_{p \times q_1}}$ with $\tilde{B}_{ij} \in [\min\{\hat{B}_{ij}, B_{1ij}\}, \max\{\hat{B}_{ij}, B_{1ij}\}]$. We can also asset that replacing \tilde{B} by B_1 can not impact the converging rate of the term W_{32n} . Note that W_{32n} can be written as an U-Statistic with the kernel:

$$H_n(x_i, x_j) = \frac{1}{h^{2q_1}} K'_{B_1 i j} f(B^\top x_i) f(B^\top x_j) (x_i - x_j) + \frac{1}{h^{2q_1}} K'_{B_1 j i} f(B^\top x_i) f(B^\top x_j) (x_j - x_i)$$

Using U-Statistics theory (e. g. Serfling 1980), we have $W_{32n} = O_p(1)$. Additionally, W_{31n} is also an U-Statistic with the kernel:

$$H_n(w_i, w_j) = \frac{1}{h^{q_1}} K_{B_1 i j} f(B^{\top} x_i) f(B^{\top} x_j),$$

where $w_i = (x_i, \varepsilon_i)$ for $i = 1, \dots, n$. First, we compute the first moment of $H_n(w_i, w_j)$ as

$$E(H_n(w_i, w_j)) = E\{\frac{1}{h^{q_1}} K_{B_1 i j} E[f(B^\top x_i) | B_1^\top x_i] E[f(B^\top x_j) | B_1^\top x_j]\}$$

For notational convenience, we assume $M(B_1^{\top}x_i) = E[f(B^{\top}x_i)|B_1^{\top}x_i]$ and $z_i = B_1^{\top}x_i$. Further, $E[H_n(w_i, w_j)]$ can be computed as

$$E(H_{n}(w_{i}, w_{j})) = E\{\frac{1}{h^{q_{1}}}K_{B_{1}ij}M(B_{1}^{\top}x_{i})M(B_{1}^{\top}x_{j})\}$$

$$= \int \int \frac{1}{h^{q_{1}}}K(\frac{z_{i}-z_{j}}{h})M(z_{i})M(z_{j})p(z_{i})p(z_{j})dz_{i}dz_{j}$$

$$= \int \int K(u)M(z_{i})M(z_{i}-hu)p(z_{i})p(z_{i}-hu)dz_{i}du$$

$$= \int K(u)du \int M(z_{i})M(z_{i})p(z_{i})p(z_{i})dz_{i} + o_{p}(h)$$

$$= E\{[E\{f(B^{\top}X)|B_{1}^{\top}X\}]^{2}p(B_{1}^{\top}X)\},$$

where $p(\cdot)$ denotes the density function of $B_1^{\top}X$. Similarly, we have the consistency of W_{3n} as it goes to $E\{[E\{f(B^{\top}X)|B_1^{\top}X\}]^2p(B_1^{\top}X)\}$ in probability. Additionally, similarly as the above proof for Part (I) of Theorem 3.1, it is easy to prove $\hat{s}^2 \xrightarrow{\mathbf{p}} s^2$.

Thus, invoking Slutsky theorem, we can conclude that

$$T_n \xrightarrow{d} N(E\{[E\{f(B^{\top}X)|B_1^{\top}X\}]^2 p(B_1^{\top}X)\}/s, 1).$$

References

- Collomb. G and Härdle, W. (1986). Strong uniform convergence rates in robust nonparametric time series analysis and prediction:Kernel regression estimation from dependent observations. *Stochastic Processes and Applications*, 23, 77-89.
- Cook, R. D. (1998). Regression Graphics: Ideas for Studying Regressions Through Graphics. New York: Wiley.
- Cook, R. D and Weisberg, S. (1983). Diagnostics for heteroscedasticity in regression, *Biometrika*, **70**, 1-10.
- Cook, R. D. and Weisberg, S. (1991). Discussion of Sliced inverse regression for dimension reduction, by K. C. Li. *Journal of the American Statistical Association.*, 86, 316-342.
- Dette, H. (2002). A consistent test for heteroscedasticity in nonparametric regression based on the kernel method, Journal of Statistical Planning and Inference, 103, 311-329.
- Dette, H. and Munk, A. (1998). Testing heteroscedasticity in nonparametric regression, *Journal of the Royal Statistical Society: Series B*, **60**, 693-708.
- Dette, H., Neumeyer, N. and Van Keilegom, I. (2007). A new test for the parametric form of the variance function in nonparametric regression, *Journal of the Royal Statistical Society: Series B*, 69(5), 903-917.
- Fan, Y. and Li, Q., (1996). Consistent model specication tests: omitted variables and semiparametric functional forms. *Econometrica*, 64, 865-890.

- Guo, X. Wang, T. and Zhu, L. X. (2014). Model checking for generalized linear models: a dimension-reduction model-adaptive approach. http://arxiv.org/abs/1405.2134
- Hall, P. and Marron, J. S. (1990). On Variance Estimation in Nonparametric Regression, *Biometrika*, 77, 415-419.
- Li, B., Wen, S. Q. and Zhu, L. X. (2008). On a Projective Resampling method for dimension reduction with multivariate responses. *Journal of the American Statistical Association.* 103, 1177-1186.
- Liero, H. (2003). Testing homoscedasticity in nonparametric regression, Journal of Nonparametric Statistics, 15(1), 31-51.
- Lin, J. G. and Qu, X. Y. (2012). A consistent test for heteroscedasticity in semiparametric regression with nonparametric variance function based on the kernel method, *Statistics*, 46, 565-576.
- Naik, D. N. and Khattree, R. (1996). Revisiting Olympic track records: Some practical considerations in the principal component analysis. *The American Statistician* 50, 140-144.
- Powell, J. L., Stock, J. H. and Stoker, T. M. (1989) Semiparametric Estimation of Index Coefficients, *Econometrica*, 57, 1403-1430.
- Serfling, R. J. (1980). Approximation Theorems of Mathematical Statistics. John Wiley, New York.
- Simonoff, J. S. and Tsai, C. L. (1994) Improved tests for nonconstant variance in regression based on the modified profile likelihood, *Journal of Applied Statistics*, 43, 357-370.
- Stute, W. and Zhu, L. X. (2005). Nonparametric checks for single-index models, The Annals of Statistics, 33, 1048-1083.

- Tsai, C. L. (1986). Score test for the first-order autoregressive model with heteroscedasticity, *Biometrika*, 73, 455-460.
- Xia, Q., Xu, W. and Zhu. L. (2014). Consistently determining the number of factors in multivariate volatility modelling, *Statistica Sinica*, accepted.
- Xia, Y. C., Tong, H., Li, W. K. and Zhu, L. X. (2002). An adaptive estimation of dimension reduction space. *Journal of the Royal Statistical Society: Series B*, 64, 363-410.
- Zheng, J. X. (1996). A Consistent Test of Functional Form Via Nonparametric Estimation Techniques, *Journal of Econometrics*, **75**, 263-289.
- Zheng, J. X. (2009). Testing heteroscedasticity in nonlinear and nonparametric regressions, *Canadian Journal of Statistics*, 37, 282-300.
- Zhu, L. X. and Fang, K. T. (1996). Asymptotics for the kernel estimates of sliced inverse regression. Annals of Statistics, 24, 1053-1067.
- Zhu, L. X. and Ng, K. W. (1995). Asymptotics for sliced inverse regression. Statistica Sinica, 5, 727-736.
- Zhu, L. P., Zhu, L. X. , Ferré, L. and Wang, T. (2010). Sufficient dimension reduction through discretization-expectation estimation. *Biometrika*, 97, 295-304.
- Zhu, L. X. (2003). Model checking of dimension-reduction type for regression. Statistica Sinica, 13, 283-296.
- Zhu, L. X., Fujikoshi, Y. and Naito, K. (2001). Heteroscedasticity test for regression models. Sci. China Ser. A 44, 1237-1252.

Zhu, X. H., Guo, X., Lin, L. and Zhu, L. X. (2015). Heteroscedasticity Checks for Single Index Models. *Journal of Multivariate Analysis*, **136**, 41-55.

			T_n^{DEE}			T_n^{ZH}			T_n^{ZFN}	
	a/n	50	200	400	50	200	400	50	200	400
p=2	0	0.0370	0.0545	0.0525	0.0365	0.0415	0.0445	0.0455	0.0450	0.0550
	0.2	0.0535	0.1540	0.2680	0.0370	0.0490	0.1130	0.0620	0.0645	0.0865
	0.4	0.0900	0.3975	0.7675	0.0430	0.1610	0.5125	0.0710	0.1010	0.1790
	0.6	0.1530	0.6600	0.9870	0.0515	0.3595	0.8645	0.0720	0.1320	0.3815
	0.8	0.1975	0.8665	0.9960	0.0640	0.5605	0.9790	0.0780	0.1785	0.5385
	1.0	0.2520	0.9790	1.0000	0.0665	0.7260	0.9970	0.0820	0.1865	0.6780
p=4	0	0.0450	0.0535	0.0525	0.0105	0.0320	0.0700	0.0670	0.0650	0.0590
	0.2	0.0540	0.1570	0.3750	0.0377	0.0670	0.1920	0.0795	0.0750	0.1210
	0.4	0.0935	0.4990	0.8835	0.0305	0.0865	0.3525	0.0800	0.1160	0.1670
	0.6	0.1420	0.7895	0.9930	0.0265	0.3105	0.6810	0.0840	0.1230	0.2390
	0.8	0.2110	0.9265	1.0000	0.0365	0.4500	0.8050	0.1030	0.1970	0.3800
	1.0	0.2580	0.9650	1.0000	0.0565	0.5545	0.8535	0.1050	0.2900	0.4910
p=8	0	0.0460	0.0425	0.0535	0.0145	0.0225	0.0345	0.0420	0.0640	0.0580
	0.2	0.0620	0.1790	0.4380	0.0110	0.0550	0.1675	0.0500	0.0700	0.0975
	0.4	0.1270	0.4220	0.9530	0.0115	0.1175	0.3105	0.0580	0.0930	0.2040
	0.6	0.1740	0.8840	0.9870	0.0230	0.1910	0.4245	0.0555	0.1250	0.2605
	0.8	0.2090	0.9630	1.0000	0.0260	0.2490	0.5225	0.0660	0.1485	0.3575
	1.0	0.2390	0.9850	1.0000	0.0270	0.3640	0.6580	0.0715	0.1515	0.4080

Table 1: Empirical sizes and powers of T_n^{DEE} , T_n^{ZH} and T_n^{ZFN} for Example 1.

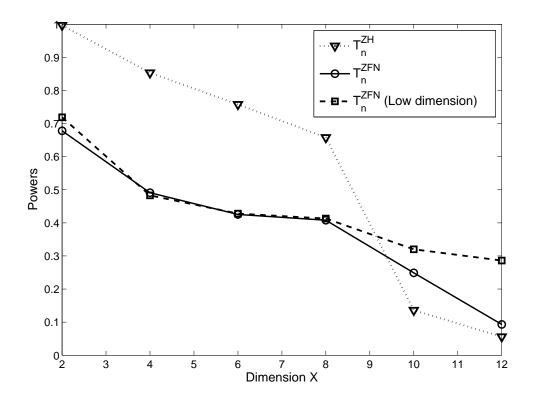


Figure 1: The empirical power curves of Zheng (2009)'s test and Zhu et. al (2001)'s test against the dimension of X with sample size 400 and a = 1 in Example 1. Here T_n^{ZFN} (low)' denotes Zhu et. al (2001)'s test by replacing X by $\beta^{\top}X$ to estimate the function $g(\cdot)$.

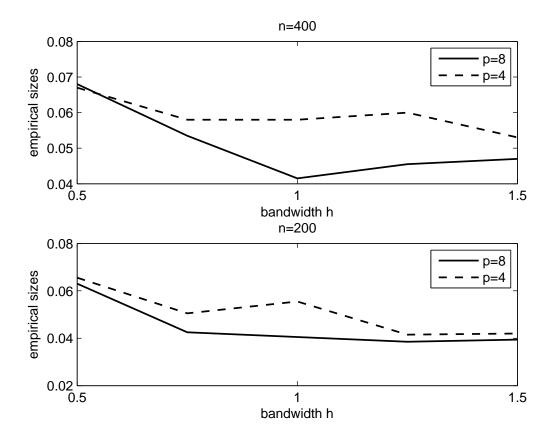


Figure 2: The empirical size curves of T_n^{DEE} against the bandwidth and sample size 200 (the below panel) and 400 (the above panel) with a = 0 in Example 1

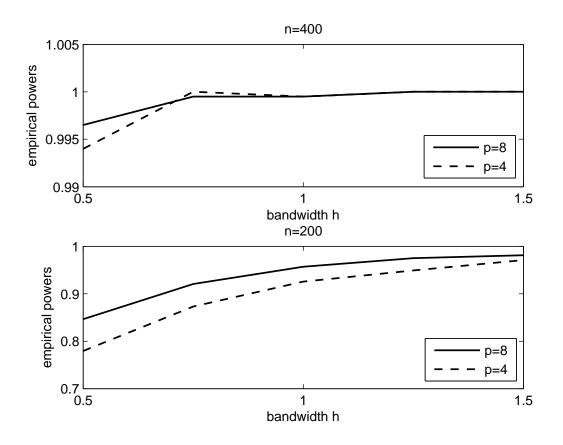


Figure 3: The empirical power curves of T_n^{DEE} against the bandwidth and sample size 200 (the below panel) and 400 (the above panel) with a = 1 in Example 1

			T_n^{DEE}			T_n^{ZH}			T_n^{ZFN}	
	a/n	50	200	400	50	200	400	50	200	400
$X \sim N(0, \Sigma_1)$	0	0.0580	0.0540	0.0535	0.0210	0.0565	0.0590	0.0730	0.0780	0.0900
	0.2	0.1115	0.5145	0.8985	0.0225	0.2295	0.5028	0.0850	0.1530	0.3415
	0.4	0.1635	0.8190	0.9775	0.0238	0.3045	0.5440	0.1055	0.2220	0.5540
	0.6	0.2120	0.8515	0.9835	0.0535	0.4047	0.5875	0.1215	0.2505	0.6310
	0.8	0.2615	0.8750	0.9830	0.1080	0.5005	0.6865	0.1300	0.2620	0.6685
	1.0	0.2820	0.9095	0.9930	0.1340	0.5925	0.7785	0.1360	0.2980	0.6740
$X \sim N(0, \Sigma_2)$	0	0.0560	0.0450	0.0465	0.0375	0.0425	0.0605	0.0680	0.0590	0.0560
	0.2	0.1135	0.5655	0.9245	0.0520	0.1205	0.1800	0.0830	0.1855	0.4090
	0.4	0.1970	0.8575	0.9725	0.0980	0.3530	0.5300	0.0935	0.2955	0.5450
	0.6	0.2505	0.9060	0.9860	0.1085	0.5325	0.7165	0.1010	0.3000	0.6425
	0.8	0.2790	0.9205	0.9900	0.1390	0.6185	0.7875	0.1335	0.3120	0.6590
	1.0	0.3155	0.9335	0.9940	0.1615	0.6750	0.8105	0.1220	0.3310	0.6645

Table 2: Empirical sizes and powers of T_n^{DEE} , T_n^{ZH} and T_n^{ZFN} for Example 2.

Table 3: Empirical sizes and powers of T_n^{DEE} for Example 3.

			T_n^{DEE}	
	a/n	50	200	400
$X \sim N(0, \Sigma_1)$	0	0.0490	0.0530	0.0465
	0.2	0.0550	0.3280	0.6490
	0.4	0.1035	0.5965	0.9240
	0.6	0.1360	0.7250	0.9780
	0.8	0.1570	0.8110	0.9895
	1.0	0.1930	0.8665	0.9955
$X \sim N(0, \Sigma_2)$	0	0.0615	0.0460	0.0480
	0.2	0.0615	0.2815	0.6445
	0.4	0.0965	0.5920	0.9300
	0.6	0.1395	0.7750	0.9910
	0.8	0.1475	0.8425	0.9920
	1.0	0.1830	0.9015	0.9980

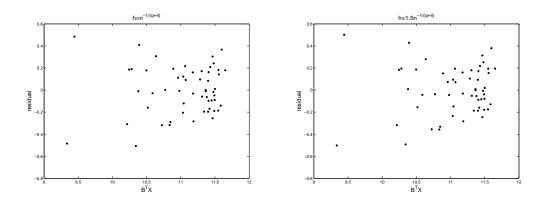


Figure 4: The residual plots from the regression model (1.3) against the singleindexing direction obtained from DEE in the real data analysis.