# Review of recent LHCb results and expectations for Run II

A. Hicheur\*

Instituto de Física, Universidade Federal do Rio de Janeiro

(On behalf of the LHCb collaboration)

As first Run II data acquisition has begun, it is useful to expose the pending questions by reviewing some of the most recent results obtained with Run I data analyses. Early results of the current data taking and middle-term prospects are also shown to illustrate the efficiency of the acquisition and analysis chain.

#### I. INTRODUCTION

The core of the LHCb research program lies in the use of heavy flavour decays to probe the intervention of New Physics through the involvement of heavy new particles in loop decays. For this purpose, rare *b*-hadron decays proceeding through box or loop diagrams and in general any process in which a virtual heavy particle could intervene, come as natural grounds to seek for any deviation from Standard Model-based predictions. Although the spectroscopy of heavy-flavoured hadrons and the study of new bound states might be considered as side-products of the main research lines, recent studies show that important results can emerge in this sector.

Beside low-energy hadron physics, the low transverse momentum threshold, the excellent vertex reconstruction, and the peculiar forward geometry of the LHCb detector is allowing for complementary studies to what is performed with ATLAS or CMS detectors, on areas such as QCD, Electroweak and Higgs physics, as well as searches for displaced vertices of heavy decaying particles.

The analyses exhibited in this paper are based on the full Run I (years 2011 and 2012) data sample, representing 1.0 and 2.0 fb<sup>-1</sup> of integrated luminosity at 7 and 8 TeV center-of-mass energies in pp collisions, respectively. The early results and measurements of the first run II data at 13 TeV are based on samples of 4 to 6 pb<sup>-1</sup>, from the 50 ns proton bunch spacing run which occurred in early summer 2015.

## II. LHCB DETECTOR AND SOFTWARE

The LHCb detector [1], Fig.1, is a single-arm forward spectrometer covering the pseudorapidity range  $2 < \eta < 5$ , specially designed for the study of particles containing b or c quarks. The detector includes a high precision tracking system, consisting of a siliconstrip vertex detector surrounding the pp interaction region, a large-area silicon-strip detector located upstream of a dipole magnet with a bending power of about 4 Tm, and three stations of silicon-strip detectors and straw drift tubes placed downstream. The combined tracking system has momentum resolution  $\Delta p/p$  that varies from 0.4% at 5 GeV/c to 0.6% at 100 GeV/c, and impact parameter (IP) resolution of 20 µm for tracks with high transverse momentum. Charged hadrons are identified using two ring-imaging Cherenkov detectors (RICH) [2]. Photon, electron and hadron candidates are identified by a calorimeter system consisting of scintillating-pad and preshower detectors, an electromagnetic calorimeter and a hadronic calorimeter. Muons are identified by a system composed of alternating layers of iron and multiwire proportional chambers.

The data acquisition chain is depicted in Fig.2. The trigger [3] consists of a hardware stage, based on information from the calorimeter and muon systems, followed by a software stage which applies a full event reconstruction. Events triggered both on objects independent of the signal, and associated with the signal, are used. In the latter case, the transverse energy of the hadronic cluster is required to be at least 3.5 GeV. The software trigger includes more sophisticated requirements and operations, in particular a multivariate algorithm to identify secondary vertices [4].

The analyses use simulated events generated by PYTHIA 8.1 [5] with a specific LHCb configuration [6]. Decays of hadronic particles are described by EVTGEN [7] in which final state radiation is generated using PHOTOS [8]. The interaction of the generated particles with the detector and its response are implemented using the GEANT4 toolkit [9] as described in Ref. [10].

# III. BRIEF REMINDER ON QUARK COUPLINGS

Because the eigenstates of the weak interaction are different from the mass eigenstates, the Cabibbo-Kobayashi-Maskawa (CKM) matrix [11, 12] involves couplings within and between quark generations:

$$V_{CKM} = \begin{bmatrix} V_{ud} & V_{us} & V_{ub} \\ V_{cd} & V_{cs} & V_{cb} \\ V_{td} & V_{ts} & V_{tb} \end{bmatrix}$$
(1)

However, the magnitude of its elements is not evenly distributed: the modules of the diagonal elements (within-

<sup>\*</sup> hicheur@if.ufrj.br

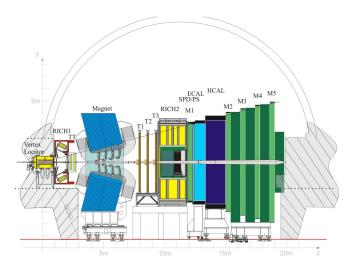


FIG. 1. Global view of the LHCb detector.

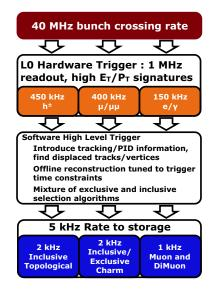


FIG. 2. LHCb data acquisition chain for Run I data.

generation couplings) are one while the strength decreases as one departs from the diagonal. The weakest couplings are thus between the first and third generation, namely  $V_{td}$  and  $V_{ub}$ . The unitarity condition,  $V_{CKM}V_{CKM}^{\dagger} = \mathbf{1}$ , imposes six independent relations, of which two are of particular interest since one of them the " $B^0$  triangle",  $V_{ud}V_{ub}^* + V_{cd}V_{cb}^* + V_{td}V_{tb}^* = 0$ , involves a sum of elements of similar magnitude, and the second one,  $V_{us}V_{ub}^* + V_{cs}V_{cb}^* + V_{ts}V_{tb}^* = 0$ , although being a unbalanced squeezed triangle, involves the angle intervening in the  $B_s^0$  meson oscillations,  $\beta_s = -\arg\left(\frac{-V_{ts}V_{tb}^*}{V_{cs}V_{cb}^*}\right)$ .

For the  $B^0$  triangle, the angle  $\beta = \arg\left(\frac{-V_{cd}V_{cb}^*}{V_{td}V_{tb}^*}\right)$  is now measured at a very high precision even with LHCb measurement alone [13]. The angle  $\gamma = \arg\left(\frac{-V_{ud}V_{ub}^*}{V_{cd}V_{cb}^*}\right)$ ,

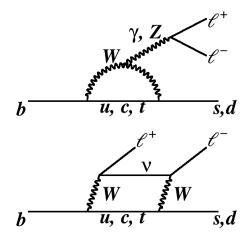


FIG. 3. Flavour changing electroweak  $b \rightarrow s, d$  (top) loop and (bottom) box transitions.

however is much less known and is the subject of an extensive program involving  $B \to DK$  decays [14]. The module of the element  $V_{ub}$  intervening in the latter, can be probed through the study of the semileptonic decays  $b \to u \ \ell^- \overline{\nu}$ . Finally, the sides  $V_{ts} V_{tb}^*$  and  $V_{td} V_{tb}^*$  are involved in rare *B* decays through flavour changing neutral currents  $b \to s, d$ .

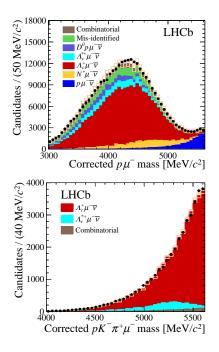
## IV. RARE $b \to (s, d)\ell^+\ell^-$ DECAYS

 $b \to (s, d) \ell^+ \ell^-$  decays proceed in the Standard Model through flavour changing neutral currents (FCNC) involving loop or box diagrams as in Fig.3. However, their dynamics could well be affected by the intervention of heavy virtual particles coming from a higher mass scale. LHCb has studied all of  $B^0 \to K^{*0} \mu^+ \mu^-$  [15],  $\begin{array}{l} B^0_s \to \phi \mu^+ \mu^- \ [16], \ \Lambda^0_b \to \Lambda \mu^+ \mu^- \ [17], \ {\rm for} \ b \to s \mu^+ \mu^-, \\ {\rm and} \ B^+ \to \pi^+ \mu^+ \mu^- \ [18], \ {\rm for} \ b \to d \mu^+ \mu^-. \end{array} A \ {\rm consist} \end{array}$ tent mismatch between data and Standard Model(SM)based predictions at low  $q^2 = m^2(\mu^+\mu^-)$  is exhibited for several observables in  $b \to s\mu^+\mu^-$  decays. This the case for the decay  $\underline{B^0} \to \underline{K^{*0}}\mu^+\mu^-$  for which the variable  $P'_5 = S_5/\sqrt{F_L(1-F_L)}$ , which combines the coefficient  $S_5$  of the angular distribution [15] and the fraction of  $K^{*0}$  longitudinal polarization  $F_L$ , shows a 3.7 $\sigma$ combined discrepancy with the SM predictions in the region  $4 < q^2 < 8 \text{ GeV}^2/c^4$ . For  $B_s^0 \rightarrow \phi \mu^+ \mu^-$  and  $\Lambda_b^0 \to \Lambda \mu^+ \mu^-$ , the mismatch is seen for the differential branching fraction  $d\mathcal{B}/dq^2$  in the region  $q^2 < 8 \,\mathrm{GeV}^2/c^4$ . All these trends will be followed up with more statistics. For the time being, no sign of deviation is observed in any of the observables for  $B^+ \to \pi^+ \mu^+ \mu^-$ .

#### V. SEMILEPTONICS

Semileptonic decays  $b \to (c, u)\ell^-\overline{\nu}$  have the advantage of providing an exact factorization between the weak part of the decay  $\ell^-\overline{\nu}$  and the hadronic  $b \to (c, u)$ transition involving form factors of the type *b*-hadron  $(H_b) \to$  open-charm  $(H_c)$  or light-quarks hadron  $(H_q)$ ,  $F(H_b \to H_{c,q})(q^2)$ , where  $q^2 = (\tilde{p}_b - \tilde{p}_{c,q})^2$ . The two parts are connected through a *W* boson in the SM with an intervention of the CKM elements  $V_{cb}$  and  $V_{ub}$ .

 $V_{cb} \sim 4 \times 10^{-2}$  is known to a typical relative accuracy of 2% while the precision on  $V_{ub} \sim [3-4] \times 10^{-3}$  is not better than 12% [19]. Measuring  $V_{ub}$  is thus interesting in itself. It becomes even more attractive with the persistence of a  $3\sigma$  discrepancy between measurements from inclusive  $B \to X_u \ell \overline{\nu}$  and exclusive  $B \to \pi \ell \overline{\nu}$  decays, with  $(V_{ub})_{incl} > (V_{ub})_{excl}$ . The pattern  $(V_{cb})_{incl} > (V_{cb})_{excl}$  is also observed, though not as significant. One explanation that has been put forward [20] is the possible existence of a right-handed current brought by extra operators generated by a TeV-scale new physics. LHCb has investigated the baryonic equivalent of  $B \to \pi \mu \overline{\nu}, \Lambda_h^0 \to p \mu \overline{\nu}$  [21], using  $\Lambda_b^0 \to \Lambda_c^+ (\to p K \pi) \mu \overline{\nu}$  as a control channel. As there is no access to the missing neutrino energy,  $q^2$  is inferred from the  $\Lambda_{h}^{0}$  flight vector, the visible momentum, with a  $\Lambda_b^0$  mass constraint. The discriminating variable is the corrected mass,  $M_{corr} = \sqrt{M_{vis}^2 + p_{\perp}^2} + p_{\perp}$  where  $p_{\perp}$  is inferred from the flight vector and the visible momentum.  $M_{vis} = M_{p\mu}$  for  $\Lambda_b^0 \to p\mu\overline{\nu}$  and  $M_{vis} = M_{pK\pi\mu}$  for  $\Lambda_b^0 \to \Lambda_c^+(\to pK\pi)\mu\overline{\nu}$ . The distribution of this variable is shown in Fig.4 for both channels. From the



efficiency-corrected  $q^2$ -integrated yields and the use of  $\Lambda_b^0 \to p$  and  $\Lambda_b^0 \to \Lambda_c^+$  form factors calculated with lattice QCD [22], one can infer  $|V_{ub}|/|V_{cb}| = 0.083 \pm 0.004(\text{exp}) \pm 0.004(\text{lattice})$ . This gives finally:  $|V_{ub}| = (3.27 \pm 0.15(\text{exp}) \pm 0.16(\text{lattice}) \pm 0.06(|V_{cb}|)) \times 10^{-3}$ .

Any beyond-SM heavy charged particle replacing the W in  $W \to \ell^- \overline{\nu}$  would preferably couple to a  $\tau$  lepton. Therefore, by studying e.g. the ratio of  $b \to c\tau^- \overline{\nu}_{\tau}$  to  $b \to c\mu^- \overline{\nu}_{\mu}$ , a deviation induced by new physics could be probed. This is done in LHCb by measuring  $R(D^*) = \mathcal{B}(B \to D^*\tau^- \overline{\nu}_{\tau})/\mathcal{B}(B \to D^*\mu^- \overline{\nu}_{\mu})$  [23]. The  $D^*$  is reconstructed in the chain  $D^{*+} \to D^0(\to K\pi)\pi^+$  while the  $\tau$  is considered in the decay  $\tau^- \to \mu^- \overline{\nu}_{\mu} \nu_{\tau}$  to allow for the same final visible particles for both  $D^*\tau^- \overline{\nu}_{\tau}$  and  $D^*\mu^- \overline{\nu}_{\mu}$ . Apart from the the variable q, the muon energy and the invariant mass of the invisible part of the decay are used as discriminating variables. The latter one is important to separate  $D^*\tau^- \overline{\nu}_{\tau}$  which has a big invisible mass from  $D^*\mu^- \overline{\nu}_{\mu}$  for which this quantity is much smaller as can be seen in Fig.5. The fits to the

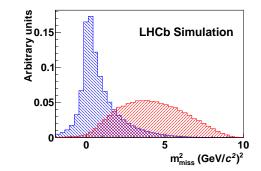


FIG. 5. Squared missing mass distributions for (blue)  $B \rightarrow D^* \mu^- \overline{\nu}_{\mu}$  and (red)  $B \rightarrow D^* \tau^- \overline{\nu}_{\tau}$  reconstructed events from simulation.

two channels, accounting for the corrections to the detection and reconstruction efficiencies, permit to extract their ratio as  $R(D^*) = 0.336 \pm 0.027(\text{stat}) \pm 0.030(\text{syst})$ , which confirms (+2.1 $\sigma$ ) the trend observed in the past above the SM-based predictions [24], as shown in Fig.6.

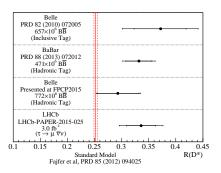


FIG. 4. Corrected mass distributions of the (top)  $\Lambda_b^0 \to p\mu\overline{\nu}$ and (bottom)  $\Lambda_b^0 \to \Lambda_c^+(\to pK\pi)\mu\overline{\nu}$  candidates, showing contributions of the signals and backgrounds.

FIG. 6. Comparison of results on  $R(D^*)$  between past and current measurements, and SM-based expectations.

#### VI. CKM $\gamma$ ANGLE

The easiest way to extract the angle  $\gamma$  is to use the interference of tree favored  $b \to c(\overline{u}s)$  (A<sub>B</sub>) and suppressed  $b \to u(\bar{c}s) \ (A_B r_B e^{i(\delta_B - \gamma)}, r_B \text{ is the suppression factor})$ and  $\delta_B$  is the relative strong phase) decays leading to final states of the type  $B \to DX_s$  where D is a charm meson and  $X_s$  a strange system (K, K<sup>\*</sup>, K $\pi$ , K $\pi\pi\pi\pi$ , ...). The charm meson decays to a final state accessible by both D and  $\overline{D}$  through allowed  $(A_D)$  and suppressed  $(A_D r_D e^{i\delta_D})$ . Since more than two decades, several methods have initially been proposed for  $B \to DK$  [25–28] to extract the angle for observables including charge asymmetries and combination of branching fractions which definition may vary depending on the type of D decay (CP eigenstate, flavour eigenstate, multibody). Beside the generalization of the paradigm to more complex  $X_s$ system, alternative methods have been developped with other B mesons, such as  $B_s^0 \to D_s^{\pm} K^{\pm}$  [29].

Over the last years, the LHCb collaboration has been combining several  $B \to DK$  modes to extract a value of  $\gamma = (72.9^{+9.2}_{-9.9})^{\circ}$  [14]. For multibody D decays, the variation of the strong phase  $\delta_D$  across the decay phase space engenders a dilution factor in the extraction of the  $\gamma$  angle. This effect can be unfolded by dedicated amplitude analyses of this type of decays. As an illustration, LHCb used a recent determination of the CP content of  $D^0 \to \pi^+\pi^-\pi^0$  and  $D^0 \to K^+K^-\pi^0$  based on CLEO-c data [30] to perform an extraction of  $r_B$ ,  $\gamma$  and  $\delta_B$  in  $B \to D(\to h^+h^-\pi^0)K$  decays [31]. The accuracy of the results is not yet at the level of giving a substantial contribution to the combined fit.

The other recent study involves a  $B \to DX_s$  decay,  $B \to D(\to hh)K\pi\pi$  [32]. The two observables used to extract the relevant information are charge averages based on the decay rates,  $\mathcal{B}(B^{\pm} \to D(\to hh)X_s^{\pm}) \propto$   $1 + r_B^2 + 2\kappa r_B \cos(\delta_B \pm \gamma)$ , and the charge asymmetry  $\mathcal{A}(B^{\pm} \to D(\to hh)X_s^{\pm}) \propto 2\kappa r_B \sin \delta_B \sin \gamma$ , where  $\kappa$  is a dilution factor due to the multibody nature of the decay  $B \to DX_s$ . From simultaneous fits to the signals  $B \to$   $D(\to K\pi)X_s, B \to D(\to \pi\pi)X_s, B \to D(\to KK)X_s$ , the value  $\gamma = (74^{+20}_{-18})^{\circ}$  is obtained, in agreement with the combined average.

#### VII. NEW QUARK BOUND STATES

The idea of hadronic bound states having more than three valence quarks has been envisaged since already half a century [33], with subsequent quantitative work including tetraquark and pentaquark states [34–36]. On the experimental side, various past claims of pentaquark observation have been shown to rely on unconvincing signals [37]. Recently however, the resonant nature of the tetraquark candidate  $Z(4430)^-$  seen in the  $\psi'\pi^-$  invariant mass distribution, first advertised by the Belle collaboration in  $B \to K\psi'\pi$  decays [38, 39], has been finally established by LHCb [40]. The Argand diagram of the amplitude is shown in Fig.7. Current independent studies aim at consolidating the result [41].

While studying the baryonic counterpart of the aforementioned decays, which are  $\Lambda_b^0 \to J/\psi p K$  decays, the LHCb collaboration achieved a significant breakthrough in the path of proving the existence of a pentaquark resonance [42]. The  $J/\psi p$  invariant mass spectrum exhibits a peculiar peak near  $4.4 \,\text{GeV}/c^2$  as shown in Fig.8. A full amplitude analysis involving the squared invariant masses of the  $J/\psi p$  and Kp systems, and five decay angles, has been performed to investigate the decay spectrum. The best fit leads to the data being compatible with the existence of two resonances  $P_c^+(4380)$  and  $P_c^+(4450)$  of masses  $(4380 \pm 8 \pm 29, 4449.8 \pm 1.7 \pm 2.5)$  $MeV/c^2$  and widths  $(205 \pm 18 \pm 86, 39 \pm 5 \pm 19, respec$ tively, and spin-parities equal to  $(3/2^-, 5/2^+)$ . The signal of the narrower resonance is stronger as already shown in Fig.8 and less likely to be sensitive to fluctuation of other amplitudes. This is reflected in the Argand diagrams of Fig.9.

Both Z and  $P_c$  are built on charmonium and are thus labeled as charmonium-tetraquark and charmoniumpentaquark states. The exact dynamics and structure of these states are still subject to intense modelings and investigations.

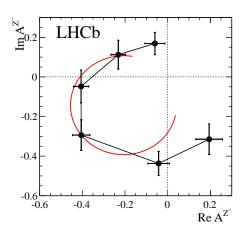


FIG. 7. Fitted value of the  $Z(4430)^-$  amplitude in six  $m^2(\psi'\pi^-)$  bins (increasing counterclockwise). The red curve shows the prediction from a Breit-Wigner formula with mass and width of 4475 and 172 MeV/ $c^2$ , respectively.

### VIII. FORWARD PHYSICS

Over the past few years, there has been a significative number of LHCb studies involving W or Z bosons, jets and searches for displaced vertices of long-lived heavy particles in the forward region [43, 44]. Since the first publications on inclusive electroweak bosons production [45, 46], the collaboration has been particularly active

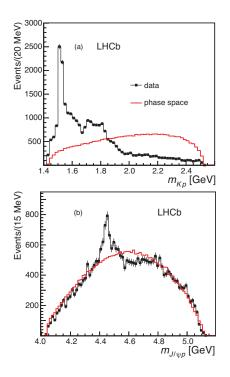


FIG. 8. Invariant masses of (top) Kp and (bottom)  $J/\psi p$  combinations for the signal decays  $\Lambda_b^0 \to J/\psi p K$ . The peaking structure above  $4.4 \text{ GeV}/c^2$  in  $m(J/\psi p)$  is clearly visible. The complex Kp pattern below  $2.0 \text{ GeV}/c^2$  is produced by combinations (and interferences) of  $\Lambda$  resonances.

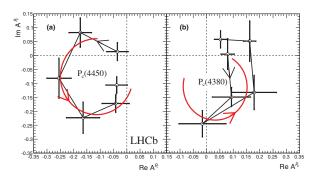


FIG. 9. Fitted value of the (a)  $P_c^+(4450)$  and (b)  $P_c^+(4380)$  amplitudes in  $m^2(J/\psi p)$  bins (increasing counterclockwise). The red curve shows the predictions from relativistic Breit-Wigner formulaes with masses, widths and spins corresponding to values found in the amplitude analysis (see text).

in improving the quality of the identification of heavyflavoured jets [47] with the idea of studying the boson-jet associated production [48].

The search for top production in the W + b-jet associations comes as a natural follow-up of this effort. In reference [49], the muon from the  $W \to \mu\nu$  decay is combined with a jet, with further multivariate discrimination between W + q-jet (q denotes light-quark jets), W + cjet and W + b-jet categories. The inclusive W + j-jet production is used as a control channel, since it has very low background and the ratio  $\sigma(Wb)/\sigma(Wj)$  is predicted to a very good accuracy in the Standard Model. Using the latter quantity also permits to benefit from the cancelling of several experimental uncertainties. The yields are extracted by a fit to the transverse momentum ratio  $p_{\rm T}(\mu)/p_{\rm T}(j_{\mu})$ , where  $j_{\mu}$  denotes the jet clustered around the muon, including the muon. This variable is particularly useful to reject dijet events. Figure 10 shows the fit results for W + b yield and charge asymmetry  $(N(W^+b) - N(W^-b))/(N(W^+b) + N(W^-b))$  in bins of  $p_{\rm T}(\mu + b)$ : the data favours the existence of the top production over pure W + b-jet production by a significance of 5.4 $\sigma$ , which establishes the observation.

For what concerns Higgs physics, a limit on Higgs decays to  $\tau^+\tau^-$  has already been set by LHCb with the 2011 data sample [50]. However, the experimental improvements that permitted the aforementioned results on Wb, Wc and top identification have opened the door to exciting studies on boson + dijet production in the forward region with the hope of probing the boson + Higgs forward production.

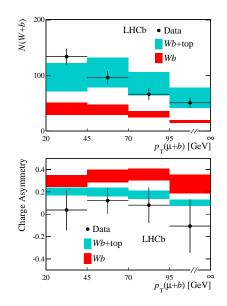


FIG. 10. Fit results for the (top) W + b yield and (bottom) W + b charge asymmetry in bins of  $p_{\rm T}(\mu + b)$ , compared to NLO level SM predictions.

#### IX. CURRENT DATA TAKING AND PROSPECTS

Run II data taking has started early June 2015 at a center of mass energy of 13 TeV with a proton bunch spacing of 50 ns. Since early September, the 25 ns bunch spacing is used and the current status of the integrated luminosity is shown in Fig.11. The main difference in the data acquisition with Run I is the online calibration and

alignment performed at the High Level Trigger step, and a larger output rate to storage (12.5 kHz). The 50 ns data sample has already given birth to several validation plots and studies, with the first early publication being on the  $J/\psi$  production [51] based on an integrated luminosity of 3 pb<sup>-1</sup>. A fit to the  $\mu\mu$  invariant mass and vertex lifetime distributions is performed to extract the prompt and  $J/\psi$ -from-*b*-hadron components, in bins of transverse momentum  $p_{\rm T}$  and rapidity *y*. Figure 12 illustrates the fit results for one kinematical bin.

The cross-sections extracted in the LHCb acceptance are  $\sigma_{\text{prompt}J/\psi}$  ( $p_{\text{T}} < 14 \text{ GeV}/c, 2.0 < y < 4.5$ ) = 15.30 ± 0.03±0.86 µb and  $\sigma_{J/\psi-\text{from}-b}$  ( $p_{\text{T}} < 14 \text{ GeV}/c, 2.0 < y < 4.5$ ) = 2.34 ± 0.01 ± 0.13 µb, where the firt and second uncertainties are statistical and systematic, respectively. Using the  $b \rightarrow J/\psi X$  branching fraction [52] and an acceptance extrapolating factor from PYTHIA simulation, the total cross-section is obtained  $\sigma(pp \rightarrow b\bar{b}X) = 515 \pm 2 \pm 53 \,\mu\text{b}.$ 

For Run II, the benchmark scenario predicts an integrated luminosity of  $\approx 5-6$  fb<sup>-1</sup> by 2018, which will more than double the Run I sample, given the  $b\bar{b}$  production cross-section scaling with energy. This is will certainly allow to converge on a final word for all the deviations seen for several observables in the rare *B* decays. In the case where beyond-SM physics does not show up directly, the indirect presence of new physics would permit to estimate its energy scale through the size of its contribution to low-energy effective hamiltonians. Besides, the higher center-of-mass energy of Run II (and further data taking) enhances the capabilities of multiple-jets detection in LHCb and thus improves in particular the sensitivity to associated Higgs and electroweak bosons production.

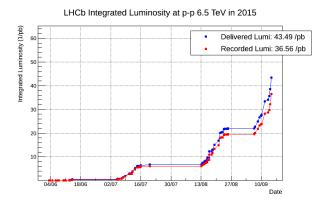


FIG. 11. Integrated luminosity as a function of time for the beginning of Run II data taking.

### X. CONCLUSION

The harvest of physics results for Run I data has permitted to drastically improve the knowledge of the weak

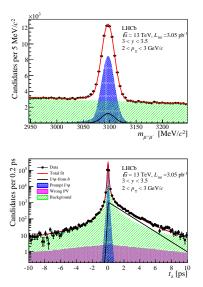


FIG. 12.  $\mu\mu$  invariant mass (top) and pseudo-decay time (bottom) for the bin 2 <  $p_{\rm T}$  < 3 GeV/c, 3.0 < y < 3.5. The prompt component is shown in blue cross-hatched area while the solid black line exhibits the  $J/\psi$  mesons coming from *b*hadrons.

CP violation in the quark sector with in particular measurements of the  $\beta_s$  and  $\gamma$  angles. From the improvements on rare decays, it has also shed light on the size of possible contributions of new heavy particles in loops, with the remarkable observation of  $B \rightarrow \mu^+\mu^-$ [53]. The LHCb collaboration has also shown the potential for interesting prospects for electroweak physics in the forward region with the first observation of the top quark production.

The upgrade of years 2019-2020 [54] is aimed at preparing the detector for the high luminosity run, where about 50 fb<sup>-1</sup> of data are expected to be recorded, which will project the collaboration into a new era of discoveries and precision tests for rare decays, heavy hadrons, CPviolation and forward physics.

- LHCb collaboration, A. A. Alves Jr. et al., The LHCb detector at the LHC, JINST 3 (2008) S08005.
- [2] M. Adinolfi et al., Performance of the LHCb RICH detector at the LHC, Eur. Phys. J. C73 (2013) 2431, arXiv:1211.6759.
- [3] R. Aaij et al., The LHCb trigger and its performance, JINST 8 (2013) P04022, arXiv:1211.3055.
- [4] V. V. Gligorov and M. Williams, Efficient, reliable and fast high-level triggering using a bonsai boosted decision tree, JINST 8 (2013) P02013, arXiv:1210.6861.
- [5] T. Sjöstrand, S. Mrenna, and P. Skands, A Brief Introduction to PYTHIA 8.1, Comput. Phys. Comm. 178 (2008) 852, arXiv:0710.3820.
- [6] I. Belyaev et al., Handling of the generation of primary events in GAUSS, the LHCb simulation framework, Nuclear Science Symposium Conference Record (NSS/MIC) IEEE (2010) 1155.
- [7] D. J. Lange, The EvtGen particle decay simulation package, Nucl. Instrum. Meth. A462 (2001) 152.
- [8] P. Golonka and Z. Was, PHOTOS Monte Carlo: a precision tool for QED corrections in Z and W decays, Eur. Phys. J. C45 (2006) 97, arXiv:hep-ph/0506026.
- [9] Geant4 collaboration, J. Allison et al., Geant4 developments and applications, IEEE Trans. Nucl. Sci. 53 (2006) 270; Geant4 collaboration, S. Agostinelli et al., Geant4: a simulation toolkit, Nucl. Instrum. Meth. A506 (2003) 250.
- [10] M. Clemencic et al., The LHCb simulation application, GAUSS: design, evolution and experience, J. Phys.: Conf. Ser. 331 (2011) 032023.
- [11] N. Cabibbo, Unitary Symmetry and Leptonic Decays, Phys. Rev. Lett 10 (1963) 531.
- [12] M. Kobayashi and T. Maskawa, CP-Violation in the Renormalizable Theory of Weak Interaction, Prog. Theor. Phys 49 (1973) 652.
- [13] LHCb collaboration, R. Aaij *et al.*, Measurement of CP violation in  $B^0 \rightarrow J/\psi K_S^0$  decays, Phys. Rev. Lett. **115** (2015) 031601 LHCb-PAPER-2015-004, CERN-PH-EP-2015-076, arXiv:1503.07089.
- [14] LHCb collaboration, Improved constraints on  $\gamma$ : CKM2014 update, LHCb-CONF-2014-004.
- [15] LHCb collaboration, Angular analysis of the  $B_d^0 \rightarrow K^{*0}\mu^+\mu^-$  decay, LHCb-CONF-2015-002.
- [16] LHCb collaboration, R. Aaij et al., Angular analysis and differential branching fraction of the decay  $B_s^0 \rightarrow \phi \mu^+ \mu^-$ , arXiv:1506.08777 LHCb-PAPER-2015-023, CERN-PH-EP-2015-145, arXiv:1506.08777, submitted to JHEP.
- [17] LHCb collaboration, R. Aaij *et al.*, Differential branching fraction and angular analysis of  $\Lambda_b^0 \to \Lambda \mu^+ \mu^-$  decays, JHEP **06** (2015) 115 LHCB-PAPER-2015-009, CERN-PH-EP-2015-078, **arXiv:1503.07138**.
- [18] LHCb collaboration, R. Aaij et al., First measurement of the differential branching fraction and CP asymmetry of the  $B^+ \rightarrow \pi^+ \mu^+ \mu^-$  decay, arXiv:1509.00414 LHCb-PAPER-2015-035 CERN-PH-EP-2015-219, arXiv:1509.00414, to appear in JHEP.
- [19] Particle Data Group, K. A. Olive *et al.*, *Review of particle physics*, Chin. Phys. **C38** (2014) 090001, see section "Semileptonic *B* decays and the determination of  $V_{cb}$  and  $V_{ub}$ ".
- [20] F. U. Bernlochner et al., New ways to search for right-

handed current in  $B \rightarrow \rho \ell \overline{\nu}$  decay, Phys. Rev. **D90** (2014) 094003, arXiv:1408.2516.

- [21] LHCb collaboration, R. Aaij et al., Determination of the quark coupling strength  $|V_{ub}|$  using baryonic decays, Nature Physics 11 (2015) 743 CERN-PH-EP-2015-084, LHCB-PAPER-2015-013, arXiv:1504.01568.
- [22] W. Detmold *et al.*,  $\Lambda_b^0 \to p\mu\overline{\nu}$  and  $\Lambda_b^0 \to \Lambda_c^+\mu\overline{\nu}$  form factors from lattice QCD with relativistic heavy quarks, Phys. Rev. **D92** (2015) 034503, arXiv:1503.01421.
- [23] LHCb collaboration, R. Aaij *et al.*, Measurement of the decay  $\overline{B}^0 \rightarrow D^{*+}\tau^-\overline{\nu}_{\tau}$ , Phys. Rev. Lett. **115** (2015) 111803 LHCb-PAPER-2015-025, CERN-PH-EP-2015-150, arXiv:1506.08614.
- [24] S. Fajfer et al.,  $B \to D^* \tau \overline{\nu}_{\tau}$  sensitivy to new physics, Phys. Rev. **D85** (2012) 094025, arXiv:1203.2654.
- [25] M. Gronau and D. Wyler, On determining a weak phase from CP asymmetries in charged B decays, Phys. Lett. B265 (1991) 172.
- [26] D. Atwood *et al.*, Enhanced CP violation with  $B \rightarrow KD^0(\overline{D}^0)$  modes and extraction of the CKM angle  $\gamma$ , Phys. Rev. Lett. **78** (1997) 3257, arXiv:hep-ph/9612433.
- [27] A. Giri et al., Determining  $\gamma$  using  $B^{\pm} \rightarrow DK^{\pm}$  with multibody D decays, Phys. Rev. **D68** (2003) 054018, arXiv:hep-ph/0303187.
- [28] Y. Grossman *et al.*, Determining  $\gamma$  using  $B^{\pm} \rightarrow K^{\pm}(KK^*)_D$  decays, Phys. Rev. **D67** (2003) 071301(R), arXiv:hep-ph/0210433.
- [29] LHCb collaboration, R. Aaij *et al.*, Measurement of CP asymmetry in  $B_s^0 \rightarrow D_s^{\mp} K^{\pm}$  decays, JHEP **11** (2014) 060 LHCB-PAPER-2014-038, CERN-PH-EP-2014-168, arXiv:1407.6127.
- [30] M. Nayak et al., First determination of the CP content of  $D \to \pi^+\pi^-\pi^0$  and  $D \to K^+K^-\pi^0$ , Phys. Lett. **B740** (2015) 1, arXiv:1410.3964.
- [31] LHCb collaboration, R. Aaij *et al.*, A study of CP violation in  $B^{\mp} \rightarrow Dh^{\mp}$  ( $h = K, \pi$ ) with the modes  $D \rightarrow K^{\mp}\pi^{\pm}\pi^{0}, D \rightarrow \pi^{+}\pi^{-}\pi^{0}$  and  $D \rightarrow K^{+}K^{-}\pi^{0}$ , Phys. Rev. **D91** (2015) 112014 CERN-PH-EP-2015-097, LHCB-PAPER-2015-014, **arXiv:1504.05442**.
- [32] LHCb collaboration, R. Aaij et al., Study of B<sup>-</sup> → DK<sup>-</sup>π<sup>+</sup>π<sup>-</sup> and B<sup>-</sup> → Dπ<sup>-</sup>π<sup>+</sup>π<sup>-</sup> decays and determination of the CKM angle γ, arXiv:1505.07044 LHCb-PAPER-2015-020, CERN-PH-EP-2015-127, arXiv:1505.07044, submitted to Phys. Rev. D.
- [33] M. Gell-Mann, A schematic model of baryons and mesons, Phys. Lett. 8 (1964) 214.
- [34] F. U. Jaffe, Mutiquark hadrons. Phenomenology of Q<sup>2</sup>Q<sup>2</sup> mesons, Phys. Rev. D15 (1977) 267.
- [35] D. Strottman, Mutiquark baryons and the MIT bag model, Phys. Rev. D20 (1979) 748.
- [36] H. J. Lipkin, New possibilities for exotic hadrons: Anticharmed strange baryons, Phys. Lett. B195 (1987) 484.
- [37] K. H. Hicks, On the conundrum of the pentaquark, Eur. Phys. J. H37 (2012) 1.
- [38] Belle collaboration, S. K. Choi et al., Observation of a resonance-like structure in the π<sup>±</sup>ψ' mass distribution in exclusive B → Kπ<sup>±</sup>ψ' decays, Phys. Rev. Lett. 100 (2008) 142001, arXiv:0708.1790.
- [39] Belle collaboration, K. Chilikin *et al.*, Observation of a resonance-like structure in the  $\pi^{\pm}\psi'$  mass distribution in

exclusive  $B \to K \pi^{\pm} \psi'$  decays, Phys. Rev. **D88** (2013) 074026, arXiv:1306.4894.

- [40] LHCb collaboration, R. Aaij et al., Observation of the resonant character of the Z(4430)<sup>-</sup> state, Phys. Rev. Lett. **112** (2014) 222002 LHCB-PAPER-2014-014, CERN-PH-EP-2014-061, arXiv:1404.1903.
- [41] LHCb collaboration, R. Aaij et al., A model independent confirmation of the Z(4430)<sup>-</sup> state, LHCb-PAPER-2015-038, in preparation.
- [42] LHCb collaboration, R. Aaij *et al.*, Evidence for pentaquark-charmonium states in  $\Lambda_b^0 \rightarrow J/\psi p K^-$  decays, Phys. Rev. Lett. **115** (2015) 07201 LHCb-PAPER-2015-029, CERN-PH-EP-2015-153, arXiv:1507.03414.
- [43] LHCb collaboration, R. Aaij et al., Search for long-lived particles decaying to jet pairs, Eur. Phys. J. C75 (2014) 152 LHCB-PAPER-2014-062, CERN-PH-EP-2014-291, arXiv:1412.3021.
- [44] LHCb collaboration, R. Aaij et al., Search for pair production of long-lived heavy charged stau particles with LHCb, arXiv:1506.09173 LHCb-PAPER-2015-002 CERN-PH-EP-2105-139, arXiv:1506.09173, submitted to JHEP.
- [45] LHCb collaboration, R. Aaij et al., Inclusive W and Z production in the forward region at  $\sqrt{s} = 7$  TeV, JHEP **06** (2012) 058 CERN-PH-2012-099, LHCb-PAPER-2012-008, arXiv:1204.1620.
- [46] LHCb collaboration, R. Aaij et al., Measurement of the forward W boson production cross-section in pp collisions at  $\sqrt{s} = 7$  TeV, JHEP **12** (2014) 079 LHCB-PAPER-2014-033, CERN-PH-EP-2014-175, arXiv:1408.4354.
- [47] LHCb collaboration, R. Aaij et al., Identification of

beauty and charm quark jets at LHCb, JINST **10** (2015) P06013 CERN-PH-EP-2015-101, LHCB-PAPER-2015-016, arXiv:1504.07670.

- [48] LHCb collaboration, R. Aaij et al., Study of W boson production in association with beauty and charm, Phys. Rev. D92 (2015) 052012 LHCb-PAPER-2015-021, CERN-PH-EP-2015-118, arXiv:1505.04051.
- [49] LHCb collaboration, R. Aaij et al., First observation of top quark production in the forward region, Phys. Rev. Lett. 115 (2015) 112001 LHCb-PAPER-2015-022, CERN-PH-EP-2015-132, arXiv:1506.00903.
- [50] LHCb collaboration, R. Aaij et al., Limits on neutral Higgs boson production in the forward region in pp collisions at  $\sqrt{s} = 7$  TeV, JHEP **05** (2013) 132 LHCB-PAPER-2013-009, CERN-PH-EP-2013-058, arXiv:1304.2591.
- [51] LHCb collaboration, R. Aaij et al., Measurement of forward  $J/\psi$  production cross-sections in pp collisions at  $\sqrt{s} = 13 \ TeV$ , arXiv:1509.00771 LHCb-PAPER-2015-037 CERN-PH-EP-2015-222, arXiv:1509.00771, submitted to JHEP.
- [52] Particle Data Group, K. A. Olive et al., Review of particle physics, Chin. Phys. C38 (2014) 090001.
- [53] CMS and LHCb collaborations, V. Khachatryan et al., Observation of the rare B<sup>0</sup><sub>s</sub> → μ<sup>+</sup>μ<sup>-</sup> decay from the combined analysis of CMS and LHCb data, Nature **522** (2015) 68 CERN-PH-EP-2014-220, CMS-BPH-13-007, LHCb-PAPER-2014-049, arXiv:1411.4413.
- [54] See dedicated presentation, these proceedings.