# Exoplanet science with the LBTI: instrument status and plans

D. Defrère<sup>a</sup>, P. Hinz<sup>a</sup>, A. Skemer<sup>a</sup>, V. Bailey<sup>a</sup>, E. Downey<sup>a</sup>, O. Durney<sup>a</sup>, J. Eisner<sup>a</sup>, J.M. Hill<sup>b</sup>, W.F. Hoffmann<sup>a</sup>, J. Leisenring<sup>a</sup>, T. McMahon<sup>a</sup>, M. Montoya<sup>a</sup>, E. Spalding<sup>a</sup>, J. Stone<sup>a</sup>, A. Vaz<sup>a</sup>, O. Absil<sup>c</sup>, S. Esposito<sup>d</sup>, M. Kenworthy<sup>e</sup>, B. Mennesson<sup>f</sup>, R. Millan-Gabet<sup>g</sup>, M. Nelson<sup>h</sup>, A. Puglisi<sup>d</sup>, M.F. Skrutskie<sup>i</sup>, J. Wilson<sup>i</sup>

 $^a$ Steward Observatory, University of Arizona, 933 N. Cherry Avenue, 85721 Tucson, USA  $^b$ Large Binocular Telescope Observatory, University of Arizona, 933 N. Cherry Avenue, 85721 Tucson, USA

<sup>c</sup>Département d'Astrophysique, Géophysique et Océanographie, Université de Liège, 17 Allée du Six Août, B-4000 Sart Tilman, Belgium

<sup>d</sup>Arcetri Astrophysical Observatory, Largo Enrico Fermi 5, 50125 Firenze, Italia
 <sup>e</sup>Leiden Observatory, Niels Bohrweg 2, 2300 RA, Leiden, The Netherlands
 <sup>f</sup>Jet Propulsion Laboratory, California Institute of Technology 4800 Oak Grove Drive,
 Pasadena CA 91109-8099, USA

<sup>g</sup>NASA Exoplanet Science Center (NExSci), California Institute of Technology, 770 South Wilson Avenue, Pasadena CA 91125, USA

<sup>h</sup>University of Minnesota, 116 Church St SE, Minneapolis, NM, 55455, USA
<sup>i</sup>University of Virginia, Department of Astronomy, 530 McCormick Road, Charlottesville, VA
22904-4325, USA

# ABSTRACT

The Large Binocular Telescope Interferometer (LBTI) is a strategic instrument of the LBT designed for high-sensitivity, high-contrast, and high-resolution infrared (1.5-13  $\mu$ m) imaging of nearby planetary systems. To carry out a wide range of high-spatial resolution observations, it can combine the two AO-corrected 8.4-m apertures of the LBT in various ways including direct (non-interferometric) imaging, coronagraphy (APP and AGPM), Fizeau imaging, non-redundant aperture masking, and nulling interferometry. It also has broadband, narrowband, and spectrally dispersed capabilities. In this paper, we review the performance of these modes in terms of exoplanet science capabilities and describe recent instrumental milestones such as first-light Fizeau images (with the angular resolution of an equivalent 22.8-m telescope) and deep interferometric nulling observations.

Keywords: LBT, ELT, Fizeau imaging, Infrared interferometry, Exoplanet, Exozodiacal disks

#### 1. INTRODUCTION

The Large Binocular Telescope Interferometer<sup>1</sup> (LBTI) is a NASA-funded nulling and imaging instrument that combines the two primary mirrors of the Large Binocular Telescope<sup>2,3</sup> (LBT) for high-sensitivity, high-contrast, and high-resolution infrared imaging (1.5-13  $\mu$ m). It is designed to be a versatile instrument that can image the two aperture beams separately (see Section 3), overlap the two beams incoherently (see Section 3), overlap the beams coherently (in phase) for Fizeau interferometry (see Section 5.1), or overlap the beams and pupils for nulling interferometry (see Section 4). Various other specialized modes relevant for exoplanet science are also available such as coronagraphy (see Section 5.2), non-redundant aperture masking (see Section 5.3), and an integral field spectrograph (see Section 5.4). While these modes are currently mostly used in single-aperture mode (i.e., with the two beams separated on the detector), they can also take advantage of beam combination to maximize sensitivity (incoherent combination) or angular resolution (coherent combination). In coherent mode, the LBTI provides a spatial resolution equivalent to that of a 22.8-meter telescope along the horizontal/azimuthal

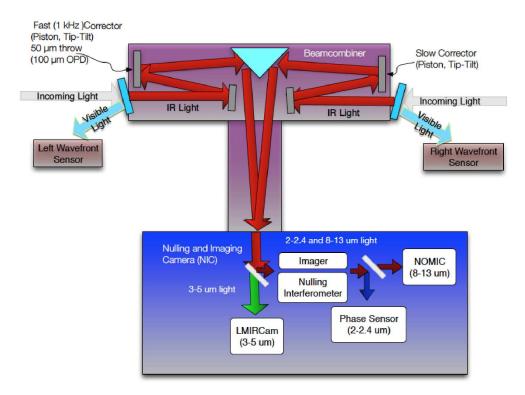


Figure 1. Components of the LBTI shown with the optical path through the beam combiner and the NIC cryostat. Starlight is reflected on LBT primaries, secondaries, and tertiaries before coming into this diagram on the top right and top left. The visible light is reflected on the entrance window and used for adaptive optics while the infrared light is transmitted into LBTI, where all subsequent optics are cryogenic. The beam combiner directs the light with steerable mirrors and can adjust pathlength for interferometry. Inside the NIC cryostat, 3-5 $\mu$ m light is directed to LMIRCam for exoplanet imaging, 2.0-2.4 $\mu$ m light is directed to the phase sensor, which measures the differential tip/tilt and phase between the two primary mirrors, and 8-13 $\mu$ m light is directed to NOMIC for Fizeau imaging or nulling interferometry.

axis and the light-gathering power of single 11.8-meter mirror which position the LBT as a forerunner of the new generation of extremely large telescopes (ELT). This makes the LBTI a very unique instrument that can tackle a wide range of observing programs and challenges. In this paper, we describe several technical milestones achieved over the past few years and show some key science results with a particular focus on the two main ongoing survey: the planet survey called LEECH (LBTI Exozodi Exoplanet Common Hunt, see Section 3) and the exozodiacal dust survey called HOSTS (Hunt for Observable Signatures of Terrestrial Planetary Systems, see Section 4).

# 2. INSTRUMENT

The LBTI is located at the bent center Gregorian focal station of the LBT. The LBT is a two 8.4-m aperture optical telescope installed on Mount Graham in southeastern Arizona (at an elevation of 3192 meters) and operated by an international collaboration between institutions in the United States, Italy, and Germany. Both apertures are equipped with state-of-the-art high-performance adaptive optics systems to correct for atmospheric turbulence. Fach deformable secondary mirror uses 672 actuators that routinely correct 500 modes and provide Strehl ratios of 80%, 95%, and 99% at  $1.6 \,\mu\text{m}$ ,  $3.8 \,\mu\text{m}$ , and  $10 \,\mu\text{m}$ , respectively. After bouncing off of the LBT primaries, secondaries, and tertiaries, starlight enters the LBTI as represented in Figure 1. Visible light reflects first off on the LBTI entrance windows and into the adaptive optics wavefront sensors, which control the deformable secondary mirror. Infrared light transmits into LBTI's universal beam combiner (UBC) from which all optics are cryogenic. The UBC directs the light with steerable mirrors to the cryogenic Nulling Infrared

Table 1. List of LBTI's filters currently available for LMIRCam and NOMIC observations.

\ <u></u>	LMIRCam			NOMIC	
Name	$\lambda_{\mathrm{eff}}  \left[ \mu \mathrm{m} \right]$	FWHM $[\mu m]$	Name	$\lambda_{\mathrm{eff}} \; [\mu \mathrm{m}]$	FWHM $[\mu m]$
FeII	1.645	0.03	N07904-9N	7.904	0.700
${ m H}$	1.655	0.31	W08699-9	8.699	1.120
H2-on	2.125	0.03	N08909-9O	8.909	0.760
K	2.160	0.32	N09145-9	9.145	0.810
H2-off	2.255	0.03	N09788-9P	9.788	0.920
L-NB1	3.040	0.15	W10288-8	10.29	6.010
L-NB2	3.160	0.08	W10550-9Q	10.55	0.970
PAH1	3.285	0.05	N11855-8R	11.85	1.130
L-NB3	3.310	0.16	N'	11.10	2.600
$[3.3 \mu \mathrm{m}]$	3.310	0.40	N12520-9S	12.52	3.160
Lspec	3.405	1.19			
L-NB4	3.465	0.15			
L-NB5	3.595	0.09			
${ m L}$	3.700	0.58			
L-NB6	3.705	0.19			
L-cont4	3.780	0.20			
L-NB7	3.875	0.23			
L-NB8	4.000	0.06			
$\operatorname{Br-}\alpha\text{-off}$	4.005	0.07			
$\operatorname{Br-}\alpha\text{-on}$	4.055	0.07			
M	4.785	0.37			

Camera (NIC) which is equipped with two scientific cameras:

- LMIRCam<sup>8,9</sup> (the L and M Infrared Camera) is the mid-infrared optimized science camera equipped with a Hawaii-2RG HgCdTe detector which has a very fine plate-scale (0.0107 arcsec/pixel) that Nyquist samples a K-band interferometric PSF and over-samples single aperture adaptive optics images. The current electronics read a sub-array of 1024x1024 pixels but will be upgraded soon to read the full detector (2048x2048 pixels). LMIRCam contains various filter options spanning 1-5μm, including for instance the L band, M band, PAH-on, PAH-off, Brα, and H<sub>2</sub>O ice (see list of available filters in table 1). In addition, LMIRCam has a set of germanium grisms<sup>10</sup> (R~400), two vector-vortex coronagraphs (see Section 5.2), a set of Apodizing Phase Plate (APP) coronagraphs, <sup>11</sup> and an integral field spectrograph, all of which are in the testing phase and not currently used for the LEECH survey.
- NOMIC<sup>12</sup> (Nulling Optimized Mid-Infrared Camera) is the long-wavelength camera used in particular for nulling interferometry. The detector is a 1024x1024 Blocked Impurity Band (BIB) hybrid array with 30- $\mu$ m pixels. The optics provides a field of view of 12 arcsecs with pixels of 0.018 arcsecs in size.  $\lambda$ /D for an individual aperture is 0.27 arcsecs or 0.10 arcsecs (or 5.5 pixels) for Fizeau interferometry (at 11 $\mu$ m).

Finally, NIC also contains a near-infrared camera equipped with a PICNIC detector for relative tip/tilt and fringe sensing (PHASECam). PHASECam operates at 1kHz and receives the light from both interferometric outputs whether the long wavelength channel is in nulling or imaging mode. Beam alignment is done via the Fast Pathlength Corrector (FPC), located in the left part of the UBC, and the Slow Pathlength Corrector (SPC), located in the right side. Both the FPC and the SPC can adjust pathlength for interferometry. The FPC provides a Piezo-electric transducer (PZT) fast pathlength correction with a  $80 \,\mu\text{m}$  of physical stroke, capable of introducing  $160 \,\mu\text{m}$  of optical path difference (OPD) correction. The right mirror provides a larger stroke (40 mm of motion) for slow pathlength correction. In practice, the SPC is used to acquire the fringes while the FPC is used to correct for pathlength variations at high speed. The LBT is an ideal platform for interferometric

observations because both telescopes are installed on a single steerable mount. This design does not require long delay lines and contains relatively few warm optical elements, which provides an exceptional sensitivity. More information about the design and performance of PHASECam can be found in Defrère et al. (2014).<sup>13</sup>

#### 3. THE LEECH PLANET SURVEY

The LBTI Exozodi Exoplanet Common Hunt<sup>7</sup> (LEECH) is a large multinational survey ( $\sim 100$  nights) to search for and characterize directly imaged exoplanets in the mid-infrared (3-5  $\mu$ m). LEECH offers key and unique advantages for exoplanet detection and characterization. First, giant exoplanet fluxes peak between 4 and 5  $\mu$ m (see Figure 2, right) so that lower-mass and older objects can be observed compared to those observed shorter wavelengths. Second, AO systems perform better at longer wavelengths, which reduces speckle noise and improves the sensitivity at small angular separation. For these reasons, LEECH's contrast is competitive with, and neatly complements, other high-contrast planet imaging efforts focused on near-infrared bands (1-2.4  $\mu$ m).

The LEECH survey began its 100-night campaign in Spring 2013 and is currently mainly focused on exoplanet detection at L' (3.8  $\mu$ m) using the LBTI in single-aperture mode (taking advantage of the outstanding performance of LBT's adaptive optics system). The sensitivity and utility of the LBTAO coupled with LBTI/LMIRCam has been demonstrated in several studies of known, substellar companions and a very low-mass binary. <sup>14–16</sup> These capabilities also led to strong constraints on the possibility of fifth planet in the HR 8799 planetary system during the LEECH survey. <sup>17</sup> The typical on-sky contrast curve obtained by LEECH is represented in Figure 2 (left) and shows the exquisite performance achieved by the instrument. Also shown in this Figure is the H-band contrast which is superior to the L' band one but becomes inferior when converted to mass contrasts using models. <sup>18</sup> More information about the survey design and the target list can be found in Skemer et al. (2014). <sup>7</sup>

LEECH is also used to characterize known directly imaged exoplanets from 3 to  $5 \,\mu\text{m}$ ,  $^{14,\,19}$  a wavelength range that contains the methane fundamental absorption feature and where previous work has struggled to explain planet SEDs with atmospheric models. For that purpose, LEECH can take advantage of LBTI's versatility by using a combination of different filters and incoherently overlap the two-aperture beams as shown in recent studies of the HR 8799bcde<sup>19</sup> and GJ 504b (Skemer et al. in prep) systems. While other exciting results are in the pipeline, a major step toward mid-infrared exoplanet characterization was achieved recently with the first light of LBTI's new integral field spectrograph (IFS, see Section 5.4). It is the first IFS operating in the mid-infrared (from 3 to  $5 \,\mu\text{m}$ ) and will considerably extend our ability to characterize self-luminous exoplanets

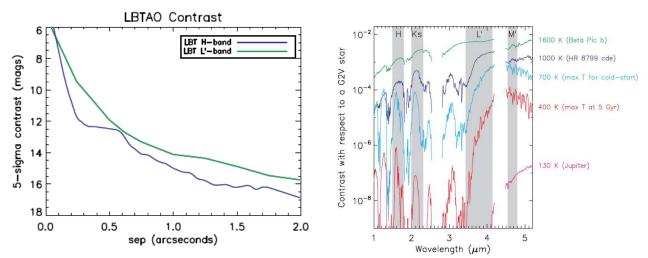


Figure 2. Left, on-sky contrast curves for LBTAO at H and L band (1.6  $\mu$ m and 3.8  $\mu$ m respectively). Right, characteristic examples of exoplanet-to-star contrasts (i.e. flux ratios) as a function of wavelength, showing (1) that gas-giant exoplanets can be detected with lower contrasts in the mid-infrared (3-5  $\mu$ m) than in the near-infrared (1-2  $\mu$ m), and (2) that this difference increases at lower temperatures (Figure from Skemer et al. 2014<sup>7</sup>).

at wavelengths critical for planning observations and advancing our theoretical understanding of self-luminous planets in advance of JWST.

## 4. THE HOSTS EXOZODI SURVEY

The Hunt for Observable Signatures of Terrestrial planetary Systems<sup>21,22</sup> (HOSTS) program on the LBTI will survey nearby stars for faint exozodiacal dust (exozodi). This warm circumstellar dust, analogous to the interplanetary dust found in the vicinity of the Earth in our own system, is produced in comet breakups and asteroid collisions. Emission and/or scattered light from the exozodi will be the major source of astrophysical noise for a future space telescope aimed at direct imaging and spectroscopy of terrestrial planets (exo-Earths) around nearby stars.<sup>20,23</sup> The prevalence of exozodiacal dust in the terrestrial planet region of nearby planetary systems is currently poorly constrained and must be determined to design these future space-based instruments. So far, only the bright end of the exozodi luminosity function has been measured on a statistically meaningful sample of stars.<sup>24</sup> To determine the prevalence of exozodiacal dust at the faint end of the luminosity function, NASA has funded the Keck Interferometer Nuller (KIN) and the Large Binocular Telescope Interferometer (LBTI) to carry out surveys of nearby main sequence stars. Science results from the KIN were reported recently 25, 26 and show a typical sensitivity per object approximately one order of magnitude larger than that required to prepare future exo-Earth imaging instruments. The LBTI is designed to reach the required level. The first scientific result, based on commissioning data, was reported recently and shows the detection of exozodiacal dust around  $\eta$  Crv.<sup>27</sup> These observations were made using a very coarse fringe tracking algorithm, i.e. the so-called CG algorithm<sup>28</sup> equivalent to group delay tracking, which is limited to a precision of approximately  $1 \,\mu\mathrm{m}$  RMS. For that reason, the nulling data were reduced by keeping only the 5% of the frames that show the lowest flux. In February 2015, nulling observations of  $\beta$  Leo were obtained using phase tracking which was being commissioned and improves considerably the phase stability of the system (~350nm RMS). This also allowed us to use a much more powerful nulling data reduction analysis, the so-called Nulling Self Calibration or NSC. 29,30 The results of these observations are shown in Figure 3 and demonstrate a null accuracy of 0.05% which is equivalent to an exozodiacal disk density of 8 zodis for  $\beta$  Leo or 15 zodis for a Sun-like star located at 10 pc (using the exozodiacal disk model developed by the HOSTS team<sup>31</sup>). Following this result, the LBTI successfully went through NASA's operational readiness review in April 2015 and received NASA's green light to enter a one year science

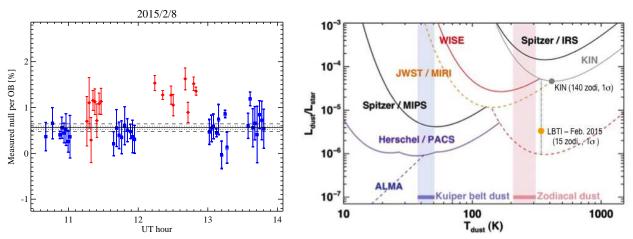


Figure 3. Left, raw null measurements per observing block as a function of UT time obtained on February 8, 2015 and showing a calibrated null accuracy of 0.05%. The blue squares show the calibrator measurements while the red diamonds represent the  $\beta$  Leo measurements. The estimated instrumental null floor is represented by the solid black line and the corresponding 1- $\sigma$  uncertainty by the dashed lines. Right, corresponding LBTI sensitivity limit for detection of debris dust around nearby Sun-like stars compared to various recent (Spitzer, WISE, KIN), current (Herschel, ALMA) and near-term facilities (JWST). The curves show 3- $\sigma$  detection limits in terms of the fractional dust luminosity (L<sub>dust</sub>=L<sub>\*</sub>) vs. its temperature (Figure adapted from Roberge et al. 2012<sup>20</sup>).

	Name	Expression	Band 1	Band 2	Description
Instrument	Diameter [m]	D	8.25	8.25	
	Baseline length [m]	base	14.4	14.4	
	Wavelength [m]	lam	8.70E-06	1.11E-05	
	Bandwidth [m]	bdw	1.00E-06	2.60E-06	
	DIT [s]	dit	0.06	0.06	
	Quantum efficiency	qe	0.4 400	0.4 400	
	Detector readout noise [e-/pix]		0.1		
	Optical throughput	ot	17.8	0.1 17.8	
	Pixel size [mas] Electrons per ADU	adu2e	145	145	
	Null depth	N N	0.01	0.01	
	Relative intensity error	di	0.01	0.01	
	Tip/tilt error [mas]	tt	10	10	
	Mean phase setpoint [m]	mu	3.40E-07	5.30E-07	Measured by NSC on February 8, 2015 for N' band
	Error on mean phase setpoint [m]	dmu	1.70E-07	2.65E-07	Measured by NSC on February 8, 2015 for N' band
	Phase RMS @ freq < 1/DIT [m]	sigma	4.53E-07	7.07E-07	Measured by NSC on February 8, 2015 for N' band (dominated by PWV
	Error on phase RMS @ freq < 1/DIT [m]	dsigma	2.26E-07	3.53E-07	Measured by NSC on February 8, 2015 for N' band
	Phase RMS within DIT [m]	phi_dit	4.00E-07	4.00E-07	Measured by PHASECam
	Error on phase RMS within DIT [m]	dphi dit	9.00E-08	9.00E-08	Measured by PHASECam
Observing sequence	Aperture radius [lambda/D]	aper	0.64	0.64	Optimum size for aperture photometry
	Aperture area[#pix]	A	192.1	312.8	,
	Number of frames per OB	n_fr	1000	1000	
	Number of Obs per pointing	n_ob	8	8	
	Number of CAL pointings	n_cal	5	5	
	Number of SCI poitings	n_sci	4	4	
cience target	SCI flux [Jy]	Fs_jy	10.85	7	Flux conversion from 11.1um to 8.7um using NICMOS simulator
	SCI flux at peak [ph/DIT]	Fs	1.21E+07	1.59E+07	Including optical throughput
	SCI flux at null [ph/DIT]	Fs*N	1.21E+05	1.59E+05	
	SCI flux at peak [ADU/DIT]	Fs*qe/adu2e	3.33E+04	4.38E+04	
alibrator target	CAL flux [Jy]	Fc_jy	10.85	7	Flux conversion from 11.1um to 8.7um using NICMOS simulator
	CAL flux at peak [ph/DIT]	Fc	1.21E+07	1.59E+07	Including optical throughput
	CAL flux at null [ph/DIT]	Fc*N	1.21E+05	1.59E+05	
	CAL flux at peak [ADU/DIT]	Fc*qe/adu2e	3.33E+04	4.38E+04	
	Angular diameter [mas]	tet	3	3	Only that big for a few stars of the sample (e.g., Vega, Altair)
	Relative error on diameter uncertainty	tet_err	0.01	0.01	
Thermal background	Flux [ADU/pix/s]	В	46933.3	91733.3	Measured on February 4, 2015
	Flux [ADU/pix/DIT]	B*dit	2816	5504	
	Flux [ADU/DIT]	B*dit*A	5.41E+05	1.72E+06	
	Flux [ph/DIT]	B_ph=B*dit*A*adu2e/qe	1.96E+08	6.24E+08	
loise SCI target per OB	Target shot noise	SQRT(Fs*N/n_fr)/Fs	9.10E-07	7.94E-07	Generally negligible even for 1Jy stars
	Background shot noise	SQRT(4*B_ph/n_fr)/Fs	7.34E-05	9.95E-05	SQRT(4) to account for double background subtraction
	Detector readout noise	SQRT(4*A/n_fr)*ron/(Fs*qe)	7.26E-05	7.05E-05	SQRT(4) to account for double background subtraction
	Phase Jitter estimation error	0.5*sigma*dsigma/SQRT(n_fr)	8.46E-04	1.26E-03	
	Phase setpoint estimation error	0.5*mu*dmu/SQRT(n_fr)	4.76E-04	7.12E-04	
					Error on high-frequency null estimate
	Instability noise	0.5*phi_dit*dphi_dit/SQRT(n_fr)	2.97E-04	8.16E-05	Error on night-frequency fluit estimate
	Tip/tilt jitter noise	1.2*(tt/lam/D)^2/SQRT(n_fr)	8.02E-05	4.93E-05	End on high-frequency han estimate
	Tip/tilt jitter noise Intensity fluctuations	1.2*(tt/lam/D)^2/SQRT(n_fr) 0.1*(dI)^2/SQRT(n_fr)	8.02E-05 1.00E-08	4.93E-05 1.00E-08	Error on ingrenequency numerounder
	Tip/tilt jitter noise Intensity fluctuations Total per OB	1.2*(tt/lam/D)^2/SQRT(n_fr) 0.1*(dl)^2/SQRT(n_fr) tot=SQRT(C39^2++C46^2)	8.02E-05 1.00E-08 1.02E-03	4.93E-05 1.00E-08 1.46E-03	
	Tip/tilt jitter noise Intensity fluctuations Total per OB Total per pointing	1.2*(tt/lam/D)^2/SQRT(n_fr) 0.1*(dI)^2/SQRT(n_fr) tot=SQRT(C39^2++C46^2) tot/SQRT(n_ob)	8.02E-05 1.00E-08 1.02E-03 3.62E-04	4.93E-05 1.00E-08 1.46E-03 5.16E-04	Assuming no systematics between the Obs of the same pointing
loise CAL target per OB	Tip/tilt jitter noise Intensity fluctuations Total per OB Total per pointing Target shot noise	1.2*(tt/lam/D)^2/SQRT(n_fr) 0.1*(dl)^2/SQRT(n_fr) tot=SQRT(C39^2++C46^2) tot/SQRT(n_ob) SQRT(Fs*N/n_fr)/Fc	8.02E-05 1.00E-08 1.02E-03 3.62E-04 9.10E-07	4.93E-05 1.00E-08 1.46E-03 5.16E-04 7.94E-07	Assuming no systematics between the Obs of the same pointing Generally negligible even for 11y stars
loise CAL target per OB	Tip/tilt jitter noise Intensity fluctuations Total per OB Total per pointing Target shot noise Background shot noise	1.2*(tt/lam/D)^2/SQRT(n_fr) 0.1*(dt)^2/SQRT(n_fr) tot=SQRT(C39^2++C46^2) tot/SQRT(n_ob) SQRT(Fs*N/n_fr//Fc SQRT(4*B_ph/n_fr)/Fc	8.02E-05 1.00E-08 1.02E-03 3.62E-04 9.10E-07 7.34E-05	4.93E-05 1.00E-08 1.46E-03 5.16E-04 7.94E-07 9.95E-05	Assuming no systematics between the Obs of the same pointing Generally negligible even for IJy stars SQRT(4) to account for double background subtraction
loise CAL target per OB	Tip/tilt jitter noise Intensity fluctuations Total per OB Total per pointing Target shot noise Background shot noise Detector readout noise	1.2*(tt/lam/D)^2/SQRT(n_fr) 0.1*(dl)*2/SQRT(n_fr) tot=SQRT(1.59)*2*+C46^2) tot/SQRT(n_ob) SQRT(5**Vn_fr)/Fc SQRT(4*B_ph/n_fr)/Fc SQRT(4*A/n_fr)*ron/(Fc*qe)	8.02E-05 1.00E-08 1.02E-03 3.62E-04 9.10E-07 7.34E-05 7.26E-05	4.93E-05 1.00E-08 1.46E-03 5.16E-04 7.94E-07 9.95E-05 7.05E-05	Assuming no systematics between the Obs of the same pointing Generally negligible even for 1Jy stars
loise CAL target per OB	Tip/tilt jitter noise Intensity fluctuations Total per OB Total per pointing Target shot noise Background shot noise Detector readout noise Phase jitter estimation error	1.2*(tt/lam/D)^2/SQRT(n_fr) 0.1*(dl)*2/SQRT(n_fr) tot=SQRT(C39^2++C46^2) tot/SQRT(n_ob) SQRT(fs*N/n_fr)/Fc SQRT(4*#_n_br)/n_fr)/Fc SQRT(4*#_n_fr)*ron/(Fc*qe) 0.5*sigma*/SQRT(n_fr)	8.02E-05 1.00E-08 1.02E-03 3.62E-04 9.10E-07 7.34E-05 7.26E-05 8.46E-04	4.93E-05 1.00E-08 1.46E-03 5.16E-04 7.94E-07 9.95E-05 7.05E-05 1.26E-03	Assuming no systematics between the Obs of the same pointing Generally negligible even for IJy stars SQRT(4) to account for double background subtraction
ioise CAL target per OB	Tip/tilt jitter noise Intensity fluctuations Total per OB Total per pointing Target shot noise Background shot noise Detector readout noise Phase jitter estimation error Phase setpoint estimation error	1.2*(tt/lam/D)^2/SQRT(n_fr) 0.1*(di)^2/SQRT(n_fr) tot=SQRT(C39*2++C46*2) tot/SQRT(n_ob) SQRT(Fs*N/n_fr)/Fc SQRT(4*P_ph/n_fr)/Fc SQRT(4*P_nfr)*ron/(Fc*qe) 0.5*sigma*dsigma/SQRT(n_fr) 0.5*mu*dmu/SQRT(n_fr)	8.02E-05 1.00E-08 1.02E-03 3.62E-04 9.10E-07 7.34E-05 7.26E-05 8.46E-04 4.76E-04	4.93E-05 1.00E-08 1.46E-03 5.16E-04 7.94E-07 9.95E-05 7.05E-05 1.26E-03 7.12E-04	Assuming no systematics between the Obs of the same pointing Generally negligible even for 1Jy stars SQRT(4) to account for double background subtraction SQRT(4) to account for double background subtraction
loise CAL target per OB	Tip/tilt jitter noise Intensity fluctuations Total per OB Total per pointing Target shot noise Background shot noise Detector readout noise Phase jitter estimation error Phase setpoint estimation error Instability noise	1.2*(tt/lam/D)^2/SQRT(n_fr) 0.1*(d)*2/SQRT(n_fr) 0.1*(d)*2/SQRT(n_fr) tot=SQRT(s)*2*+C46^2) tot/SQRT(n_ob) SQRT(fs*N/n_fr)/Fc SQRT(4*A/n_fr)/*ro/l/Fc*qe) 0.5*sigma*dsigma/SQRT(n_fr) 0.5*mu*dmu/SQRT(n_fr) 0.5*phi_dit*dphi_dit/SQRT(n_fr)	8.02E-05 1.00E-08 1.02E-03 3.62E-04 9.10E-07 7.34E-05 7.26E-05 8.46E-04 4.76E-04 2.97E-04	4.93E-05 1.00E-08 1.46E-03 5.16E-04 7.94E-07 9.95E-05 7.05E-05 1.26E-03 7.12E-04 8.16E-05	Assuming no systematics between the Obs of the same pointing Generally negligible even for IJy stars SQRT(4) to account for double background subtraction
loise CAL target per OB	Tip/tilt jitter noise Intensity fluctuations  Total per OB Total per pointing Target shot noise Background shot noise Detector readout noise Phase jitter estimation error Phase setpoint estimation error Instability noise Tip/tilt jitter noise	1.2*(tt/lam/D)^2/SQRT(n_fr) 0.1*(dl)*2/SQRT(n_fr) 0.1*(dl)*2/SQRT(n_fr) tot=SQRT(C39^2++C46^2) tot/SQRT(n_ob) SQRT(s*Np_fr)/Fc SQRT(4*B_ph/n_fr)/Fc SQRT(4*A/n_fr)*ron/(Fc*e) 0.5*sigma*dsigma/SQRT(n_fr) 0.5*mu*dmu/SQRT(n_fr) 0.5*phi_dit*dphi_dl*/SQRT(n_fr) 1.2*(tt/lam/D)^2/SQRT(n_fr)	8.02E-05 1.00E-08 1.02E-03 3.62E-04 9.10E-07 7.34E-05 7.26E-05 8.46E-04 4.76E-04 2.97E-04 8.02E-05	4.93E-05 1.00E-08 1.46E-03 5.16E-04 7.94E-07 9.95E-05 7.05E-05 1.26E-03 7.12E-04 8.16E-05 4.93E-05	Assuming no systematics between the Obs of the same pointing Generally negligible even for 1Jy stars SQRT(4) to account for double background subtraction SQRT(4) to account for double background subtraction
Noise CAL target per OB	Tip/tilt jitter noise Intensity fluctuations Total per OB Total per pointing Target shot noise Background shot noise Detector readout noise Phase jitter estimation error Phase setpoint estimation error Instability noise Tip/tilt jitter noise Intensity fluctuations	1.2*(tt/lam/D)*2/SQRT(n_fr) 0.1*(di)*2/SQRT(n_fr) 0.1*(di)*2/SQRT(n_fr) tot=SQRT(G39*2++C46*2) tot/SQRT(n_ob) SQRT(fs*N_n_fr)/Fc SQRT(4*P_nb/n_fr)/Fc SQRT(4*P_nb/n_fr)/Fc SQRT(4*P_nb/n_fr)/Fc SQRT(4*P_nb/n_fr)/Fc 0.5*sigma*dsigma/SQRT(n_fr) 0.5*mu*dmu/SQRT(n_fr) 0.5*pbi_dit*dpbi_dit/SQRT(n_fr) 1.2*(tt/lam/D)*2/SQRT(n_fr) 0.1*(di)*2/SQRT(n_fr)	8.02E-05 1.00E-08 1.02E-03 3.62E-04 9.10E-07 7.34E-05 7.26E-05 8.46E-04 4.76E-04 2.97E-04 8.02E-05 1.00E-08	4.93E-05 1.00E-08 1.46E-03 5.16E-04 7.94E-07 9.95E-05 7.05E-05 1.26E-03 7.12E-04 8.16E-05 4.93E-05 1.00E-08	Assuming no systematics between the Obs of the same pointing Generally negligible even for 1Jy stars SQRT(4) to account for double background subtraction SQRT(4) to account for double background subtraction
Hoise CAL target per OB	Tip/tilt jitter noise Intensity fluctuations Total per OB Total per pointing Target shot noise Background shot noise Background shot noise Phase jitter estimation error Phase setpoint estimation error Instability noise Tip/tilt jitter noise Intensity fluctuations Total per OB	1.2*(tt/lam/D)^2/SQRT(n_fr) 0.1*(d)^2/SQRT(n_fr) 0.1*(d)^2/SQRT(n_fr) tot=SQRT(C39^22++C46^2) tot/SQRT(n_ob) SQRT(F3*N/n_fr)/Fc SQRT(4*A/n_fr)*ron/[Fc*qe) 0.5*sigma*dsigma/SQRT(n_fr) 0.5*mu*dmi/SQRT(n_fr) 0.5*phi_dit*dphi_dit/SQRT(n_fr) 1.2*(tt/lam/D)*2/SQRT(n_fr) 0.1*(d)^2/SQRT(n_fr) tot=SQRT(C39^22++C46^2)	8.02E-05 1.00E-08 1.02E-03 3.62E-04 9.10E-07 7.34E-05 7.26E-05 8.46E-04 4.76E-04 2.97E-04 8.02E-05 1.00E-08	4.93E-05 1.00E-08 1.46E-03 5.16E-04 7.94E-07 9.95E-05 7.05E-05 1.26E-03 7.12E-04 8.16E-05 4.93E-05 1.00E-08 1.46E-03	Assuming no systematics between the Obs of the same pointing Generally negligible even for JJy stars SQRT(4) to account for double background subtraction SQRT(4) to account for double background subtraction
	Tip/tilt jitter noise Intensity fluctuations  Total per OB Total per pointing Target shot noise Background shot noise Detector readout noise Phase jitter estimation error Phase setpoint estimation error Instability noise Tip/tilt jitter noise Intensity fluctuations Total per OB Total per OB	1.2*(tt/lam/D)^2/SQRT(n_fr) 0.1*(dl)*2/SQRT(n_fr) 0.1*(dl)*2/SQRT(n_fr) tot=SQRT(G39^2++C46^2) tot/SQRT(n_ob) SQRT(s*Np_fr)/Fc SQRT(4*B_ph/n_fr)/Fc SQRT(4*A/n_fr)*ron/(Fc*e) 0.5*sigma*dsigma/SQRT(n_fr) 0.5*mu*dmu/SQRT(n_fr) 0.5*phi_dit*dphi_dit/SQRT(n_fr) 1.2*(tt/lam/D)^2/SQRT(n_fr) 0.1*(dl)*2/SQRT(n_fr) tot=SQRT(G39^2++C46^2) tot/SQRT(n_ob)	8.02E-05 1.00E-08 1.02E-03 3.62E-04 9.10E-07 7.34E-05 7.26E-05 8.46E-04 4.76E-04 2.97E-04 8.02E-05 1.00E-08 1.02E-03 3.62E-04	4.93E-05 1.00E-08 1.46E-03 5.16E-04 7.94E-07 9.95E-05 7.05E-05 1.26E-03 7.12E-04 8.16E-05 4.93E-05 1.00E-08 1.46E-03 5.16E-04	Assuming no systematics between the Obs of the same pointing Generally negligible even for Jly stars SQRT(4) to account for double background subtraction SQRT(4) to account for double background subtraction Error on high-frequency null estimate  Assuming no systematics between the Obs of the same pointing
Noise CAL target per OB  Differential SCI/CAL effects	Tip/tilt jitter noise Intensity fluctuations Total per OB Total per pointing Target shot noise Background shot noise Detector readout noise Phase jitter estimation error Phase setpoint estimation error Instability noise Tip/tilt jitter noise Intensity fluctuations Total per OB Total per OB Total per Tometer Error on calibrator diameter	1.2*(tt/lam/D)^2/SQRT(n_fr) 0.1*(d)^2/SQRT(n_fr) 0.1*(d)^2/SQRT(n_fr) tot=SQRT(C39^22++C46^2) tot/SQRT(n_ob) SQRT(F3*N/n_fr)/Fc SQRT(4*A/n_fr)*ron/[Fc*qe) 0.5*sigma*dsigma/SQRT(n_fr) 0.5*mu*dmi/SQRT(n_fr) 0.5*phi_dit*dphi_dit/SQRT(n_fr) 1.2*(tt/lam/D)*2/SQRT(n_fr) 0.1*(d)^2/SQRT(n_fr) tot=SQRT(C39^22++C46^2)	8.02E-05 1.00E-08 1.02E-03 3.62E-04 9.10E-07 7.34E-05 7.26E-05 8.46E-04 4.76E-04 2.97E-04 8.02E-05 1.00E-08 1.02E-03 3.62E-04 7.15E-06	4.93E-05 1.00E-08 1.46E-03 5.16E-04 7.94E-07 9.95E-05 7.05E-05 1.26E-03 7.12E-04 8.16E-05 4.93E-05 1.00E-08 1.46E-03 5.16E-04	Assuming no systematics between the Obs of the same pointing Generally negligible even for 1Jy stars SQRT(4) to account for double background subtraction SQRT(4) to account for double background subtraction  Error on high-frequency null estimate  Assuming no systematics between the Obs of the same pointing Generally negligible
	Tip/tilt jitter noise Intensity fluctuations Total per OB Total per pointing Target shot noise Background shot noise Background shot noise Detector readout noise Phase jitter estimation error Phase setpoint estimation error Instability noise Tip/tilt jitter noise Intensity fluctuations Total per OB Total per OB Total per Jitter noise Differential tip/tilt	1.2*(tt/lam/D)^2/SQRT(n_fr) 0.1*(dln²/SQRT(n_fr) 0.1*(dln²/SQRT(n_fr) tot=SQRT(G39*2++C46*2) tot/SQRT(n_ob) SQRT(F3*N/n_fr)/Fc SQRT(4*A/n_fr)*ron/(Fc*qe) 0.5*sigma*dsigma/SQRT(n_fr) 0.5*mu*dmu/SQRT(n_fr) 0.5*phi_dln*dphi_dln/SQRT(n_fr) 1.2*(tt/lam/D)*2/SQRT(n_fr) 0.1*(dln²/SQRT(n_fr) 0.1*(dln²/SQRT(n_fr) tot=SQRT(C39*2++C46*2) tot/SQRT(n_ob) 2*tet_err*(pi*base*tet/4/lam)*2	8.02E-05 1.00E-08 1.02E-03 3.62E-04 9.10E-07 7.34E-05 7.26E-05 8.46E-04 4.76E-04 8.02E-05 1.00E-08 1.02E-03 3.62E-04 7.15E-06 0	4.93E-05 1.00E-08 1.46E-03 5.16E-04 7.94E-07 9.95E-05 7.05E-05 1.26E-03 7.12E-04 8.16E-05 1.00E-08 1.46E-03 5.16E-04 4.99E-06 0	Assuming no systematics between the Obs of the same pointing Generally negligible even for JJy stars SQRT(4) to account for double background subtraction SQRT(4) to account for double background subtraction  Error on high-frequency null estimate  Assuming no systematics between the Obs of the same pointing Generally negligible TBD, assumed negligible for now
	Tip/tilt jitter noise Intensity fluctuations Total per OB Total per pointing Target shot noise Background shot noise Background shot noise Detector readout noise Phase jitter estimation error Phase setpoint estimation error Instability noise Tip/tilt jitter noise Intensity fluctuations Total per OB Total per OB Total per OB Error on calibrator diameter Differential tip/tilt Systematic background estimation error	1.2*(tt/lam/D)^2/SQRT(n_fr) 0.1*(dl)*2/SQRT(n_fr) 0.1*(dl)*2/SQRT(n_fr) tot=SQRT(G39^2++C46^2) tot/SQRT(n_ob) SQRT(s*Np_fr)/Fc SQRT(4*B_ph/n_fr)/Fc SQRT(4*A/n_fr)*ron/(Fc*e) 0.5*sigma*dsigma/SQRT(n_fr) 0.5*mu*dmu/SQRT(n_fr) 0.5*phi_dit*dphi_dit/SQRT(n_fr) 1.2*(tt/lam/D)^2/SQRT(n_fr) 0.1*(dl)*2/SQRT(n_fr) tot=SQRT(G39^2++C46^2) tot/SQRT(n_ob)	8.02E-05 1.00E-08 1.02E-03 3.62E-04 9.10E-07 7.34E-05 7.26E-05 8.46E-04 4.76E-04 2.97E-04 8.02E-05 1.00E-08 1.02E-03 3.62E-04 7.15E-06 0 1.24E-04	4.93E-05 1.00E-08 1.46E-03 5.16E-04 7.94E-07 9.95E-05 1.26E-03 7.12E-04 8.16E-05 4.93E-05 1.00E-08 1.46E-03 5.16E-04 4.39E-06 0	Assuming no systematics between the Obs of the same pointing Generally negligible even for 1Jy stars SQRT(4) to account for double background subtraction SQRT(4) to account for double background subtraction  Error on high-frequency null estimate  Assuming no systematics between the Obs of the same pointing Generally negligible
	Tip/tilt jitter noise Intensity fluctuations Total per OB Total per pointing Target shot noise Background shot noise Background shot noise Detector readout noise Phase jitter estimation error Phase setpoint estimation error Instability noise Tip/tilt jitter noise Intensity fluctuations Total per OB Total per OB Total per Jitter noise Differential tip/tilt	1.2*(tt/lam/D)^2/SQRT(n_fr) 0.1*(dln²/SQRT(n_fr) 0.1*(dln²/SQRT(n_fr) tot=SQRT(G39*2++C46*2) tot/SQRT(n_ob) SQRT(F3*N/n_fr)/Fc SQRT(4*A/n_fr)*ron/(Fc*qe) 0.5*sigma*dsigma/SQRT(n_fr) 0.5*mu*dmu/SQRT(n_fr) 0.5*phi_dln*dphi_dln/SQRT(n_fr) 1.2*(tt/lam/D)*2/SQRT(n_fr) 0.1*(dln²/SQRT(n_fr) 0.1*(dln²/SQRT(n_fr) tot=SQRT(C39*2++C46*2) tot/SQRT(n_ob) 2*tet_err*(pi*base*tet/4/lam)*2	8.02E-05 1.00E-08 1.02E-03 3.62E-04 9.10E-07 7.34E-05 7.26E-05 8.46E-04 4.76E-04 8.02E-05 1.00E-08 1.02E-03 3.62E-04 7.15E-06 0	4.93E-05 1.00E-08 1.46E-03 5.16E-04 7.94E-07 9.95E-05 7.05E-05 1.26E-03 7.12E-04 8.16E-05 1.00E-08 1.46E-03 5.16E-04 4.99E-06 0	Assuming no systematics between the Obs of the same pointing Generally negligible even for JJy stars SQRT(4) to account for double background subtraction SQRT(4) to account for double background subtraction  Error on high-frequency null estimate  Assuming no systematics between the Obs of the same pointing Generally negligible TBD, assumed negligible for now

Figure 4. LBTI nulling error budget showing the projected null accuracy for a fully calibrated null sequence ( $\sim$ 3.5 hours) and two wavebands under consideration (i.e., 8.7  $\mu$ m and 11.1  $\mu$ m).

validation phase starting this Fall. Overall (including both observations obtained during commissioning and science validation phase), the HOSTS survey will be carried out on a sample of 50 to 60 carefully chosen nearby main-sequence stars.<sup>32</sup>

One of the top priority during the science validation phase is to address and mitigate the impact of precipitable water vapor, which creates a wavelength-dependent phase between the K-band (where the phase is measured and tracked), and the N' band (where the null measurements are obtained). The KIN encountered the same issue and had to use real-time compensation loops to mitigate this effect. For the LBTI, we are currently working on three different approaches to measure the PWV in real time: (1) using the difference between the group

and phase delay at K band, (2) using dispersed fringes obtained with LMIRCam in the mid-infrared, and (3) measuring the two outputs of the fringe tracker in two different near-infrared wavelengths. Such control loops will be implemented and tested during the science validation phase. Also, it is worth noting that the LBTI could also carry out the HOSTS survey at  $8.7 \,\mu\mathrm{m}$  where the impact of PWV is reduced. Unlike the KIN, which got better performance at 8.7  $\mu$ m compared to 11.1  $\mu$ m, the choice is not that obvious for the LBTI because it doesn't have to cope with longitudinal dispersion (because both telescopes are on the same mount) and is not limited by thermal background noise. Another important difference is that 1 zodi corresponds to a smaller fraction of the stellar flux at  $8.7 \,\mu m$  (29ppm) compared to  $11.1 \,\mu m$  (50ppm). Observations at  $8.7 \,\mu m$  are also more sensitive to phase setpoint and jitter errors. In order to address this issue, we constructed the preceding table (see Figure 4) that gives a complete error budget for the two wavebands. Fixed input parameters are marked in blue, inputs depending on integration time in orange, and inputs depending on wavelength in green. The results are given in the last two lines and show that, according to our model,  $8.7 \,\mu\mathrm{m}$  would give a slightly better null accuracy for a full null sequence (270ppm vs 400ppm). However, converting to exozodi luminosity favors  $11.1 \,\mu\mathrm{m}$  (12.2 zodis vs 14.4 zodis). Given the uncertainty in the model (scaling of phase jitter and background bias from  $11.1 \,\mu\mathrm{m}$ to  $8.7 \,\mu\text{m}$ ), we cannot give a firm conclusion and obtaining on-sky data with the two wavebands will be one of the top properties of the science validation phase. Other tasks will be focused on reducing the vibrations of the instrument.

# 5. OTHER RESULTS

# 5.1 Fizeau imaging

Fizeau interferometric imaging is a powerful technique to get the full angular resolution of the LBT and is available on both LBTI's science channels (separately or simultaneously). The Fizeau PSF can be described by an Airy disk of a single 8.4-meter aperture along the vertical/altitude axis and the product of that Airy disk with a two-slit diffraction pattern along the horizontal/azimuth axis. Since the high angular resolution direction is always parallel to the horizon and perpendicular to the parallactic angle, aperture synthesis is achieved by sky rotation and provides the resolution of 22.8-m circular aperture in post-processing. The capability of this mode has recently been showcased on Jupiter's moon Io (see Figure 5). Employing "lucky Fizeau" imaging at M-Band, approximately sixteen independent sources, corresponding to known hot spots on the surface of Io and inaccessible to resolutions of 8-meter class telescopes, have been recovered after image reconstruction of the Fizeau interferometric observations.<sup>33,34</sup>

## 5.2 Coronagraphy

The LMIRCam channel of the LBTI has a set of coronagraphic devices currently in the testing phase: two vortex coronagraphs<sup>35</sup> (AGPM) and two Apodizing Phase Plate coronagraphs<sup>11</sup> (APP). First scientific observations with the AGPM vortex were obtained in Fall 2013 during the first hours on sky and revealed the four know planets around HR 8799 clearly at high SNR.<sup>28</sup> For this first attempt, the data show a very promising starlight rejection ratio of ~35 that can in principle be improved to at least 100 based on our experience with other telescopes. Future work and observations will be focused on improving the rejection ratio using an automatic centering loop based on the science frames and a better algorithm to adjust the focus in the AGPM plane. Note also that a second AGPM was installed in May 2015 and will allow us to observe with both apertures simultaneously, and to get the necessary redundancy which is crucial to distinguish planets from false detections at small angular separations. Combined with LBT's state-of-the-art high-performance adaptive optics system and taking full advantage of LBTI 's extremely low thermal background, we expect LMIRCam/AGPM to open a completely new parameter space for high-contrast imaging at L', a wavelength optimized for detecting cold, low-luminosity exoplanets.

## 5.3 Non-redundant aperture masking

The LMIRCam channel of the LBTI also contains two non-redundant aperture masks, one with 12 holes and one with 24 holes. An example of observation is shown in Figure 6 for two relatively bright objects (L<4): an unresolved calibrator (top) and a bright, previously imaged, YSO (bottom) which is heavily resolved especially on baselines longer than about 10m. The observations were achieved without AO correction nor fringe tracking

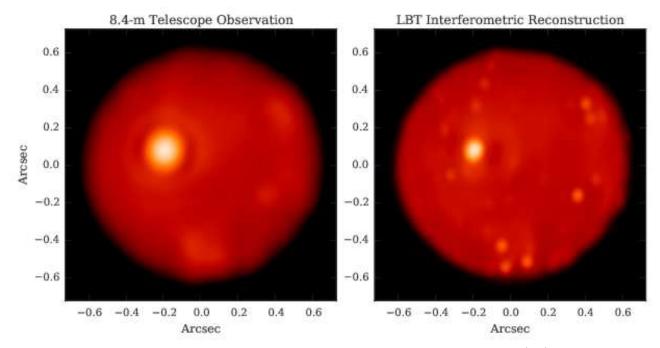


Figure 5. M-band image of Io at the angular resolution equivalent to a single 8.4-meter aperture (left) and interferometric image reconstruction showcasing the angular resolution of the 22.8-m telescope (right).

and a short enough integration time was used to freeze the atmospheric piston. AO correction and fringe-tracking are now available and will enable the same sort of data for fainter objects. Image reconstruction is currently under progress.

## 5.4 Integral field spectrograph (ALES)

Integral field spectrographs are an important technology for exoplanet imaging, due to their ability to take spectra in a high-contrast environment, and improve planet detection sensitivity through spectral differential imaging.<sup>36</sup> ALES (Arizona lenslet for exoplanet spectroscopy) is the first integral field spectrograph capable of imaging exoplanets from 3 to  $5\,\mu\text{m}$ , and will extend our ability to characterize self-luminous exoplanets into a range where they peak in brightness. ALES was recently installed inside LBTI/LMIRcam as part of existing filter wheels, and first-light observations were obtained in June 2015. More information about ALES design and first-light observations are given in a dedicated paper in these proceedings.<sup>37</sup>

## 6. SUMMARY AND FUTURE WORK

The LBTI has achieved several instrumental milestones over the past few months including first wide-field Fizeau images, phase tracking, deep nulling interferometric observations, and first IFS images. Future work will be focused on improving the vibration environment and mitigating the impact of precipitable water vapor.

## ACKNOWLEDGMENTS

LBTI is funded by a NASA grant in support of the Exoplanet Exploration Program. LMIRCam is funded by the National Science Foundation through grant NSF AST-0705296. The LBT is an international collaboration among institutions in the United States, Italy and Germany. LBT Corporation partners are: The University of Arizona on behalf of the Arizona university system; Istituto Nazionale di Astrofisica, Italy; LBT Beteiligungsgesellschaft, Germany, representing the Max-Planck Society, the Astrophysical Institute Potsdam, and Heidelberg University; The Ohio State University, and The Research Corporation, on behalf of The University of Notre Dame, University of Minnesota and University of Virginia.

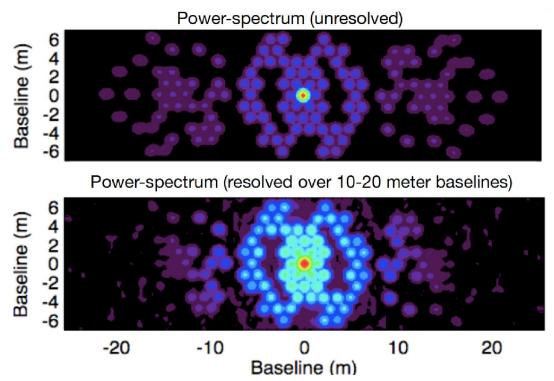


Figure 6. Example of non-redundant aperture masking observation with the LBTI. The figure shows the power spectrum of an unresolved calibrator (top) and a bright, previously imaged, YSO (bottom). The latter is heavily resolved especially on baselines longer than approximately 10m.

# REFERENCES

- [1] P. Hinz, V. Bailey, D. Defrère, E. Downey, J. Hill, and A. Skemer, "Commissioning the LBTI for use as a nulling interferometer and coherent imager," in *Proc. SPIE*, **9146**, July 2014.
- [2] J. Hill, D. Ashby, J. Brynnel, J. Christou, J. Little, D. Summers, C. Veillet, and R. Wagner, "The Large Binocular Telescope: binocular all the time," in *Proc. SPIE*, **9145**, July 2014.
- [3] C. Veillet, J. Brynnel, J. Hill, R. Wagner, D. Ashby, J. Christou, D. Little, and D. Summers, "LBTO's long march to full operation: step 1," in *Proc. SPIE*, **9149**, July 2014.
- [4] S. Esposito, A. Riccardi, F. Quirós-Pacheco, E. Pinna, A. Puglisi, M. Xompero, R. Briguglio, L. Busoni, L. Fini, P. Stefanini, G. Brusa, A. Tozzi, P. Ranfagni, F. Pieralli, J. C. Guerra, C. Arcidiacono, and P. Salinari, "Laboratory characterization and performance of the high-order adaptive optics system for the Large Binocular Telescope," Appl. Opt. 49, p. G174, Nov. 2010.
- [5] V. P. Bailey, P. M. Hinz, A. T. Puglisi, S. Esposito, V. Vaitheeswaran, A. J. Skemer, D. Defrère, A. Vaz, and J. M. Leisenring, "Large binocular telescope interferometer adaptive optics: on-sky performance and lessons learned," in Society of Photo-Optical Instrumentation Engineers (SPIE) Conference Series, Society of Photo-Optical Instrumentation Engineers (SPIE) Conference Series 9148, p. 3, July 2014.
- [6] S. Esposito, A. Riccardi, E. Pinna, A. T. Puglisi, F. Quirós-Pacheco, C. Arcidiacono, M. Xompero, R. Briguglio, L. Busoni, L. Fini, J. Argomedo, A. Gherardi, G. Agapito, G. Brusa, D. L. Miller, J. C. Guerra Ramon, K. Boutsia, and P. Stefanini, "Natural guide star adaptive optics systems at LBT: FLAO commissioning and science operations status," in Society of Photo-Optical Instrumentation Engineers (SPIE) Conference Series, Society of Photo-Optical Instrumentation Engineers (SPIE) Conference Series 8447, July 2012.
- [7] A. J. Skemer, P. Hinz, S. Esposito, M. F. Skrutskie, D. Defrère, D., V. Bailey, J. Leisenring, D. Apai, B. Biller, M. Bonnefoy, W. Brandner, E. Buenzli, L. Close, J. Crepp, R. J. De Rosa, S. Desidera, J. Eisner, J. Fortney, T. Henning, K.-H. Hofmann, T. Kopytova, A.-L. Maire, J. R. Males, R. Millan-Gabet,

- K. Morzinski, A. Oza, J. Patience, A. Rajan, G. Rieke, D. Schertl, J. Schlieder, K. Su, A. Vaz, K. Ward-Duong, G. Weigelt, C. E. Woodward, and N. Zimmerman, "High contrast imaging at the lbt: the leech exoplanet imaging survey," 2014.
- [8] M. F. Skrutskie, T. Jones, P. Hinz, P. Garnavich, J. Wilson, M. Nelson, E. Solheid, O. Durney, W. Hoffmann, V. Vaitheeswaran, T. McMahon, J. Leisenring, and A. Wong, "The Large Binocular Telescope mid-infrared camera (LMIRcam): final design and status," in Society of Photo-Optical Instrumentation Engineers (SPIE) Conference Series, Society of Photo-Optical Instrumentation Engineers (SPIE) Conference Series 7735, p. 3, July 2010.
- [9] J. M. Leisenring, M. F. Skrutskie, P. M. Hinz, A. Skemer, V. Bailey, J. Eisner, P. Garnavich, W. F. Hoffmann, T. Jones, M. Kenworthy, P. Kuzmenko, M. Meyer, M. Nelson, T. J. Rodigas, J. C. Wilson, and V. Vaitheeswaran, "On-sky operations and performance of LMIRcam at the Large Binocular Telescope," in Society of Photo-Optical Instrumentation Engineers (SPIE) Conference Series, Society of Photo-Optical Instrumentation Engineers (SPIE) Conference Series 8446, p. 4, Sept. 2012.
- [10] P. J. Kuzmenko, S. L. Little, L. M. Little, J. C. Wilson, M. F. Skrutskie, P. M. Hinz, J. M. Leisenring, and O. Durney, "Fabrication and testing of germanium grisms for LMIRcam," in Society of Photo-Optical Instrumentation Engineers (SPIE) Conference Series, Society of Photo-Optical Instrumentation Engineers (SPIE) Conference Series 8450, p. 3, Sept. 2012.
- [11] M. A. Kenworthy, P. M. Hinz, J. L. Codona, J. C. Wilson, M. F. Skrutskie, and E. Solheid, "Developing achromatic coronagraphic optics for LMIRCam and the LBT," in *Society of Photo-Optical Instrumentation Engineers (SPIE) Conference Series*, *Society of Photo-Optical Instrumentation Engineers (SPIE) Conference Series* 7734, p. 2, July 2010.
- [12] W. F. Hoffmann, P. M. Hinz, D. Defrère, J. M. Leisenring, A. J. Skemer, P. A. Arbo, M. Montoya, and B. Mennesson, "Operation and performance of the mid-infrared camera, NOMIC, on the Large Binocular Telescope," in Society of Photo-Optical Instrumentation Engineers (SPIE) Conference Series, Society of Photo-Optical Instrumentation Engineers (SPIE) Conference Series 9147, p. 1, July 2014.
- [13] D. Defrère, P. Hinz, A. Skemer, P. Arbo, V. Bailey, G. Brusa, T. Connors, E. Downey, O. Durney, J. Eisner, P. Grenz, B. Hoffmann, J. Hill, J. Leisenring, T. McMahon, M. Mennesson, R. Millan-Gabet, M. Montoya, M. Nash, M. Skrutskie, R. Sosa, and V. Vaitheeswaran, "Update on the LBTI: a versatile high-contrast and high-resolution infrared imager for a 23-m telescope," in *Improving the Performances of Current Optical Interferometers and Future Designs*, L. Arnold, H. Le Coroller, and J. Surdej, eds., pp. 37–44, Apr. 2014.
- [14] A. J. Skemer, P. M. Hinz, S. Esposito, A. Burrows, J. Leisenring, M. Skrutskie, S. Desidera, D. Mesa, C. Arcidiacono, F. Mannucci, T. J. Rodigas, L. Close, D. McCarthy, C. Kulesa, G. Agapito, D. Apai, J. Argomedo, V. Bailey, K. Boutsia, R. Briguglio, G. Brusa, L. Busoni, R. Claudi, J. Eisner, L. Fini, K. B. Follette, P. Garnavich, R. Gratton, J. C. Guerra, J. M. Hill, W. F. Hoffmann, T. Jones, M. Krejny, J. Males, E. Masciadri, M. R. Meyer, D. L. Miller, K. Morzinski, M. Nelson, E. Pinna, A. Puglisi, S. P. Quanz, F. Quiros-Pacheco, A. Riccardi, P. Stefanini, V. Vaitheeswaran, J. C. Wilson, and M. Xompero, "First Light LBT AO Images of HR 8799 bcde at 1.6 and 3.3 μm: New Discrepancies between Young Planets and Old Brown Dwarfs," ApJ 753, p. 14, July 2012.
- [15] M. Bonnefoy, T. Currie, G.-D. Marleau, J. E. Schlieder, J. Wisniewski, J. Carson, K. R. Covey, T. Henning, B. Biller, P. Hinz, H. Klahr, A. N. Marsh Boyer, N. Zimmerman, M. Janson, M. McElwain, C. Mordasini, A. Skemer, V. Bailey, D. Defrère, C. Thalmann, M. Skrutskie, F. Allard, D. Homeier, M. Tamura, M. Feldt, A. Cumming, C. Grady, W. Brandner, C. Helling, S. Witte, P. Hauschildt, R. Kandori, M. Kuzuhara, M. Fukagawa, J. Kwon, T. Kudo, J. Hashimoto, N. Kusakabe, L. Abe, T. Brandt, S. Egner, O. Guyon, Y. Hayano, M. Hayashi, S. Hayashi, K. Hodapp, M. Ishii, M. Iye, G. Knapp, T. Matsuo, K. Mede, M. Miyama, J.-I. Morino, A. Moro-Martin, T. Nishimura, T. Pyo, E. Serabyn, T. Suenaga, H. Suto, R. Suzuki, Takahashi, M. Takami, N. Takato, H. Terada, D. Tomono, E. Turner, M. Watanabe, T. Yamada, H. Takami, and T. Usuda, "Characterization of the gaseous companion κ Andromedae b. New Keck and LBTI high-contrast observations," A&A 562, p. A111, Feb. 2014.
- [16] J. E. Schlieder, M. Bonnefoy, T. M. Herbst, S. Lépine, E. Berger, T. Henning, A. Skemer, G. Chauvin, E. Rice, B. Biller, J. H. V. Girard, A.-M. Lagrange, P. Hinz, D. Defrère, C. Bergfors, W. Brandner, S. Lacour, M. Skrutskie, and J. Leisenring, "Characterization of the Benchmark Binary NLTT 33370," ApJ 783, p. 27, Mar. 2014.

- [17] A.-L. Maire, A. J. Skemer, P. M. Hinz, S. Desidera, S. Esposito, R. Gratton, F. Marzari, M. F. Skrutskie, B. A. Biller, D. Defrère, V. P. Bailey, J. M. Leisenring, D. Apai, M. Bonnefoy, W. Brandner, E. Buenzli, R. U. Claudi, L. M. Close, J. R. Crepp, R. J. De Rosa, J. A. Eisner, J. J. Fortney, T. Henning, K.-H. Hofmann, T. G. Kopytova, J. R. Males, D. Mesa, K. M. Morzinski, A. Oza, J. Patience, E. Pinna, A. Rajan, D. Schertl, J. E. Schlieder, K. Y. L. Su, A. Vaz, K. Ward-Duong, G. Weigelt, and C. E. Woodward, "The LEECH Exoplanet Imaging Survey. Further constraints on the planet architecture of the HR 8799 system," A&A 576, p. A133, Apr. 2015.
- [18] I. Baraffe, G. Chabrier, F. Allard, and P. H. Hauschildt, "Evolutionary models for solar metallicity low-mass stars: mass-magnitude relationships and color-magnitude diagrams," A&A 337, pp. 403–412, Sept. 1998.
- [19] A. J. Skemer, M. S. Marley, P. M. Hinz, K. M. Morzinski, M. F. Skrutskie, J. M. Leisenring, L. M. Close, D. Saumon, V. P. Bailey, R. Briguglio, D. Defrere, S. Esposito, K. B. Follette, J. M. Hill, J. R. Males, A. Puglisi, T. J. Rodigas, and M. Xompero, "Directly Imaged L-T Transition Exoplanets in the Mid-infrared," ApJ 792, p. 17, Sept. 2014.
- [20] A. Roberge, C. H. Chen, R. Millan-Gabet, A. J. Weinberger, P. M. Hinz, K. R. Stapelfeldt, O. Absil, M. J. Kuchner, and G. Bryden, "The Exozodiacal Dust Problem for Direct Observations of Exo-Earths," PASP 124, pp. 799–808, Aug. 2012.
- [21] P. Hinz, "The Hunt for Observable Signatures of Terrestrial Planetary Systems (HOSTS): LBTI's Zodiacal Dust Survey," in American Astronomical Society Meeting Abstracts 221, American Astronomical Society Meeting Abstracts 221, p. 403.06, Jan. 2013.
- [22] W. Danchi, V. Bailey, G. Bryden, D. Defrère, C. Haniff, P. Hinz, G. Kennedy, B. Mennesson, R. Millan-Gabet, G. Rieke, A. Roberge, G. Serabyn, A. Skemer, K. Stapelfeldt, A. Weinberger, and W. M., "The LBTI hunt for observable signatures of terrestrial planetary systems: a key NASA science program on the road to exoplanet imaging missions," in *Proc. SPIE*, 9146, July 2014.
- [23] D. Defrère, O. Absil, R. den Hartog, C. Hanot, and C. Stark, "Nulling interferometry: impact of exozodiacal clouds on the performance of future life-finding space missions," A&A 509, pp. A9+, Jan. 2010.
- [24] G. M. Kennedy and M. C. Wyatt, "The bright end of the exo-Zodi luminosity function: disc evolution and implications for exo-Earth detectability," MNRAS 433, pp. 2334–2356, Aug. 2013.
- [25] R. Millan-Gabet, E. Serabyn, B. Mennesson, W. A. Traub, R. K. Barry, W. C. Danchi, M. Kuchner, C. C. Stark, S. Ragland, M. Hrynevych, J. Woillez, K. Stapelfeldt, G. Bryden, M. M. Colavita, and A. J. Booth, "Exozodiacal Dust Levels for Nearby Main-sequence Stars: A Survey with the Keck Interferometer Nuller," ApJ 734, pp. 67–+, June 2011.
- [26] B. Mennesson, R. Millan-Gabet, E. Serabyn, M. M. Colavita, O. Absil, G. Bryden, M. Wyatt, W. Danchi, D. Defrère, O. Doré, P. Hinz, M. Kuchner, S. Ragland, N. Scott, K. Stapelfeldt, W. Traub, and J. Woillez, "Constraining the Exozodiacal Luminosity Function of Main-sequence Stars: Complete Results from the Keck Nuller Mid-infrared Surveys," ApJ 797, p. 119, Dec. 2014.
- [27] D. Defrère, P. M. Hinz, A. J. Skemer, G. M. Kennedy, V. P. Bailey, W. F. Hoffmann, B. Mennesson, R. Millan-Gabet, W. C. Danchi, O. Absil, P. Arbo, C. Beichman, G. Brusa, G. Bryden, E. C. Downey, O. Durney, S. Esposito, A. Gaspar, P. Grenz, C. Haniff, J. M. Hill, J. Lebreton, J. M. Leisenring, J. R. Males, L. Marion, T. J. McMahon, M. Montoya, K. M. Morzinski, E. Pinna, A. Puglisi, G. Rieke, A. Roberge, E. Serabyn, R. Sosa, K. Stapeldfeldt, K. Su, V. Vaitheeswaran, A. Vaz, A. J. Weinberger, and M. C. Wyatt, "First-light LBT Nulling Interferometric Observations: Warm Exozodiacal Dust Resolved within a Few AU of η Crv," ApJ 799, p. 42, Jan. 2015.
- [28] D. Defrère, P. Hinz, E. Downey, D. Ashby, V. Bailey, G. Brusa, J. Christou, W. C. Danchi, P. Grenz, J. M. Hill, W. F. Hoffmann, J. Leisenring, J. Lozi, T. McMahon, B. Mennesson, R. Millan-Gabet, M. Montoya, K. Powell, A. Skemer, V. Vaitheeswaran, A. Vaz, and C. Veillet, "Co-phasing the Large Binocular Telescope: status and performance of LBTI/PHASECam," in Society of Photo-Optical Instrumentation Engineers (SPIE) Conference Series, Society of Photo-Optical Instrumentation Engineers (SPIE) Conference Series 9146, p. 9, July 2014.
- [29] C. Hanot, B. Mennesson, S. Martin, K. Liewer, F. Loya, D. Mawet, P. Riaud, O. Absil, and E. Serabyn, "Improving Interferometric Null Depth Measurements using Statistical Distributions: Theory and First Results with the Palomar Fiber Nuller," ApJ 729, p. 110, Mar. 2011.

- [30] B. Mennesson, E. Serabyn, C. Hanot, K. Liewer, and D. Mawet, "NEW CONSTRAINTS ON COMPANIONS AND DUST WITHIN A FEW AU OF VEGA," *ApJ* **736**, p. L, June 2011.
- [31] G. M. Kennedy, M. C. Wyatt, V. Bailey, G. Bryden, W. C. Danchi, D. Defrère, C. Haniff, P. M. Hinz, J. Lebreton, B. Mennesson, R. Millan-Gabet, F. Morales, O. Panić, G. H. Rieke, A. Roberge, E. Serabyn, A. Shannon, A. J. Skemer, K. R. Stapelfeldt, K. Y. L. Su, and A. J. Weinberger, "Exo-zodi Modeling for the Large Binocular Telescope Interferometer," ApJS 216, p. 23, Feb. 2015.
- [32] A. J. Weinberger, G. Bryden, G. M. Kennedy, A. Roberge, D. Defrère, P. M. Hinz, R. Millan-Gabet, G. Rieke, V. P. Bailey, W. C. Danchi, C. Haniff, B. Mennesson, E. Serabyn, A. J. Skemer, K. R. Stapelfeldt, and M. C. Wyatt, "Target Selection for the LBTI Exozodi Key Science Program," ApJS 216, p. 24, Feb. 2015.
- [33] J. Leisenring, P. Hinz, M. Skrutskie, A. Skemer, C. Woodward, C. Veillet, C. Arcidiacono, V. Bailey, M. Bertero, P. Boccacci, A. Conrad, D. Defrère, K. de Kleer, I. de Pater, J. Hill, L. Kaltenegger, A. La Camera, M. Nelson, D. Schertl, J. Spencer, G. Weigelt, and J. Wilson, "Fizeau interferometry of Io volcanism with LBTI/LMIRcam," in *Proc. SPIE*, 9146, July 2014.
- [34] A. Conrad, K. de Kleer, J. Leisenring, A. La Camera, C. Arcidiacono, M. Bertero, P. Boccacci, D. Defrère, I. de Pater, P. Hinz, K.-H. Hofmann, M. Kürster, J. Rathbun, D. Schertl, A. Skemer, M. Skrutskie, J. Spencer, C. Veillet, G. Weigelt, and C. E. Woodward, "Spatially Resolved M-band Emission from Io's Loki Patera: Fizeau Imaging at the 22.8 m LBT," AJ 149, p. 175, May 2015.
- [35] O. Absil, D. Mawet, C. Delacroix, P. Forsberg, M. Karlsson, S. Habraken, J. Surdej, P. Absil, B. Carlomagno, V. Christaens, D. Defrère, C. Gomez, A. Jolivet, L. Marion, J. Milli, P. Piron, E. Catalan, and M. Van Droogenbroeck, "The VORTEX project: first results and perspectives," in *Proc. SPIE*, 9148, 2014.
- [36] A. Vigan, C. Moutou, M. Langlois, F. Allard, A. Boccaletti, M. Carbillet, D. Mouillet, and I. Smith, "Photometric characterization of exoplanets using angular and spectral differential imaging," MNRAS 407, pp. 71–82, Sept. 2010.
- [37] A. J. Skemer, P. Hinz, M. Montoya, M. F. Skrutskie, J. Leisenring, O. Durney, C. E. Woodward, J. Wilson, M. Nelson, V. Bailey, D. Defrere, and J. Stone, "First Light with ALES: A 2-5 Micron Adaptive Optics Integral Field Spectrograph for the LBT," ArXiv e-prints, Aug. 2015.