Measurement of the form factors in the decay $D^+ \rightarrow \omega e^+ \nu_e$ and search for the decay $D^+ \to \phi e^+ \nu_e$

M. Ablikim¹, M. N. Achasov^{9,f}, X. C. Ai¹, O. Albayrak⁵, M. Albrecht⁴, D. J. Ambrose⁴⁴, A. Amoroso^{49A,49C}, F. F. An¹, Q. An^{46,a}, J. Z. Bai¹, R. Baldini Ferroli^{20A}, Y. Ban³¹, D. W. Bennett¹⁹, J. V. Bennett⁵, M. Bertani^{20A}, D. Bettoni^{21A}, J. M. Bian⁴³, F. Bianchi^{49A,49C}, E. Boger^{23,d}, I. Boyko²³, R. A. Briere⁵, H. Cai⁵¹, X. Cai^{1,a}, O. Cakir^{40,A,}, A. Calcaterra^{20A}, G. F. Cao¹, S. A. Cetin^{40B}, J. F. Chang^{1,a}, G. Chelkov^{23,d,e}, G. Chen^{1,}, H. S. Chen¹, H. Y. Chen², J. C. Chen¹, M. L. Chen^{1,a}, S. J. Chen²⁹, X. Chen^{1,a}, G. Chelkov^{23,d,e}, G. Chen^{1,a}, H. P. Cheng¹⁷, X. K. Chu³¹, G. Cibinetto^{21A}, H. L. Dai^{1,a}, J. P. Dai³⁴, A. Dbeyssi¹⁴, D. Dedovich²³, Z. Y. Deng¹, A. Denig²², I. Denysenko²³, M. Destefanis^{49A,49C}, F. Ded Mori^{49A,49C}, Y. Ding²⁷, C. Dong³⁰, J. Dong^{1,a}, L. Y. Dong¹, M. Y. Dong^{1,a}, S. X. Du⁵³, P. F. Duan¹, E. E. Eren^{40B}, J. Z. Fan³⁹, J. Fang^{1,a}, S. S. Fang¹, X. Fang^{46,a}, Y. Fang⁴, L. Fava^{49B,40C}, F. Feldbauer²², G. Felici^{20A}, C. Q. Feng^{46,a}, E. Fioravanti^{21A}, M. Fritsch^{14,22}, C. D. Fu¹, Q. Gao¹, X. Y. Gao², Y. Gao³⁹, Z. Gao^{46,a}, I. Garzia^{21A}, K. Goetzen¹⁰, W. X. Gong^{1,a}, W. Gradl²², M. Greco^{49A,49C}, M. H. Gu^{1,a}, Y. T. Gu¹², Y. H. Guan¹, A. Q. Guo¹, L. B. Guo²⁸, Y. Guo¹, Y. P. Guo²², Z. Haddadi²⁵, A. Hafner²², S. Han⁵¹, X. Q. Hao¹⁵, F. A. Harris⁴², K. L. He¹, X. Q. He⁴⁵, T. Held⁴, Y. K. Heng^{1,a}, Z. L. Hou¹, C. Hu²⁸, H. M. Hu¹, J. F. Hu^{49A,49C}, T. H.^{1,a}, Y. Hu¹, G. M. Huang⁶, G. S. Huang⁶¹, X. S. Jiang^{1a}, X. Y. Jiang³⁰, J. B. Jiao³³, Z. Jiao⁴⁷, D. P. Ji³⁰, X. B. Ji¹, X. L. Ji^{1,a}, L. W. Jiang⁵¹, X. S. Jiang^{1a}, X. Y. Jiang³⁰, J. B. Jiao³³, Z. Jiao⁴⁷, D. P. Ji³⁰, X. B. Ji¹, X. L. Ji^{1,a}, B. Kloss²², O. B. Kolcu^{40B,i}, B. Kopf⁴, M. Kornicer⁴², W. Kithn²⁴, A. Kuztsyuk²⁵, B. C. Ko⁵, P. Klese²², R. Kliemt¹⁴, B. Kloss²², C. Li³⁰, Cheng Li^{46,a}, D. M. Li³³, F Y. J. Mao', Z. P. Mao', S. Marcello^{10,11,00'}, J. G. Messchendorp^{2,e}, J. Min⁽ⁿ⁾, R. E. Mitchell¹⁰, X. H. Mo⁽ⁿ⁾, Y. J. Mo^(*),
C. Morales Morales¹⁴, K. Moriya¹⁹, N. Yu. Muchnoi^{9,f}, H. Muramatsu⁴³, Y. Nefedov²³, F. Nerling¹⁴, I. B. Nikolaev^{9,f},
Z. Ning^{1,a}, S. Nisar⁸, S. L. Niu^{1,a}, X. Y. Niu¹, S. L. Olsen³², Q. Ouyang^{1,a}, S. Pacetti^{20B}, P. Patteri^{20A}, M. Pelizaeus⁴,
H. P. Peng^{46,a}, K. Peters¹⁰, J. Pettersson⁵⁰, J. L. Ping²⁸, R. G. Ping¹, R. Poling⁴³, V. Prasad¹, M. Qi²⁹, S. Qian^{1,a},
C. F. Qiao⁴¹, L. Q. Qin³³, N. Qin⁵¹, X. S. Qin¹, Z. H. Qin^{1,a}, J. F. Qiu¹, K. H. Rashid⁴⁸, C. F. Redmer²², M. Ripka²²,
G. Rong¹, Ch. Rosner¹⁴, X. D. Ruan¹², V. Santoro^{21A}, A. Sarantsev^{23,g}, M. Savrié^{21B}, K. Schoenning⁵⁰, S. Schumann²² W. Shan³¹, M. Shao^{46,a}, C. P. Shen², P. X. Shen³⁰, X. Y. Shen¹, H. Y. Sheng¹, W. M. Song¹, X. Y. Song¹, S. Sosio^{49A,49C} S. Spataro^{49A,49C}, G. X. Sun¹, J. F. Sun¹⁵, S. S. Sun¹, Y. J. Sun^{46,a}, Y. Z. Sun¹, Z. J. Sun^{1,a}, Z. T. Sun⁹, C. J. Tang³⁶, X. Tang¹, I. Tapan^{40C}, E. H. Thorndike⁴⁴, M. Tiemens²⁵, M. Ullrich²⁴, I. Uman^{40B}, G. S. Varner⁴², B. Wang³⁰, D. Wang³¹, X. Tang¹, I. Tapan^{40C}, E. H. Thorndik⁴⁴, M. Tiemens²⁵, M. Ullrich²⁴, I. Uman^{40B}, G. S. Varner⁴², B. Wang³⁰, D. Wang³¹, D. Y. Wang³¹, K. Wang^{1,a}, L. L. Wang¹, L. S. Wang¹, M. Wang³³, P. Wang¹, P. L. Wang¹, S. G. Wang³¹, W. Wang^{1,c}, X. F. Wang³⁹, Y. D. Wang¹⁴, Y. F. Wang^{1,a}, Y. Q. Wang²², Z. Wang^{1,a}, Z. G. Wang^{1,a}, Z. H. Wang^{46,a}, Z. Y. Wang¹, T. Weber²², D. H. Wei¹¹, J. B. Wei³¹, P. Weidenkaff²², S. P. Wen¹, U. Wiedner⁴, M. Wolke⁵⁰, L. H. Wu¹, Z. Wu^{1,a}, L. G. Xia³⁹, Y. Xia¹⁸, D. Xiao¹, H. Xiao⁴⁷, Z. J. Xiao²⁸, Y. G. Xie^{1,a}, Q. L. Xiu^{1,a}, G. F. Xu¹, L. Xu¹, Q. J. Xu¹³, X. P. Xu³⁷, L. Yan^{46,a}, W. B. Yan^{46,a}, W. C. Yan^{46,a}, Y. H. Yan¹⁸, H. J. Yang³⁴, H. X. Yang¹, L. Yang⁵¹, Y. Yang⁶,
 Y. X. Yang¹¹, M. Ye^{1,a}, M. H. Ye⁷, J. H. Yin¹, B. X. Yu^{1,a}, C. X. Yu³⁰, J. S. Yu²⁶, C. Z. Yuan¹, W. L. Yuan²⁹, Y. Yuan¹, A. Yuncu^{40B,c}, A. A. Zafar⁴⁸, A. Zallo^{20A}, Y. Zeng¹⁸, B. X. Zhang¹, B. Y. Zhang^{1,a}, C. Zhang²⁹, C. C. Zhang¹, D. H. Zhang³, H. H. Zhang³⁸, H. Y. Zhang^{1,a}, J. J. Zhang¹, J. L. Zhang¹, J. Q. Zhang^{1,a}, J. Y. Zhang^{1,a}, J. Y. Zhang^{1,a}, J. Z. Zhang¹, K. Zhang^{1,a}, L. Zhang^{1,a}, J. Y. Zhang³, Y. Zhang³, Y. Xuang^{4,a}, Y. H. Zhang^{1,a}, C. Zhang^{2,a}, G. C. Zhang^{1,a}, J. Y. Zhang¹, J. Z. Zhang¹, K. Zhang^{1,a}, L. Zhang^{1,a}, J. J. Zhang^{1,a}, J. J. Zhang¹, J. Q. Zhang^{1,a}, T. T. Zhang^{46,a}, Yu Zhang⁴, Z. H. Zhang⁶, Z. P. Zhang^{46,a}, X. Y. Zhang⁵¹, G. Zhao^{1,a}, Y. Zhang^{1,a}, J. Y. Zhang^{1,a}, J. Z. Zhang⁴, K. Zhang^{4,a}, K. Zhang⁵¹, G. Zhao⁵³, T. C. Zhao^{1,a}, J. Z. Zhao^{1,a}, Lei Zhao^{46,a}, Ling Zhao¹, M. G. Zhao³⁰, Q. Zhao¹, Q. W. Zhao⁵, S. T. C. Zhao³, Y. H. Zhao²⁸, L. Zhou^{1,a}, X. Zhou^{46,a}, M. G. Zhao³⁰, B. Zheng⁴⁷, J. P. Zheng^{1,a}, W. J. Zheng³, Y. H. Zheng⁴¹, B. Zhoug²⁸, L. Zhou^{4,a}, X. Zhou⁵¹, X. K. Zhou^{46,a}, X. R. Zhou^{46,a}, X. Y. Zhou¹, K. Zhu^{1,a}, S. Zhu^{1,a}, S. Zhu

(BESIII Collaboration)

¹ Institute of High Energy Physics, Beijing 100049, People's Republic of China

² Beihang University, Beijing 100191, People's Republic of China

³ Beijing Institute of Petrochemical Technology, Beijing 102617, People's Republic of China

⁴ Bochum Ruhr-University, D-44780 Bochum, Germany

⁵ Carnegie Mellon University, Pittsburgh, Pennsylvania 15213, USA

⁶ Central China Normal University, Wuhan 430079, People's Republic of China

⁷ China Center of Advanced Science and Technology, Beijing 100190, People's Republic of China

⁸ COMSATS Institute of Information Technology, Lahore, Defence Road, Off Raiwind Road, 54000 Lahore, Pakistan

⁹ G.I. Budker Institute of Nuclear Physics SB RAS (BINP), Novosibirsk 630090, Russia

GSI Helmholtzcentre for Heavy Ion Research GmbH, D-64291 Darmstadt, Germany

¹¹ Guangxi Normal University, Guilin 541004, People's Republic of China

¹² GuangXi University, Nanning 530004, People's Republic of China

¹³ Hangzhou Normal University, Hangzhou 310036, People's Republic of China

¹⁴ Helmholtz Institute Mainz, Johann-Joachim-Becher-Weg 45, D-55099 Mainz, Germany

¹⁵ Henan Normal University, Xinxiang 453007, People's Republic of China

¹⁶ Henan University of Science and Technology, Luoyang 471003, People's Republic of China

¹⁷ Huangshan College, Huangshan 245000, People's Republic of China

¹⁸ Hunan University, Changsha 410082, People's Republic of China

¹⁹ Indiana University, Bloomington, Indiana 47405, USA

²⁰ (A)INFN Laboratori Nazionali di Frascati, I-00044, Frascati, Italy; (B)INFN and University of Perugia, I-06100, Perugia,

Italy

21(A)INFN Sezione di Ferrara, I-44122, Ferrara, Italy; (B)University of Ferrara, I-44122, Ferrara, Italy

²² Johannes Gutenberg University of Mainz, Johann-Joachim-Becher-Weg 45, D-55099 Mainz, Germany

²³ Joint Institute for Nuclear Research, 141980 Dubna, Moscow region, Russia

²⁴ Justus Liebig University Giessen, II. Physikalisches Institut, Heinrich-Buff-Ring 16, D-35392 Giessen, Germany
 ²⁵ KVI-CART, University of Groningen, NL-9747 AA Groningen, The Netherlands

²⁶ Lanzhou University, Lanzhou 730000, People's Republic of China

²⁷ Liaoning University, Shenyang 110036, People's Republic of China

²⁸ Nanjing Normal University, Nanjing 210023, People's Republic of China

²⁹ Nanjing University, Nanjing 210093, People's Republic of China

³⁰ Nankai University, Tianjin 300071, People's Republic of China

³¹ Peking University, Beijing 100871, People's Republic of China

³² Seoul National University, Seoul, 151-747 Korea

³³ Shandong University, Jinan 250100, People's Republic of China

³⁴ Shanghai Jiao Tong University, Shanghai 200240, People's Republic of China

³⁵ Shanxi University, Taiyuan 030006, People's Republic of China

³⁶ Sichuan University, Chengdu 610064, People's Republic of China

³⁷ Soochow University, Suzhou 215006, People's Republic of China

³⁸ Sun Yat-Sen University, Guangzhou 510275, People's Republic of China

³⁹ Tsinghua University, Beijing 100084, People's Republic of China

⁴⁰ (A)Istanbul Aydin University, 34295 Sefakoy, Istanbul, Turkey; (B)Dogus University, 34722 Istanbul, Turkey; (C)Uludag

University, 16059 Bursa, Turkey

⁴¹ University of Chinese Academy of Sciences, Beijing 100049, People's Republic of China

⁴² University of Hawaii, Honolulu, Hawaii 96822, USA

⁴³ University of Minnesota, Minneapolis, Minnesota 55455, USA

⁴⁴ University of Rochester, Rochester, New York 14627, USA

⁴⁵ University of Science and Technology Liaoning, Anshan 114051, People's Republic of China

⁴⁶ University of Science and Technology of China, Hefei 230026, People's Republic of China

⁴⁷ University of South China, Hengyang 421001, People's Republic of China

¹⁸ University of the Punjab, Lahore-54590, Pakistan

⁴⁹ (A) University of Turin, I-10125, Turin, Italy; (B) University of Eastern Piedmont, I-15121, Alessandria, Italy; (C) INFN,

I-10125, Turin, Italy

⁵⁰ Uppsala University, Box 516, SE-75120 Uppsala, Sweden

⁵¹ Wuhan University, Wuhan 430072, People's Republic of China

⁵² Zhejiang University, Hangzhou 310027, People's Republic of China

⁵³ Zhengzhou University, Zhengzhou 450001, People's Republic of China

^a Also at State Key Laboratory of Particle Detection and Electronics, Beijing 100049, Hefei 230026, People's Republic of

China

^b Also at Ankara University,06100 Tandogan, Ankara, Turkey

^c Also at Bogazici University, 34342 Istanbul, Turkey

^d Also at the Moscow Institute of Physics and Technology, Moscow 141700, Russia

^e Also at the Functional Electronics Laboratory, Tomsk State University, Tomsk, 634050, Russia

^f Also at the Novosibirsk State University, Novosibirsk, 630090, Russia

^g Also at the NRC "Kurchatov Institute", PNPI, 188300, Gatchina, Russia

^h Also at University of Texas at Dallas, Richardson, Texas 75083, USA

ⁱ Also at Istanbul Arel University, 34295 Istanbul, Turkey

(Dated: October 9, 2018)

Using 2.92 fb^{-1} of electron-positron annihilation data collected at a center-of-mass energy of $\sqrt{s} = 3.773$ GeV with the BESIII detector, we present an improved measurement of the branching fraction $\mathcal{B}(D^+ \to \omega e^+ \nu_e) = (1.63 \pm 0.11 \pm 0.08) \times 10^{-3}$. The parameters defining the corresponding hadronic form factor ratios at zero momentum transfer are determined for the first time; we measure them to be $r_V = 1.24 \pm 0.09 \pm 0.06$ and $r_2 = 1.06 \pm 0.15 \pm 0.05$. The first and second uncertainties are

statistical and systematic, respectively. We also search for the decay $D^+ \to \phi e^+ \nu_e$. An improved upper limit $\mathcal{B}(D^+ \to \phi e^+ \nu_e) < 1.3 \times 10^{-5}$ is set at 90% confidence level.

PACS numbers: 13.20.Fc,14.40.Lb

Charm semileptonic decays have been studied in detail because they provide essential inputs of the magnitudes of the Cabibbo-Kobayashi-Maskawa (CKM) elements $|V_{cd}|$ and $|V_{cs}|$ [1, 2], and a stringent test of the strong interaction effects in the decay amplitude. These effects of the strong interaction in the hadronic current are parameterized by form factors that are calculable, for example, by lattice QCD and QCD sum rules. The couplings $|V_{cs}|$ and $|V_{cd}|$ are tightly constrained by the unitarity of the CKM matrix. Therefore, measurements of charm semileptonic decay rates and form factors rigorously test theoretical predictions. Both high-statistics and rare modes should be studied for a comprehensive understanding of charm semileptonic decays.

For $D \to V \ell \nu$ transitions (where V refers to a vector meson), the form factors have been studied in the decays $D^+ \to \overline{K}^{*0} e^+ \nu_e$ [3] and $D^+ \to \rho^0 e^+ \nu_e$ [4]. The decay $D^+ \to \omega e^+ \nu_e$ was first observed by the CLEO-c experiment, while the corresponding form factors have not yet been measured due to limited statistics [4]. The decay $D^+ \to \omega e^+ \nu_e$ can proceed through the tree-level diagram shown in Fig. 1. Its transition rate depends on the charm-to-down-quark coupling $|V_{cd}|$, which is precisely known from unitarity of the CKM matrix. Neglecting the lepton mass, three dominant form factors contribute to the decay rate: two axial (A_1, A_2) and one vector (V)form factor, which are functions of the square of the invariant mass of the lepton-neutrino system q^2 .

The decay $D^+ \to \phi e^+ \nu_e$ has not yet been observed. The most recent experimental search was performed by the CLEO Collaboration in 2011 with a sample of an integrated luminosity of 818 pb⁻¹ collected at the $\psi(3770)$ resonance. The upper limit of the decay rate was set to be 9.0×10^{-5} at the 90% confidence level (C.L.) [5]. Since the valence quarks $s\bar{s}$ of the ϕ meson are distinct from those of the D meson (cd), this process cannot occur in the absence of ω - ϕ mixing or a non-perturbative "weak annihilation" (WA) contribution as shown in Fig. 2 [6, 7]. A measurement of the branching fraction can discriminate which process is dominant. For example, a study of the ratio of $D_s^+ \to \omega e^+ \nu_e$ and $D_s^+ \to \phi e^+ \nu_e$ [6] concludes that any value of $\mathcal{B}(D_s^+ \to \omega e^+ \nu_e)$ exceeding 2×10^{-4} is unlikely to be attributed to $\omega - \phi$ mixing, and would provide evidence for non-perturbative WA effects [7]. A search for the decay $D^+ \rightarrow \phi e^+ \nu_e$ is helpful, since its dynamics is similar to that of the decay $D_s^+ \to \omega e^+ \nu_e$.

In this paper, we report an improved measurement of $\mathcal{B}(D^+ \to \omega e^+ \nu_e)$ and the first form factor measurement in this decay. Furthermore, an improved upper limit for $\mathcal{B}(D^+ \to \phi e^+ \nu_e)$ is determined. Charge conjugate states are implied throughout this paper. Those decays are studied using a data sample collected with the BESIII detector which corresponds to an integrated luminosity

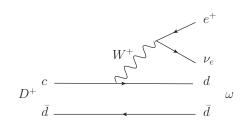


FIG. 1. Feynman diagram representing the tree-level charged current process $D^+ \rightarrow \omega e^+ \nu_e$.

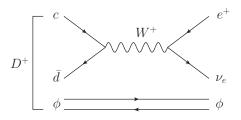


FIG. 2. Feynman diagram representing the WA process $D^+ \to \phi e^+ \nu_e.$

of 2.92 fb⁻¹ at the $\psi(3770)$ resonance [9].

The BESIII detector is a spectrometer located at BEPCII, which is a double-ring e^+e^- collider working at the center-of-mass energy range from 2 to 4.6 GeV. The cylindrical core of the BESIII detector consists of a helium-based multi-layer drift chamber (MDC), a plastic scintillator time-of-flight system (TOF), and a CsI (Tl) electromagnetic calorimeter (EMC), which are all enclosed in a superconducting solenoid magnet providing a 1.0 T magnetic field. The solenoid is supported by an octagonal flux-return voke with modules of resistive plate muon counters interleaved with steel. The momentum resolution for charged particles at 1 GeV/c is 0.5%, and the resolution of the ionization energy loss per unit path-length (dE/dx) is 6%. The EMC measures photon energies with a resolution of 2.5% (5%) at 1 GeV in the barrel (end cap). The time resolution of the TOF is 80 ps in the barrel and 110 ps in the end cap. A detailed description of the BESIII detector is provided in Ref. [10].

The tagging technique for the branching fraction measurements of semileptonic decays was first employed by the Mark-III collaboration [11] and later applied in the studies by CLEO-c [4, 12]. The presence of a $D^+D^$ pair in an event allows a *tag sample* to be defined in which a D^- is reconstructed in one of the following six hadronic decay modes: $K^+\pi^-\pi^-$, $K^+\pi^-\pi^-\pi^0$, $K^0_S\pi^-$, $K^0_S\pi^-\pi^0$, $K^0_S\pi^+\pi^-\pi^-$, and $K^+K^-\pi^-$. A sub-sample is then defined in which a positron and a set of hadrons are required recoiling against the tag D meson, as a signature of a semileptonic decay. The yields of tag and signal are expressed as $N_{\text{tag}}^i = 2N_{D\bar{D}}\mathcal{B}_{\text{tag}}^i\epsilon_{\text{tag}}^i$ and $N_{\text{sig}}^i = 2N_{D\bar{D}}\mathcal{B}_{\text{tag}}^i\mathcal{B}_{\text{sl}}\epsilon_{\text{tag,sl}}^i$, respectively, where $N_{D\bar{D}}$ is the total number of $D\bar{D}$ pairs produced, *i* indicates a tag mode, N_{tag}^i is the number of observed tag events in mode *i*, N_{sig}^i is the number of semileptonic candidates, $\mathcal{B}_{\text{tag}}^i$ is the branching fraction of tag mode *i*, \mathcal{B}_{sl} is the branching fraction of the semileptonic decay, ϵ_{tag}^i is the reconstruction efficiency of a tag mode, and $\epsilon_{\text{tag,sl}}^i$ is the reconstruction efficiency of the semileptonic decay with a tag mode. Thus, \mathcal{B}_{sl} can be expressed as

$$\mathcal{B}_{\rm sl} = \frac{N_{\rm sig}}{\sum_{i} N^{i}_{\rm tag} \epsilon^{i}_{\rm tag, sl} / \epsilon^{i}_{\rm tag}} , \qquad (1)$$

where $N_{\rm sig}$ is the total signal yield in all six tag modes.

Charged tracks are reconstructed using hit information from the MDC. The tracks are required to satisfy $|\cos\theta| < 0.93$, where θ is the polar angle with respect to the beam axis. Tracks (except for K_S^0 daughters) are required to originate from the interaction point (IP), *i.e.* their point of closest approach to the interaction point is required to be ± 10 cm along the beam direction and 1 cm transverse to the beam direction. Charged particle identification (PID) is accomplished by combining the dE/dx and TOF information to form a likelihood \mathcal{L}_i $(i = e/\pi/K)$ for each particle hypothesis. A $K^{\pm}(\pi^{\pm})$ candidate is required to satisfy $\mathcal{L}_K > \mathcal{L}_\pi \ (\mathcal{L}_\pi > \mathcal{L}_K)$. For electrons, we require the track candidate to satisfy $\frac{\mathcal{L}_e}{\mathcal{L}_e + \mathcal{L}_\pi + \mathcal{L}_K} > 0.8$ as well as $E/p \in [0.8, 1.2]$, where E/pis the ratio of the energy deposited in the EMC to the momentum of the track measured in the MDC. In order to take into account the effect of final state radiation and bremsstrahlung, the energy of neutral clusters within 5° of the initial electron direction is assigned to the electron track. The K_S^0 candidates are reconstructed from pairs of oppositely charged tracks, which are assumed to be pions and required to have an invariant mass in the range $m_{\pi^+\pi^-} \in [0.487, 0.511] \text{ GeV}/c^2$. For each pair of tracks, a vertex-constrained fit is performed to ensure that they come from a common vertex.

To identify photon candidates, showers must have minimum energies of 25 MeV in the barrel region ($|\cos \theta| < 0.80$) or 50 MeV in the end cap region ($0.86 < |\cos \theta| < 0.92$). To exclude showers from charged particles, a photon candidate must be separated by at least 20° from any charged track with respect to the IP. A requirement on the EMC timing suppresses electronic noise and energy deposits unrelated to the event. The π^0 candidates are reconstructed from pairs of photon candidates by requiring the invariant di-photon mass to fulfill $m_{\gamma\gamma} \in [0.115, 0.150] \text{ GeV}/c^2$. Candidates with both photons coming from the end cap region are rejected due to poor resolution.

The D^- tag candidates are selected based on two variables: $\Delta E \equiv E_D - E_{\text{beam}}$, the difference between the energy of the D^- tag candidate (E_D) and the

TABLE I. Tag yields of the D^- six hadronic modes and their statistical uncertainties.

Tag mode	$N_{ m tag}^i$
$D^- \to K^+ \pi^- \pi^-$	809425 ± 906
$D^- \to K^+ \pi^- \pi^- \pi^0$	242406 ± 599
$D^- \to K^0_S \pi^-$	100149 ± 321
$D^- \to K^0_S \pi^- \pi^0$	226734 ± 575
$D^- \to K^0_S \pi^+ \pi^- \pi^-$	132683 ± 489
$D^- \to K^+ K^- \pi^-$	70530 ± 325
Total	1581927 ± 1399

beam energy (E_{beam}) , and the beam-constrained mass $M_{\text{bc}} \equiv \sqrt{E_{\text{beam}}^2/c^4 - |\vec{p_D}|^2/c^2}$, where $\vec{p_D}$ is the measured momentum of the D^- candidate. In each event, we accept at most one candidate per tag mode per charge, and the candidate with the smallest $|\Delta E|$ is chosen. The yield of each tag mode is obtained from fits to the M_{bc} distributions [13]. The data sample comprises about 1.6×10^6 reconstructed charged tag candidates (Table I).

Once a D^- tag candidate is identified, we search for an e^+ candidate and an $\omega \to \pi^+ \pi^- \pi^0$ candidate or a $\phi \to K^+ K^-$ candidate recoiling against the tag. If there are multiple ω candidates in an event, only one combination is chosen based on the proximity of the $\pi^+ \pi^- \pi^0$ invariant mass to the nominal ω mass [14]. The invariant mass $m_{\pi^+\pi^-\pi^0} \in [0.700, 0.840] \text{ GeV}/c^2$ and $m_{K^+K^-} \in [1.005, 1.040] \text{ GeV}/c^2$ are required for ω and ϕ candidates, which correspond to three times of the ω (ϕ) mass resolution ($\pm 3\sigma$), respectively. For the decay $D^+ \to \omega e^+ \nu_e$, backgrounds arise mostly from $D^+ \to \overline{K}^{*0} e^+ \nu_e, \overline{K}^{*0} \to K^0_S \pi^0, K^0_S \to \pi^+ \pi^-$ process, and the invariant mass of the charged pions is required to be outside the aforementioned K^0_S mass region. This requirement rejects about 70% of the $D^+ \to \overline{K}^{*0} e^+ \nu_e$ background events.

After tag and semileptonic candidates have been combined, all charged tracks in an event must be accounted for. The total energy of additional photon candidates, besides those used in the tag and semileptonic candidates, is required to be less than 0.250 GeV. Semileptonic decays are identified using the variable $U \equiv E_{\rm miss}$ – $c|\vec{p}_{\rm miss}|$, where $E_{\rm miss}$ and $\vec{p}_{\rm miss}$ are the missing energy and momentum corresponding to the undetected neutrino from the D^+ meson semileptonic decay, which are calculated by $E_{\rm miss} \equiv E_{\rm beam} - E_{\omega(\phi)} - E_e, \ \vec{p}_{\rm miss} \equiv$ $-(\vec{p}_{\text{tag}} + \vec{p}_{\omega(\phi)} + \vec{p}_e)$ in the center-of-mass frame, where $E_{\omega(\phi)}(E_e)$ and $\vec{p}_{\omega(\phi)}(\vec{p}_e)$ are the energy and momentum of the hadron (electron) candidate. To obtain a better Uresolution, the momentum of the tag D^- candidate $\vec{p}_{\rm tag}$ is calculated by $\vec{p}_{tag} = \hat{p}_{tag} [(E_{beam}/c)^2 - M_D^2 c^2]^{1/2} [15],$ where \hat{p}_{tag} is the unit vector in the direction of the tag D^- momentum, and M_D is the world average value of Dmeson mass [14]. The correctly reconstructed semileptonic candidates are expected to peak around zero in the U distribution. A GEANT4-based [16] Monte Carlo (MC)

TABLE II. Tag efficiencies (ϵ_{tag}) and signal efficiencies including a tag ($\epsilon_{tag,sl}$) in percent, as determined by the MC simulation, and their statistical uncertainties.

Tag mode	$\epsilon_{ m tag}$	$\epsilon_{\rm tag,sl}$ (ω)	$\epsilon_{\rm tag,sl} (\phi)$
$D^- \to K^+ \pi^- \pi^-$	51.07 ± 0.02	11.22 ± 0.10	9.04 ± 0.09
$D^- \to K^+ \pi^- \pi^- \pi^0$	25.13 ± 0.02	5.15 ± 0.09	4.38 ± 0.08
$D^- \to K^0_S \pi^-$	54.40 ± 0.05	11.70 ± 0.32	9.69 ± 0.29
$D^- \to K^0_S \pi^- \pi^0$	29.24 ± 0.02	6.13 ± 0.11	5.34 ± 0.10
$D^- \to K^0_S \pi^+ \pi^- \pi^-$	37.61 ± 0.04	7.28 ± 0.18	5.96 ± 0.16
$D^- \to K^+ K^- \pi^-$	41.12 ± 0.06	8.97 ± 0.29	7.63 ± 0.27

simulation is employed, and events are generated with KKMC+EVTGEN [17, 18] to determine the efficiencies in Eq. (1), as shown in Table II. All selection criteria and signal regions are defined using simulated events only.

The yield of the decay $D^+ \to \omega e^+ \nu_e$ is obtained from a fit to the U distribution combining all tag modes, as shown in Fig. 3. The signal shape is described by the shape from the signal MC simulation convoluted with a Gaussian function whose width is left free in the fit to describe the resolution difference between MC and data. The background model consists of two components: peaking and non-peaking backgrounds. Peaking background arises mostly from the decay $D^+ \to \overline{K}^{*0} e^+ \nu_e$, $\overline{K}^{*0} \to K_S^0 \pi^0, K_S^0 \to \pi^+ \pi^-$; its U distribution is modeled with MC simulation. The largest contribution to the nonpeaking backgrounds is from the $D\bar{D}$ process, while the remaining background events are from the non- $D\bar{D}$, $q\bar{q}$, $\tau^+\tau^-$, initial state radiation $\gamma J/\psi$ and $\gamma \psi(2S)$ processes. The non-peaking component is modeled with a smooth shape obtained from MC simulations. In the fit to data, the yield of the peaking background is fixed to the MC expectation, while that of the non-peaking background is left free in the fit. The signal yield is determined by the fit to be $N_{\rm sig} = 491 \pm 32$. The absolute branching fraction of the decay $D^+ \rightarrow \omega e^+ \nu_e$ as listed in Table III is obtained using Eq. (1).

The U distribution for the decay $D^+ \to \phi e^+ \nu_e$ with all tag modes combined is shown in Fig. 4. The signal region is defined as [-0.05, 0.07] GeV, which covers more than 97% of all signal events according to MC simulations. No significant excess of signal events is observed, and there are only 2 events in the signal region. A simulation study indicates that the backgrounds arise mostly from $D^+ \to \phi \pi^+ \pi^0$ and $D^+ \to \phi \pi^+$ processes. The number of background events is estimated to be 4.2 ± 1.5 via large statistics MC samples. The upper limit is calculated by using a frequentist method with unbounded profile likelihood treatment of systematic uncertainties, which is implemented by a C++ class TROLKE in the ROOT framework[19]. The number of the observed events is assumed to follow a Poisson distribution, and the number of background events and the efficiency are assumed to follow Gaussian distributions. The resulting upper limit on $\mathcal{B}(D^+ \to \phi e^+ \nu_e)$ at 90% C.L. is determined to be

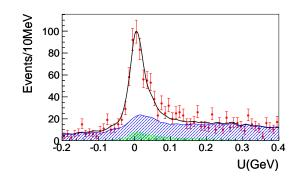


FIG. 3. Fit (solid line) to the U distribution in data (points with error bars) for the semileptonic decay $D^+ \rightarrow \omega e^+ \nu_e$. The total background contribution is shown by the filled curve, while the peaking component is shown by the cross-hatched curve.

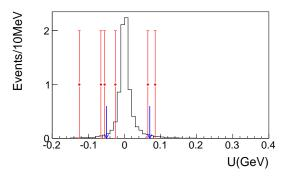


FIG. 4. The U distribution for the semileptonic decay $D^+ \rightarrow \phi e^+ \nu_e$ in data (points with error bars) and signal MC simulation with arbitrary normalization (solid histograms). The arrows show the signal region.

1.3×10^{-5} , as shown in Table III.

With the double tag technique, the branching fraction measurements are insensitive to systematics from the tag side since these are mostly cancelled. For the signal side, the following sources of systematic uncertainty are taken into account, as summarized in Table IV. The uncertainties of tracking and K^{\pm}/π^{\pm} PID efficiencies are well studied by double tagging $D\bar{D}$ hadronic decay events. The uncertainties in e^{\pm} tracking and PID efficiency are estimated with radiative Bhabha events. The uncertainty due to the π^0 reconstruction efficiency is estimated with a control sample $D^0 \to K^- \pi^+ \pi^0$ by the missing mass technique. The uncertainty due to imperfect knowledge of the semileptonic form factors is estimated by varying the form factors in the MC simulation according to the uncertainties on the measured form factor ratios in the decay $D^+ \to \omega e^+ \nu_e$ as discussed below. For the decay $D^+ \to \phi e^+ \nu_e$, the signal MC produces phase-space distributed events, and therefore uses a constant form factor. To evaluate the corresponding systematics, the form

TABLE III. Measured branching fractions in this paper and a comparison to the previous measurements [4, 5]. For the $D^+ \rightarrow \omega e^+ \nu_e$ decay, the first uncertainty is statistical and the second systematic.

Mode	This work	Previous
$\omega e^+ \nu_e$	$(1.63 \pm 0.11 \pm 0.08) \times 10^{-3}$	$(1.82 \pm 0.18 \pm 0.07) \times 10^{-3}$
$\phi e^+ \nu_e$	$< 1.3 \times 10^{-5} (90\%$ C.L.)	$< 9.0 \times 10^{-5} (90\% C.L.)$

factor is varied by a reweighting technique [8]. The world average values of $\mathcal{B}(\omega \to \pi^+\pi^-\pi^0)$ and $\mathcal{B}(\phi \to K^+K^-)$ are (89.2±0.7)% and (48.9±0.5)%, respectively, and their uncertainties are assigned as systematic uncertainties due to the input branching fractions in the MC simulation. The limited MC statistics also leads to a systematic uncertainty. The uncertainties associated with the ω and ϕ mass requirements are estimated using the control samples $D^0 \to \omega K^-\pi^+$ and $D^+ \to \phi \pi^+$, respectively. The K_S^0 rejection leads to an uncertainty on the signal efficiency of the decay $D^+ \to \omega e^+\nu_e$, which is studied by the control sample $D^0 \to \omega K^-\pi^+$. The uncertainty due to the extra shower veto is studied with double hadronic tags. For the decay $D^+ \to \phi e^+\nu_e$, the uncertainty due to the signal window requirement as shown in Fig. 4 is estimated by the control sample $D^+ \to \overline{K}^{*0}e^+\nu_e, \overline{K}^{*0} \to$ $K^-\pi^+$. In the fit to the U distribution in the $D^+ \rightarrow \omega e^+ \nu_e$ decay, the uncertainty due to the parametrisation of the signal shape is estimated by varying the signal shape to a Crystal Ball function [20]. The uncertainty due to the fit range is estimated by varying the fit range. The uncertainty due to the non-peaking background is estimated by modeling this component with a third-order Chebychev function, and the uncertainty associated with the fixed peaking background normalization is estimated by varying it within its expected uncertainty. All of those estimates are added in quadrature to obtain the total systematic uncertainties on the branching fractions.

The differential decay rate of $D^+ \to \omega e^+ \nu_e$ can be expressed in the following variables as illustrated in Fig. 5: m^2 , the mass square of the $\pi\pi\pi\pi$ system; q^2 , the mass square of the $e\nu_e$ system; θ_1 , the ω helicity angle [21], which is the angle between the ω decay plane normal (\hat{n}) in the $\pi\pi\pi$ rest frame and the direction of flight of the ω in the D rest frame; θ_2 , the helicity angle of e, which is the angle between the charged lepton three-momentum in the $e\nu_e$ rest frame and the direction of flight of the $e\nu_e$ system in the D rest frame; χ , the angle between the decay planes of those two systems.

For the differential partial decay width, only the *P*wave component is taken into consideration and the formalism expressed in terms of three helicity amplitudes $H_+(q^2)$, $H_-(q^2)$, and $H_0(q^2)$ is [4, 22, 23]:

$$\frac{d\Gamma}{dq^{2}d\cos\theta_{1}d\cos\theta_{2}d\chi dm_{\pi\pi\pi}} = \frac{3}{8(4\pi)^{4}}G_{F}^{2}|V_{cd}|^{2}\frac{p_{\omega}q^{2}}{M_{D}^{2}}\mathcal{B}(\omega \to \pi\pi\pi)|\mathcal{BW}(m_{\pi\pi\pi})|^{2} \\
= [(1+\cos\theta_{2})^{2}\sin^{2}\theta_{1}|H_{+}(q^{2},m_{\pi\pi\pi})|^{2} + 4\sin^{2}\theta_{2}\cos^{2}\theta_{1}|H_{0}(q^{2},m_{\pi\pi\pi})|^{2} \\
+ (1-\cos\theta_{2})^{2}\sin^{2}\theta_{1}|H_{-}(q^{2},m_{\pi\pi\pi})|^{2} + 4\sin^{2}\theta_{2}\cos^{2}\theta_{1}|H_{0}(q^{2},m_{\pi\pi\pi})|^{2} \\
+ 4\sin\theta_{2}(1+\cos\theta_{2})\sin\theta_{1}\cos\theta_{1}\cos\chi H_{+}(q^{2},m_{\pi\pi\pi})H_{0}(q^{2},m_{\pi\pi\pi}) \\
- 4\sin\theta_{2}(1-\cos\theta_{2})\sin\theta_{1}\cos\theta_{1}\cos\chi H_{-}(q^{2},m_{\pi\pi\pi})H_{0}(q^{2},m_{\pi\pi\pi}) \\
- 2\sin^{2}\theta_{2}\sin^{2}\theta_{1}\cos2\chi H_{+}(q^{2},m_{\pi\pi\pi})H_{-}(q^{2},m_{\pi\pi\pi})].$$
(2)

where G_F is the Fermi constant, p_{ω} is the momentum of the ω in the *D* rest frame, $\mathcal{B}(\omega \to \pi\pi\pi)$ is the branching fraction of $\omega \to \pi\pi\pi$, $m_{\pi\pi\pi}$ is the invariant mass of the three pions, and $\mathcal{BW}(m_{\pi\pi\pi})$ is the Breit-Wigner function that describes the ω line shape. The helicity amplitudes can in turn be related to the two axial-vector form factors $A_{1,2}(q^2)$ and the vector form factor $V(q^2)$:

$$H_{\pm}(q^2) = MA_1(q^2) \mp 2 \frac{M_D p_{\omega}}{M} V(q^2)$$

$$H_0(q^2) = \frac{1}{2m_{\pi\pi\pi}\sqrt{q^2}} [(M_D^2 - m_{\pi\pi\pi}^2 - q^2) M A_1(q^2) \quad (3)$$

$$-4 \frac{M_D^2 p_{\omega}^2}{M} A_2(q^2)]$$

where $M = M_D + m_{\pi\pi\pi}$. For the q^2 dependence, a single

pole parameterization [24] is applied:

$$V(q^2) = \frac{V(0)}{1 - q^2/m_V^2} , \ A_{1,2}(q^2) = \frac{A_{1,2}(0)}{1 - q^2/m_A^2} , \quad (4)$$

where the pole masses m_V and m_A are expected to be close to $M_{D^*(1^-)} = 2.01 \text{ GeV}/c^2$ and $M_{D^*(1^+)} = 2.42 \text{ GeV}/c^2$ [14] for the vector and axial form factors, respectively. The ratios of these form factors, evaluated at $q^2 = 0$, $r_V = \frac{V(0)}{A_1(0)}$ and $r_2 = \frac{A_2(0)}{A_1(0)}$, are measured in this paper.

According to the fit procedure introduced in Ref. [3], a five-dimensional maximum likelihood fit is performed in the space of m^2 , q^2 , $\cos \theta_1$, $\cos \theta_2$ and χ . The signal probability density function is modeled with the phasespace signal MC events reweighted with the decay rate (Eq. 2) in an iterative procedure. The experimental

TABLE IV. Summary of systematic uncertainties on the branching fraction measurements.

Source	$\mathcal{B}(D^+ \to \omega e^+ \nu_e)$	$\mathcal{B}(D^+ \to \phi e^+ \nu_e)$
Tracking	3.0%	3.0%
K/π PID	1.0%	1.0%
e PID	3.2%	3.4%
π^0 reconstruction	1.0%	-
Model of form factor	1.0%	1.2%
$\omega(\phi)$ decay rate	0.8%	1.0%
MC statistics	0.7%	0.9%
$\omega(\phi)$ mass window	0.9%	0.4%
K_S^0 veto	0.2%	-
Extra shower veto	0.1%	0.1%
Signal window	-	0.4%
Fit range	0.4%	-
Signal shape	0.6%	-
Peaking background	0.8%	-
Non-peaking background	0.4%	-
Total	5.1%	5.0%

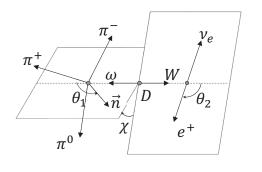


FIG. 5. Definitions of the helicity angles in the decay $D^+ \rightarrow \omega W^+$, $\omega \rightarrow \pi^+ \pi^- \pi^0$, $W^+ \rightarrow e^+ \nu_e$ for the three-body (θ_1) and two-body $(\theta_2) D^+$ -daughter decays, where both angles are defined in the rest-frame of the decaying meson.

acceptance is taken in consideration using this technique. Large signal MC samples are generated to reduce the systematic uncertainty associated with the MC statistics. The background is modeled with the MC simulation and its normalization is fixed to the expectation. Using simulated events with known r_V and r_A , we verify that this procedure can reliably determine the form factor ratios. Figure 6 shows the m^2 , q^2 , $\cos \theta_1$, $\cos \theta_2$ and χ projections from the final fit to data. The fit determines the form factor ratios to be $r_V = 1.24 \pm 0.09$ and $r_2 = 1.06 \pm 0.15$.

For the form factor measurement in the decay $D^+ \rightarrow \omega e^+ \nu_e$, the following sources of systematic uncertainties are taken into account, as summarized in Table V: The uncertainty associated with the unknown q^2 dependence of the form factors is estimated by introducing a double pole parameterization [25]. The uncertainty due to the

TABLE V. Summary of the absolute systematic uncertainties in the form factor measurement of the decay $D^+ \rightarrow \omega e^+ \nu_e$.

Sources	r_V	r_2
q^2 dependence	0.05	0.03
Background model	0.02	0.02
Pole mass assumption	0.01	negligible
Fitting shift	0.02	0.02
Total	0.06	0.05

background model is estimated by varying the background normalization with its statistical uncertainty. No events from the non-resonant decay $D^+ \rightarrow \pi^+ \pi^- \pi^0 e^+ \nu_e$ are observed, the influence of this decay on the form factor therefore can be neglected. To estimate the uncertainty associated with the pole mass assumption, we vary the pole mass m_V by $\pm 100 \text{ MeV}/c^2$. A small shift is observed with the presence of background, and this is treated as possible bias in the form factor fitting procedure. Adding all systematic uncertainties in quadrature, the form factor ratios are determined to be $r_V = 1.24 \pm 0.09 \pm 0.06$ and $r_2 = 1.06 \pm 0.15 \pm 0.05$, respectively.

In summary, using 2.92 fb⁻¹ of e^+e^- annihilation data collected at $\sqrt{s} = 3.773$ GeV with the BESIII detector, we have measured the form factor ratios in the decay $D^+ \to \omega e^+\nu_e$ at $q^2 = 0$ for the first time: $r_V = \frac{V(0)}{A_1(0)} =$ $1.24 \pm 0.09 \pm 0.06, r_2 = \frac{A_2(0)}{A_1(0)} = 1.06 \pm 0.15 \pm 0.05,$ and determined the branching fraction to be $\mathcal{B}(D^+ \to \omega e^+\nu_e) = (1.63 \pm 0.11 \pm 0.08) \times 10^{-3}$, where the first and the second uncertainties are statistical and systematic, respectively. This is the most precise measurement to date. We have also searched for the rare decay $D^+ \to \phi e^+\nu_e$ and observe no significant signal. We set an upper limit of $\mathcal{B}(D^+ \to \phi e^+\nu_e) < 1.3 \times 10^{-5}$ at the 90% C.L., which improves the upper limit previously obtained by the CLEO Collaboration [5] by a factor of about 7.

The BESIII collaboration thanks the staff of BEPCII and the IHEP computing center for their strong support. This work is supported in part by National Kev Basic Research Program of China under Contract Nos. 2009CB825204, 2015CB856700; National Natural Science Foundation of China (NSFC) under Contracts Nos. 10935007, 11125525, 11235011, 11322544, 11335008, 11425524; the Chinese Academy of Sciences (CAS) Large-Scale Scientific Facility Program; the CAS Center for Excellence in Particle Physics (CCEPP); the Collaborative Innovation Center for Particles and Interactions (CICPI); Joint Large-Scale Scientific Facility Funds of the NSFC and CAS under Contracts Nos. 11179007, 11179014, U1232201, U1332201; CAS under Contracts Nos. KJCX2-YW-N29, KJCX2-YW-N45; 100 Talents Program of CAS; National 1000 Talents Program of China; INPAC and Shanghai Key Laboratory for Particle Physics and Cosmology; German Research Foundation DFG under Con-

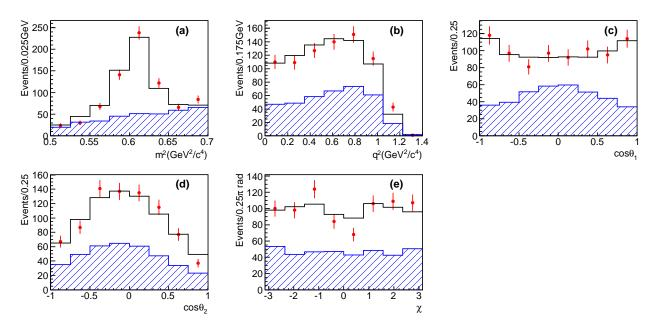


FIG. 6. Projections of the data set (points with error bars), the fit results (solid histograms) and the sum of the background distributions (filled histogram curves) onto (a) m^2 , (b) q^2 , (c) $\cos \theta_1$, (d) $\cos \theta_2$ and (e) χ .

tract No. Collaborative Research Center CRC-1044; Istituto Nazionale di Fisica Nucleare, Italy; Ministry of Development of Turkey under Contract No. DPT2006K-120470; Russian Foundation for Basic Research under Contract No. 14-07-91152; The Swedish Resarch Council; U.S. Department of Energy under Contracts Nos. DE-FG02-04ER41291, DE-FG02-05ER41374, DE- FG02-94ER40823, DESC0010118; U.S. National Science Foundation; University of Groningen (RuG) and the Helmholtzzentrum fuer Schwerionenforschung GmbH (GSI), Darmstadt; WCU Program of National Research Foundation of Korea under Contract No. R32-2008-000-10155-0.

- [1] N. Cabibbo, Phys. Rev. Lett. **10**, 531 (1963).
- [2] M. Kobayashi and T. Maskawa, Prog. Theor. Phys. 49, 652 (1973).
- [3] P. del Amo Sanchez *et al.* [BaBar Collaboration], Phys. Rev. D 83, 072001 (2011).
- [4] S. Dobbs *et al.* [CLEO Collaboration], Phys. Rev. Lett. 110, 131802 (2013).
- [5] J. Yelton *et al.* [CLEO Collaboration], Phys. Rev. D 84, 032001 (2011).
- [6] M. Gronau and J. L. Rosner, Phys. Rev. D 79, 074006 (2009).
- [7] I. I. Bigi and N. G. Uraltsev, Nucl. Phys. B 423, 33 (1994); H. Y. Cheng, Eur. Phys. J. C 26, 551 (2003).
- [8] L. Martin *et al.* [CLEO Collaboration], Phys. Rev. D 84, 012005 (2011).
- [9] M. Ablikim *et al.* [BESIII Collaboration], Chin. Phys. C 37, 123001 (2013).
- [10] M. Ablikim *et al.* [BESIII Collaboration], Nucl. Instrum. Meth. A **614**, 345 (2010).
- [11] J. Adler *et al.* [MARK-III Collaboration], Phys. Rev. Lett. **62**, 1821 (1989).
- [12] G. S. Huang *et al.* [CLEO Collaboration], Phys. Rev. Lett. **95**, 181801 (2005).
- [13] M. Ablikim et al. [BESIII Collaboration], Phys. Rev. D

89, 051104 (2014).

- [14] K.A. Olive *et al.* [Particle Data Group], Chin. Phys. C, 38, 090001 (2014).
- [15] T. E. Coan *et al.* [CLEO Collaboration], Phys. Rev. Lett. 95, 181802 (2005).
- [16] S. Agostinelli *et al.* [GEANT4 Collaboration], Nucl. Instrum. Meth. A 506, 250 (2003).
- [17] S. Jadach, B. F. L. Ward and Z. Was, Comp. Phys. Commu. **130**, 260 (2000); S. Jadach, B. F. L. Ward and Z. Was, Phys. Rev. D **63**, 113009 (2001).
- [18] D. J. Lange, Nucl. Instrum. Meth. A 462,152 (2001).
- [19] W. A. Rolke, A. M. Lopez and J. Conrad, Nucl. Instrum. Meth. A 551, 493 (2005).
- [20] J. Gaiser. Ph.D. thesis, Stanford University Report No. SLAC-255, 1982; T. Skwarnicki, Ph.D. thesis, Jagiellonian University in Krakow DESY Report No. F31-86-02, 1986.
- [21] S. M. Berman and M. Jacob, Phys. Rev. 139, B1023 (1965).
- [22] J. G. Korner and G. A. Schuler, Z. Phys. C 46, 93 (1990).
- [23] F. J. Gilman and R. L. Singleton, Phys. Rev. D 41, 142 (1990).
- [24] J. D. Richman and P. R. Burchat, Rev. Mod. Phys. 67, 893 (1995).

[25] S. Fajfer and J. F. Kamenik, Phys. Rev. D 72, 034029 (2005).