To HTTP/2, or Not To HTTP/2, That Is The Question

Matteo Varvello*, Kyle Schomp[†], David Naylor[‡], Jeremy Blackburn*, Alessandro Finamore*, Kostantina Papagiannaki* *Telefónica Research, [†]Case Western Reserve University, [‡]Carnegie Mellon University

arXiv:1507.06562v1 [cs.NI] 23 Jul 2015

ABSTRACT

As of February, 2015, HTTP/2, the update to the 16-year-old HTTP 1.1, is officially complete. HTTP/2 aims to improve the Web experience by solving well-known problems (e.g., head of line blocking and redundant headers), while introducing new features (e.g., server push and content priority). On paper HTTP/2 represents the future of the Web. Yet, it is unclear whether the Web itself will, and should, hop on board. To shed some light on these questions, we built a measurement platform that monitors HTTP/2 adoption and performance across the Alexa top 1 million websites on a daily basis. Our system is live and up-to-date results can be viewed at [1]. In this paper, we report our initial findings from a 6 month measurement campaign (November 2014-May 2015). We find 13,000 websites reporting HTTP/2 support, but only 600, mostly hosted by Google and Twitter, actually serving content. In terms of speed, we find no significant benefits from HTTP/2 under stable network conditions. More benefits appear in a 3G network where current Web development practices make HTTP/2 more resilient to losses and delay variation than previously believed.

1. INTRODUCTION

HTTP/2 (H2 for short) is the new version of HTTP, expected to replace version 1.1 (H1) which was standardized in 1999. H2 promises to make the Web faster and more efficient by compressing headers, introducing server push, fixing head of line blocking, and loading page elements in parallel over a single TCP connection (cf. Section 2). Although the IETF does not require encrypting H2 connections with TLS (as originally proposed), the major browser vendors have decided to only support encrypted H2 traffic.

While on paper H2 represents the future of the Web, it is unclear whether its adoption will face a struggle similar to IPv6. As discussed in [4], the adoption of a new protocol in presence of ossification largely depends on the ratio between its benefits and its costs. Modern websites are designed to deal with H1's inefficiencies, employing hacks like spriting, inlining, etc. [21]. While H2 would remove the need for such hacks, in theory simplifying Web development, it is unclear how much performance improvement it can provide compared to H1 coupled with the hacks above. Furthermore, given the large adoption of such hacks, it is unclear if/how they can coexist with H2 (vital for the adoption of H2 as one cannot expect web developers to rebuild their websites overnight).

Motivated by the above, in this work we build a measurement platform which monitors H2 adoption and assesses its performance. Our measurement platform consists of a *master* and several *workers*. The master is a Linux server that coordinates measurements and collect results. The workers are both PlanetLab machines and machines within our lab. We use PlanetLab to probe Alexa's top 1 million websites daily looking for claims of H2 support. Then, we use our own machines to verify whether sites claiming H2 support actually do and, if so, to analyze which features they use and end-user experience. Results are published daily at [1].

This paper reports findings from a 6 months measurement campaign, from November 2014 until May 2015 (cf. Section 4). Overall, we find that 13,000 websites report H2 support, but only about 600, mostly hosted by Google and Twitter, actually serve content over H2 on a consistent basis. A macroscopic analysis of such content suggests that there was no significant content modification as websites adopt H2. A more in-depth analysis also unveils that classic H1 hacks are still present with H2. For example, inlining (putting CSS styles and JavaScript code directly in HTML) is still widely used, reducing caching benefits at the browser; the same is true of domain sharding (spreading Web objects across several domains either on purpose or because needed) which causes only a 15% reduction of TCP connections used with H2. Interestingly, domain sharding makes H2 more resilient to losses and delay variation typical of mobile networks.

2. BACKGROUND AND RELATED WORK

H1 is an *ASCII* protocol that allows a client to request/submit content from/to a server. H1 is mostly used to fetch web pages, where clients request *objects* from a server and the resulting response is serialized over a persistent TCP connection. Pipelining requests improves page load time for pages with many objects, but the benefits are limited since H1 requires servers to serve requests in order. Thus, an early request for a large object can delay all subsequent pipelined requests (head of line blocking). Clients mitigate this by opening several concurrent TCP connections to a server, which incurs additional overhead (TCP state on the server, TCP handshake latency, and TLS session setup in the case of HTTPS [16]). Accordingly, browser vendors set a limit on the maximum number of open connections to a domain, e.g.,

6 in Chrome and 15 in Firefox [24]. Web developers have dealt with this limitation through the use of *domain shard-ing*, where content is distributed across different domains, circumventing the single domain connection limit. Finally, H1 requires the explicit transmission of headers on a per request/response basis. Therefore, common headers (like server version) are retransmitted with each object, causing high overhead especially for pages with a large number of small embedded objects.

SPDY is a Google protocol for delivering web content. It is a fully binary protocol, enabling efficient parsing, lighter network footprint, and, most importantly, reducing exposure to security issues resulting from the failure to properly sanitize input values. SPDY opens a single TCP connection to a domain and *multiplexes* requests and responses, called *streams*, over that connection, which reduces TLS/SSL overhead at the client and load at the server. SPDY additionally introduces the concept of *priority*, which allows the client to load important objects (e.g., CSS and JavaScript) earlier, *server push*, which allows the server to push objects before the client requests them, and *header compression*, which reduces redundant information shared between objects.

Many preliminary studies investigate SPDY performance, but they fall short either because they focus on an handful of websites [13], or explore a limited number of parameters [10, 14, 18]. Although the results of these studies are mostly contradictory, they indicate poor SPDY performance on mobile networks. Motivated by this observation, Erman et al. [8] set up SPDY and H1 proxies within a 3G network, and monitored performance while fetching Alexa's top 20 websites They find that SPDY performs poorly in mobile networks due to many wasted retransmissions.

To address difficulties in measuring SPDY performance, Xiao et al. [25] devise a measurement platform to explore SPDY performance at a microscopic level. They find that SPDY tends to outperform H1, in the absence of browser dependencies and computation, however the gains are reduced when both browser dependencies and computation are considered (with the caveat that server push can squeeze additional performance gains from SPDY).

In our work we also build a measurement platform and conduct experiments on 3G, but we focus on H2. More importantly, we do not need proxies since we target real servers with H2 support, leading to different conclusions than [8].

H2 builds on SPDY, though there are a few differences between them. For example, H2 uses HPACK [19] for header compression, eliminating SPDY vulnerability to the "crime" attack [15], and some framing changes make H2 more regular than SPDY. De Saxcè et al. quantified H2 performance in [20]. Using the top 20 Alexa websites, but stripping important components like the presence of multiple domains, they investigate H2 performance while controlling network delay, bandwidth, and losses via a measurement platform built with an open-source client and server. Their results confirm previous observations about SPDY in [25]. We also investigate H2 performance but we use 600 real, unmodified H2 servers discovered by monitoring the top 1 million Alexa sites, allowing us to gain insights on H2 performance in the wild without ignoring widely used H1 optimizations like domain sharding and inlining.

NPN and ALPN The Next Protocol Negotiation (NPN) [3], an extension to Transport Layer Security (TLS) proposed by Google, is currently used to negotiate SPDY as an application level protocol over port 443 and to perform SPDY version negotiation. However, it is not SPDY specific: servers supporting NPN report which application layer protocols they handle, e.g., H2 or SPDY, and the client then selects which protocol to use. This negotiation is done during the TLS handshake without additional round trips. The Application-Layer Protocol Negotiation (ALPN) [22] extension to TLS is an IETF proposed standard set to supersede NPN.

3. MEASUREMENT PLATFORM

This section describes our measurement platform, along with a collection of tools we deployed for data collection.

3.1 Tools

prober is a lightweight bash script that identifies which protocols a website announces. To do so, prober attempts an NPN negotiation and reports either the list of protocols announced by the server or failure. NPN negotiation is performed using OpenSSL [17]. Next, prober checks for H2 support over cleartext by including an UPGRADE header in an H1 request. Finally, prober checks if the site supports QUIC, a Google transport protocol designed for SPDY [12]. QUIC support is advertised with an Alternate- Protocol header in any response; we look for this header in the response to our upgrade request.

h2-lite is a tiny H2 client that attempts to download the root object of a website using H2. H2-lite uses the H2 library [11] implemented in Node.js [2]. H2-lite will follow any redirects to obtain the root object and report any protocol errors encountered along the way.

h2-full is a headless browser that supports H2, SPDY, and H1. H2-full uses the Zombie.js headless browser [7] in conjunction with the H2 library described above, a SPDY library [9] implemented in Node.js, and the built-in Node.js H1 library. H2-full can parse a website's root object, recursively fetch embedded objects, and execute JavaScript. However only a single protocol per run can be used, a limitation further discussed in Section 3.3. H2-full reports metrics like page load time, number of objects downloaded, number of domains present, number of TCP connections, and object sizes. We also collect all HTML for offline analysis.

chrome-loader is a tool written in Python that loads pages using Chrome. It extracts object size and timing information using chrome-har- capturer [5]. Unfortunately, SPDY and H2 cannot be enabled/disabled independently, and since Chrome does not programmatically report which protocol it used, we know only that H2 *or* SPDY was used, but not which.

page-saver is a bash script that automates a browser's "Save Page As" feature [6]. We use page-saver to collect the ground truth of a web-page's composition, and compare it, when possible, with h2-full and chrome-loader. Though any browser can be coupled with page-saver, we use Chrome for consistency with the chrome-loader.

3.2 Description

Our measurement platform consists of a *master* and several *workers*. The master issues crawl requests to the workers, which are deployed both in PlanetLab and in machines in our labs (both U.S. and Spain). We use PlanetLab for simple measurements at large-scale, and our lab machines for more complex measurements where reliable machines guarantee higher accuracy in data collection. Lab machines are also useful when physical access to a machine is needed, e.g., to install a 3G dongle. Using a distributed system like PlanetLab ensures that our measurements are not (overly) biased by the geographic distance between clients and the HTTP servers they are accessing. The master constantly monitors PlanetLab to identify a pool of "reliable" machines (at least 500 MB of free memory, CPU load under 30%, and no network connectivity issues).

Our measurement campaign consists of three phases, which we describe here in detail.

Phase I: First, the master launches an instance of the prober at each reliable PlanetLab worker. Each worker is then assigned an unique 100-website list to probe. Once a worker has probed each website on its list, it reports results to the master, which stores them in a local database, and obtains a new list if one is available. This approach ensures load balancing among workers; faster workers tend to complete more tasks. To deal with stragglers (slow workers), the master re-assigns uncompleted tasks to new workers after a timeout T set as the average task completion time across workers. Phase I terminates when we have determined which application layer protocols are announced by the Alexa top 1M. Phase II: When Phase I terminates, the master extracts the list of websites announcing H2 support. Then, it launches an instance of h2-lite to fetch the root object from each website. When Phase II terminates, the local database now includes a list of sites that actually serve content via H2.

Because the H2 library requires more up-to-date software than is available on PlanetLab, we run Phase II on 3 servers under our control—2 in Barcelona, Spain and 1 in Cleveland, USA. On each, we limit the number of concurrent website fetches to 10. Critically, Phase I limits the number of websites that must be explored in Phase II to a small enough number so that our 3 servers can run Phase II daily.

Phase III: Once per week, Phase III runs on the list of websites that Phase II has confirmed to deliver content over H2. Each website is fetched 3 times each with H2, H1, and SPDY (only if the website declared support in Phase I). Phase III is run entirely from a single server in Barcelona, Spain for uniformity of measurement apparatus across all websites and the website fetches are run sequentially to limit the impact of network load on the results.

3.3 Limitations

The main limitation of our measurement platform is the

lack of support for ALPN. This is due to the fact that ALPN support was added to OpenSSL only in version 1.0.2 released on January 22nd, 2015. Also, running the most recent version of OpenSSL on PlanetLab is tedious, due to a diverse and old set of operating systems.

In order to quantify the impact of this limitation, we instrumented one of our lab machines to crawl the Alexa top 1 million websites looking for ALPN support. We repeat this procedure once a month between February and April 2015, with the goal to verify a potential switch from NPN to ALPN. This operation can be done from a single machine in a couple of days, without the need of the massive Planet-Lab scale. As of April 2015, only 0.5% of the Alexa top 1 million websites support ALPN, and they all support NPN as well. We plan to keep monitoring ALPN and adapt our measurement platform in the future to make sure it can react quickly to ALPN eventual adoption.

The Node.js SPDY and H2 libraries do not support falling back to another protocol if SPDY or H2 are not negotiated, respectively. Further, the SPDY library does not give any indication of which connection has failed when SPDY cannot be negotiated. Thus, we are unable to fully download webpages if there are embedded objects that are not accessible using the same protocol as the root object. In the evaluation, we discuss how frequently we run into this limitation and what counter-measures we take.

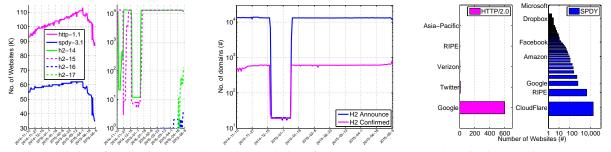
4. **RESULTS**

We leverage our measurement platform to collect traces between November 10th, 2014 and May 6th, 2015. This section summarizes the analysis of the traces collected. We invite the reader to access fresh data and analysis at [1].

4.1 Adoption

Over six months—and about 200 million NPN-like negotiations—we have recorded support for 44 application protocol versions, with SPDY accounting for 34 of them. Fig. 1(a) shows the evolution over time of the fraction of websites reporting to support either http/1.1, spdy/3.1, or h2 (cf. Section 2), for which we distinguish between versions h2-14, h2-15, h2-16, and h2-17.

Fig. 1(a)(left) shows that, on November 10th 2014, about 92k websites out of 1 million declared, via NPN, support for H1. This is an underestimate of H1 usage since H1 does not require NPN. This measure really reveals the number of websites supporting NPN. Accordingly the figure shows that, over 5 months, NPN support grows by 20%, from 92k to about 110k websites. A similar trend is observable for SPDY, where the number of supporting websites goes from 55k to 62k. This is not surprising since NPN and SPDY are very much coupled. However, in the last month we observed an opposite trend, with NPN support dramatically dropping below where it was in November 2014. We verified that this trend is not related to our measurement platform by testing the set of websites that withdrew NPN support from two controlled machines. Note that the introduction of ALPN does not explain this trend either (cf. Section 3.3).



(a) Time evolution of application protocol (b) Time evolution of announced H2 sup- (c) Organization overview: H2 vs SPDY. support (left=general, right=H2) port vs actual support.

Figure 1: H2 Adoption.

Fig. 1(a)(right) focuses on H2 adoption only. Overall, the plot shows about 13k websites declaring support, but negligible growth over 6 months. Note that, to this date, not even a single website supports H2 over cleartext. In November/December, most servers bounce back and forth between announcing version h2-14 and h2-15. The most interesting event happens between December 14th and 18th, when the number of servers supporting H2 drops from 13k to only 20 websites. This happens because Google, the major supporter of H2 (cf. Fig. 1(c)) disabled H2 support on their servers due to an issue with SDCH compressed content in Chromium.¹ It takes a month for the problem to be fixed and H2 support is re-enabled between January 11th and the 15th. Interestingly, it takes Google four days to apply this change to all its servers, probably reflecting a specific roll-out policy. Between January and April 2015, H2 support is quite stable. Version h2-16 appears first on February 19th, but it is not used by most servers. The final H2 draft, h2-17, is released on February 11th, but support starts showing only around April 16th, reaching 131 websites as of May 6, 2015.

We now focus on the 13k websites announcing H2 support and check whether they actually serve content with it. Figure 1(b) shows the same trend as in Fig. 1(a), with a large gap due to Google suspending H2 support temporally. The figure also shows that less than 5% of the websites actually serve content through H2; the remaining 95% return code 301 (resource moved) and redirect H2 requests to H1. Only in the first month, between November 10th and December 17th, is an actual growth of H2 support noticeable, with 120 new websites starting to serve H2 content. None of these websites has withdrawn support for H2.

Fig. 1(c) summarizes which organizations are behind H2 support. For a comparison, we also report the same information for SPDY; out of the 50-60k websites announcing SPDY support, about 23k actually serve some content through it, if requested. Also, QUIC is available at each of these sites. Note that we do not report the evolution over time of SPDY announce and support (dual of Fig. 1(b)) because we started collecting this information in the end of April 2015, and thus no interesting pattern is visible yet. Overall, Fig. 1(c) shows that only two major organizations support H2, Google and Twitter, with Google controlling about 99% of the websites. In comparison, the SPDY ecosystem is more complex, comprising 131 different organizations including CloudFlare and Facebook.

According to Alexa, 50% of the websites supporting H2 today are in the top 100k websites. Also, three of the top 10 websites are present: google.com, twitter.com, and youtube.com. Thus, only a handful of sites support H2 today, but those that do tend to be very popular.

4.2 Content Analysis and Delivery

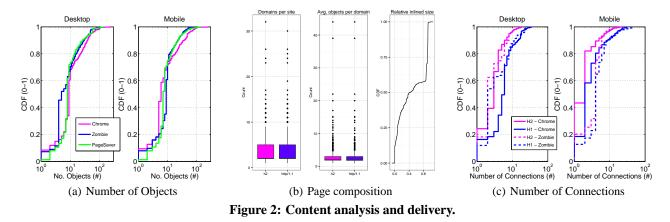
Next we investigate the composition of SPDY and H2 enabled sites (e.g., How many objects do they embed? Do they exploit sharding and inlining?) and how content is served (e.g., Do they use the same application protocol for all objects? How many connections do they require?). For this analysis we focus on April 30, 2015.

Number of objects per website Fig. 2(a) shows the Cumulative Distribution Function (CDF) of the number of objects per webpage when accessing them from a PC (desktop user agent) and a 3G dongle (mobile user agent). Notice how different tools report very similar results in both scenarios. The only macroscopic difference is related to Zombie underestimating the number of objects compared to both Chrome and page-saver for 40% of the websites. These sites have a very similar composition; through manual inspection, we find that Zombie fails to dynamically load objects created through JavaScript or CSS embedded objects (e.g., background images). In particular, 70% of sites where Zombie misses at least 4 objects are the different country-specific Google homepages (e.g., google.es, google.jp). Such phenomenon is less visible in the mobile version where this behavior is indeed less frequent.

Contrarily, Chrome seems to over-estimate the number of objects for about 20% of the sites while both Zombie and page-saver see similar figures. This is curious since page-saver also uses Chrome. Most of the sites are *.*appspot.com* and contain media files (e.g., .ogg, .woff2, or .glsl) which Chrome does not export under the "Save Page As" function. Note that many of these files are loaded by JavaScript which explains why Zombie misses them as well. The takeaway is that web performance analysis is hard and using a collection of tools helps gather meaningful results.

Overall, most websites are composed of a small number of objects, e.g., 80% of these sites only have about 20 objects, which reflects to an overall page of less than 1 MB. This is

¹https://lists.w3.org/Archives/Public/ietf-http-wg/2014OctDec/0960.html



smaller than what we observe on the Web today, where, on average, a page holds about 100 objects with an overall size of 2 MB [23]. This indicates that *H2 today is mostly serving simple content, fewer in objects and size compared to the rest of the Web*.

Page composition Websites today try to optimize delivery using a combination of *sharding*, *inlining*, *spriting* and *concatenation*. Unfortunately, we see no straightforward way to measure the latter two, so in this work we focus on the first two. Fig. 2(b) shows the results of this analysis.

Focusing first on sharding, the left boxplots in Fig. 2(b)(left) report the distribution of the number of unique domains per site. Two observations hold. First, although the distributions for H1 and H2 are similar, we found several instances where a few objects were not loaded via H1 but were loaded by H2. We conjecture this has to do with geo-location: when accessing these sites via H1 from Spain (but not the US) a few fewer objects are returned. Second, we see that the number of domains per page has a median of 2, a mean of 3.71, and a top 10th-percentile of 7 for both H1 and H2. Some sites will open upwards of 30 connections *solely because of a large number of domains to contact*.

Next, in Fig. 2(b)(middle) we plot the distribution of the average number of objects per domain per site. We observe that most domains are used for relatively few objects (median = 2, mean = 2.96, top 10th- percentile of 5.64, and a max of 44). This is further evidence of sharding-esque behavior. Whether intentional or not, there are many sites that exhibit the behavior we would expect from sharding. This means many current websites still require multiple TCP connections, even if they switch to H2.

Finally, Fig. 2(b)(right) plots the size of inlined CSS/JS to the total size of the main HTML for each site. We find that inlined CSS/JS makes up over 80% of the HTML content for over 40% of the sites under consideration. Although not shown in the plot, we further observed that CSS and JavaScript inlining is prevalent: about 70% of sites inline over 90% of their CSS and JavaScript objects. With H1, inlining can help ensure the page loads faster by not requiring an extra TCP connection; however this is no longer an issue in H2, so *these sites are (in theory) suffering a performance hit since inlined content cannot be cached separately by the client.*

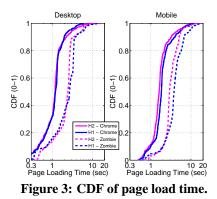
Application protocol consistency Even if a website sup-

ports SPDY or H2, embedded objects might be subject to different application protocol negotiation. Indeed, we find that while 75% of the sites serve 100% of their content with H2, only 25% serve the same amount with SPDY (and of course 100% of sites serve 100% of content with H1). This result can be either an artifact of the subset of sites we are investigating, chosen because of their H2 rather than SPDY support, or of the SPDY library used.

Number of connections We analyze the number of TCP connections used to load websites entirely delivered through H1 or H2. Fig. 2(c) shows the CDF of the number of connections required by Zombie and Chrome, per protocol. We only differentiate between H2 and H1 since we have no finer grained information for Chrome. No results are shown for page- saver since it does not report connection counts. In the desktop version, H2 with Zombie and H2 with Chrome have a similar trend with 78-81% of web-pages requiring 4 or fewer connections. Differences in the number of objects per page between Zombie and Chrome (cf. Fig. 2(a)) cause Chrome to use more connections. However, we also discovered an edge case in the H2 library which allows multiple connections to the same domain upon multiple concurrent requests for objects within the domain, explaining why Zombie rarely has more connections than Chrome. For H1, Chrome uses more connections for 55% of web- pages, again because of differences in the number of objects per page. The effect is more pronounced in H1 because Chrome allows up to 6 concurrent H1 connections per domain[24].

In the mobile version, we observe a dramatic difference in behavior: Chrome requires fewer connections than Zombie across all protocols. First, Zombie requires more connections in the mobile version than in the desktop because more objects are fetched in the mobile version (cf. Fig. 2(a)). Second, we suspect that Chrome is under-reporting connections because for 40% of web-pages, Chrome reported opening fewer connections than the number of domains which is, of course, impossible². Note that this under-reporting occurs in the desktop version as well and therefore our measurements of connections used by Chrome are a lower bound. If we now focus on differences between protocols measured by the same tool, we notice that *H2 reduces the number of TCP*

²Chrome likely reuses connections from a previous download or preemptively opens connections before they are needed.



connections compared to H1 by 10-15%.

Stability over time Given the extensiveness of the analysis (6 months), we further crosschecked the variation over time of the effects described above. Specifically, we compute the cosine similarity for each metric discussed both between successive weeks and between different protocols. Apart from the number of connections, we find the cosine similarity always being between 0.9 and 0.98, i.e., *no significant content modification, at a macroscopic level, as websites start adopting H2*.

4.3 Performance

We here investigate H2 speed in term of *page load time* (*PLT*). There is no standardized definition of PLT, so its meaning changes slightly between our tools. In Zombie, PLT indicates the time elapsed between sending the initial object request for a page and the "visited" event that signals Zombie has finished the page. Note that not all of a page's objects must be downloaded before a website is considered "finished." Similarly, PLT may be measured from Chrome via the JavaScript "onLoad" event which indicates that the page's resources have been loaded. Again, the "onLoad" event may occur before all objects within the page are downloaded, since it does not apply to objects loaded by scripts.

Because we measured no major content modification over 6 months (cf. Section 4.2), we focus on a single data point (April 30, 2015), differentiating between "desktop" (fiber + desktop user-agent) and "mobile" (3G + mobile user-agent). Desktop and mobile data are collected from our lab in Spain, using both Zombie and Chrome. Because only few of the sites we are monitoring fully support SPDY, we focus the performance analysis on H2 and H1 only. Also, we consider only the subset of sites that can serve 100% of their content through H2 (477 desktop and 471 mobile).

Figure 3(left) shows the CDF of the average PLT (three downloads per website) for the desktop scenario. Chrome reports a negligible difference between PLT values obtained with H1 and H2 (apart from the 10% of websites with PLT > 2 seconds) where H1 saves on average \sim 200 ms. If we focus on Zombie results, we notice H2 being faster (between 100 and 500 ms) for half of the sites whose PLT values fall between the 40th and 90th percentile. Note also that Zombie shows much higher PLT values compared to Chrome, probably due to Zombie being far less optimized than Chrome.

Next we consider PLT for mobile sites. Figure 3(right)

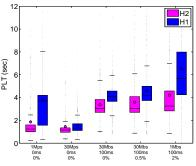


Figure 4: PLT under controlled network configurations.

shows that H2 consistently outperforms H1 (according to both Chrome and Zombie). This result is in contrast with [8], which suggests that SPDY, which is the basis of H2, pays a large penalty in mobile. We do not observe this behavior because our experiments do not require an H2 proxy, since we use several real-world, deployed servers. Accordingly, we do not force a single TCP connection as in [8], but open as many connections as needed (cf. Fig. 2(c)), which is a side effect of spreading content across multiple domains (cf. Fig. 2(b)). It follows that *domain sharding makes H2—and likely SPDY—more resilient to losses and delay variation typical of mobile networks*.

To further understand the previous results, we repeat the desktop scenario above ---Zombie only---while controlling network bandwidth, delay, and loss. Fig.4 shows the PLT distributions for both H1 and H2, for several combinations of network parameters. We start by limiting the available bandwidth to 1 Mbps; compared to the scenario with no bandwidth limitation (30 Mbps as measured locally), we notice H1 suffering a higher penalty in PLT compared to H2. A similar trend is noticeable as we create more challenging network conditions, such as additional network delay and packet losses (up to 100 ms and 0.5%). Finally, in the last scenario we limit the available bandwidth to only 1 Mbps, and increase the packet losses to 2%, emulating a plausible mobile scenario. The results confirm what was previously observed in Fig. 3, with H2 greatly improving PLT compared to H1.

5. CONCLUSION

This work presents a measurement platform to monitor both adoption and performance of H2, the recently standardized update of H1. On a daily basis, our platform checks for which protocols the top 1 million Alexa websites announce support. Next, it checks which sites *actually* support H2. Finally, once a week we benchmark H2 performance using the websites previously discovered. Results are available at [1]and are updated daily. In this paper, we report our initial findings from the data collected between November 2014 and May 2015. We find 13,000 websites already announcing H2 support, out of which 600 websites (mostly hosted by Google and Twitter) deliver content over H2. A more in-depth analysis also unveils that classic H1 hacks are still present with H2, and in challenging environments like 3G mobile, might result in performance benefits.

6. **REFERENCES**

- [1] Is the web http/2 yet? http://isthewebhttp2yet.com.
- [2] Node.js. https://nodejs.org/.
- [3] ADAM LANGLEY. Tls next protocol negotiation. http://tinyurl.com/d5owb9g.
- [4] AKHSHABI, S., AND DOVROLIS, C. The Evolution of Layered Protocol Stacks Leads to an Hourglass-shaped Architecture. In *Proc. ACM SIGCOMM* (Toronto, Ontario, Canada, Aug. 2011).
- [5] ANDREA CARDACI. Chrome har capturer. http://tinyurl.com/boajgjw.
- [6] ANURAG BIYANI. Automate save page as. http://tinyurl.com/ph5u3mr.
- [7] ASSAF ARKIN. Zombie.js: insanely fast, headless full-stack testing using node.js. http://zombie.js.org/.
- [8] ERMAN, J., GOPALAKRISHNAN, V., JANA, R., AND RAMAKRISHNAN, K. Towards a SPDYier Mobile Web? In *Proc. ACM CoNEXT* (Santa Barbara, CA, Dec. 2013).
- [9] FEDOR INDUTNY. node-spdy. https://github.com/indutny/node-spdy.
- [10] G. WHITE AND J-F. MULE AND D. RICE. Analysis of spdy and tcp initcwnd..
- http://tinyurl.com/o7hoyl3. [11] GÁBOR MOLNÁR.node-http2.
- https://github.com/molnarg/node-http2.[12] GOOGLE. Quic, a multiplexed stream transport over
- [12] GOOGLE. Quie, a maniplexed stream transport over udp. https://www.chromium.org/quic.[13] GOOGLE. Spdy whitepaper.
- http://tinyurl.com/ykyzrur.
- [14] GUY PODJARNY. Not as spdy as you thought. http://tinyurl.com/p37msqz.

- [15] J. RIZZO AND T. DUONG. The crime attack. In Ekoparty, 2012.
- [16] NAYLOR, D., FINAMORE, A., LEONTIADIS, I., GRUNENBERGER, Y., MELLIA, M., MUNAFÒ, M., PAPAGIANNAKI, K., AND STEENKISTE, P. The Cost of the "S" in HTTPS. In *Proc. ACM CoNEXT* (Sydney, Australia, Dec. 2014).
- [17] OPENSSL. Openssl: The open source toolkit for ssl/tls. https://www.openssl.org/.
- [18] PADHYE, J., AND NIELSEN, H. F. A comparison of spdy and http performance. Tech. rep., 2012.
- [19] ROBERTO PEON AND HERVE RUELLAN. Hpack header compression for http/2. http://tinyurl.com/qjmmgxo.
- [20] SAXCÈ, H. D., OPRESCU, I., AND CHENSAAMER, Y. IS HTTP/2 Really Faster Than HTTP/1.1? In Proc. IEEE Global Internet Symposium (GI) (Hong Kong, CH, Apr. 2014).
- [21] STENBERG, D. http2, background, the protocol, the implementations and the future. http://daniel.haxx.se/http2/http2-v1.9.pdf.
- [22] STEPHAN FRIEDL, ANDREI POPOV, ADAM LANGLEY, EMILE STEPHAN. Transport layer security (tls) application-layer protocol negotiation extension. https://tools.ietf.org/html/rfc7301.
- [23] THE HTTP ARCHIVE. http://httparchive.org.
- [24] TUAN, N. A. Maximum concurrent connections to the same domain for browsers. http://tinyurl.com/g62vzzs.
- [25] WANG, X. S., BALASUBRAMANIAN, A., KRISHNAMURTHY, A., AND WETHERALL, D. How speedy is spdy. In *Proc. NSDI* (Seattle, WA, Apr. 2014).