# Practical Quantum Digital Signature

Hua-Lei Yin,<sup>1,2</sup> Yao Fu,<sup>1,2</sup> and Zeng-Bing Chen<sup>1,2,\*</sup>

 <sup>1</sup>Hefei National Laboratory for Physical Sciences at Microscale and Department of Modern Physics, University of Science and Technology of China, Hefei, Anhui 230026, China
 <sup>2</sup>The CAS Center for Excellence in QIQP and the Synergetic Innovation Center for QIQP, University of Science and Technology of China, Hefei, Anhui 230026, China

Guaranteeing non-repudiation and unforgeability as well as transferability of a signature is one of the most vital safeguards in today's e-commerce era. Based on fundamental laws of quantum physics, quantum digital signature (QDS) aims to provide information-theoretic security for this cryptographic task. However, up to date, the previously proposed QDS protocols are impractical due to various challenging problems and most importantly, the requirement of authenticated quantum channels between participants. Here, we eliminate this last impractical assumption of authenticated quantum channels and for the first time, present a fully quantum digital signature protocol, whose security is proven. Besides, our QDS protocol can be practically implemented over a distance of more than 100 km under current technology comparable to quantum key distribution.

PACS numbers: 03.67.Dd, 03.67.Hk, 03.67.Ac

Digital signatures aim to certify the provenance and identity of a message as well as the authenticity of a signature. They are widely applied in e-mails, financial transactions, electronic contracts, software distribution and so on. However, relying on mathematical complexities, classical digital signature schemes become vulnerable to quantum computing attacks. Though there are some unconditionally secure signature schemes [1–5], a resource-expensive assumption exists therein, namely, the secure classical channels between the participants. Quantum digital signature (QDS) bases on fundamental laws of quantum physics to guarantee its informationtheoretic security. Since Gottesman and Chuang proposed the first QDS protocol [6], a quantum version of Lamport's scheme [7], the following problems appear: (P1) requiring the authenticated quantum channels, (P2) the preparation and transmission of complex one-way function quantum states, (P3) requiring longterm quantum memory, and (P4) other challenging operations, such as performing SWAP test on the states. A novel approach uses linear optics and photon detectors to circumvent the requirement for quantum memory and complex state preparation [8] and replaces the SWAP test with an optical multiport [9], yet leading to another challenging technology—long-distance stabilization of the Mach-Zehnder interferometer [10]. Up to date, an obviously serious problem left is the impractical assumption of the authenticated quantum channels between participants being available.

In this Letter, using single-photon qubit states and phase-randomized weak coherent states, we propose the first fully quantum digital signature protocol that eliminates the last impractical assumption of authenticated quantum channels without introducing other problems, namely, the first QDS scheme free of all existing problems. Therefore, our QDS protocol is similar to the quantum key distribution (QKD) [11, 12] and multiparty

quantum communication (quantum secret sharing) [13], which tackle the information-theoretic security problem merely requiring the authentication of classical communication. We say a digital signature protocol is secure if it satisfies [3]: unforgeability, non-repudiation and transferability. We first consider a simple and most important case with three participants, i.e., one signer and two recipients. Then the property of transferability becomes equivalent to non-repudiation [6, 8]. However, in QDS with more participants, other aspects should be considered, such as colluding attack [5], efficiency and resource, which will be discussed later in this Letter.

There are three stages when implementing our three-participant QDS protocol, namely, the distribution stage, the estimation stage and the messaging stage. We introduce a two-photon six-state QDS protocol to illustrate our basic idea. There are six single-photon quantum states,  $|H\rangle$ ,  $|V\rangle$ ,  $|\pm\rangle = (|H\rangle \pm |V\rangle)/\sqrt{2}$ ,  $|R\rangle = (|H\rangle + i|V\rangle)/\sqrt{2}$  and  $|L\rangle = (|H\rangle - i|V\rangle)/\sqrt{2}$ . The six states can be arranged into twelve sets  $\{|H\rangle, |+\rangle\}$ ,  $\{|+\rangle, |V\rangle\}$ ,  $\{|V\rangle, |-\rangle\}$ ,  $\{|-\rangle, |H\rangle\}$ ,  $\{|H\rangle, |R\rangle\}$ ,  $\{|R\rangle, |V\rangle\}$ ,  $\{|V\rangle, |L\rangle\}$ ,  $\{|L\rangle, |H\rangle\}$ ,  $\{|+\rangle, |R\rangle\}$ ,  $\{|R\rangle, |-\rangle\}$ ,  $\{|-\rangle, |L\rangle\}$ ,  $\{|L\rangle, |+\rangle\}$ , where the first state of each set represents logic 0 and the second logic 1.

The distribution stage: For each possible future message m=0 and m=1, Alice prepares two copies of a sequence of N single-photon quantum states. For each quantum state, Alice randomly chooses one of the twelve sets and generates one of two non-orthogonal states in the set. Afterwards, she sends one copy to Bob and the other to Charlie through insecure (unauthenticated) quantum channels. For each quantum state, Bob and Charlie randomly and independently perform a polarization measurement with one of the three bases  $\{Z, X, Y\}$ , and store the corresponding classical bit. Bob and Charlie will broadcast the result if their detectors have no click, and then Alice, Bob and Charlie will discard all the

corresponding data and keep the left M bits. For each quantum state, Alice broadcasts from which set she selects the state. Bob (Charlie) compares his measurement outcomes with the two states. If his measurement outcome is orthogonal to one of the states, he concludes that the other state has been sent, which represents a conclusive result. Otherwise, he concludes that it is an inconclusive outcome. Let  $P_B^c$  ( $P_C^c$ ) be the probability that Bob (Charlie) has a conclusive result for each received quantum state; in the ideal case,  $P_B^c = P_C^c = P^c = 1/6$ . Note that Bob and Charlie do not announce whether they have a conclusive outcome.

The estimation stage: The verifier Charlie randomly chooses  $M_t$  bits as test bits used to estimate correlation. Charlie broadcasts the location of test bits and Alice publicly announces the bit information of those test bits. Bob (Charlie) calculates the mismatching rate  $e^c_B$  ( $e^c_C$ ) of conclusive results from the test bits. When  $e^c_B$  or  $e^c_C$  gets too high, they announce to abort the protocol. Besides, when  $P^c_B$  or  $P^c_C$  shows a big deviation from the ideal value  $P^c = 1/6$ , they also announce to abort the protocol. Otherwise, Bob and Charlie broadcast the mismatching rate and the probability,  $\{e^c_B, P^c_B\}$  and  $\{e^c_C, P^c_C\}$ , respectively. Alice, Bob and Charlie only keep  $M_u$  untested bits, denoted by  $S_A$ ,  $S_B$  and  $S_C$ .

The messaging stage: To sign one-bit message m, Alice sends the message m and the corresponding bit string  $S_A$ to the authenticator, Bob. Bob checks the mismatching rate  $P_B^c E_B^c$  between  $S_A$  and  $S_B$ , where  $E_B^c$  is the mismatching rate of the conclusive results. The inconclusive outcomes are considered to match Alice's announcement bits automatically. If the mismatching rate  $E_B^c \leq T_a$  ( $T_a$ is the authentication security threshold), Bob accepts the message. Otherwise, he rejects it and announces to abort the protocol. After Bob accepts the message, he forwards it and the corresponding bit string  $S_A$  to the verifier Charlie. Charlie checks the mismatching rate  $P_C^c E_C^c$ between  $S_A$  and  $S_C$ , where  $E_C^c$  is the mismatching rate of the conclusive results. If the mismatching rate  $E_C^c \leq T_v$  $(T_v)$  is the verification security threshold), Charlie accepts the forwarded message, otherwise he rejects it.

In the three-participant QDS protocol, at most one participant can be an adversary, because the majority vote is usually used to resolve the dispute [5, 8]. The roles of Bob and Charlie are equivalent in the distribution stage and the estimation stage, while in the messaging stage they are not. Only one of the recipients, say Charlie, will randomly select test bits that are used for proving the security against repudiation and forgery attacks. Thus, Charlie must be the verifier who cannot forward and forge signed messages and then Bob is considered as the authenticator (the first recipient). The only potential attack strategy can be either Alice's repudiation or Bob's forgery. Note that if both Bob and Charlie randomly select bits as test bits, the roles of Bob and Charlie are equivalent in the protocol, either can be

the authenticator. Details can be found in the Supplemental Material.

We are now interested in why our scheme can prevent adversary's attack without authenticated quantum channels. For Alice's repudiation attack, authenticated quantum channels cannot help her because the quantum states are prepared by herself. During the estimation stage, exploiting the random sampling theorem, one can estimate the correlation strength between Bob's and Charlie's received quantum states. Therefore, the SWAP test and symmetry operation of Bob's and Charlie's quantum states or classical bits can be removed in our protocol, which are realized by authenticated quantum channels [4, 6, 8–10, 14] or secure classical channels [4, 5, 15] in other protocols. For Bob's forgery attack, exploiting the random sampling theorem, Charlie can estimate the correlation strength between the quantum states Alice sends and those Charlie receives without authenticated quantum channels, whereas in previous protocols authenticated quantum channels are required to guarantee that one copy of quantum state Charlie receives has not been tampered with.

When Bob forges, Alice and Charlie are automatically regarded as honest. A successful forgery means that the dishonest Bob forges (tampers) the message bit and Charlie accepts it. Bob is unable to discriminate two copies of six-state (or four-state) without any error, since an unambiguous discrimination among C linearly dependent qubit states is only possible when at least C-1copies of the states are available [16]. For this reason, we can restrict Bob's forgery attack even when quantum channels are insecure. We consider the case that Bob is restricted to collective forgery attack where his optimal strategy is to acquire the information of each quantum state Charlie receives as much as possible (exploiting quantum de Finetti theorem [17], we expect that our scheme could guarantee security against coherent forgery attack, which should be studied in the future). Thus, Bob's attack strategy in two-photon six-state QDS protocol can be reduced to the eavesdropping attack of Eve in the six-state SARG04-QKD protocol [18, 19] given that the two-photon source is used. With the entanglement distillation techniques [11, 19], we can obtain the upper bound of Bob's information  $I_{BC}$  about Charlie's conclusive-result bits as

$$I_{BC} = H(e_p|e_b), \quad e_p = \frac{2 - \sqrt{2}}{4} + \frac{3}{2\sqrt{2}}e_b,$$
 (1)

where  $H(e_p|e_b)$  is the conditional Shannon entropy function.  $e_p$  and  $e_b$  are the phase and bit error rates, respectively. If a bit is flipped, the probability of a phase shift will be  $\frac{4+\sqrt{2}}{8}$ . In the QDS protocol,  $e_b$  is the expectation value of mismatching rate between Alice's bits and Charlie's conclusive results in the untested portion. Therefore  $e_b = e_C^c + \delta_1$ ,  $\delta_1$  is the finite sample size effect

which can be quantified by the random sampling without replacement [20] with failure probability  $\epsilon_1$ . In order to optimally implement the forgery attack, Bob will attempt to make the mismatching rate between his guessed bits and Charlie's conclusive-result bits reach the minimum value  $S_c$ . Employing the properties of min-entropy and max-entropy [17, 21],  $S_c$  can be given by

$$H(S_c) \ge 1 - I_{BC},\tag{2}$$

where  $H(x) = -x \log_2 x - (1-x) \log_2 (1-x)$  is the binary Shannon entropy function. There is no chance for Bob to make a successful forgery in the ideal case when Charlie's verification threshold satisfies  $T_v < S_c$ . However, considering the sampling with finite number of independent Bernoulli random values, the observed average value can be less than the expectation value with a probability quantified by the Chernoff bound [22, 23]. Thus, the probability that Charlie accepts (CA) the message forged by Bob is negligible as

$$\varepsilon_1 = \Pr(CA) \le \exp\left[-\frac{(S_c - T_v)^2}{2S_c} P_C^c M_u\right], \quad (3)$$

where  $P_C^c M_u$  is the number of Charlie's untested conclusive-result bits.

When Alice repudiates, Bob and Charlie are automatically regarded as honest. A successful repudiation happens when Alice disavows the signature, with the message accepted by Bob and rejected by Charlie. Alice must treat each quantum state received by both Bob and Charlie in the same way since the conclusive results of quantum states they acquire are random, which is similar to Ref. [8]. Conclusive results of partial quantum states can be acquired by Bob and Charlie simultaneously, which can be used in the estimation stage to estimate the correlation strength between the quantum states they receive. Thus, exploiting the technique introduced in Ref. [8], our QDS scheme can guarantee security against the coherent repudiation attack even if the symmetry operation (optical multiport) [8] is removed. Let  $\Delta_t$  ( $\Delta$ ) be the mismatching rate between Bob's and Charlie's test (untested) bit string when they both have conclusive results. Let  $P_B$  ( $P_C$ ) be the expectation value of the mismatching rate between Alice's and Bob's (Charlie's) untested bits. Due to random sampling, we have  $\Delta_t \leq e_B^c + e_C^c$ ,  $\Delta_t + \delta_2 = \Delta \geq P_C/P_C^c - P_B/P_B^c$ , where  $\delta_2$ is the finite sample size effect quantified by the random sampling without replacement [20] with failure probability  $\epsilon_2$ . When the two thresholds satisfy  $T_v > T_a + \Delta$ , the probability that Bob accepts (BA) a message and Charlie rejects (CR) it is negligible as

$$\varepsilon_2 = \Pr(BA, CR) = \exp\left[-\frac{(A - P_B^c T_a)^2}{2A}M_u\right],$$
 (4)

where  $A = P_B$  is a physical solution that makes  $\varepsilon_2$  reach the maximum value.

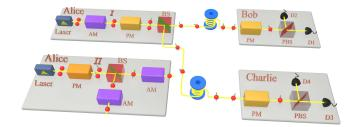


FIG. 1. (color online). Practical implementation of three-participant QDS protocols. Alice's setups for Scheme I (II) are shown respectively on the upper (lower) panel on the left. For the parts of Bob and Charlie, the setups are located on the right, which are shared by both schemes. AM: amplitude modulator used to prepare decoy-state, PM: polarization modulator used to prepare polarization states or active basis selection, BS: 50:50 beam splitter used to prepare two copies of quantum states, PBS: polarization beam splitter, D1-D4: single-photon detectors.

The robustness quantifies the probability that Bob rejects (BR) a message with the absence of an adversary. The probability can be given by

$$\varepsilon_{\rm rob} = \Pr(BR) < h[P_B^c M_u, P_B^c M_t, e_B^c, T_a - e_B^c]. \tag{5}$$

Detailed security analysis and the explicit forms of A and  $h(n, k, \lambda, t)$  are shown in the Supplemental Material.

The above idea using two ideal single-photon sources can be practically implemented by weak coherent states with the decoy-state method [24, 25]. The schematic layout of our practical QDS with phase-randomized weak coherent states, Scheme I and II, are shown in Fig. 1. Scheme I and Scheme II have a few additional parts than the above two-photon six-state QDS scheme, i.e., decovstate modulation and announcement. In the distribution stage of Scheme I, Alice exploits amplitude modulator (AM) to randomly prepare weak coherent state pulses with four intensities,  $\mu$ ,  $\nu$ ,  $\omega$ , 0 ( $\mu > \nu > \omega > 0$ ). Two copies of quantum states can be generated by 50:50 beam splitter (BS). The phases of Alice's signal laser pulses can be internally modulated [26], which guarantees the security against unambiguous-state-discrimination attack [27]. In the distribution stage of Scheme II, with a 50:50 BS and two AMs, two copies of weak coherent state pulses are generated and utilized to modulate the following seven sets of intensities:  $\{\mu_1, \mu_1\}, \{\mu_1, 0\}, \{0, \mu_1\},$  $\{\nu_1, \nu_1\}, \{\nu_1, 0\}, \{0, \nu_1\} \text{ and } \{0, 0\} \text{ with } \mu_1 > \nu_1 > 0.$ We define  $\{\mu_1, \mu_1\}$  as the signal-state set, while other six sets compose the decoy-state set. In the estimation stage of Scheme I (II), Alice announces the intensity information of each pulse, the polarization information of all decoy states (decoy-state sets), and a portion  $\beta$  of the signal state (signal-state set) that is randomly selected by Bob or Charlie. For the signal state (signal-state set), the  $\beta$  portion of data are regarded as test bits, while the remaining ones are untested bits to be used in the messaging stage.

The randomly selected test bits are used to defeat the repudiation attack. The decoy-state method is used to estimate the yield and bit error rate of two-photon component, which are exploited to defeat the forgery attack. For Alice's repudiation attack, the decoy-state method does not bring any advantage because the decoy state data are not used for test bits. For Bob's forgery attack, the decoy-state method cannot bring any advantage since the decoy states are randomly prepared by Alice. The standard error analysis method [28] is used for estimating the statistical fluctuation in the decoy-state method. We remark that the roles of Bob and Charlie in Scheme I (II) are equivalent, either can be the authenticator. Detailed analysis and calculations are shown in the Supplemental Material.

We simulate the signature rates R of our QDS schemes as functions of total secure transmission distance L, as shown in Fig. 2. Here, the signature rate is defined as R = 1/(2N) because we employ 2N qubit states to sign one bit of classical message. We consider the symmetric case where the distance between Alice and Bob (Charlie) is L/2. For weak coherent states in Schemes I and II, we present an analytical method to estimate the parameters of two-photon component. Figure 2 also shows signature rates of four-state QDS for comparison. The linear optical elements and threshold single-photon detectors constituting measurement devices are used in our QDS schemes by the universal squash model [29]. The detector error model [30] is applied to calculate the detection probability and error rate of quantum states. According to the simulation result, if we consider the system with 10 GHz clock rate and six-state polarization encoding, we can generate a signature rate of 294 bps for a channel length of 100km with two copies of singlephoton source, 0.78 bps (1.12 bps) for Scheme I (II) with phase-randomized weak coherent states.

In the following, we discuss how our protocol can be generalized to more participants (one signer and K recipients). Let any two recipients constitute a group and there are  $\Gamma = K(K-1)/2$  groups for K recipients. For each group, the signer prepares two copies of random quantum states and sends each copy to each recipient. Each group combined with the signer forms a basic unit, whose security will reduce to the three-participant case. The detailed security analysis of four-, five- and (K+1)participant QDS can be found in Sec. V of the Supplemental Material. Note only O(K) quantum channels are required in our (K + 1)-participant QDS protocol while the previous protocols [4–6, 8–10, 14, 15] require  $O(\Gamma)$  quantum channels (or secure classical channels) since we do not require quantum communication (or secure classical communication) between recipients. The signature rate of (K+1)-participant QDS is  $O(1/\Gamma)$  of three-participant QDS.

In summary, we propose a QDS protocol with the immediate feasibility of implementing it over a distance of

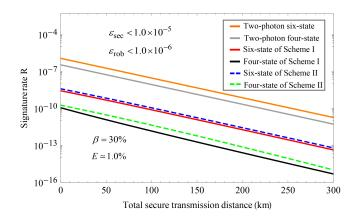


FIG. 2. (color online). Signature rates versus total secure transmission distance. For simulation purposes, we employ the following experimental parameters: the intrinsic loss coefficient of the ultralow-loss telecom fiber channel is 0.160 dB km<sup>-1</sup> [20]. For superconducting nanowire single-photon detectors, the detection efficiency is 93% and the dark count rate is  $1.0 \times 10^{-7}$  [31]. The quantum bit error rate between Alice's and Bob's (Charlie's) system is  $E \simeq 1.0\%$ . The ratio of random sampling is  $\beta = M_t/M = 30\%$ . The security bound is  $\varepsilon_{\rm sec} < 1.0 \times 10^{-5}$  and the robustness bound is  $\varepsilon_{\rm rob} < 1.0 \times 10^{-6}$ . The verification and authentication thresholds, the probability distributions and intensities of decoystate method are shown in the Supplemental Material.

more than 100 km. The signature rate in our protocol can achieve better performance at longer distance than previous protocols due to, among others, the Chernoff bound and the decoy-state method. We anticipate that the signature rate could be significantly increased by adopting tighter bound in the sampling theory, e.g., the tighter Chernoff bound in [26]. Similar to QKD, any photon-number distribution source, such as the coherent-state superpositions [32], can be used for QDS.

We are grateful to the anonymous referees for their valuable comments and insightful suggestions. This work is supported by the Chinese Academy of Sciences and the National Natural Science Foundation of China under Grant No. 61125502.

H.-L. Y. and Y. F. contributed equally to this work.

Note added.— After submitting our manuscript, we became aware of another work implementing QDS with unauthenticated quantum channels and secure classical channels [15].

<sup>\*</sup> zbchen@ustc.edu.cn

D. Chaum and S. Roijakkers, in Advances in Cryptology-CRYPTO'90 (Springer, 1991) pp. 206–214.

<sup>[2]</sup> J. Shikata, G. Hanaoka, Y. Zheng, and H. Imai, in Advances in Cryptology-EUROCRYPT 2002 (Springer, 2002) pp. 434–449.

<sup>[3]</sup> C. M. Swanson and D. R. Stinson, in Information Theo-

- retic Security (Springer, 2011) pp. 100-116.
- [4] P. Wallden, V. Dunjko, A. Kent, and E. Andersson, Phys. Rev. A 91, 042304 (2015).
- [5] J. M. Arrazola, P. Wallden, and E. Andersson, arXiv:1505.07509 (2015).
- [6] D. Gottesman and I. Chuang, arXiv preprint quant-ph/0105032v2 (2001).
- [7] L. Lamport, Technical Report CSL-98, SRI International Palo Alto (1979).
- [8] V. Dunjko, P. Wallden, and E. Andersson, Phys. Rev. Lett. 112, 040502 (2014).
- [9] P. J. Clarke, R. J. Collins, V. Dunjko, E. Andersson, J. Jeffers, and G. S. Buller, Nature Commun. 3, 1174 (2012).
- [10] R. J. Collins, R. J. Donaldson, V. Dunjko, P. Wallden, P. J. Clarke, E. Andersson, J. Jeffers, and G. S. Buller, Phys. Rev. Lett. 113, 040502 (2014).
- [11] V. Scarani, H. Bechmann-Pasquinucci, N. J. Cerf, M. Dušek, N. Lütkenhaus, and M. Peev, Rev. Mod. Phys. 81, 1301 (2009).
- [12] H.-K. Lo, M. Curty, and K. Tamaki, Nature Photon. 8, 595 (2014).
- [13] Y. Fu, H.-L. Yin, T.-Y. Chen, and Z.-B. Chen, Phys. Rev. Lett. 114, 090501 (2015).
- [14] R. Amiri and E. Andersson, Entropy 17, 5635 (2015).
- [15] R. Amiri, P. Wallden, A. Kent, and E. Andersson, arXiv:1507.02975 (2015).
- [16] A. Chefles, Phys. Rev. A 64, 062305 (2001).
- [17] R. Renner, PhD thesis, ETH Zurich. Preprint arXiv:0512258 (2005).
- [18] V. Scarani, A. Acín, G. Ribordy, and N. Gisin, Phys. Rev. Lett. 92, 057901 (2004).
- [19] K. Tamaki and H.-K. Lo, Phys. Rev. A 73, 010302 (2006).
- [20] B. Korzh, C. C. W. Lim, R. Houlmann, N. Gisin, M. J. Li, D. Nolan, B. Sanguinetti, R. Thew, and H. Zbinden, Nature Photon. 9, 163 (2015).
- [21] M. Tomamichel, C. C. W. Lim, N. Gisin, and R. Renner, Nature Commun. 3, 634 (2012).
- [22] H. Chernoff, Ann. Math. Stat. 23, 493 (1952).
- [23] M. Curty, F. Xu, W. Cui, C. C. W. Lim, K. Tamaki, and H.-K. Lo, Nature Commun. 5, 3732 (2014).
- [24] X.-B. Wang, Phys. Rev. Lett. **94**, 230503 (2005).
- [25] H.-K. Lo, X. Ma, and K. Chen, Phys. Rev. Lett. 94, 230504 (2005).
- [26] Y.-L. Tang, H.-L. Yin, S.-J. Chen, Y. Liu, W.-J. Zhang, X. Jiang, L. Zhang, J. Wang, L.-X. You, J.-Y. Guan, D.-X. Yang, Z. Wang, H. Liang, Z. Zhang, N. Zhou, X. Ma, T.-Y. Chen, Q. Zhang, and J.-W. Pan, Phys. Rev. Lett. 113, 190501 (2014).
- [27] Y.-L. Tang, H.-L. Yin, X. Ma, C.-H. F. Fung, Y. Liu, H.-L. Yong, T.-Y. Chen, C.-Z. Peng, Z.-B. Chen, and J.-W. Pan, Phys. Rev. A 88, 022308 (2013).
- [28] X. Ma, B. Qi, Y. Zhao, and H.-K. Lo, Phys. Rev. A 72, 012326 (2005).
- [29] C.-H. F. Fung, H. F. Chau, and H.-K. Lo, Phys. Rev. A 84, 020303 (2011).
- [30] C.-H. F. Fung, K. Tamaki, and H.-K. Lo, Phys. Rev. A 73, 012337 (2006).
- [31] F. Marsili, V. B. Verma, J. A. Stern, S. Harrington, A. E. Lita, T. Gerrits, I. Vayshenker, B. Baek, M. D. Shaw, R. P. Mirin, and S. W. Nam, Nature Photon. 7, 210 (2013).
- [32] H.-L. Yin, W.-F. Cao, Y. Fu, Y.-L. Tang, Y. Liu, T.-Y.

Chen, and Z.-B. Chen, Opt. Lett. 39, 5451 (2014).

## SUPPLEMENTAL MATERIAL: PRACTICAL QUANTUM DIGITAL SIGNATURE

#### I. TECHNICAL LEMMAS

In this section we introduce four lemmas which are used throughout this paper.

Lemma 1. Chernoff bound [1, 2]

Let  $X_1, X_2, \ldots, X_N$  be a set of independent Bernoulli random variables that satisfy  $\Pr(X_i = 1) = p_i$  (not necessarily equal), and  $X := \sum_{i=1}^N X_i$ . The expectation value of X is denoted as  $\lambda := E[X] = \sum_{i=1}^N p_i$ . An observed outcome of X is represented as x. Then, for failure probabilities  $\epsilon_{\rm C}$  and  $\hat{\epsilon}_{\rm C}$ , if  $0 < \sqrt{2\lambda^{-1}\ln(\hat{\epsilon}_{\rm C}^{-1})} < 1$  are met, we have

$$\Pr[x \le \lambda - \Delta_{\mathcal{C}}] < \epsilon_{\mathcal{C}},$$
  
$$\Pr[x \ge \lambda + \hat{\Delta}_{\mathcal{C}}] < \hat{\epsilon}_{\mathcal{C}},$$
(6)

where  $\Delta_C = \sqrt{2\lambda \ln(\epsilon_C^{-1})}$  and  $\hat{\Delta}_C = \sqrt{3\lambda \ln(\hat{\epsilon}_C^{-1})}$ .

Lemma 2. Random sampling without replacement [3]

Let  $\mathcal{X} := \{x_1, x_2, \dots, x_{n+k}\}$  be a list of bits, where the number of ones is unknown. Let  $\mathcal{X}_o$  be a random sample (taken without replacement) of size k of  $\mathcal{X}$ , and let  $\lambda_o = \sum_{x_i \in \mathcal{X}_o} x_i/k$  be the probability of ones observed, where  $0 < \lambda_o < 1/2$ . In addition, let the remaining bits be  $\mathcal{X}_r$  ( $\mathcal{X} = \mathcal{X}_o \bigcup \mathcal{X}_r$ ) with  $\lambda_r = \sum_{x_i \in \mathcal{X}_r} x_i/n$ . Then, for positive failure probability  $\bar{\epsilon}$ , we have

$$\Pr[\lambda_{\rm r} \ge \lambda_{\rm o} + g(n, k, \lambda_{\rm o}, \bar{\epsilon})] < \bar{\epsilon}, \tag{7}$$

where

$$g(n,k,\lambda_{o},\bar{\epsilon}) := \sqrt{\frac{2(n+k)\lambda_{o}(1-\lambda_{o})}{nk}} \ln \frac{\sqrt{n+k}C(n,k,\lambda_{o})}{\sqrt{2\pi nk\lambda_{o}(1-\lambda_{o})\bar{\epsilon}}},$$

$$C(n,k,\lambda_{o}) := \exp\left(\frac{1}{8(n+k)} + \frac{1}{12k} - \frac{1}{12k\lambda_{o}+1} - \frac{1}{12k(1-\lambda_{o})+1}\right).$$
(8)

Lemma 3. Relative Hamming distance

Let  $[n] := \{1, 2, ..., n\}$  and  $\mathcal{X} := \{x_1, x_2, ..., x_n\}$  be an *n*-bit string,  $x_i \in \{0, 1\}$ . We define the relative Hamming distance between two strings  $\mathcal{X}, \mathcal{Y} \in \{0, 1\}^n$  as

$$d_{\mathcal{H}}(\mathcal{X}, \mathcal{Y}) = \frac{1}{n} |\{i \in [n] : x_i \oplus y_i = 1\}|.$$

$$(9)$$

Lemma 4. Central limit theorem—Standard error analysis method [4]

Let  $X_1, X_2, \ldots, X_N$  be a set of independent and identical distribution Bernoulli random variables that satisfy  $\Pr(X_i = 1) = p$ , and let  $X := \sum_{i=1}^N X_i$ . The expectation value and variance X are denoted as  $\lambda := E[X] = Np$  and  $\sigma^2 := Var[X] = Np(1-p), \ \sigma \approx \sqrt{Np} = \sqrt{\lambda}$  with p << 1. An observed outcome of X is represented as x. When  $N \to \infty$ , for any fixed  $\beta > 0$  we have

$$\Pr[x \ge \lambda + \beta \sigma] \to \frac{1}{\sqrt{2\pi}} \int_{\beta}^{\infty} e^{-\frac{t^2}{2}} dt,$$

$$\Pr[x \le \lambda - \beta \sigma] \to \frac{1}{\sqrt{2\pi}} \int_{\beta}^{\infty} e^{-\frac{t^2}{2}} dt,$$
(10)

#### II. SECURITY ANALYSIS

In this section, we discuss the security of a class of three-participant QDS protocols in detail. We analyze the security for the QDS protocols with different encoding and measurement schemes, such as the encoding and measurement method of four-state Scarani-Acin-Ribordy-Gisin 2004 (SARG04) protocol [5] (four-state QDS) and of six-state SARG04 protocol [6] (six-state QDS). The key part of these protocols is that Alice sends quantum states that cannot

be unambiguously distinguished by Bob and Charlie. If the quantum states can be unambiguously distinguished, the adversary can acquire all information of valid quantum states exploiting a large channel loss. Only Alice knows all information of the quantum states. Bob and Charlie can simply acquire partial and nonidentical information of the quantum states Alice prepares. Bob has only partial knowledge of the quantum states that Charlie has a conclusive result.

We define a QDS scheme to have  $\varepsilon_{\rm unf}$ -unforgeability, representing that the probability for an adversary to create a valid signature is not greater than  $\varepsilon_{\rm unf}$ . Similarly, we say a protocol is with  $\varepsilon_{\rm nor}$ -non-repudiation when the probability for the signer to repudiate a legitimate signature is not greater than  $\varepsilon_{\rm nor}$ . Thereby, a QDS protocol is defined to have  $\varepsilon_{\rm sec}$ -security when it satisfies both  $\varepsilon_{\rm unf}$ -unforgeability and  $\varepsilon_{\rm nor}$ -non-repudiation, with  $\varepsilon_{\rm unf} + \varepsilon_{\rm nor} \leq \varepsilon_{\rm sec}$ . Considering robustness,  $\varepsilon_{\rm rob}$  is the probability that the protocol will be aborted even with the absence of an adversary.

#### A. Security against repudiation

In a repudiation situation, the dishonest signer Alice successfully cheats two honest recipients Bob and Charlie. Here, Charlie selects the test bits which can be regarded as the random sampling since Charlie is an honest participant. We exploit the technique introduced in Ref. [7] to prove that the general quantum repudiation attack (i.e., coherent attack) relative to individual repudiation attack does not provide any advantage. For each possible future message to be signed, m=0 and m=1, Alice sends N quantum states  $\rho_{B_1,C_1,...,B_NC_N}$  (arbitrary form) to Bob and Charlie, respectively. Therein, M quantum states are received both by Bob and Charlie. Bob and Charlie directly measure the received quantum states and store them as classical bits. Charlie randomly selects  $M_t$  bits from M bits as the test bits in the estimation stage. The remaining  $M_u = M - M_t$  untested bits are used in the messaging stage. If and only if both Bob and Charlie receive a quantum state can the event be used for providing the security against repudiation. Otherwise, Alice can simply make Bob accept the message but Charlie reject it. In the six-state QDS, for each received quantum state, the probability is  $P^c = 1/6$  that Bob (Charlie) has a conclusive result combining with the set of quantum state in the ideal case ( $P^c = 1/4$  for four-state QDS). Alice is not able to know which quantum state can be confirmed by Bob or Charlie. Therefore, from the perspective of Alice, she must treat each quantum state received by Bob (Charlie) in the same way. We define 1(0) as the event that the measurement result of Bob or Charlie mismatches (matches) Alice's announcement. If Bob or Charlie does not have a conclusive result, the result is considered to match Alice's announcement automatically. We encode each matching result of Bob's and Charlie's untested bits as classical-quantum state  $|\varphi_B^u\rangle$  and  $|\varphi_C^u\rangle$ , respectively, with  $\varphi_B^u, \varphi_C^u = 0, 1$ .

The classical-quantum state of matching outcomes of Bob and Charlie used in the messaging stage can be written as

$$\rho_B^u = \sum_{\varphi_{B_1}^u, \dots, \varphi_{B_{M_u}}^u} p(\varphi_{B_1}^u, \dots, \varphi_{B_{M_u}}^u) \bigotimes_{i=1}^{M_u} |\varphi_{B_i}^u\rangle \langle \varphi_{B_i}^u|,$$

$$\rho_C^u = \sum_{\varphi_{C_1}^u, \dots, \varphi_{C_{M_u}}^u} p(\varphi_{C_1}^u, \dots, \varphi_{C_{M_u}}^u) \bigotimes_{i=1}^{M_u} |\varphi_{C_i}^u\rangle \langle \varphi_{C_i}^u|.$$
(11)

The successful repudiation probability relies on the state  $\rho^u$ ,

$$\rho^u = \rho_R^u \otimes \rho_C^u. \tag{12}$$

The repudiation process can be described by the following classical-quantum state

$$\mathcal{R}ep(\rho^u) = p(\rho^u)|Suc\rangle\langle Suc| + [1 - p(\rho^u)]|Fai\rangle\langle Fai|, \tag{13}$$

where the orthogonal states  $|Suc\rangle$  and  $|Fai\rangle$  represent success and failure of repudiation, respectively. The state  $\rho^u$  is a convex combination of states,

$$\rho^{u} = \sum_{\varphi_{B_{1}}^{u}, \varphi_{C_{1}}^{u}, \dots, \varphi_{B_{M_{u}}}^{u}, \varphi_{C_{M_{u}}}^{u}} p(\varphi_{B_{1}}^{u}, \dots, \varphi_{B_{M_{u}}}^{u}) p(\varphi_{C_{1}}^{u}, \dots, \varphi_{C_{M_{u}}}^{u}) \bigotimes_{i=1}^{M_{u}} |\varphi_{B_{i}}^{u}\rangle \langle \varphi_{B_{i}}^{u}| |\varphi_{C_{i}}^{u}\rangle \langle \varphi_{C_{i}}^{u}|$$

$$= \sum_{j} p(j) \rho_{j}.$$

$$(14)$$

The successful repudiation probability is given by

$$\operatorname{Tr}[|Suc\rangle\langle Suc|\mathcal{R}ep(\rho^{u})] = \operatorname{Tr}\left[|Suc\rangle\langle Suc|\mathcal{R}ep\left(\sum_{j}p(j)\rho_{j}\right)\right]$$

$$= \sum_{j}p(j)\operatorname{Tr}[|Suc\rangle\langle Suc|\mathcal{R}ep(\rho_{j})]$$

$$= \sum_{j}p(j)p(\rho_{j}).$$
(15)

Since  $\sum_{j} p(j)p(\rho_{j})$  is a convex combination of probabilities and  $\sum_{j} p(j) = 1$ , we have

$$\sum_{j} p(j)p(\rho_j) \le \sum_{j} p(j) \max_{j} p(\rho_j) = \max_{j} p(\rho_j).$$
(16)

Therefore, the maximum value of the successful repudiation probability is acquired based on one individual state  $\rho_j$ . That is, the optimal individual repudiation attack can give out the upper bound of the repudiation attack.

In the individual repudiation attack, Alice sends individual and possibly different quantum states to Bob and Charlie. Each pair of the quantum states Bob and Charlie receive are not correlated with others and not required to be identical. The matching result of Bob's and Charlie's untested bits (used in the messaging stage) can be regarded as independent Bernoulli random variables that satisfy  $\Pr(\varphi_{B_i}^u=1)=p_B^i$  and  $\Pr(\varphi_{C_i}^u=1)=p_C^i$ ,  $i\in\{1,2,\ldots,M_u\}$ . Let  $\bar{X}_B=1/M_u\sum_i\varphi_{B_i}^u$  and  $\bar{X}_C=1/M_u\sum_i\varphi_{C_i}^u$ , the expectation values of  $\bar{X}_B$  and  $\bar{X}_C$  are denoted as  $P_B=1/M_u\sum_ip_B^i$  and  $P_C=1/M_u\sum_ip_C^i$ , respectively. An observed outcome of  $\bar{X}_B$  ( $\bar{X}_C$ ) is represented as  $\bar{x}_B$  ( $\bar{x}_C$ ).

If the authentication mismatching rate satisfies  $\bar{x}_B \leq P_B^c T_a$  ( $P_B^c$  represents the probability of Bob's conclusive results), Bob accepts the signed message. By exploiting Lemma 1, the probability of Bob accepting (denoted as BA) a valid message can be given by

$$\Pr(BA) = \Pr(P_B - \bar{x}_B \ge P_B - P_B^c T_a) \le \exp\left[-\frac{(P_B - P_B^c T_a)^2}{2P_B} M_u\right],\tag{17}$$

where Pr(BA) is a strictly decreasing function for parameter  $P_B$ ,  $1 \ge P_B \ge P_B^c T_a$ . If the verification mismatching rate  $\bar{x}_C \ge P_C^c T_v$  ( $P_C^c$  represents the probability of Charlie's conclusive results), Charlie will reject the signed message. By exploiting Lemma 1, the probability of Charlie rejecting (denoted as CR) a valid message can be given by

$$\Pr(CR) = \Pr(\bar{x}_C - P_C \ge P_C^c T_v - P_C) \le \exp\left[-\frac{(P_C^c T_v - P_C)^2}{3P_C} M_u\right],\tag{18}$$

where Pr(BA) is a strictly increasing function for parameter  $P_C$ ,  $0 < P_C < P_C^c T_v$ .

A successful repudiation means that Bob accepts the signed message and Charlie rejects it. The probability can be written as

$$\Pr(BA, CR) \le \sup\{\min\{\Pr(BA), \Pr(CR)\}\}. \tag{19}$$

Under reasonable conditions, in order to make the value of Pr(BA, CR) as large as possible, Alice makes parameter  $P_C$  as large as possible and  $P_B$  as small as possible. Because we remove the SWAP test [8] and symmetry operation (optical multiport) [7] (to guarantee that the quantum states that Bob and Charlie receive are identical),  $P_B = P_C$  will no longer be satisfied. However, we can restrict the difference between  $P_C$  and  $P_B$ . Thereby, the upper bound of the successful repudiation probability can be restricted.

For all quantum states both received by Bob and Charlie, Bob (Charlie) records a string of data  $\mathcal{Y}_B = \{y_{B_1}, y_{B_2}, \dots, y_{B_M}\}$  ( $\mathcal{Y}_C = \{y_{C_1}, y_{C_2}, \dots, y_{C_M}\}$ ). Here,  $y_{B_i}$  represents the ith data and one has  $y_{B_i} \in \{0, 1, \bot\}$ .  $y_{B_i} = 0, 1$  ( $y_{B_i} = \bot$ ) represents that Bob has a conclusive (inconclusive) outcome. Let  $\mathcal{Y}_B^t$  ( $\mathcal{Y}_C^t$ ) be the test bit string which is a random sample of size  $M_t$  of  $\mathcal{Y}_B$  ( $\mathcal{Y}_C$ ) and the remaining untested bit string is  $\mathcal{Y}_B^u$  ( $\mathcal{Y}_C^u$ ). Similarly, the bit string of Alice is  $\mathcal{Y}_A$  ( $\mathcal{Y}_A = \mathcal{Y}_A^t \bigcup \mathcal{Y}_A^u$ ) and we have  $y_{A_i} \in \{0, 1\}$  for the quantum states prepared by Alice. As is clear from the above descriptions, we have  $\varphi_{B_i}^u = y_{A_i}^u \oplus y_{B_i}^u$  and  $\varphi_{C_i}^u = y_{A_i}^u \oplus y_{C_i}^u$  ( $0, 1 \oplus \bot := 0$ ). Let  $\mathcal{Y}_B^c = \mathcal{Y}_B^{ct} \cup \mathcal{Y}_B^{cu}$  and  $\mathcal{Y}_C^c = \mathcal{Y}_C^{ct} \cup \mathcal{Y}_C^c$  represent the bit strings of Bob's and Charlie's conclusive results, respectively.  $\mathcal{Y}_{AB}^c = \mathcal{Y}_{AB}^{ct} \cup \mathcal{Y}_{AB}^{cu}$  represents Alice announcing the bit string corresponding to  $\mathcal{Y}_C^c = \mathcal{Y}_B^{ct} \cup \mathcal{Y}_B^{cu}$ , while  $\mathcal{Y}_A^c = \mathcal{Y}_A^{ct} \cup \mathcal{Y}_A^{cu}$  represents Alice announcing the bit string corresponding to  $\mathcal{Y}_C^c = \mathcal{Y}_C^{ct} \cup \mathcal{Y}_C^{cu}$ . Let  $\mathcal{Z}_B^c = \mathcal{Z}_B^{ct} \cup \mathcal{Z}_B^{cu}$  ( $\mathcal{Z}_C^c = \mathcal{Z}_C^{ct} \cup \mathcal{Z}_C^{cu}$ ) represent the bit




FIG. 3. Schematic representation of different bit strings. The black-frame rectangle represents the string of test bits. The yellow-frame rectangle represents the string of untested bits. The red shadow represents the bit string of Bob's conclusive results and the blue shadow represents the bit string of Charlie's conclusive results.

string of Bob (Charlie) given that Bob and Charlie both have conclusive results, and the corresponding bit string of Alice is  $\mathcal{Z}_A^c = \mathcal{Z}_A^{ct} \cup \mathcal{Z}_A^{cu}$ . A visualized schematic of the relationship between the above bit strings are shown in Fig. 3. Exploiting Lemma 3 and the random sampling theorem, for the arbitrary bit string Alice announces, the expectation value  $\Delta$  can be given by

$$\Delta = d_{\mathrm{H}}(\mathcal{Z}_{A}^{cu}, \mathcal{Z}_{C}^{cu}) \ge d_{\mathrm{H}}(\mathcal{Z}_{A}^{cu}, \mathcal{Z}_{C}^{cu}) - d_{\mathrm{H}}(\mathcal{Z}_{A}^{cu}, \mathcal{Z}_{B}^{cu})$$

$$= d_{\mathrm{H}}(\mathcal{Y}_{AC}^{cu}, \mathcal{Y}_{C}^{cu}) - d_{\mathrm{H}}(\mathcal{Y}_{AB}^{cu}, \mathcal{Y}_{B}^{cu})$$

$$= d_{\mathrm{H}}(\mathcal{Y}_{A}^{u}, \mathcal{Y}_{C}^{u})/P_{C}^{c} - d_{\mathrm{H}}(\mathcal{Y}_{A}^{u}, \mathcal{Y}_{B}^{u})/P_{B}^{c}$$

$$= P_{C}/P_{C}^{c} - P_{B}/P_{B}^{c}.$$
(20)

The test distance  $\Delta_t$  can be given by

$$\Delta_t = d_{\mathcal{H}}(\mathcal{Z}_B^{ct}, \mathcal{Z}_C^{ct}) \le d_{\mathcal{H}}(\mathcal{Z}_A^{ct}, \mathcal{Z}_B^{ct}) + d_{\mathcal{H}}(\mathcal{Z}_A^{ct}, \mathcal{Z}_C^{ct})$$

$$= d_{\mathcal{H}}(\mathcal{Y}_{AB}^{ct}, \mathcal{Y}_B^{ct}) + d_{\mathcal{H}}(\mathcal{Y}_{AC}^{ct}, \mathcal{Y}_C^{ct}) = e_B^c + e_C^c.$$
(21)

Here,  $e_B^c$  ( $e_C^c$ ) is the mismatching rate between Bob's (Charlie's) conclusive results of test bits and Alice's announcement bits, which can be acquired in the estimation stage. Taking into account the random sampling without replacement theorem in Lemma 2, we have

$$\Delta = \Delta_t + \delta_2, \quad \delta_2 = g[P_C^c P_B^c M_u, P_C^c P_B^c M_t, \Delta_t, \epsilon_2], \tag{22}$$

where  $\epsilon_2$  is the failure probability,  $P_C^c P_B^c M_u$  and  $P_C^c P_B^c M_t$  are the number of untested bits and test bits given that both Bob and Charlie have the conclusive results, respectively.

From Eq. (17)-Eq. (19) we know that the optimal probability that Bob accepts a message while Charlie rejects it is

$$\varepsilon_2 = \Pr(BA, CR) = \exp\left[-\frac{(A - P_B^c T_a)^2}{2A} M_u\right],\tag{23}$$

where  $A = P_B$  is a physical solution of the following equation and inequalities

$$\frac{(A - P_B^c T_a)^2}{2A} = \frac{\left[P_C^c T_v - P_C^c \left(A/P_B^c + \Delta\right)\right]^2}{3P_C^c \left(A/P_B^c + \Delta\right)}, 
P_B^c T_a < A < P_B^c (T_v - \Delta).$$
(24)

The protocol is with  $\varepsilon_{\text{nor}}$ -non-repudiation, where  $\varepsilon_{\text{nor}} = \varepsilon_2 + \epsilon_2$ .

### B. Security against forgery

In a forgery situation, the dishonest recipient, Bob, can successfully deceive two honest participants, i.e., the signer Alice and the other recipient Charlie. Bob authenticates the validity of the message sent by Alice, while Charlie verifies the validity of the message forwarded by Bob. Here, the test bits Charlie selects can be regarded as the

random sampling since Charlie is an honest participant. The forgery is successful when Charlie accepts (denoted as CA) the forged (tampered) message forwarded by Bob. For all conclusive measurement outcomes of the untested bits, Charlie records a string of data  $\mathcal{Y}_C^{cu} = \{y_{C_1}^{cu}, y_{C_2}^{cu}, \dots, y_{C_{L_c}}^{cu}\}$ , where  $L_c = P_C^c M_u$  is the number of conclusive measurement outcomes of the untested bits. It is obvious to see  $\mathcal{Y}_C^{cu} \subseteq \mathcal{Y}_C^u$  and  $y_{C_i}^{cu} \in \{0,1\}$  for  $i \in \{1,\dots,L_c\}$ . Let  $\mathcal{Y}_{BF}^{cu} = \{y_{BF_1}^{cu}, y_{BF_2}^{cu}, \dots, y_{BF_{L_c}}^{cu}\}$  represent the bit string Bob forwards corresponding to  $\mathcal{Y}_C^{cu}$ . We consider the case that Bob is restricted to collective forgery attack in which his optimal strategy is to correctly guess the information of each quantum state as much as possible. We assume that the upper bound of Bob's information  $I_{BC}$  about Charlie's conclusive result bits can be acquired with failure probability  $\epsilon_1$ . Note that the values of estimating the information are different for various protocols and will be analyzed in the following section. Let  $S_c$  be the mismatching rate between  $\mathcal{Y}_{BF}^{cu}$  and  $\mathcal{Y}_C^{cu}$ . In order to optimally implement the forgery attack, Bob will make  $S_c$  reach the minimum value with  $I_{BC}$ . So the minimum mismatching rate  $S_c$  can be given by [9, 10]

$$H(S_c) \ge H_{max}(C|B) \ge H_{min}(C|B) = 1 - I_{BC},$$
 (25)

where  $H(x) = -x \log_2 x - (1-x) \log_2 (1-x)$  is the binary entropy function. The max-entropy  $H_{max}(C|B)$  is upper bounded by the minimum number of bits of additional information about  $\mathcal{Y}_C^{cu}$  which are needed to perfectly reconstruct  $\mathcal{Y}_C^{cu}$  from  $\mathcal{Y}_{BF}^{cu}$ . The min-entropy  $H_{min}(C|B)$  quantifies the minimum uncertainty that Bob has about  $\mathcal{Y}_C^{cu}$  using the optimal attack strategy.

Let  $\mathcal{X}_C^c = \{\varphi_{C_2}^{cu}, \varphi_{C_2}^{cu}, \dots, \varphi_{C_{L_c}}^{cu}\}$  be a set of independent Bernoulli random variables which represent the matching results between Charlie's conclusive measurement outcomes of the untested bits and those Bob forwards, i.e.,  $\varphi_{C_i}^{cu} = y_{C_i}^{cu} \oplus y_{BF_i}^{cu}$ . Let  $\bar{X}_C^c = 1/L_c \sum_i \varphi_{C_i}^{cu}$ , the expectation value of  $\bar{X}_C^c$  can be given by  $E[\bar{X}_C^c] = S_c$ . An observed outcome of  $\bar{X}_C^c$  is represented as  $\bar{x}_C^c$ . If the verification mismatching rate satisfies  $\bar{x}_C^c \leq T_v$ , Charlie accepts the forged message. There is no chance that Bob successfully forges in the ideal conditions when the verification threshold of Charlie satisfies  $T_v < S_c$ . However, considering the sampling with the case of finite number of independent Bernoulli random values, the observed average value can be less than the expectation value with a negligible probability. By exploiting Lemma 1, the probability that Charlie accepts (denoted as CA) a forged message can be given by

$$\varepsilon_1 = \Pr(CA) = \Pr(S_c - \bar{x}_C^c \ge S_c - T_v) \le \exp\left[-\frac{(S_c - T_v)^2}{2S_c} L_c\right] = \exp\left[-\frac{(S_c - T_v)^2}{2S_c} P_C^c M_u\right]. \tag{26}$$

The protocol is with  $\varepsilon_{\text{unf}}$ -unforgeability, where  $\varepsilon_{\text{unf}} = \varepsilon_1 + \epsilon_1$ . Therefore, the security level of the QDS can be given by

$$\varepsilon_{\text{sec}} = \varepsilon_{\text{nor}} + \varepsilon_{\text{unf}}$$

$$= \varepsilon_1 + \varepsilon_2 + \epsilon_1 + \epsilon_2.$$
(27)

### C. The robustness

 $\varepsilon_{\rm rob}$  is the probability that the protocol is aborted when the adversary is inactive. In the estimation stage, let  $e_B^c$  be the mismatching rate of conclusive results of Bob's test bits. Exploiting Lemma 2, in the messaging stage, the mismatching rate  $E_B^c$  of conclusive results of Bob's untested bits can be given by (with no adversary existing)

$$E_R^c = e_R^c + g[P_R^c M_u, P_R^c M_t, e_R^c, \varepsilon'], \tag{28}$$

where  $\varepsilon'$  is the failure probability,  $P_B^c M_u$  and  $P_B^c M_t$  are the number of untested bits and test bits given that Bob has conclusive results, respectively. If one has  $E_B > T_a$ , Bob rejects (denoted as BR) the message sent by Alice. The probability can be written as

$$\varepsilon_{\text{rob}} = \Pr(BR) < \varepsilon' = h(P_B^c M_u, P_B^c M_t, e_B^c, T_a - e_B^c),$$

$$h(n, k, \lambda, t) = \frac{\exp\left[-\frac{nkt^2}{2(n+k)\lambda(1-\lambda)}\right]C(n, k, \lambda)}{\sqrt{2\pi nk\lambda(1-\lambda)/(n+k)}}.$$
(29)

## III. TWO COPIES OF SINGLE-PHOTON QUANTUM STATES

## A. Two-photon six-state QDS

In the following, we analyze Bob's information  $I_{BC}$  about Charlie's conclusive result bits in the two-photon sixstate QDS in details. Besides, we calculate the signature rate and the corresponding security bound in the practical fiber-based protocol.

We consider the case that Bob is restricted to collective forgery attack in which his optimal strategy is to correctly guess the information of each quantum state as much as possible. Therefore, the attack strategy of Bob in two-photon six-state QDS protocol is equivalent to the eavesdropping attack of Eve in the six-state SARG04-QKD protocol [5, 6] given that the two-photon source has been taken into account (In the QKD protocol, the two communication parties, Alice and Bob, trust each other while the eavesdropper Eve is the untrusted adversary). In the unconditionally secure SARG04-QKD protocol [6], an virtual entanglement-based protocol is proposed. Exploiting the unconditionally secure entanglement distillation protocol with two-photon, the upper bound of  $I_{BC} = I_E = H(e_p|e_b)$  can be estimated [11]. The relationship between phase error rate  $e_p$  and bit error rate  $e_b$  with the six-state SARG04-QKD [6] cannot be provided. Therefore, we generalize the method proposed in Ref [6] to find out the relationship.

Some notations should be defined. The four quantum states are written as  $|\varphi_0\rangle = \cos\frac{\pi}{8}|0_x\rangle + \sin\frac{\pi}{8}|1_x\rangle$ ,  $|\bar{\varphi}_0\rangle = -\sin\frac{\pi}{8}|0_x\rangle + \cos\frac{\pi}{8}|1_x\rangle$ ,  $|\varphi_1\rangle = \cos\frac{\pi}{8}|0_x\rangle - \sin\frac{\pi}{8}|1_x\rangle$  and  $|\bar{\varphi}_1\rangle = \sin\frac{\pi}{8}|0_x\rangle + \cos\frac{\pi}{8}|1_x\rangle$ . Therein,  $|\bar{\varphi}_0\rangle$  and  $|\varphi_0\rangle$  are eigenstates of basis  $\frac{Z+X}{\sqrt{2}}$ ,  $|\bar{\varphi}_1\rangle$  and  $|\varphi_1\rangle$  are eigenstates of basis  $\frac{Z-X}{\sqrt{2}}$ . A filtering operator reads  $F = \sin\frac{\pi}{8}|0_x\rangle\langle 0_x| + \cos\frac{\pi}{8}|1_x\rangle\langle 1_x|$  and a  $-\frac{\pi}{2}$  rotation around Y basis reads  $R = \cos\frac{\pi}{4}I + \sin\frac{\pi}{4}(|1_x\rangle\langle 0_x| - |0_x\rangle\langle 1_x|)$ , note that  $R|\varphi_1\rangle = |\varphi_0\rangle$ .  $T_0 = I$  represents an identity operator,  $T_1 = \cos\frac{\pi}{4}I - i\sin\frac{\pi}{4}\frac{Z+X}{\sqrt{2}}$  represents a  $\frac{\pi}{2}$  rotation around  $\frac{Z+X}{\sqrt{2}}$  basis,  $T_2 = \cos\frac{\pi}{4}I - i\sin\frac{\pi}{4}\frac{Z-X}{\sqrt{2}}$  represents a  $\frac{\pi}{2}$  rotation around  $\frac{Z-X}{\sqrt{2}}$  basis.

The entanglement-based protocol can be describe in the following [6]. For each quantum signal, Alice prepares an entangled state  $|\Psi_{AB}\rangle = (1/\sqrt{2})(|0_z\rangle_A|\varphi_0\rangle_B|\varphi_0\rangle_B + |1_z\rangle_A|\varphi_1\rangle_B|\varphi_1\rangle_B$ . Alice randomly applies a rotation  $T_lR^k$  to system B, with  $l \in \{0, 1, 2\}$  and  $k \in \{0, 1, 2, 3\}$ , then she sends system B to Bob through the insecure (unauthenticated) quantum channel. After some possible intervention from Eve, Bob receives the quantum state. Bob randomly applies the rotation  $R^{-k'}T_{l'}^{-1}$  to the qubit state and a filtering operation whose successful operation is descried by Kraus operator F. A successful filtering corresponds to a conclusive result of Bob. Alice and Bob then publicly announce  $\{k,l\}$  and  $\{k',l'\}$ , meanwhile, they keep the quantum states with k=k',l=l'. Bob randomly chooses some quantum states as test bits. Alice and Charlie measure them in Z basis. Then, they compare the partial measurement outcomes to estimate bit error rates and the information that Eve acquires.

Let  $\rho_{qubit}$  represent a pair of qubit states that Alice and Bob share, which can be given by

$$\rho_{qubit} = \sum_{l=0}^{2} \sum_{k=0}^{3} \hat{P}[I_A \otimes (\sum_{u=0}^{1} F R_B^{-k} T_{l_B}^{-1} E_B^u T_{l_B} R_B^k) | \xi_{l,k,u} \rangle], \tag{30}$$

where

$$|\xi_{l,k,u}\rangle = \frac{1}{\sqrt{2}} [\langle u_x | T_l R^k | \varphi_0 \rangle | 0_z \rangle_A | \varphi_0 \rangle_B + \langle u_x | T_l R^k | \varphi_1 \rangle | 1_z \rangle_A | \varphi_1 \rangle_B],$$

$$E_B^u = \langle 0_x | E_B | u_x \rangle, \quad \hat{P}(X | \Psi \rangle) = X | \Psi \rangle \langle \Psi | X^{\dagger}.$$
(31)

 $E_B$  is a  $4 \times 4$  matrix which depends on Eve's operation and we can safely assume that the final state of Eve's system is a particular state  $|0_x\rangle$ . The probabilities of bit flip and phase shift can be given by

$$p_{bit} = P_X + P_Y,$$
  

$$p_{ph} = P_Z + P_Y,$$
(32)

where

$$P_{X} = \text{Tr}[\rho_{qubit}|\Psi^{+}\rangle\langle\Psi^{+}|],$$

$$P_{Y} = \text{Tr}[\rho_{qubit}|\Psi^{-}\rangle\langle\Psi^{-}|],$$

$$P_{Z} = \text{Tr}[\rho_{qubit}|\Phi^{-}\rangle\langle\Phi^{-}|].$$
(33)

If  $Cp_{bit} + C'p_{fil} \ge p_{ph}$  holds, then  $Ce_b + C' \ge e_p$  is exponentially reliable as the number of successfully filtering states increases [6].  $p_{fil} = \text{Tr}[\rho_{qubit}]$  is the trace of state  $\rho_{qubit}$ . It is very clear to see that  $p_{fil}$ ,  $p_{bit}$  and  $p_{ph}$  are the

functions of eight elements and their conjugates, i.e.,  $p_{fil} = \vec{c}^* A_{fil} \vec{c}^T$ ,  $p_{bit} = \vec{c}^* A_{bit} \vec{c}^T$  and  $p_{ph} = \vec{c}^* A_{ph} \vec{c}^T$ .  $A_{fil}$ ,  $A_{bit}$ , and  $A_{ph}$  are  $8 \times 8$  matrices, the eight elements in  $\vec{c}$  are directly taken from  $E_B$ . If  $CA_{bit} + C'A_{fil} - A_{ph} \ge 0$  is a positive semi-definite matrix,  $Cp_{bit} + C'p_{fil} \ge p_{ph}$  will always be satisfied. After a complex calculation according to the above formulas, we can acquire the relationship between phase error rate and bit error rate

$$e_p = \frac{2 - \sqrt{2}}{4} + \frac{3}{2\sqrt{2}}e_b,\tag{34}$$

in the two-photon six-state SARG04-QKD. Therein, the probability that both bit and phase occur error is  $P_Y = \frac{4+\sqrt{2}}{8}e_b$ . With the same method, for the single-photon six-state SARG04-QKD, we have  $e_p = \frac{3}{2}e_b$  and  $P_Y = \frac{3}{4}e_b$ . In the asymptotic case,  $I_{BC}$  can be given by

$$I_{BC} = I_E = H(e_p|e_b)$$

$$= -(1 + a - e_b - e_p) \log_2 \frac{1 + a - e_b - e_p}{1 - e_b} - (e_p - a) \log_2 \frac{e_p - a}{1 - e_b}$$

$$-(e_b - a) \log_2 \frac{e_b - a}{e_b} - a \log_2 \frac{a}{e_b},$$
(35)

where  $H(e_p|e_b)$  is the conditional Shannon entropy function,  $a=P_Y=\frac{4+\sqrt{2}}{8}e_b$  quantifies the mutual information between bit and phase errors.

Hereafter, the detector error model [12] is applied to estimate the detection probability and error rate of quantum states. In the simulation, we simply apply the case that Alice and Bob do not interfere with the protocol. The overall gain Q can be given by

$$Q = [1 - (1 - Y_0)(1 - \eta_B)][1 - (1 - Y_0)(1 - \eta_C)], \tag{36}$$

which indicates the ratio of the number of Bob's and Charlie's detection coincidence events to Alice's number of emitted signals.  $Y_0$  represents the probability that Bob's (Charlie's) detector clicks when the input of Bob (Charlie) is a vacuum state. Because of active basis selection, we have  $Y_0 = 2p_d(1-p_d)$ , where  $p_d$  represents the dark count rate of each detector.  $\eta_B = \eta_d \times 10^{-\alpha L_{AB}/10}$  ( $\eta_C = \eta_d \times 10^{-\alpha L_{AC}/10}$ ) represents the transmission efficiency from Alice to Bob (Charlie). Here, we consider a widely used fiber-based setup model. Therein,  $\eta_d$  represents the detection efficiency,  $L_{AB}$  ( $L_{AC}$ ) is the distance between Alice and Bob (Charlie),  $\alpha$  is the intrinsic loss coefficient of the fiber. Taking into account the universal squash model [13], the threshold single-photon detector can be used in our scheme. The gain of Bob's conclusive results and Charlie's conclusive results are given by

$$Q_B^c = \left[\frac{1}{3}(1 - \eta_B)Y_0 + \left(\frac{1}{6} + \frac{e_d}{3}\right)\eta_B\right]\left[1 - (1 - Y_0)(1 - \eta_C)\right] = P_B^c Q,$$

$$Q_C^c = \left[\frac{1}{3}(1 - \eta_C)Y_0 + \left(\frac{1}{6} + \frac{e_d}{3}\right)\eta_C\right]\left[1 - (1 - Y_0)(1 - \eta_B)\right] = P_C^c Q,$$
(37)

where  $e_d$  represents the misalignment in the channel. The overall quantum bit error rate (QBER) of Bob's conclusive results and Charlie's conclusive results are given by

$$e_B^c Q_B^c = \left[\frac{1}{6}(1 - \eta_B)Y_0 + \frac{e_d}{3}\eta_B\right] [1 - (1 - Y_0)(1 - \eta_C)],$$

$$e_C^c Q_C^c = \left[\frac{1}{6}(1 - \eta_C)Y_0 + \frac{e_d}{3}\eta_C\right] [1 - (1 - Y_0)(1 - \eta_B)],$$
(38)

The amount of Charlie's randomly selected of test bits is  $M_t = \beta QN$ , and the remaining bits  $M_u = (1 - \beta)QN$  is untested bits. In the QDS protocol,  $e_b$  is the expectation value of mismatching rate between Alice's bits and Charlie's conclusive result bits in the untested portion. Therefore  $e_b = e_C^c + \delta_1$ ,  $\delta_1$  is the finite sample size effect which can be quantified by the random sampling without replacement theorem [3] with failure probability  $\epsilon_1$ . Therefore, exploiting Lemma 2, we have

$$\delta_1 = g[P_C^c M_u, P_C^c M_t, e_C^c, \epsilon_1]. \tag{39}$$

Note that the security thresholds satisfy  $T_a < T_v < S_c$ , the supremum of  $S_c$  can be given by

$$H(\sup\{S_c\}) = 1 - H(\inf\{e_p|e_b\}),$$
  
= 1 -  $H(\frac{2 - \sqrt{2}}{4}).$  (40)

Thus, the supremum of  $S_c$  is 7.9135% in the ideal case.

## B. Two-photon four-state QDS

In the two-photon four-state QDS scheme, there are four single-photon BB84 quantum states  $|H\rangle$ ,  $|V\rangle$ ,  $|+\rangle = (|H\rangle + |V\rangle)/\sqrt{2}$ ,  $|-\rangle = (|H\rangle - |V\rangle)/\sqrt{2}$ . The four states can be divided into four sets  $\{|H\rangle, |+\rangle\}$ ,  $\{|+\rangle, |V\rangle\}$ ,  $\{|V\rangle, |-\rangle\}$ ,  $\{|-\rangle, |H\rangle\}$ , where the first state from each set represents logic 0 and the second state logic 1. In addition to the preparation of quantum states, other processes are the same with the two-photon six-state QDS scheme.

The entanglement distillation protocol can be converted to the unconditionally secure two-photon four-state SARG04-QKD. In the asymptotic case, the relationship between the phase error rate and the bit error rate can be given by [6]

$$e_p = \min_{x} \left\{ xe_b + \frac{3 - 2x + \sqrt{6 - 6\sqrt{2}x + 4x^2}}{6} \right\}, \forall x.$$
 (41)

Meanwhile,  $a = P_Y = 0$  corresponds to no mutual information between bit and phase errors.

For the two-photon four-state QDS, the overall gain Q is given by

$$Q = [1 - (1 - Y_0)(1 - \eta_B)][1 - (1 - Y_0)(1 - \eta_C)]. \tag{42}$$

The gain of Bob's conclusive results and Charlie's conclusive results can be written as

$$Q_B^c = \left[\frac{1}{2}(1 - \eta_B)Y_0 + \left(\frac{1}{4} + \frac{e_d}{2}\right)\eta_B\right]\left[1 - (1 - Y_0)(1 - \eta_C)\right] = P_B^c Q,$$

$$Q_C^c = \left[\frac{1}{2}(1 - \eta_C)Y_0 + \left(\frac{1}{4} + \frac{e_d}{2}\right)\eta_C\right]\left[1 - (1 - Y_0)(1 - \eta_B)\right] = P_C^c Q.$$
(43)

The overall QBER of Bob's conclusive results and Charlie's conclusive results are given by

$$e_B^c Q_B^c = \left[\frac{1}{4}(1 - \eta_B)Y_0 + \frac{e_d}{2}\eta_B\right] [1 - (1 - Y_0)(1 - \eta_C)],$$

$$e_C^c Q_C^c = \left[\frac{1}{4}(1 - \eta_C)Y_0 + \frac{e_d}{2}\eta_C\right] [1 - (1 - Y_0)(1 - \eta_B)].$$
(44)

The minimum mismatching rate  $S_c$  can be given by

$$H(S_c) = 1 - H\left(\min_{x} \left\{ xe_b + \frac{3 - 2x + \sqrt{6 - 6\sqrt{2}x + 4x^2}}{6} \right\} \right),$$

$$e_b = e_C^c + \delta_1.$$
(45)

It is obvious to see that the supremum of  $S_c$  is 7.9135% in the two-photon four-state QDS, which is equal to that in the two-photon six-state QDS. However, the six-state scheme is more robust than the one with four-state, for instance, given  $e_b = 1\%$ , one has  $S_c = 7.4564\%$  for six-state and  $S_c = 4.5035\%$  for four-state.

## C. Simulation results

For simulation purposes, we employ the following experimental parameters: the intrinsic loss coefficient of the ultralow-loss telecom fiber channel is  $\alpha=0.16$  dB km<sup>-1</sup> [3]. For the superconducting nanowire single-photon detectors, the detection efficiency is  $\eta_d=93\%$  and the dark count rate is  $p_d=1.0\times 10^{-7}$  [14]. The misalignment-error probability is  $e_d=0.5\%$ , corresponding to the QBER,  $E\simeq 1.0\%$  of Alice's and Bob's (Charlie's) systems. We simulate the signature rate R=1/(2N) of our two-photon six-state (four-state) QDS, as functions of total secure transmission distance L, which are shown in Fig. 2 in the main text. Considering symmetry, the distance between Alice and Bob (Charlie) is L/2. The verification and authentication thresholds  $\{T_v, T_a\}$  of two-photon six-state (four-state) QDS is  $\{6.45\%, 1.50\%\}$  ( $\{4.05\%, 1.20\%\}$ ). The ratio of random sampling is  $\beta=M_t/M=30\%$ . The failure probabilities are  $\epsilon_1=\epsilon_2=1.0\times 10^{-6}$ . The security bound is  $\varepsilon_{\rm sec}<1.0\times 10^{-5}$  and the robustness bound is  $\varepsilon_{\rm rob}<1.0\times 10^{-6}$ .

## D. Both Bob and Charlie randomly select $M_t/2$ bits as test bits

Here, we suppose both Bob and Charlie randomly select  $M_t/2$  bits as test bits in the estimation stage. For the case of repudiation attack, Alice is dishonest while both Bob and Charlie are honest. Therefore, all  $M_t$  test bits come from random sampling. We have

$$\Delta = \Delta_t + \delta_2, \quad \delta_2 = g[P_C^c P_B^c M_u, P_C^c P_B^c M_t, \Delta_t, \epsilon_2], \tag{46}$$

where  $\epsilon_2$  is the failure probability.

For the forgery attack, only one recipient is dishonest. Both Bob and Charlie could be the authenticator (first recipient), i.e., the roles of Bob and Charlie are equivalent, since both Bob and Charlie randomly select  $M_t/2$  bits as test bits. Without loss of generality, we say Bob is the dishonest authenticator in the forgery attack. For the honest recipient Charlie, he can trust the signer in the forgery attack. Therefore, only  $M_t/2$  test bits selected by the honest recipient can be regarded as coming from random sampling. If the honest recipient Charlie is the second person selecting the test bits, Charlie randomly selects  $M_t/2$  bits from  $M_t/2 + M_u$  bits. We have

$$e_b = e_C^c + \delta_1, \quad \delta_1 = g[P_C^c M_u, P_C^c M_t/2, e_C^c, \epsilon_1],$$
 (47)

where  $\epsilon_1$  is the failure probability. If Charlie is the first person to select the test bits, Charlie randomly selects  $M = M_t/2$  bits from  $M_t + M_u$  bits. Therefore, the total mismatching rate of conclusive result bits in  $M_u$  untested bits plus  $M_t/2$  bits selected by Bob can be given by

$$e_{total} = e_C^c + \delta_1, \quad \delta_1 = g[(P_C^c M_u + P_C^c M_t/2), P_C^c M_t/2, e_C^c, \epsilon_1].$$
 (48)

The mismatching rate  $e_C^{cbs}$  of conclusive result bits in  $M_t/2$  bits selected by Bob can be calculated in the estimation. Therefore the mismatching rate of conclusive result bits in  $M_u$  can be given by

$$e_b = \frac{e_{total} P_C^c (M_u + M_t/2) - e_C^{cbs} P_C^c M_t/2}{M_u},$$
(49)

where  $e_C^{cbs} = e_C^c$  when Bob does not interfere with the protocol.

#### IV. WEAK COHERENT STATE

Practically, compared with the single-photon source, the weak coherent state of laser is more widely applied in quantum information. When the phases of weak coherent states are randomized, the density matrix can be written as a mixture of photon number states,

$$\rho = \frac{1}{2\pi} \int_0^{2\pi} \left| e^{i\theta} \sqrt{\mu} \right\rangle \left\langle e^{i\theta} \sqrt{\mu} \right| d\theta = \sum_{n=0}^{\infty} e^{-\mu} \frac{\mu^n}{n!} |n\rangle \langle n|.$$
 (50)

For QDS with phase-randomized weak coherent state source, the main process is the same with the one with two-copies of single-photon source. Therefore, we only add the different parts in details. We remark that any photon-number distribution of the sources can be used in our QDS protocol, such as the coherent-state superpositions [15].

## A. Practical QDS with Scheme I

Distribution stage: Alice randomly prepares weak coherent state pulses with four intensities of  $\mu, \nu, \omega, 0$ , with  $\mu > \nu > \omega > 0$ . The phases of Alice's signal laser pulses are internally modulated [16], which simplifies the complex phase randomization process and guarantees the security against unambiguous-state-discrimination attacks [17]. Among them, the intensities of the signal-state  $\mu$  and two decoy states  $\nu, \omega$  are modulated by an amplitude modulator, while the vacuum state is generated by providing no laser-triggering signal so as to ensure the fidelity of the vacuum state. The polarization encoding weak coherent state pulse is divided into two equivalent pulses by a 50:50 beam splitter. One pulse is sent to Bob and the other one to Charlie.

Estimation stage: Alice announces the intensity information of each pulse. Then he announces the polarization information of all decoy-state and a portion,  $\beta$  (0 <  $\beta$  < 1) of the signal-state, which is randomly selected by Bob

or Charlie. For signal-state, the  $\beta$  portion data are used as test bits, while the remaining are used in the messaging stage.

Note that in a repudiation case, the dishonest signer Alice successfully cheats two honest recipients Bob and Charlie. Thus, the test bits Charlie or Bob select can be regarded as the random sampling since Charlie (Bob) is honest in the repudiation case. Therefore the test bits can be used for the security against the repudiation attack. In a forgery case, only one recipient is dishonest while the signer is honest. The decoy states are randomly prepared by Alice which can be used to prove the security against forgery attack. Therefore, the roles of Bob and Charlie are equivalent in the decoy-state-based QDS protocol, both Bob and Charlie could be the authenticator.

1. Six-state QDS with phase-randomized weak coherent states

The overall gain  $Q_{\lambda}$  can be given by

$$Q_{\lambda} = [1 - (1 - Y_0)e^{-\frac{\lambda}{2}\eta_B}][1 - (1 - Y_0)e^{-\frac{\lambda}{2}\eta_C}], \tag{51}$$

where  $\lambda \in \{\mu, \nu, \omega, 0\}$ . The gain of Bob's conclusive results and Charlie's conclusive results are given by

$$Q_{B\lambda}^{c} = \frac{1}{3} [Y_{0}e^{-\frac{\lambda}{2}\eta_{B}} + (\frac{1}{2} + e_{d})(1 - e^{-\frac{\lambda}{2}\eta_{B}})][1 - (1 - Y_{0})e^{-\frac{\lambda}{2}\eta_{C}}] = P_{B\lambda}^{c}Q_{\lambda},$$

$$Q_{C\lambda}^{c} = \frac{1}{3} [Y_{0}e^{-\frac{\lambda}{2}\eta_{C}} + (\frac{1}{2} + e_{d})(1 - e^{-\frac{\lambda}{2}\eta_{C}})][1 - (1 - Y_{0})e^{-\frac{\lambda}{2}\eta_{B}}] = P_{C\lambda}^{c}Q_{\lambda}$$

$$= \sum_{n=0}^{\infty} e^{-\lambda} \frac{\lambda^{n}}{n!} Y_{Cn},$$
(52)

where  $Y_{Cn}$  is the yield given that Alice sends n-photon pulse, both Bob's and Charlie's detectors click and Charlie has a conclusive result. The overall QBER of Bob's conclusive results and Charlie's conclusive results are given by

$$e_{B\lambda}^{c}Q_{B\lambda}^{c} = \frac{1}{3} \left[ \frac{1}{2} e^{-\frac{\lambda}{2}\eta_{B}} Y_{0} + e_{d} (1 - e^{-\frac{\lambda}{2}\eta_{B}}) \right] \left[ 1 - (1 - Y_{0})e^{-\frac{\lambda}{2}\eta_{C}} \right],$$

$$e_{C\lambda}^{c}Q_{C\lambda}^{c} = \frac{1}{3} \left[ \frac{1}{2} e^{-\frac{\lambda}{2}\eta_{C}} Y_{0} + e_{d} (1 - e^{-\frac{\lambda}{2}\eta_{C}}) \right] \left[ 1 - (1 - Y_{0})e^{-\frac{\lambda}{2}\eta_{B}} \right]$$

$$= \sum_{n=0}^{\infty} e^{-\lambda} \frac{\lambda^{n}}{n!} e_{Cn} Y_{Cn},$$
(53)

where  $e_{Cn}$  is the QBER of *n*-photon given that Alice sends *n*-photon pulse, both Bob's and Charlie's detectors click and Charlie has a conclusive result. Exploiting the decoy-state method [18, 19], the yield  $Y_{C2}$  and QBER  $e_{C2}$  of two-photon components in signal-state can be estimated. Expand Eq.(52), we get

$$Q_{C\mu}^{c} = e^{-\mu} Y_{C0} + e^{-\mu} \mu Y_{C1} + e^{-\mu} \frac{\mu^{2}}{2} Y_{C2} + \sum_{n=3}^{\infty} e^{-\mu} \frac{\mu^{n}}{n!} Y_{Cn},$$
(54)

$$Q_{C\nu}^{c} = e^{-\nu} Y_{C0} + e^{-\nu} \nu Y_{C1} + e^{-\nu} \frac{\nu^{2}}{2} Y_{C2} + \sum_{n=3}^{\infty} e^{-\nu} \frac{\nu^{n}}{n!} Y_{Cn},$$
 (55)

$$Q_{C\omega}^{c} = e^{-\omega} Y_{C0} + e^{-\omega} \omega Y_{C1} + e^{-\omega} \frac{\omega^{2}}{2} Y_{C2} + \sum_{n=3}^{\infty} e^{-\omega} \frac{\omega^{n}}{n!} Y_{Cn},$$
 (56)

and  $Q_{C0}^c = Y_{C0}$ . Exploiting Eqs.(54)-(56), we have

$$\nu(e^{\mu}Q_{C\mu}^{c} - Q_{C0}^{c}) - \mu(e^{\nu}Q_{C\nu}^{c} - Q_{C0}^{c}) = \frac{\mu\nu}{2}(\mu - \nu)Y_{C2} + \frac{\mu\nu}{6}(\mu^{2} - \nu^{2})Y_{C3} + \sum_{n=4}^{\infty} \frac{\mu\nu(\mu^{n-1} - \nu^{n-1})}{n!}Y_{Cn},$$
(57)

and

$$\omega(e^{\mu}Q_{C\mu}^{c} - Q_{C0}^{c}) - \mu(e^{\omega}Q_{C\omega}^{c} - Q_{C0}^{c}) = \frac{\mu\omega}{2}(\mu - \omega)Y_{C2} + \frac{\mu\omega}{6}(\mu^{2} - \omega^{2})Y_{C3} + \sum_{n=4}^{\infty} \frac{\mu\omega(\mu^{n-1} - \omega^{n-1})}{n!}Y_{Cn}.$$
(58)

The  $Y_{C2}$  can be given by  $\nu(\mu^2 - \nu^2) \times [\text{Eq.}(58)] - \omega(\mu^2 - \omega^2) \times [\text{Eq.}(57)],$ 

$$Y_{C2} \ge \frac{2}{\mu\nu\omega(\mu-\nu)(\mu-\omega)(\nu-\omega)} \Big\{ \mu\omega(\mu^{2}-\omega^{2})e^{\nu}Q_{C\nu}^{c} - \mu\nu(\mu^{2}-\nu^{2})e^{\omega}Q_{C\omega}^{c} - \nu\omega(\nu^{2}-\omega^{2})e^{\mu}Q_{C\mu}^{c} + \left[\mu^{3}(\nu-\omega) + \nu^{3}(\omega-\mu) + \omega^{3}(\mu-\nu)\right]Q_{C0}^{c} \Big\},$$
(59)

where  $(\mu^{n-1} - \omega^{n-1})(\mu^2 - \nu^2) \le (\mu^{n-1} - \nu^{n-1})(\mu^2 - \omega^2)$  for all  $n \ge 4$  have been used. Exploiting Eq.(53), we have

$$\omega e^{\nu} e^{c}_{C\nu} Q^{c}_{C\nu} - \nu e^{\omega} e^{c}_{C\omega} Q^{c}_{C\omega} = (\omega - \nu) e^{c}_{C0} Q^{c}_{C0} + (\frac{\omega \nu^{2}}{2} - \frac{\nu \omega^{2}}{2}) e^{c}_{C2} Y_{C2} + \sum_{n=3}^{\infty} \frac{\omega \nu^{n} - \nu \omega^{n}}{n!} e_{Cn} Y_{Cn}$$

$$\leq (\omega - \nu) e^{c}_{C0} Q^{c}_{C0} + (\frac{\omega \nu^{2}}{2} - \frac{\nu \omega^{2}}{2}) e_{C2} Y_{C2}.$$

$$(60)$$

Thus,  $e_{C2}$  satisfies

$$e_{C2} \le \frac{2}{\nu\omega(\nu - \omega)Y_{C2}} \left[ \omega e^{\nu} e^{c}_{C\nu} Q^{c}_{C\nu} - \nu e^{\omega} e^{c}_{C\omega} Q^{c}_{C\omega} - (\omega - \nu) e^{c}_{C0} Q^{c}_{C0} \right]. \tag{61}$$

In the decoy-state method, the finite sample size effect should be taken into account. We exploit the standard error analysis method of Lemma 4 to calculate the statistical fluctuation. Thus, we have

$$(Q_{C\lambda}^c)^{U/L} = Q_{C\lambda}^c \left( 1 \pm \frac{n_{\alpha 1}}{\sqrt{N_{C\lambda}^c Q_{C\lambda}^c}} \right),$$

$$(e_{C\lambda}^c Q_{C\lambda}^c)^{U/L} = e_{C\lambda}^c Q_{C\lambda}^c \left( 1 \pm \frac{n_{\alpha 1}}{\sqrt{N_{C\lambda}^c e_{C\lambda}^c Q_{C\lambda}^c}} \right),$$
(62)

where  $N_{C\lambda}^c$  is the number of pulses given that Alice sends weak coherent states with intensity  $\lambda$  and Charlie has a conclusive result. Thus, we have  $N_{C\lambda}^c = P_{\lambda}N$  and  $P_{\lambda}$  is the probability of intensity  $\lambda$ . The lower bound of  $Y_{C2}$  and upper bound of  $Y_{C2}$  can be given by

$$Y_{C2}^{L} \ge \frac{2}{\mu\nu\omega(\mu-\nu)(\mu-\omega)(\nu-\omega)} \Big\{ \mu\omega(\mu^{2}-\omega^{2})e^{\nu}(Q_{C\nu}^{c})^{L} - \mu\nu(\mu^{2}-\nu^{2})e^{\omega}(Q_{C\omega}^{c})^{U} - \nu\omega(\nu^{2}-\omega^{2})e^{\mu}(Q_{C\mu}^{c})^{U} + \left[\mu^{3}(\nu-\omega) + \nu^{3}(\omega-\mu) + \omega^{3}(\mu-\nu)\right](Q_{C0}^{c})^{L} \Big\},$$

$$(63)$$

and

$$e_{C2}^{U} \le \frac{2}{\nu\omega(\nu - \omega)Y_{C2}^{L}} \left[ \omega e^{\nu} (e_{C\nu}^{c} Q_{C\nu}^{c})^{U} - \nu e^{\omega} (e_{C\omega}^{c} Q_{C\omega}^{c})^{L} + (\nu - \omega)(e_{C0}^{c} Q_{C0}^{c})^{U} \right]. \tag{64}$$

Only the contribution of signal-state can be used as test bits and untested bits. The amount of Charlie's randomly selected test bits is  $M_t = \beta Q_{\mu} P_{\mu} N$ , the remaining bits  $M_u = (1 - \beta) Q_{\mu} P_{\mu} N$  are untested bits. The distance  $\Delta$  is written as

$$\Delta = \Delta_t + \delta_2, \quad \Delta_t = e_{B\mu}^c + e_{C\mu}^c, 
\delta_2 = g[P_C^c P_R^c M_u, P_C^c P_R^c M_t, \Delta_t, \epsilon_2].$$
(65)

Because an unambiguous discrimination among C linearly dependent states of a qubit space is only possible when at least C-1 copies of the states are available [20]. In the six-state QDS with phase-randomized weak coherent states, Bob cannot unambiguously discriminate the polarization states when Alice sends 3-photon or 4-photon pulses. For simplicity, we only consider the contribution of the two-photon component. For vacuum-state and single-photon

component, there is a negligible probability to indicate a successful event due to the low dark count rate. Therefore, we can assume that Bob can guess the bits of Charlie's conclusive results without errors unless Alice sends two-photon component pulses.

The minimum mismatching rate  $S_c$  of Bob guessing Charlie's conclusive results of untested bits given that Alice sends two-photon component pulses can be given by

$$H(S_c) = 1 - H(e_p|e_b),$$

$$= -(1 + a - e_b - e_p) \log_2 \frac{1 + a - e_b - e_p}{1 - e_b} - (e_p - a) \log_2 \frac{e_p - a}{1 - e_b}$$

$$-(e_b - a) \log_2 \frac{e_b - a}{e_b} - a \log_2 \frac{a}{e_b},$$
(66)

where  $e_b = e_{C2}^U$ ,  $e_p = \frac{2-\sqrt{2}}{4} + \frac{3}{2\sqrt{2}}e_b$  and  $a = P_Y = \frac{4+\sqrt{2}}{8}e_b$  quantifies the mutual information between bit and phase errors. The optimal probability of Bob accepting the message while Charlie rejecting is

$$\varepsilon_2 = \Pr(BA, CR) = \exp\left[-\frac{(A - P_{B\mu}^c T_a)^2}{2A} M_u\right],\tag{67}$$

where A is the physical solution of the following equation and inequalities,

$$\frac{(A - P_{B\mu}^c T_a)^2}{2A} = \frac{\left[P_{C\mu}^c T_v - P_{C\mu}^c \left(A/P_{B\mu}^c + \Delta\right)\right]^2}{3P_{C\mu}^c \left(A/P_{B\mu}^c + \Delta\right)},$$

$$P_{B\mu}^c T_a < A < P_{B\mu}^c (T_v - \Delta).$$
(68)

The optimal probability of Charlie accepting a forged message is

$$\varepsilon_1 = \Pr(CA) = \exp\left[-\frac{(S_c - T_{v2})^2}{2S_c} \frac{Q_{C2}^L}{Q_{C\mu}^c} P_{C\mu}^c M_u\right],\tag{69}$$

where  $\frac{Q_{C2}^L}{Q_{C\mu}^c}P_{C\mu}^cM_u$  is the minimum number of Charlie's conclusive result bits in the untested bits given that Alice sends two-photon component pulses, and

$$T_{v2} = T_v \frac{Q_{C\mu}^c}{Q_{C2}^L}, \quad Q_{C2}^L = e^{-\mu} \frac{\mu^2}{2} Y_{C2}^L. \tag{70}$$

 $T_{v2}$  and  $Q_{C2}^L$  are the mismatching rate threshold and the gain (lower bound) of the two-photon component, respectively. The security level of the protocol can be written as

$$\varepsilon_{\text{sec}} = \varepsilon_{\text{nor}} + \varepsilon_{\text{unf}} 
= \varepsilon_1 + \varepsilon_2 + \epsilon_2 + 7\epsilon_3,$$
(71)

where  $7\epsilon_3$  is the failure probability due to the decoy-state method, and

$$\epsilon_3 = \frac{1}{\sqrt{2\pi}} \int_{n_{\alpha 1}}^{\infty} e^{-\frac{t^2}{2}} dt,\tag{72}$$

 $n_{\alpha 1}$  is the number of standard deviations. The probability of the robustness is

$$\varepsilon_{\text{rob}} = \Pr(BR) < \varepsilon' = h[P_{B\mu}^c M_u, P_{B\mu}^c M_t, e_{B\mu}^c, T_a - e_{B\mu}^c]. \tag{73}$$

2. Four-state QDS with phase-randomized weak coherent states

For the four-state QDS with phase-randomized weak coherent states, the overall gain  $Q_{\lambda}$  can be given by

$$Q_{\lambda} = \left[1 - (1 - Y_0)e^{-\frac{\lambda}{2}\eta_B}\right]\left[1 - (1 - Y_0)e^{-\frac{\lambda}{2}\eta_C}\right],\tag{74}$$

where  $\lambda \in \{\mu, \nu, \omega, 0\}$ . The gain of Bob's conclusive results and Charlie's conclusive results are given by

$$Q_{B\lambda}^{c} = \frac{1}{2} [Y_{0}e^{-\frac{\lambda}{2}\eta_{B}} + (\frac{1}{2} + e_{d})(1 - e^{-\frac{\lambda}{2}\eta_{B}})][1 - (1 - Y_{0})e^{-\frac{\lambda}{2}\eta_{C}}] = P_{B\lambda}^{c}Q_{\lambda},$$

$$Q_{C\lambda}^{c} = \frac{1}{2} [Y_{0}e^{-\frac{\lambda}{2}\eta_{C}} + (\frac{1}{2} + e_{d})(1 - e^{-\frac{\lambda}{2}\eta_{C}})][1 - (1 - Y_{0})e^{-\frac{\lambda}{2}\eta_{B}}] = P_{C\lambda}^{c}Q_{\lambda}$$

$$= \sum_{n=0}^{\infty} e^{-\lambda} \frac{\lambda^{n}}{n!} Y_{Cn}.$$
(75)

The overall QBER of Bob's and Charlie's conclusive results are given by

$$e_{B\lambda}^{c}Q_{B\lambda}^{c} = \frac{1}{2} \left[ \frac{1}{2} e^{-\frac{\lambda}{2}\eta_{B}} Y_{0} + e_{d} (1 - e^{-\frac{\lambda}{2}\eta_{B}}) \right] \left[ 1 - (1 - Y_{0}) e^{-\frac{\lambda}{2}\eta_{C}} \right],$$

$$e_{C\lambda}^{c}Q_{C\lambda}^{c} = \frac{1}{2} \left[ \frac{1}{2} e^{-\frac{\lambda}{2}\eta_{C}} Y_{0} + e_{d} (1 - e^{-\frac{\lambda}{2}\eta_{C}}) \right] \left[ 1 - (1 - Y_{0}) e^{-\frac{\lambda}{2}\eta_{B}} \right]$$

$$= \sum_{n=0}^{\infty} e^{-\lambda} \frac{\lambda^{n}}{n!} e_{Cn} Y_{Cn},$$
(76)

The minimum mismatching rate  $S_c$  of Bob guessing Charlie's conclusive results of untested bits given that Alice sends two-photon pulses can be given by

$$H(S_c) = 1 - H\left(\min_{x} \left\{ xe_b + \frac{3 - 2x + \sqrt{6 - 6\sqrt{2}x + 4x^2}}{6} \right\} \right),$$

$$e_b = e_{C2}^U.$$
(77)

## B. Practical QDS with Scheme II

Distribution stage: With a 50:50 beam splitter and two amplitude modulators, two copies of weak coherent state pulses are generated and utilized to modulate the following seven sets of intensities:  $\{\mu_1, \mu_1\}, \{\mu_1, 0\}, \{0, \mu_1\}, \{\nu_1, \nu_1\}, \{\nu_1, 0\}, \{0, \nu_1\}, \{0, 0\}$ . We define  $\{\mu_1, \mu_1\}$  as the signal-state set, while other six sets compose the decoy-state set.

Estimation stage: Alice announces the intensity information of each pulse. Then she announces the polarization information of all decoy state sets and a portion,  $\beta$  (0 <  $\beta$  < 1) of the signal-state sets, which is randomly selected by Bob or Charlie.

1. Six-state QDS with phase-randomized weak coherent states

The overall gain  $Q_{\gamma\chi}$  can be given by

$$Q_{\gamma\chi} = [1 - (1 - Y_0)e^{-\gamma\eta_B}][1 - (1 - Y_0)e^{-\chi\eta_C}], \tag{78}$$

where  $\{\gamma,\chi\} = \{\mu_1,\mu_1\}, \{\mu_1,0\}, \{0,\mu_1\}, \{\nu_1,\nu_1\}, \{\nu_1,0\}, \{0,\nu_1\} \text{ and } \{0,0\}.$  The gain of Bob's conclusive results and Charlie's conclusive results can be written as

$$Q_{B\gamma\chi}^{c} = \frac{1}{3} [Y_{0}e^{-\gamma\eta_{B}} + (\frac{1}{2} + e_{d})(1 - e^{-\gamma\eta_{B}})][1 - (1 - Y_{0})e^{-\chi\eta_{C}}] = P_{B\gamma\chi}^{c}Q_{\gamma\chi},$$

$$Q_{C\gamma\chi}^{c} = \frac{1}{3} [Y_{0}e^{-\chi\eta_{C}} + (\frac{1}{2} + e_{d})(1 - e^{-\chi\eta_{C}})][1 - (1 - Y_{0})e^{-\gamma\eta_{B}}] = P_{C\gamma\chi}^{c}Q_{\gamma\chi}$$

$$= \sum_{n=0}^{\infty} \sum_{m=0}^{\infty} e^{-\gamma} \frac{\gamma^{n}}{n!} e^{-\chi} \frac{\chi^{m}}{m!} Y_{Cnm},$$
(79)

where  $Y_{Cnm}$  is the yield that both Bob's and Charlie's detectors click and Charlie has a conclusive result given that Alice sends n-photon pulses to Bob and m-photon pulses to Charlie. The overall QBER of Bob's conclusive results

and Charlie's conclusive results are given by

$$e_{B\gamma\chi}^{c}Q_{B\gamma\chi}^{c} = \frac{1}{3} \left[ \frac{1}{2} e^{-\gamma\eta_{B}} Y_{0} + e_{d} (1 - e^{-\gamma\eta_{B}}) \right] \left[ 1 - (1 - Y_{0}) e^{-\chi\eta_{C}} \right],$$

$$e_{C\gamma\chi}^{c}Q_{C\gamma\chi}^{c} = \frac{1}{3} \left[ \frac{1}{2} e^{-\chi\eta_{C}} Y_{0} + e_{d} (1 - e^{-\chi\eta_{C}}) \right] \left[ 1 - (1 - Y_{0}) e^{-\gamma\eta_{B}} \right]$$

$$= \sum_{n=0}^{\infty} \sum_{m=0}^{\infty} e^{-\gamma} \frac{\gamma^{n}}{n!} e^{-\chi} \frac{\chi^{m}}{m!} e_{Cnm} Y_{Cnm},$$
(80)

where  $e_{Cnm}$  is the QBER. Exploiting the decoy-state method [18, 19], the yield  $Y_{C11}$  and QBER  $e_{C11}$  of the twophoton component in the signal-state set can be estimated. It is clear that the estimation of  $Y_{C11}$  and  $e_{C11}$  is similar to that used in measurement-device-independent QKD [16]. So  $Y_{C11}$  and  $e_{C11}$  can be written as [16, 21]

$$Y_{C11} \ge \frac{1}{\mu_1^2 \nu_1^2 (\mu_1 - \nu_1)} \Big\{ \mu_1^3 (e^{2\nu_1} Q_{C\nu_1\nu_1}^c - e^{\nu_1} Q_{C\nu_10}^c - e^{\nu_1} Q_{C0\nu_1}^c + Q_{C00}^c) \\ - \nu_1^3 (e^{2\mu_1} Q_{C\mu_1\mu_1}^c - e^{\mu_1} Q_{C\mu_10}^c - e^{\mu_1} Q_{C0\mu_1}^c + Q_{C00}^c) \Big\},$$

$$(81)$$

and

$$e_{C11} \le \frac{1}{\nu_1^2 Y_{C11}} \left( e^{2\nu_1} e^c_{C\nu_1\nu_1} Q^c_{C\nu_1\nu_1} - e^{\nu_1} e^c_{C\nu_1 0} Q^c_{C\nu_1 0} - e^{\nu_1} e^c_{C0\nu_1} Q^c_{C0\nu_1} + e^c_{C00} Q^c_{C00} \right). \tag{82}$$

We exploit the standard error analysis method of Lemma 4 to calculate the statistical fluctuation. Thus, we have

$$(Q_{C\gamma\chi}^c)^{U/L} = Q_{C\gamma\chi}^c \left( 1 \pm \frac{n_{\alpha 2}}{\sqrt{N_{C\gamma\chi}^c Q_{C\gamma\chi}^c}} \right),$$

$$(e_{C\gamma\chi}^c Q_{C\gamma\chi}^c)^{U/L} = e_{C\gamma\chi}^c Q_{C\gamma\chi}^c \left( 1 \pm \frac{n_{\alpha 2}}{\sqrt{N_{C\gamma\chi}^c e_{C\gamma\chi}^c Q_{C\gamma\chi}^c}} \right).$$
(83)

Here,  $N_{C\gamma\chi}^c$  is the number of pulses given that Alice sends weak coherent states with intensity set  $\{\gamma,\chi\}$  and Charlie has a conclusive result. Thus,  $N_{C\lambda}^c = P_{\gamma\chi}N$  and  $P_{\gamma\chi}$  is the probability of intensity set  $\{\gamma,\chi\}$ . The lower bound of  $Y_{C2}$  and upper bound of  $P_{C2}$  can be given by

$$Y_{C11}^{L} \ge \frac{1}{\mu_{1}^{2}\nu_{1}^{2}(\mu_{1} - \nu_{1})} \Big\{ \mu_{1}^{3} \Big[ e^{2\nu_{1}} (Q_{C\nu_{1}\nu_{1}}^{c})^{L} - e^{\nu_{1}} (Q_{C\nu_{1}0}^{c})^{U} - e^{\nu_{1}} (Q_{C0\nu_{1}}^{c})^{U} + (Q_{C00}^{c})^{L} \Big] - \nu_{1}^{3} \Big[ e^{2\mu_{1}} (Q_{C\mu_{1}\mu_{1}}^{c})^{U} - e^{\mu_{1}} (Q_{C\mu_{1}0}^{c})^{L} - e^{\mu_{1}} (Q_{C0\mu_{1}}^{c})^{L} + (Q_{C00}^{c})^{L} \Big] \Big\},$$

$$(84)$$

and

$$e_{C11}^{U} \le \frac{1}{\nu_{1}^{2} Y_{C11}^{L}} \left( e^{2\nu_{1}} (e_{C\nu_{1}\nu_{1}}^{c} Q_{C\nu_{1}\nu_{1}}^{c})^{U} - e^{\nu_{1}} (e_{C\nu_{1}0}^{c} Q_{C\nu_{1}0}^{c})^{L} - e^{\nu_{1}} (e_{C0\nu_{1}}^{c} Q_{C0\nu_{1}}^{c})^{L} + (e_{C00}^{c} Q_{C00}^{c})^{U} \right). \tag{85}$$

Only the contribution of signal-state set can be used as test bits and untested bits. The amount of Charlie's random selected test bits is  $M_t = \beta Q_{\mu_1\mu_1} P_{\mu_1\mu_1} N$ , and the remaining bits  $M_u = (1 - \beta) Q_{\mu_1\mu_1} P_{\mu_1\mu_1} N$  are untested bits. The distance  $\Delta$  is written as

$$\Delta = \Delta_t + \delta_2, \quad \Delta_t = e_{B\mu_1\mu_1}^c + e_{C\mu_1\mu_1}^c, 
\delta_2 = g[P_C^c P_B^c M_u, P_C^c P_B^c M_t, \Delta_t, \epsilon_2].$$
(86)

The minimum mismatching rate  $S_c$  of Bob guessing Charlie's conclusive results of untested bits when Alice sends one photon to Bob and one photon to Charlie can be given by

$$H(S_c) = 1 - H(e_p|e_b),$$

$$= -(1 + a - e_b - e_p) \log_2 \frac{1 + a - e_b - e_p}{1 - e_b} - (e_p - a) \log_2 \frac{e_p - a}{1 - e_b}$$

$$-(e_b - a) \log_2 \frac{e_b - a}{e_b} - a \log_2 \frac{a}{e_b},$$
(87)

where  $e_b=e^U_{C11},\,e_p=\frac{2-\sqrt{2}}{4}+\frac{3}{2\sqrt{2}}e_b$  and  $a=P_Y=\frac{4+\sqrt{2}}{8}e_b$  quantifies the mutual information between bit and phase errors. The optimal probability of Bob accepting the message while Charlie rejecting is

$$\varepsilon_2 = \Pr(BA, CR) = \exp\left[-\frac{(A - P_{B\mu_1\mu_1}^c T_a)^2}{2A}M_u\right],$$
(88)

where A is the physical solution of the following equation and inequalities,

$$\frac{(A - P_{B\mu_1\mu_1}^c T_a)^2}{2A} = \frac{\left[P_{C\mu_1\mu_1}^c T_v - P_{C\mu_1\mu_1}^c \left(A/P_{B\mu_1\mu_1}^c + \Delta\right)\right]^2}{3P_{C\mu_1\mu_1}^c \left(A/P_{B\mu_1\mu_1}^c + \Delta\right)},$$

$$P_{B\mu_1\mu_1}^c T_a < A < P_{B\mu_1\mu_1}^c (T_v - \Delta).$$
(89)

The optimal probability of Charlie accepting a forged message is

$$\varepsilon_1 = \Pr(CA) = \exp\left[-\frac{(S_c - T_{v11})^2}{2S_c} \frac{Q_{C11}^L}{Q_{C\mu_1\mu_1}^c} P_{C\mu_1\mu_1}^c M_u\right],\tag{90}$$

where  $\frac{Q_{C11}^L}{Q_{C\mu_1\mu_1}^c}P_{C\mu_1\mu_1}^cM_u$  is the minimum number of Charlie's conclusive result bits in the untested bits given that Alice sends two-photon component pulses, and

$$T_{v11} = T_v \frac{Q_{C\mu_1\mu_1}^c}{Q_{C11}^L}, \quad Q_{C11}^L = e^{-2\mu_1} \mu_1^2 Y_{C11}^L, \tag{91}$$

 $T_{v11}$  and  $Q_{C11}^L$  are the mismatching rate threshold and the gain (lower bound), respectively. The security level of the protocol can be written as

$$\varepsilon_{\text{sec}} = \varepsilon_{\text{nor}} + \varepsilon_{\text{unf}} 
= \varepsilon_1 + \varepsilon_2 + \epsilon_2 + 11\epsilon_4.$$
(92)

where  $11\epsilon_4$  is the failure probability due to the decoy-state method, and

$$\epsilon_4 = \frac{1}{\sqrt{2\pi}} \int_{n_{\alpha 2}}^{\infty} e^{-\frac{t^2}{2}} dt, \tag{93}$$

 $n_{\alpha 2}$  is the number of standard deviations.

The probability of the robustness is

$$\varepsilon_{\text{rob}} = \Pr(BR) < \varepsilon' = h[P_{B\mu_1\mu_1}^c M_u, P_{B\mu_1\mu_1}^c M_t, e_{B\mu_1\mu_1}^c, T_a - e_{B\mu_1\mu_1}^c]. \tag{94}$$

2. Four-state QDS with phase-randomized weak coherent states

The overall gain  $Q_{\gamma\chi}$  can be given by

$$Q_{\gamma\chi} = [1 - (1 - Y_0)e^{-\gamma\eta_B}][1 - (1 - Y_0)e^{-\chi\eta_C}], \tag{95}$$

where  $\{\gamma, \chi\} = \{\mu_1, \mu_1\}, \{\mu_1, 0\}, \{0, \mu_1\}, \{\nu_1, \nu_1\}, \{\nu_1, 0\}, \{0, \nu_1\}$  and  $\{0, 0\}$ . The gain of Bob's conclusive results and Charlie's conclusive results are given by

$$Q_{B\gamma\chi}^{c} = \frac{1}{2} [Y_{0}e^{-\gamma\eta_{B}} + (\frac{1}{2} + e_{d})(1 - e^{-\gamma\eta_{B}})][1 - (1 - Y_{0})e^{-\chi\eta_{C}}] = P_{B\gamma\chi}^{c}Q_{\gamma\chi},$$

$$Q_{C\gamma\chi}^{c} = \frac{1}{2} [Y_{0}e^{-\chi\eta_{C}} + (\frac{1}{2} + e_{d})(1 - e^{-\chi\eta_{C}})][1 - (1 - Y_{0})e^{-\gamma\eta_{B}}] = P_{C\gamma\chi}^{c}Q_{\gamma\chi}$$

$$= \sum_{n=0}^{\infty} \sum_{m=0}^{\infty} e^{-\gamma}\frac{\gamma^{n}}{n!}e^{-\chi}\frac{\chi^{m}}{m!}Y_{Cnm},$$
(96)

The overall QBER of Bob's conclusive results and Charlie's conclusive results are given by

$$e_{B\gamma\chi}^{c}Q_{B\gamma\chi}^{c} = \frac{1}{2} \left[ \frac{1}{2} e^{-\gamma\eta_{B}} Y_{0} + e_{d} (1 - e^{-\gamma\eta_{B}}) \right] \left[ 1 - (1 - Y_{0}) e^{-\chi\eta_{C}} \right],$$

$$e_{C\gamma\chi}^{c}Q_{C\gamma\chi}^{c} = \frac{1}{2} \left[ \frac{1}{2} e^{-\chi\eta_{C}} Y_{0} + e_{d} (1 - e^{-\chi\eta_{C}}) \right] \left[ 1 - (1 - Y_{0}) e^{-\gamma\eta_{B}} \right]$$

$$= \sum_{n=0}^{\infty} \sum_{m=0}^{\infty} e^{-\gamma} \frac{\gamma^{n}}{n!} e^{-\chi} \frac{\chi^{m}}{m!} e_{Cnm} Y_{Cnm},$$

$$(97)$$

The minimum mismatching rate  $S_c$  of Bob guessing Charlie's conclusive results of untested bits given that Alice sends single-photon pulses to Bob and single-photon pulses to Charlie can be given by

$$H(S_c) = 1 - H\left(\min_{x} \left\{ xe_b + \frac{3 - 2x + \sqrt{6 - 6\sqrt{2}x + 4x^2}}{6} \right\} \right),$$

$$e_b = e_{C11}^U.$$
(98)

### C. Simulation results

We simulate the signature rates R=1/(2N) of our six-state (four-state) in Scheme I and II, as functions of total secure transmission distance L, which are shown in Fig. 2 in the main text. Considering symmetry, the distance between Alice and Bob (Charlie) is L/2. The verification and authentication thresholds  $\{T_v, T_a\}$  of six-state and four-state in Scheme I (II) are  $\{4.07\%, 1.17\%\}$  ( $\{4.275\%, 1.20\%\}$ ) and  $\{3.46\%, 1.12\%\}$  ( $\{3.44\%, 1.12\%\}$ ), respectively. The intensities of six-state for Scheme I are  $\mu=0.34, \nu=0.16, \omega=0.01$  and 0. The probabilities of six-state for Scheme I are  $P_{\mu}=55\%, P_{\nu}=25\%, P_{\nu}=18\%$  and  $P_{0}=2\%$ . The intensities of four-state for Scheme I are  $P_{\mu}=52\%, P_{\nu}=23\%, P_{\omega}=23\%$  and  $P_{0}=2\%$ . The intensities of six-state for Scheme II are  $\mu_{1}=0.17, \nu_{1}=0.08$  and 0. The probabilities of six-state for Scheme II are  $P_{\mu_{1}\mu_{1}}=57\%, P_{0,\mu_{1}}=1\%, P_{\mu_{1},0}=1\%, P_{\nu_{1},\nu_{1}}=30\%, P_{0,\nu_{1}}=5\%, P_{\nu_{1},0}=5\%$  and  $P_{00}=1\%$ . The intensities of six-state for Scheme II are  $\mu_{1}=0.075, \nu_{1}=0.04$  and 0. The probabilities of six-state for Scheme II are  $P_{\mu_{1}\mu_{1}}=60\%, P_{0,\mu_{1}}=1\%, P_{\mu_{1},0}=1\%, P_{\nu_{1},\nu_{1}}=27\%, P_{0,\nu_{1}}=5\%, P_{\nu_{1},0}=5\%$  and  $P_{00}=1\%$ . The ratio of random sampling is  $\beta=30\%$ . The failure probabilities are  $\epsilon_{2}=\epsilon_{3}=1.0\times10^{-6}$  and  $\epsilon_{4}=6.33\times10^{-7}$ , i.e.,  $n_{\alpha 1}=4.753$  and  $n_{\alpha 2}=4.845$ . The security bound is  $\varepsilon_{\rm sec}<1.0\times10^{-5}$  and the robustness bound is  $\varepsilon_{\rm rob}<1.0\times10^{-6}$ .

#### D. Decoy-state method cannot help the adversary

For Alice's repudiation attack, the dishonest signer Alice attempts to cheat two honest recipients Bob and Charlie. Since quantum states are prepared by Alice, multi-photon component will provide no advantages for Alice. Only the contribution of signal-state (set) can be use as test bits and untested bits in the QDS with phase-randomized weak coherent states. The security analysis of repudiation attack does not use the information of the decoy-state. Therefore, the decoy-state method does not bring any advantage for Alice's repudiation.

In the case of Bob's forgery attack, the dishonest authenticator Bob attempts to cheat the honest signer Alice and the honest verifier Charlie. The decoy-state method is used to estimate the yield and bit error rate of two-photon component sent by Alice given that Charlie has a conclusive result. Furthermore, the decoy-state method is used to estimate the minimum number (maximum average information  $I_{BC}$ ) of Charlie's conclusive result bits given that Alice sends two-photon component pulses, which is used for security against forgery attack. Thus, Alice and Charlie are honest and they trust each other while Bob is dishonest in the decoy-state method. We recall the decoy-state QKD [18, 19] that two communication parties trust each other while the eavesdropper Eve is an untrusted adversary. For the decoy-state method, the only difference is that the effective events require both Bob and Charlie receive photons in the QDS while the effective events in QKD only requires the receiver to receive photons. This difference cannot help Bob to guess the information of Charlie's conclusive result bits because the adversary can decide which bit is effective both in QDS and QKD by exploiting the insecure (unauthenticated) quantum channel combined with channel loss. Therefore, the decoy-state method cannot bring any advantage for Bob to forge in the QDS.

## V. MULTI-PARTICIPANT QDS

## A. An impractical multi-participant QDS protocol

In the section, we will discuss how our protocol is generalized to more participants (one signer and K recipients) QDS. One direct scheme is that the signer prepares K copies of quantum states and send each copy of quantum state to each recipient. The scheme requires that the bits will be kept only when all K recipients have detected photons. An unambiguous discrimination among C linearly dependent states of a qubit space is only possible when at least C-1 copies of the states are available [20]. We can expect that the scheme with K (K < 5) recipients be secure against forgery attacks because the three or four copies of quantum states also cannot be unambiguously distinguished in the six-state QDS. We assume that the efficiency between the signer and each recipient is  $\eta$ , which is exponentially decayed with distance due to the fiber channel loss. Thus, there is only  $\eta^K$  probability that one bit can be kept. One can access more information about one qubit state when he has more copies of it. Thus, the forger can guess the bit with less errors given that there are more copies of qubit states. Therefore, this scheme is inefficient and impractical when the channel noise is significant or the total secure transmission distance is on the order of magnitude of kilometer. not limited in kilometer order of magnitude.

#### B. An practical multi-participant QDS protocol

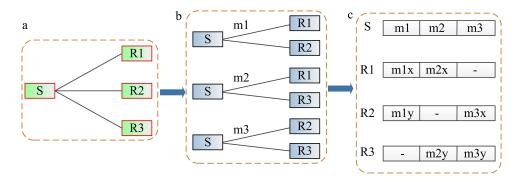


FIG. 4. Four-participant QDS scheme.

Here, we present another scheme which can be considered to be efficient and practical. Let any two recipients constitute a group and there will be  $\Gamma = K(K-1)/2$  groups for K recipients. For each group, the signer prepares two copies of random quantum states and sends each copy to each recipient, which is similar to the process in three-participant QDS. Each group, combined with the signer, forms a basic unit and constitutes a group of correlated bit strings, such as m1, m1x and m1y shown in FIG. S2. Each recipient will appear in K-1 groups, thus, each recipient will have K-1 bit strings. By mismatching rate of the bit string, we mean the mismatching rate between the conclusive result bit string the recipient (e.g. R1) measures in the distribution stage (m1x, m2x) and the bit string he receives in the estimation stage or the messaging stage (m1, m2), as shown in Fig 4. In a basic unit, there are two mismatching rates, namely, the error rate between m1 and m1x, m1 and m1y. There are also three stages in our (K+1)-participant QDS protocol, namely, the distribution stage, the estimation stage and the messaging stage.

The distribution stage: Each basic unit carries out the distribution stage similarly with the distribution stage in three-participant QDS protocols. Here, the three-participant QDS protocols include the Scheme I and II with six-state (four-state) protocols and the two-photon six-state (four-state) protocol with both of the two recipients randomly selecting test bits.

The estimation stage: Each basic unit implements the estimation stage similarly with the distribution stage in three-participant QDS protocols.

The messaging stage: Each recipient will check and announce the mismatching rate of his each bit string. Each recipient will accept the signed message given that the mismatching rate of more than 1/2 bit strings are less than  $T_v$ . Each recipient will announce whether he accepts the signed message. After all recipients have verified the signed messages, if both the two mismatching rates in any basic unit are more than  $T_a$ , the (K+1)-participant QDS protocol will be aborted.

We emphasize that each honest participant will faithfully process the scheme and the dishonest participant will adopt attack strategies, such as forgery, repudiation and break-transferability. For example, the dishonest recipients may not announce the faithfully mismatching rate and the verification result of signed message. The roles of two recipients in each basic unit are equivalent and the role of each basic unit is the same. Therefore, the roles of K recipients are equivalent in the (K+1)-participant QDS protocol.

Here, we review the security goals of QDS with multi-participant. Unforgeability means that a given piece of message indeed comes from the signer and remains intact during transmission, namely, no one can forge a valid signature which can be accepted by other honest recipients. Non-repudiation means that once the signer signs a message, he/she cannot deny having signed it. Transferability means that when a honest recipient of the signed message accepts a signature, other honest recipients will accept it as well.

## 1. Four-participant QDS

We first analyze the security for four-participant and five-participant QDS, then the security for (K+1)-participant QDS. For four-participant QDS scheme, there are one signer S and three recipients R1, R2 and R3, as is shown in Fig. 4. Therefore, at most one participant is dishonest because the majority vote is usually used to resolve the dispute [22]. The four-participant QDS is made up of three basic units. For each possible future message m = 0 and m = 1, the signer S has three bit strings m1, m2 and m3. R1 has two bit strings m1x and m2x, R2 has two bit strings m1y and m3x and R3 has two bit strings m2y and m3y.

For the repudiation attack, only the signer S is dishonest, all the three recipients are honest. Exploiting the security of three-participant QDS protocol, S cannot make R1 (R2) accept the bit string m1 and R2 (R1) reject it, i.e., there is a negligible probability that the mismatching rate of R1 (R2) about bit string m1 is less than  $T_a$  and the mismatching rate of R2 (R1) about bit string m1 is more than  $T_v$ . S cannot make R1 (R3) accept the bit string m2 and R3 (R1) reject it. S cannot make R2 (R3) accept the bit string m3 and R3 (R2) reject it. If the protocol is not aborted, it means that at least one mismatching rate is less than  $T_a$  for any bit string. Therefore, there is approximately unit probability that the mismatching rates of all the three recipients are less than  $T_v$ . Under this circumstance, the three recipients will accept the signed message. Therefore, the four-participant QDS scheme is secure against repudiation attack.

For the breaking-transferability attack, only the signer S is dishonest and all the three recipients are honest. S cannot make R1 (R2) accept the bit string m1 and R2 (R1) reject it, i.e., there is a negligible probability that the mismatching rate of R1 (R2) about bit string m1 is less than  $T_a$  and the mismatching rate of R2 (R1) about bit string m1 is more than  $T_v$ . S cannot make R1 accept the bit string m2 and R3 reject it, vice versa. S cannot make R2 accept the bit string m3 and R3 reject it, vice versa. If R1 accepts the signed message, it means that the mismatching rates of his two bit strings are both less than  $T_v$ . There is at least one mismatching rate less than  $T_a$  for any bit string if the protocol is not aborted in the end. Thus, the mismatching rates of R2 and R3 are both less than  $T_v$ . Consequently, R1 will confirm that R2 and R3 can accept the signed message as well. Therefore, the transferability of the four-participant QDS scheme has been guaranteed.

For the forgery attack, without loss of generality, we regard R1 as the dishonest participant. R1 cannot make R2 accept a forged (tampered) bit string m1, i.e., the mismatching rate between the forged (tampered) bit string m1 and the one m1y that R2 owns cannot be less than  $T_v$ . R1 cannot make R3 accept a forged (tampered) bit string m2. R1 cannot make R2 and R3 accept a forged (tampered) bit string m3. If R1 forges (tampers with) the signed message, R2 and R3 will reject it. Therefore, the security against forgery attack for four-participants QDS scheme is guaranteed.

## 2. Five-participant QDS

For five-participant QDS scheme, there are one signer S and four recipients R1, R2, R3 and R4, as shown in Fig. 5. Similarly, at most two participants are dishonest. Similar to the above analysis, security against repudiation, forgery and breaking-transferability attack of the five-participants QDS scheme can be proven when only one adversary exists in the scheme. Here, we analyze the case with two dishonest participants exiting in the scheme in details. The colluding attack includes two cases, the dishonest signer and one dishonest recipient collaborate to deceive other honest recipients, and the two dishonest recipients collaborate to deceive other honest participants.

For the repudiation attack, without loss of generality, let S and R1 be the dishonest participants. Similarly to the above analysis, S and R1 cannot make R2 (R3) accept the bit string m4 and R3 (R2) reject it. S and R1 cannot make

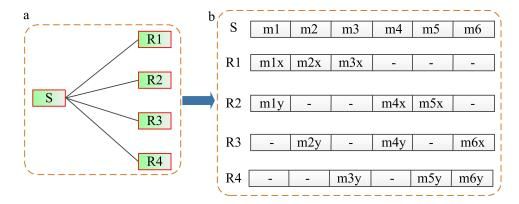


FIG. 5. Five-participant QDS scheme.

R2 (R4) accept the bit string m5 and R4 (R2) reject it. S and R1 cannot make R3 (R4) accept the bit string m6 and R4 (R3) reject it. Since R1 is a dishonest recipient, S and R1 can make R1 accept the bit string m1 and R2 reject it. S and R1 can make R1 accept the bit string m3 and R3 reject it. Since R2, R3 and R4 are all honest recipients, they will faithfully announce the mismatching rates. There is at least one mismatching rate less than  $T_a$  for any one bit string since the protocol is not aborted. Therefore, R2, R3 and R4 all have at least two mismatching rates less than  $T_v$ , and they all accept the signed message. Therefore, the security against repudiation attack for five-participants QDS scheme is guaranteed.

For the breaking-transferability attack, without loss of generality, let S and R1 be the dishonest participants. There is at least one mismatching rate less than  $T_a$  for any one bit string if the protocol is not aborted in the end. S and R1 cannot make R2 (R3) accept the bit string m4 and R3 (R2) reject it. S and R1 cannot make R2 (R4) accept the bit string m5 and R4 (R2) reject it. S and R1 cannot make R3 (R4) accept the bit string m6 and R4 (R3) reject it. Therefore, if R2 accept the signed message, he can make sure that R3 and R4 both have more than two mismatching rates that are less than  $T_v$  and they will accept the signed message, too. Therefore, the five-participant QDS scheme has transferability.

For the forgery attack, without loss of generality, let R1 and R2 be the dishonest participants. R1 and R2 cannot make R3 accept a forged (tampered) bit strings m2, m4 and m5. R1 and R2 cannot make R4 accept a forged (tampered) bit strings m3, m5 and m6. Therefore, R3 and R4 will not accept the forged (tampered) message and the security against forgery attack for five-participant QDS scheme is ensured.

3. 
$$(K+1)$$
-participant QDS

For the (K+1)-participant  $(K \ge 5)$  QDS, at most  $\lfloor K/2 \rfloor$  participants are dishonest because the majority vote is used to resolve the dispute. If the protocol is secure when there are  $\lfloor K/2 \rfloor$  dishonest participants, the protocol is also security when there are less than  $\lfloor K/2 \rfloor$  dishonest participants. Here we consider the worst case that there are  $\lfloor K/2 \rfloor$  dishonest participants.

For the repudiation attack, let the signer and  $\lfloor K/2 \rfloor - 1$  recipients be the dishonest participants. For the remaining  $\lceil K/2 \rceil + 1$  honest recipients, each honest recipient should appear in  $\lceil K/2 \rceil$  honest basic units. The honest basic unit is composed of two honest recipients. For each honest basic unit, the signer and  $\lfloor K/2 \rfloor - 1$  recipients cannot make one honest recipient accept the bit string and the other reject it, i.e., there is a negligible probability that the mismatching rate of one honest recipient about the bit string is less than  $T_a$  and the mismatching rate of the other honest recipient about the bit string is more than  $T_v$ . There is at least one mismatching rate less than  $T_a$  for any one bit string if the protocol is not aborted in the end. Thus, the  $\lceil K/2 \rceil + 1$  honest recipients will have  $\lceil K/2 \rceil$  ( $\lceil K/2 \rceil > \frac{1}{2}(K-1)$ ) mismatching rates that are less than  $T_v$  and they will accept the signed message. Therefore, the (K+1)-participant QDS is secure against repudiation attack.

For the breaking-transferability attack, let the signer and  $\lfloor K/2 \rfloor - 1$  recipients be the dishonest participants. For the remaining  $\lceil K/2 \rceil + 1$  honest recipients, each honest recipient should appear in  $\lceil K/2 \rceil$  honest basic units. The signer and  $\lfloor K/2 \rfloor - 1$  recipients cannot make one honest recipient accept one bit string and the other reject it. There is at least one mismatching rate less than  $T_a$  for any one bit string if the protocol is not aborted in the end. Therefore, if one honest recipient accepts the signed message, he can make sure that all other  $\lceil K/2 \rceil$  honest recipients have more

than  $\lceil K/2 \rceil$  mismatching rates less than  $T_v$  and they will accept the signed message, too. Therefore, the transferability of (K+1)-participant QDS scheme has been proven. From the above analysis, we can see that the security bound of transferability is equal to that of non-repudiation.

For the forgery attack, let  $\lfloor K/2 \rfloor$  recipients be the dishonest participants. For the remaining  $\lceil K/2 \rceil$  honest recipients, each of them will have K-1 bit strings. Each honest recipient cannot accept the forged (tampered) bit string, i.e., the mismatching rate between the forged bit string and the one that honest recipient owns cannot be less than  $T_v$ . Thus,  $\lceil K/2 \rceil$  honest recipients will reject the signed message and the security against forgery attack for (K+1)-participant QDS scheme is therefore guaranteed.

- \* zbchen@ustc.edu.cn
- [1] H. Chernoff, Ann. Math. Stat. 23, 493 (1952).
- [2] M. Curty, F. Xu, W. Cui, C. C. W. Lim, K. Tamaki, and H.-K. Lo, Nature Commun. 5, 3732 (2014).
- [3] B. Korzh, C. C. W. Lim, R. Houlmann, N. Gisin, M. J. Li, D. Nolan, B. Sanguinetti, R. Thew, and H. Zbinden, Nature Photon. 9, 163 (2015).
- [4] X. Ma, B. Qi, Y. Zhao, and H.-K. Lo, Phys. Rev. A 72, 012326 (2005).
- V. Scarani, A. Acín, G. Ribordy, and N. Gisin, Phys. Rev. Lett. 92, 057901 (2004).
- [6] K. Tamaki and H.-K. Lo, Phys. Rev. A 73, 010302 (2006).
- [7] V. Dunjko, P. Wallden, and E. Andersson, Phys. Rev. Lett. 112, 040502 (2014).
- [8] D. Gottesman and I. Chuang, arXiv preprint quant-ph/0105032v2 (2001).
- [9] M. Tomamichel, C. C. W. Lim, N. Gisin, and R. Renner, Nature Commun. 3, 634 (2012).
- [10] R. Renner, PhD thesis, ETH Zurich. Preprint arXiv:0512258 (2005).
- [11] V. Scarani, H. Bechmann-Pasquinucci, N. J. Cerf, M. Dušek, N. Lütkenhaus, and M. Peev, Rev. Mod. Phys. 81, 1301 (2009).
- [12] C.-H. F. Fung, K. Tamaki, and H.-K. Lo, Phys. Rev. A 73, 012337 (2006).
- [13] C.-H. F. Fung, H. F. Chau, and H.-K. Lo, Phys. Rev. A 84, 020303 (2011).
- [14] F. Marsili, V. B. Verma, J. A. Stern, S. Harrington, A. E. Lita, T. Gerrits, I. Vayshenker, B. Baek, M. D. Shaw, R. P. Mirin, and S. W. Nam, Nature Photon. 7, 210 (2013).
- [15] H.-L. Yin, W.-F. Cao, Y. Fu, Y.-L. Tang, Y. Liu, T.-Y. Chen, and Z.-B. Chen, Opt. Lett. 39, 5451 (2014).
- [16] Y.-L. Tang, H.-L. Yin, S.-J. Chen, Y. Liu, W.-J. Zhang, X. Jiang, L. Zhang, J. Wang, L.-X. You, J.-Y. Guan, D.-X. Yang, Z. Wang, H. Liang, Z. Zhang, N. Zhou, X. Ma, T.-Y. Chen, Q. Zhang, and J.-W. Pan, Phys. Rev. Lett. 113, 190501 (2014).
- [17] Y.-L. Tang, H.-L. Yin, X. Ma, C.-H. F. Fung, Y. Liu, H.-L. Yong, T.-Y. Chen, C.-Z. Peng, Z.-B. Chen, and J.-W. Pan, Phys. Rev. A 88, 022308 (2013).
- [18] X.-B. Wang, Phys. Rev. Lett. 94, 230503 (2005).
- [19] H.-K. Lo, X. Ma, and K. Chen, Phys. Rev. Lett. 94, 230504 (2005).
- [20] A. Chefles, Phys. Rev. A 64, 062305 (2001).
- [21] Y. Fu, H.-L. Yin, T.-Y. Chen, and Z.-B. Chen, Phys. Rev. Lett. 114, 090501 (2015).
- [22] J. M. Arrazola, P. Wallden, and E. Andersson, arXiv:1505.07509 (2015).