

High Q^2 behavior of the electromagnetic form factors in the relativistic hypercentral CQM

E. Santopinto

Istituto Nazionale di Fisica Nucleare, Sezione di Genova, Italy,

A. Vassallo, M.M. Giannini

Dipartimento di Fisica dell'Università di Genova

and

Istituto Nazionale di Fisica Nucleare, Sezione di Genova, Italy,

M. De Sanctis

Universidad Nacional de Colombia, Bogotá (Colombia)

Abstract

The ratio R_p between the electric and magnetic proton form factors has been recently measured at JLab up to $Q^2 = 8.5 \text{ GeV}^2$. We have extended the calculation of the nucleon form factors with the hypercentral Constituent Quark Model and compared them with the data on R_p and on the Q^2 behavior of the ratio $Q^2 F_2/F_1$. In both cases the theoretical curves agree with the experimental points.

The description of the internal nucleon structure has been object of a renewed interest due to the recent polarization experiments on the ratio

$$R_p = \mu_p \frac{G_E^p(Q^2)}{G_M^p(Q^2)} \quad (1)$$

between the electric and magnetic form factors of the proton up to $Q^2 = 5.5 \text{ GeV}^2$ [4, 1, 2, 3, 5, 6]. The measured values of R_p decrease strongly as a function of the momentum transfer Q^2 , at variance with the widely accepted dipole fit, and there seems to be a tendency toward a dip of the electric form factor, which is expected to occur, if data are extrapolated linearly, at about $Q^2 = 8 \text{ GeV}^2$.

The observed decrease at low Q^2 may be ascribed to a relativistic effect. In fact, using the hypercentral Constituent Quark Model (hCQM) [7], we showed explicitly that a decreasing ratio is obtained [8, 9, 10] if the initial and final nucleon states are boosted to the Breit Frame and relativistic corrections to the non relativistic current are considered [11]. The calculation [9] made use of the nucleon form factors previously determined in [11].

There are various relativistic calculations based on models for the internal nucleon structure and providing a good description of data, both at low and medium Q^2 , in some cases presenting also a zero of the electric form factor.

The Skyrme soliton model, with vector meson corrections and with the boosting of the initial and final nucleon states to the Breit Frame, has predicted a decrease of R_p and a zero at $Q^2 = 10 \text{ GeV}^2$ (Holzwarth in Ref.[12]). The dip is due to the fact that the intrinsic Skyrme model form factor has a zero, which is pushed forward by the boosts; in later versions of the calculation the zero occurs at $Q^2 \approx 16 \text{ GeV}^2$ [13]. Using a relativistic light cone constituent quark model Frank *et al.* [14] have calculated the electric and magnetic form factors of the proton. The plot of the values of R_p derived from their results exhibits a strong decrease with Q^2 which is due to a zero in the electric form factor at $Q^2 = 6 \text{ GeV}^2$ [15]. Extracting G_M^p from the matrix elements of the y-component of the current within a light cone constituent quark model, a decrease of R_p , due to the Melosh rotations, is obtained also by Cardarelli and Simula [16]; the decrease is however steeper than the data. A formulation of the internal hadron dynamics based on a Bethe-Salpeter approach and the use of a Vector Meson Dominance (VMD) model for the photon-quark vertex has allowed the Rome group to describe both the pion [17] and the nucleon [18] form factors. In the latter case they obtain a ratio R_p which decrease linearly with Q^2 , in agreement with data, and passes through zero at about 9 GeV^2 .

The Pavia-Graz group [19, 20] has relativized the chiral CQM [21] within a point form approach; the resulting values for the ratio R_p deviates from 1 but as a function of Q^2 the theoretical curve decreases too slowly with respect to the experimental data. The hypercentral Constituent Quark Model, relativized in a point form approach [22], leads to a noticeable decrease of R_p , but in order to reproduce all the details of data, intrinsic quark form factors had to be introduced [22]. At higher Q^2 , the decrease is however somewhat softened with respect to the experimental trend.

Besides the calculations based on some microscopic model, there are also various fits performed in a VMD framework. In this respect, it should be quoted the work by Iachello *et al.* [23], who obtained a good reproduction of all the existing nucleon form factor data introducing an intrinsic form factor to describe the internal structure of the nucleon. If one extrapolates the fitted values at high Q^2 , the resulting R_p decreases with Q^2 and crosses zero at $Q^2 = 8 \text{ GeV}^2$. This analysis has been extended to higher Q^2 taking into account the new data [24]; the results is a good description of R_p , but the zero, if any, is pushed toward values much higher than 10 GeV^2 . The fit by Kelly [25] describes very well the data up to $Q^2 = 5.5 \text{ GeV}^2$ and presents a zero at about $Q^2 \approx 10 \text{ GeV}^2$. Also Lomon [26] is able to obtain a good fit and, extrapolating his formulae at higher Q^2 , one observes a zero between 13 and 14 GeV^2 . In Ref. ([27]) Alberico *et al.* have performed two fits. In Fit I, the electric form factor $G_E^p(Q^2)$ is forced to depend linearly on $G_M^p(Q^2)$ and therefore R_p crosses zero at $Q^2 = 8 \text{ GeV}^2$; in Fit II, such linear dependence is relaxed and the data are again very well described up to $Q^2 = 3 \text{ GeV}^2$, but for higher values of Q^2 , the decrease of R_p seems to be softened.

It is quite understandable that such a situation enhances the expectation of new data at higher Q^2 , as planned for instance at Jefferson Lab. Very recently [28] the polarization measurements have been extended up to $Q^2 = 8.5 \text{ GeV}^2$

(see full points in Fig. 1). Unfortunately the error bars, specially for the last points, are quite large and there are probably consistency problems with the previous data; nevertheless their average trend seems to indicate a softening of the decrease. If they are confirmed, a zero at $Q^2 = 8 \text{ GeV}^2$ is difficult to be expected. It is therefore interesting to compare these new data with the theoretical curves provided by the hypercentral Constituent Quark Model of Ref. [22].

In Fig.1, we report the results of Ref. [22] simply extending the calculations up to $Q^2 = 12 \text{ GeV}^2$, without any further parameter fitting. The theoretical curve shows that R_p actually continues to decrease but there seems to be no indication of a crossing at finite values of Q^2 . The agreement with the new data is remarkable.

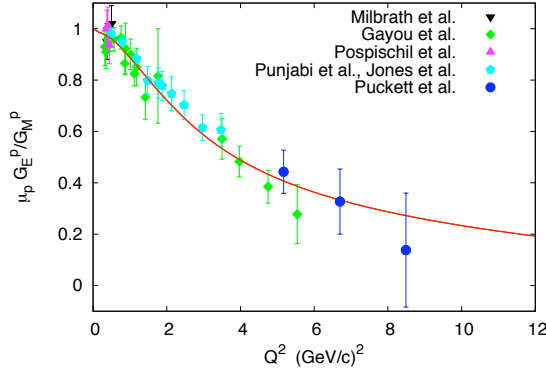


Figure 1: (Color on line) The ratio R_p at high Q^2 given by extending the calculation performed in [22]. Data are taken from [4, 1, 2, 3, 5, 6, 28]

An alternative way of studying the high Q^2 behavior of the proton form factors is that to considering the ratio

$$F_p = Q^2 \frac{F_2^p(Q^2)}{F_1^p(Q^2)} \quad (2)$$

It is interesting to note that in correspondence of a zero of the proton form factor $G_E^p(Q^2)$, F_p must cross the value $4M_p^2$, where M_p is the proton mass. According to the analysis of Ref. [29, 30], such ratio should reach an asymptotic constant value.

The ratio F_p calculated using the form factors of Ref. [22] is reported in Fig. 2. Here again the agreement with data is quite good. The data and the theoretical curve exhibit a trend to saturation, according to the prescription of Ref. [29, 30]. It is also evident that the existence of a crossing at $4M_p^2$, that is the presence of a dip in the electric proton form factor, is still not indicated by the present experimental data, thus measurements at higher Q^2 are necessary.

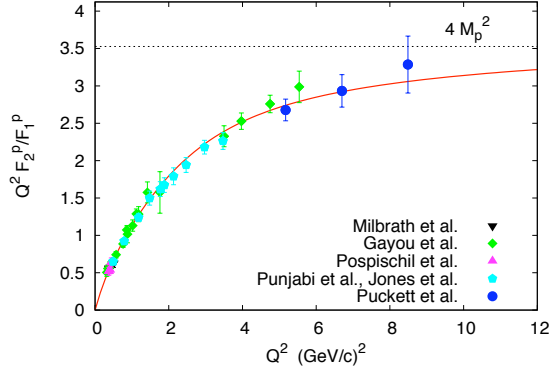


Figure 2: (Color on line) The ratio F_p at high Q^2 calculated using the theoretical form factors of Ref. [22]. The experimental references are the same as in Fig. 1

The fact that the ratios R_p and F_p are reproduced does not ensure that the same may happen for the absolute values G_E^p and $G_E M^p$. For this reason, we report in Figs. (3) and (4) the absolute values G_E^p and $G_E M^p$ calculated in Ref. [22], showing that also the individual form factors of the proton are quite well described.

The good agreement with data shown in Ref. [22] and in the present work is obtained thanks to the introduction of intrinsic quark form factors, which take into account implicitly any dynamical aspect not included in the theory. Also in other works the good agreement is due to the consideration either of quark form factors (e.g.[16]) or considering a vector meson dominance mechanism [12, 13, 18, 23, 25, 26, 27], pointing toward the necessity of going beyond the three-valence quark approach. A strong indication in this sense is also given by the application of the hypercentral Constituent Quark Model to the description of the Q^2 dependence of the helicity amplitudes [33, 34]. In fact, the emerging picture is that of small quark core, about $0.5 fm$ large, surrounded by a meson cloud or quark-antiquark pairs. As long as these non valence contributions remain in the outer region, they are important at low Q^2 [35]. However, the quark-antiquark pair creation mechanism should be introduced in a fully consistent way by unquenching the CQM as in Ref. [36] and it is expected to be effective also at short distance. Another consequence of the unquenching of the CQM is that baryon states acquire higher Fock components, which certainly contribute to the electromagnetic properties of hadrons and, as noted in [37], may have a quite different high Q^2 behavior with respect to the standard three-quark configurations. In this way, the interference between the valence and sea contributions become a possible candidate for the generation of a dip in the electric form factors.

All these aspects will be hopefully clarified by the future experiments planned at Jefferson Lab with the 12 GeV upgraded accelerator.

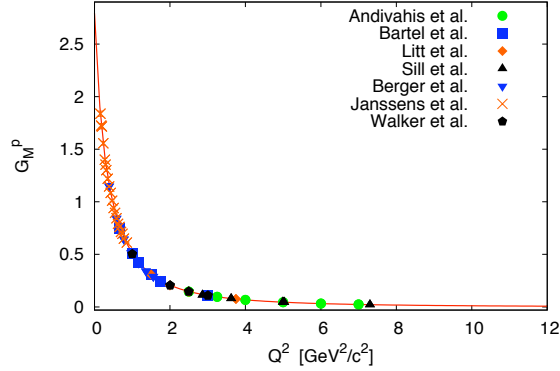


Figure 3: (Color on line) The proton magnetic (G_M^p) form factor calculated in Ref. [22]. The data are taken from the reanalysis made in [31] of the data from [32].

References

- [1] M. K. Jones *et al.* [Jefferson Lab Hall A Collaboration], Phys. Rev. Lett. **84**, 1398 (2000).
- [2] O. Gayou *et al.*, Phys. Rev. **C 64**, 038202 (2001).
- [3] O. Gayou *et al.* [Jefferson Lab Hall A Collaboration], Phys. Rev. Lett. **88**, 092301 (2002).
- [4] B. D. Milbrath *et al.* [Bates FPP collaboration], Phys. Rev. Lett. **80** (1998) 452 [Erratum-ibid. **82** (1999) 2221]
- [5] T. Pospischil *et al.* [A1 Collaboration], Eur. Phys. J. A **12** (2001) 125.
- [6] V. Punjabi *et al.*, Phys. Rev. **C 71**, 055202 (2005).
- [7] M. Ferraris, M.M. Giannini, M. Pizzo, E. Santopinto and L. Tiator, Phys. Lett. **B 364**, 231 (1995).
- [8] M. De Sanctis, E. Santopinto and M. M. Giannini, Proceedings of the 2nd ICTP International Conference on Perspectives in Hadronic Physics (Eds. S. Boffi, C. Ciofi degli Atti, M. M. Giannini), Trieste, Italy, 10-14 May 1999, World Scientific, 285 (2000).
- [9] M. De Sanctis, M. M. Giannini, L. Repetto and E. Santopinto, Phys. Rev. **C 62**, 025208 (2000).
- [10] M.M. Giannini, Nucl. Phys. **A666 & 667**, 321c (2000).
- [11] M. De Sanctis, E. Santopinto and M. M. Giannini, Eur. Phys. J. **A 1** 187 (1998).

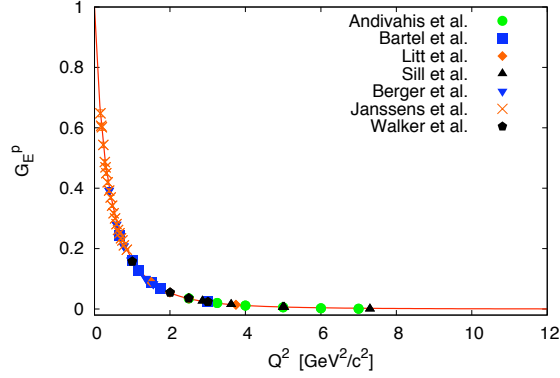


Figure 4: (Color on line) The proton electric (G_E^p) form factor calculated in Ref. [22]. The data are obtained from the G_M^p data of Fig. (3) and the fit [31] of the JLab data on R_p .

- [12] G. Holzwarth, Z. Phys. **A 356**, 339 (1996).
- [13] G. Holzwarth, Nucl. Phys. **A 666**, :24 (2000).
- [14] M. R. Frank, B. K. Jennings and G. A. Miller, Phys. Rev. **C 54**, 920 (1996).
- [15] G.A. Miller, Phys. Rev. **C 66**, 032201(R) (2002).
- [16] F. Cardarelli and S. Simula, Phys. Rev. **C 62**, 065201 (2000).
- [17] J.P.B.C. deMelo, T. Frederico, E. Pace, G. Salmé, Phys. Lett. bf B 581, 75 (2004); Phys. Rev. **D 73** 074013 (2006).
- [18] J.P.B.C. deMelo, T. Frederico, E. Pace, S. Pisano, G. Salmé, Phys. Lett. bf B 671, 153 (2009).
- [19] R. F. Wagenbrunn, S. Boffi, W. Klink, W. Plessas and M. Radici, Phys. Lett. **B 511**, 33 (2001).
- [20] S. Boffi, L. Y. Glozman, W. Klink, W. Plessas, M. Radici and R. F. Wagenbrunn, Eur. Phys. J. **A 14**, 17 (2002).
- [21] L. Ya. Glozman and D.O. Riska, Phys. Rep. **C268**, 263 (1996); L.Ya. Glozman, W. Plessas, K. Varga, R.F. Wagenbrunn, Phys. Rev. **D58**, 094030 (1998).
- [22] M. De Sanctis, M. M. Giannini, E. Santopinto, A. Vassallo, Phys. Rev. **C 76**, 062201(R) (2007).
- [23] F. Iachello, A. D. Jackson and A. Landé, Phys. Lett. **B 43**, 191 (1973).
- [24] R. Bijker and F. Iachello, Phys. Rev. **C 69**, 068201 (2004).

- [25] J. J. Kelly, Phys. Rev. **C 70**, 068202 (2004).
- [26] E. L. Lomon, Phys. Rev. **C 66**, 045501 (2002); arXiv:nucl-th/060920.
- [27] W. M. Alberico, S. M. Bilenky, C. Giunti and K. M. Graczyk, J. Phys. **G 36**, 115009 (2009).
- [28] A.J.R. Puckett et al. Phys. Rev. Lett. **104**, 242301 (2010).
- [29] S. J. Brodsky and G. R. Farrar, Phys. Rev. **D 11**, 1309 (1975).
- [30] G. P. Lepage and S. J. Brodsky, Phys. Rev. Lett. **43**, 545 (1979).
- [31] E. J. Brash, A. Kozlov, S. Li and G. M. Huber, Phys. Rev. **C 65**, 051001 (2002).
- [32] L. Andivahis *et al.*, Phys. Rev. **D 50**, 5491 (1994); W. Bartel *et al.*, Nucl. Phys. **B 58**, 429 (1973); T. Janssens *et al.*, Phys. Rev. **142**, 922 (1966); J. Litt *et al.*, Phys. Lett. **B 31**, 40 (1970); A. F. Sill *et al.*, Phys. Rev. **D 48**, 29 (1993); Ch. Berger *et al.* Phys. Lett. **B 35**, 87 (1971); R.C. Walker *et al.* , Phys. Rev. **D 49**, 5671 (1994).
- [33] M. Aiello, M. Ferraris, M.M. Giannini, M. Pizzo and E. Santopinto, Phys. Lett. **B 387**, 215 (1996).
- [34] M. Aiello, M. M. Giannini and E. Santopinto, J. Phys. G: Nucl. Part. Phys. **24**, 753 (1998).
- [35] L. Tiator, D. Drechsel, S. Kamalov, M.M. Giannini, E. Santopinto, A. Vassallo, Eur. Phys. J. **A 19** (Suppl.1), 55 (2004).
- [36] R. Bijker and E. Santopinto, Phys. Rev. **C 80**, 065210 (2009); Few Body Syst. **44**, 95 (2008).
- [37] I. Aznauryan *et al.*, Theory support for the Excited baryon Program at the Jlab 12 GeV Upgrade, JLAB-PHY-09-993.