# The Efficiency of Multi-objective Normal Form Games

Anisse Ismaili

Université Pierre et Marie Curie, Univ Paris 06, UMR 7606, LIP6, F-75005, Paris, France anisse.ismaili@lip6.fr

**Abstract.** Multi-objective games generalize normal form games. Each agent individually evaluates each overall action profile by a multi-objective (MO) vector, instead of a single-objective (SO) scalar, enabling to model partial rationalities. For the purpose of measuring thoroughly the efficiency of MO games, we generalize the price of anarchy (PoA). It avoids critical losses of information due to a scalarization of the multi-dimensional payoffs. In order to assess this new MO-PoA, we propose a polynomial-time algorithm. (The model falls outside the classical framework of smoothness-analysis.) As a proof-of-concept, we provide an analysis of a real-life example, along with experiments on normal forms.

### 1 Introduction

We begin with the fundamental normal form games. Each agent decides an individual action, and evaluates the overall action profile by a *scalar*. This is the most basic and general model for a non-cooperative game. Each individual compares the scalars by using complete orders, inducing pure-strategy Nash equilibria as the overall stability concept. However, for each individual decision, there are multiple objectives hanging in the balance: costs, resources, commodities, goods, financial income, sustainability, happiness, life expectancy, etc. This motivated the introduction of a super-class of normal form games: multi-objective games [33], where each agent evaluates the overall action profile by a *vector*. Each agent's individual preference was modelled by the Paretodominance (to compare these evaluation vectors with a bit of rationality), inducing Pareto equilibria (PE) as the concept of overall stability. This simplest preference states that: if for two vectors, the former is better on all the objectives than the latter, then the agent will prefer the former. Due to the fact that there are pairs of vectors that cannot be compared, the Pareto-dominance is only a partial order. In other words, complete orders make more assumptions on the behaviour of agents<sup>1</sup>. Consequently, concerning the agent's behaviour, MO games provide a *more realistic* framework than SO games.

*Motivations.* There are extreme malfunctions in how our economies run, including as well the measurement of their efficiencies. For instance, according to the World Health Organisation [35], 17.000 humans die each day of smoking related diseases<sup>2</sup>, but meanwhile, the financial revenue of the tobacco industry is added positively to the gross domestic product (GDP). Financial revenues and the GDP are used to decide the

<sup>&</sup>lt;sup>1</sup> Assuming a maximization setting for each objective, scalarizing the vectors with a positive weighted combination of the objectives and then comparing the resulting scalars with a complete order, adds more elements in the binary relation of the preference.

 $<sup>^{2}</sup>$  The WHO forecasts 22.000 human deaths each day by 2030.

politics of businesses, industries and nations. But, in this example, are the  $6.10^6$  loss of lives per year something positive? What is the value of a cigarette? According to the *objective theory of value* [2,21,27], the value of a cigarette amounts to the raw materials used for its production, linearly combined to the labour time put into it. Fixing the weighted combination of raw materials and labour time, imposes one precise industrial point of view. However, in the evaluation and decision processes of an economy, in order to keep their good will, each agent (producer, consumer), deserves to keep the freedom to evaluate and act how he pleases (produce, consume). Therefore, according to the *subjective theory of value* [22,34], the value of a cigarette amounts to the price an agent is willing to pay for it, disregarding what the disastrous consequence is on his life expectancy. This is one example among many, which shows that making evaluations and decisions based solely on financial data can cause a wide-scale loss on other critical objectives, like life-expectancy or sustainability.

There is worldwide a growing awareness of these wide economic malfunctions, and researchers from various domains have started to study economy with new approaches. The Genuine Progress Indicator (GPI) was proposed as a measurement of economic growth, taking account of social and environmental objectives [7]. Recently, thanks to the economists and politicians from the Global Reporting Initiative (GRI), firms, institutions, and nations started to register more than just financial reports [11]. They now have to report on 40 to 79 criteria, including economic, sustainability, human-rights and responsibility criteria. In operation-research, the field of multiple criteria decision making is deeply developed [25,32]. The game theoretician's agenda is to provide: (1) a model rich enough to explain the economic malfunctions described above, (2) measurements informative enough for the several efficiencies of economic models, (3) tools for the assessment of these measurements, and (4) analyses of these measurements. The theory of MO games maintains vectorial evaluations. This conciliates both the (a) objective and (b) subjective value theories. (a) The components of the evaluation vectors (individual and utilitarian) keep the multi-objective information, by dropping weighted combinations. (b) Each agent, coordinator and reader is free to express his subjectivity by scalarizing and ordering the evaluation vectors how he pleases in his individual decision<sup>3</sup>. The price to pay for this new approach is that of dealing with non-scalarized evaluations: MO games maintain more information and calculus is not as easy as with scalars. Analytical approaches fall outside the classical frameworks and yield deadends. (e.g. Smoothness-analysis [30] fails.) This paper aims to highlight how computer science could enable the management of this mass of information and provide the calculus of the necessary measurements, by starting from the fundamental normal forms.

**Paper outline.** Firstly, Section 2 clarifies the notations, provides didactic and reallife examples, and related work. Then, Section 3 defines a multi-objective price of anarchy (MO-PoA) as a measurement for the efficiency of MO games. It is illustrated on a critical real-life example. Analytical approaches on the MO-PoA yield major deadends (Section 4). As analytic issues in Mathematics lead to the creation of numerical analysis, we do not consider this as a failure. Section 5 contributes a polynomial-time algorithm, for computing, given a MO normal form, the MO-PoA. Finally, we show the insights of the MO-PoA on random MO normal forms.

<sup>&</sup>lt;sup>3</sup> As long as it is Pareto-monotonic, which is not demanding, for an individual rationality.

### 2 Preliminaries

Let  $N = \{1, \ldots, i, \ldots, n\}$  denote the *set of agents*. Let  $A^i$  denote each agent *i*'s *action-set* (discrete, finite). Each agent *i* decides an *action*  $a^i \in A^i$ . Given a subset of agents  $M \subseteq N$ , let  $A^M$  denote  $\times_{i \in M} A^i$  and let  $A = A^N$  denote the *set of overall action-profiles*. Let  $\mathcal{O} = \{1, \ldots, k, \ldots, d\}$  denote the *set of all the objectives*, with *d* fixed. Let  $v^i : A \to \mathbb{R}^d_+$  denote an agent *i*'s *individual MO evaluation function*, which maps each overall action-profile  $a = (a^1, \ldots, a^n) \in A$  to a MO evaluation  $v^i(a) \in \mathbb{R}^d_+$ . Hence, agent *i*'s evaluation for objective k is  $v^i_k(a) \in \mathbb{R}_+$ .

#### Definition 1 (Multi-objective Game [33]).

A MO game is a tuple  $(N, \{A^i\}_{i \in N}, \mathcal{O}, \{v^i\}_{i \in N})$  where N is the set of agents,  $\{A^i\}_{i \in N}$  are their individual action-sets,  $\mathcal{O}$  is the set of all objectives and for each agent *i*,  $v^i : A^1 \times \ldots \times A^n \to \mathbb{R}^d_+$  is agent *i*'s MO evaluation function.

MO games encompass single-objective (discrete) optimization problems (for d = 1 objective and n = 1 agent), MO optimization problems (for  $d \ge 1$  and n = 1) and non-cooperative games (for d = 1 and  $n \ge 1$ ). Let us assume  $\alpha = |A^i| \in \mathbb{N}$ , for each agent *i*. Then, the representation of a MOG requires  $n\alpha^n d$ -dimensional vectors. The complexity of an algorithm taking a MOG as an input, must be established with respect to the length  $L = n\alpha^n d$ . Let us now supply the vectors with a preference relation. Assuming a *maximization* setting, given  $x, y \in \mathbb{R}^d_+$ , the following relations state respectively that y (1) weakly-Pareto-dominates and (2) Pareto-dominates x:

$$y \succeq x \quad \Leftrightarrow \quad \forall k \in \mathcal{O}, \ y_k \ge x_k$$
 (1)

$$y \succ x \quad \Leftrightarrow \quad \forall k \in \mathcal{O}, \ y_k \ge x_k \text{ and } \exists k \in \mathcal{O}, \ y_k > x_k$$
 (2)

Given  $y \in \mathbb{R}^d_+$ , its (dominance) cone is  $\mathcal{C}(y) = \{x \in \mathbb{R}^d_+ \mid y \succeq x\}$ . A pair of vectors can be incomparable (e.g. (1, 2) and (2, 1)). Hence, the Pareto-dominance is a partial order, inducing a multiplicity of Pareto-efficient outcomes. Formally, the set of efficient vectors is defined as follows:

#### Definition 2 (Pareto-efficiency).

For a set Y of vectors from  $\mathbb{R}^d_+$ , the subset  $EFF[Y] \subseteq Y$  of Pareto-efficient vectors is:

$$EFF[Y] = \{y^* \in Y \mid \forall y \in Y, \text{ not } (y \succ y^*)\}$$

For instance, in Figure 1 (Section 3), given the set of vectors Y = u(A) (the blue dots), the subset of Pareto-efficient vectors is  $\text{EFF}[u(A)] \subseteq u(A)$  (the red crosses). The Pareto-dominance enables to define as efficient all the trade-offs that cannot be improved on one objective without being downgraded on another one, that is: the best compromises between objectives. Similarly, we denote the subset of worst vectors by  $\text{WST}[Y] = \{y^- \in Y \text{ s.t. } \forall y \in Y, \text{ not } (y^- \succ y)\}$ . It is worth noting that if a vector  $y^+$  maximizes a positive linear combination of the objectives  $\lambda \in \mathbb{R}^p_{++}$  (that is:  $\forall y \in Y, \lambda.y^+ \ge \lambda.y$ ), then  $y^+$  is necessarily Pareto-efficient.

Given an overall action-profile  $a \in A$ ,  $a^M$  is the restriction of a to  $A^M$ , and  $a^{-i}$  to  $A^{N\setminus\{i\}}$ . At the individual scale, the Pareto-efficiency defines a *partial rationality*,

enabling to model situations that SO games would not model consistently. Indeed, it is less demanding (and thus more realistic) to assume that an agent's individual rationality will lead to a Pareto-efficient decision/choice. It induces the following stability concept.

#### Definition 3 (Pareto-equilibrium [33]).

Given a MOG, an overall action-profile  $a \in A$  is a Pareto equilibrium (denoted by  $a \in PE$ ), if and only if, for each agent  $i \in N$ , we have:

$$v^{i}(a^{i}, a^{-i}) \in EFF \left[ \left\{ v^{i}(b^{i}, a^{-i}) \mid b^{i} \in A^{i} \right\} \right]$$

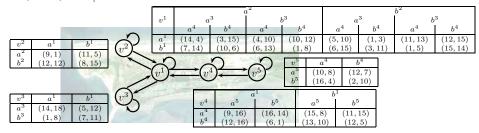
For a Pareto-equilibrium, each agent's individual action is Pareto-efficient in his actionset. For d = 1, Pareto-equilibria amount to pure strategy Nash equilibria. For d > 1, Pareto-equilibria encompass many relevant action-profiles. Indeed, whatever the subjective positive weighted combination of the objectives applied by an agent, the decision is included in Pareto-efficiency. Hence, the possible equilibria are encompassed, even when the agents' individual scalarizing functions are unknown. Consequently, this model enables the existence of each agent's individual subjectivity. Moreover, it maintains the information on each objective. We will distinguish the objectives that deserve an efficiency study and the purely behavioural objectives that do not deserve an efficiency study, but are despite used to determine PE.

**Related work.** The related work about multi-objective games is disparate. Pureactions will remain our sole interest in this paper, hence we are out of the scope of PPAD-completeness [9], and we have to justify the existence of Pareto-equilibria. For SO games, it is well known that in many sound probabilistic settings [8,10,14,28], the number of pure-strategy equilibria follows a Poisson(1) probability distribution, with an expectancy of 1. But when d > 1, Pareto-efficiency is less demanding on the conditions of individual rationality, and there are multiple Pareto-efficient responses. Consequently, we strongly suspect the number of pure PE to be numerous in average:  $|PE| \sim \alpha^{\frac{d-1}{d}n}$ , justifying their existence in a probabilistic manner. Furthermore, in MO games with MO potentials [23,26,29], the existence of an equilibrium is guaranteed. Also, it is worth noting that the higher generality of our model (compared to the Price of Anarchy (PoA) [19]) makes it fall outside of the dogma of Smoothness-analysis [30], on which most known results rely [3,4,6,12]. In other words, instead of analytical results on subclasses of games, we rather show that the MO-PoA needs to be computed.

**Didactic and real-life examples.** We provide two examples of MO games. The first example is a didactic toy-example. It shows a simple multi-objective graphical game, and illustrates the Pareto equilibrium concept. The second example is real-life and models the tobacco industry and its consumers.

#### Example 1 (A didactic toy-example, the MOGG of Ocean Shores).

Graphical games (GG) [17,18] provide compact representations of massively multiagent games when the evaluation function of each agent only depends on a local subset of the agents. Formally, there is an *interaction digraph* G = (N, E) where each vertex represents an agent, and an agent *i*'s evaluation multiplication only depends on the actions of the agents in his inner-neighbourhood  $\mathcal{N}(i) = \{j \in N | (j, i) \in E\}$ . That is  $v^i : A^{\mathcal{N}(i)} \to \mathbb{R}^d_+$  maps each local action-profile  $a^{\mathcal{N}(i)} \in A^{\mathcal{N}(i)}$  to a MO evaluation  $v^i(a^{\mathcal{N}(i)}) \in \mathbb{R}^d_+$ , instead of a SO evaluation.



Five shops  $(N = \{1, \ldots, 5\})$  in Ocean Shores interact according to the digraph above. Each shop is represented by a round vertex, and decides upon an activity: renting bikes or buggies, selling clams or fruits, etc. For didactic reasons, we assume binary action-sets  $A^i = \{a^i, b^i\}$ . Here, there are  $2^5 = 32$  overall action profiles. Each agent evaluates his local action-profile depending on the actions of his neighbours and according to two objectives: financial revenue and sustainability. While the individual objectives may mainly be impacted by the financial objective, both objectives deserve an efficiency analysis. The tables show each agent's 2-dimensional evaluation vector  $v^i$ , given the actions of his neighbours (columns) and his own action (row). Even if the relative values of the objectives cannot be certainly ascertained, all the subjectively efficient vectors are encompassed by Pareto-efficiency. For instance, we have  $(b^1, b^2, a^3, b^4, b^5) \in PE$ , since each of these individual actions, given the adversary local action profile (column), is Pareto-efficient among the two actions of the agent (row). In this MO game, there are 13 such Pareto-equilibria. Their utilitarian evaluations are in Figure 1 (Section 3).

Example 2 (Real-life example: The tobacco industry and its consumers [1,20]). The first agent is the tobacco industry. The remaining set of agents is for the  $n - 1 = 6.10^9$ prospective consumers of the tobacco industry. That is,  $N = \{\text{tobacco-industry}, (n -$ 1) consumers}. Each consumer can decide to consume cigarettes, or not:  $A^{\text{consumer}} =$ {not-smoking, smoking}. He cares about living, his money and the rewards of consumption: physical relaxation and a cowboy's ego. The tobacco-industry only cares about money and decides between existing or not; if 'exist' is decided, an advertising campaign can be decided to foster consumption and higher prices:  $A^{\text{tobacco-industry}} =$ {not-exist, exist, advertise&exist}. We have  $\mathcal{O} = \{\text{money, reward, life-expectancy}\}$  as overall objectives. Since the addictive reward is an ordinal behavioural objective (and not an efficiency measurement), money and life-expectancy are the two objectives on which the efficiency analysis will further focus. The tables below depict the evaluation vectors (ordered as in  $\mathcal{O}$  and summed over the course of a life-time) of one prospective consumer and the evaluations per-consumer of the tobacco-industry. Let  $\theta \in \{0, \dots, n-1\}$  be the number of consumers who decide to smoke. Per-consumer means that the evaluation of tobacco-industry is  $\theta$  times line 2 (smoking) plus  $n-1-\theta$ times line 1 (not-smoking). Money is expressed in thousands of dollars (representing an aggregation of objectives); the addictive reward is in  $\{1, 2, 3, 4\}$  (ordinal scale); lifeexpectancy is given in years (a physical and philosophical objective). The cigarette expenses of a smoker are estimated to 48k\$ over the course of a lifetime. The cost-*per*- consumer of forty years of international advertising campaigns (to cover a lifetime) is estimated to 20\$ and can be neglected. The production cost *per-consumer* over a lifetime is estimated to 10k. The consumer's addictive satisfaction was modelled by 1 for not smoking, 2 for being sensitive to advertisements, 3 for satisfying a physical addiction, and 4 for satisfying the psychological addiction caused by advertising campaigns. In this model, a consumer's payoff does not depend on the other consumers. On the action profiles {not-exist, exist}  $\times$  {not-smoking, smoking}, if the consumer decides not-smoking or the industry decides not-exist, then nothing happens (no consumption nor production), the industry earns nothing, and the consumer saves 48k\$, feels no addictive satisfaction (1) and has a standard life expectancy (70 years). If the industry decides to exist and the consumer decides to smoke, the industry earns 36 - 10 = 26k\$, and the consumer spends 36k\$, is physically satisfied (3) and loses 10 years of life expectancy. Finally, if the industry decides to advertise, a proportion of the consumers who decided not to smoke, will nevertheless be psychologically attracted by smoking (satisfaction 2), and might end up smoking. This deforms the evaluation vector of the non-smoker towards a smoker's evaluation vector. For a smoker, satisfaction is both physical and psychological (4; feels like a cowboy), the cigarette expenses use the 48k\$ individual budget, and he loses 15 years of life expectancy.

$v_{ m per-consumer}^{ m consumer}$				
not-smoking	(48, 1, 70)	(48, 1, 70)	(40, 2, 6)	5)
smoking	(48, 1, 70)	(12, 3, 60)	(0, 4, 5)	5)
$v^{\text{tobacco-industry}}(\theta)$ not				
$(n-1-\theta) \times  (0, \cdot) $	-, -) (0, -	-, -) (6	(3, -, -)	not-smoking
$\begin{array}{c c} (n-1-\theta) \times & (0, \\ + & \theta \times & (0, \end{array}$	-, -) (26,	-, -) (3	8, -, -)	smoking
$\sum_{i \in N} v^i(\theta)$ not-exist	exist a	dvertise&e	$\operatorname{xist}   v_{\operatorname{per-const}}^{\operatorname{consume}}$	$r_{umer} + v_{per-consumer}^{tobacco-industry}$
$(n-1-\theta) \times  (48,1,70) $	48, 1, 70)	(46, 2, 65)	) 1	not-smoking
+ $\theta \times (48, 1, 70)$ (	38, 3, 60)	(38, 4, 55)	)	smoking

*Pareto equilibria.* If the industry decides to advertise&exist, then for the consumer, deciding not to smoke, or to smoke, depends on how the consumer subjectively values/weighs money, addictive satisfaction and life expectancy. Pareto-efficiency encompasses the relevant decisions of the consumer, even if we don't know his subjective combination weights. Indeed, both not-smoking and smoking (evaluated (40, 2, 65) and (0, 4, 55)) are Pareto-efficient. For the industry, advertise&exist is always a dominant strategy, and for the consumer, both not-smoking and smoking are Pareto-efficient in each case. Consequently, the set of Pareto-equilibria is {{advertise&exist} × ×<sub>consumers</sub> {not-smoking, smoking}} = PE. Some economists would say: "Since consumers value the product, then the industry creates value." However, these Pareto-equilibria are the worst action-profiles for money and life-expectancy.

While this paper starts with the efficiency of MO normal forms, these two examples exhibit interesting compacity structures to which further works will be devoted. In the next section, the efficiency of MO games is formally defined, in order to assess it.

## 3 The Multi-objective Price of Anarchy

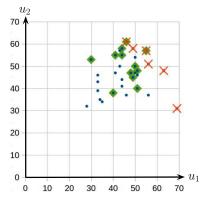
It is well known in game theory that an equilibrium can be overall inefficient with regard to the sum of the individual evaluations. This loss of efficiency is bounded by the *price of anarchy*  $\min[u(PE)] / \max[u(A)]$  (PoA<sup>4</sup>) [19,31], which held recently a wide interest [3,4,6,12,30]. Regrettably, when focusing on one sole objective (e.g. making money or a higher GDP), there are losses of efficiency that cannot be observed: non-sustainability of productions, poor quality of life for workers abroad, production of carcinogens, and many others. This appeals for a more thorough analysis of the loss of efficiency at equilibrium. In this section, we define a *multi-objective* price of anarchy.

Given a function  $f : A \to Z$ , the *image set* f(E) of a subset  $E \subseteq A$  is defined by  $f(E) = \{f(a) | a \in E\} \subseteq Z$ . Given  $\rho, y, z \in \mathbb{R}^d_+$ , the vector  $\rho \star y \in \mathbb{R}^d_+$  is defined by  $\forall k \in \mathcal{O}, (\rho \star y)_k = \rho_k y_k$  and the vector  $y/z \in \mathbb{R}^d_+$  is defined by  $\forall k \in \mathcal{O}, (y/z)_k = y_k/z_k$ . Given  $Y \subset \mathbb{R}^d_+$ , we define  $\min Y \in \mathbb{R}^d_+$  by  $(\min Y)_k = \min_{y \in Y} \{y_k\}$  for each  $k \in \mathcal{O}$ . And for  $x \in \mathbb{R}^d_+$ , we denote  $x \star Y = \{x \star y \in \mathbb{R}^d_+ \mid y \in Y\} \subseteq \mathbb{R}^d_+$  and  $x/Y = \{x/y \in \mathbb{R}^d_+ \mid y \in Y\} \subseteq \mathbb{R}^d_+$ .

The utilitarian social welfare  $u : A \to \mathbb{R}^d_+$  is a vector-valued function measuring social welfare with respect to the *d* objectives:  $u(a) = \sum_{i \in N} v^i(a)$ . At equilibrium, efficient individual behaviours do not imply that the sum of the individual evaluations is efficient. For instance, in the MOGG of Ocean Shores, we have:  $(b^1, b^2, a^3, b^4, b^5) \in \text{PE}$  and  $u(b^1, b^2, a^3, b^4, b^5) =$ (30, 53), while Figure 1 pictures more efficient outcomes. We introduce the following notations, illustrated in Figure 1 and Figure 2:

- \$\mathcal{E}\$ = u(PE) the set of equilibria outcomes.
- \$\mathcal{F}\$ = EFF[u(A)] the set of efficient outcomes.

For SO games, the worst-case efficiency of equilibria outcomes is bounded by the so-called price of anarchy  $\min[u(PE)]/\max[u(A)]$ . But for MO games, there are many equilibria and optima, and a ratio of the green set  $\mathcal{E}$  over the red set  $\mathcal{F}$  ought to maintain each critical information.



• 
$$u(A)$$
  
•  $\mathcal{E} = u(PE)$   
×  $\mathcal{F} = EFF[u(A)]$ 

Fig. 1: The utilitarian vectors of all the action-profiles of Ocean Shores

Firstly, for one equilibrium-outcome  $y \in \mathcal{E}$ , let us quantify its guaranteed efficiency ratios  $\rho \in \mathbb{R}^d_+$ . Recall that in this maximization setting, a guaranteed efficiency ratio  $\rho$  is a lower bound on the efficiency ratios at the equilibrium; e.g.: if  $\rho = (0.8, 0.25)$ , then it guarantees 80% of efficiency on the first objective and 25% of efficiency on the second objective. In the SO case, this amounts to  $\{\rho \in \mathbb{R} \mid \rho \leq y \mid \max[u(A)]\}$  and means that y is at least as efficient as  $\rho \max[u(A)]$ . If we decided to which efficient outcome  $z \in \mathcal{F}$ , the equilibrium y should be compared to, then we would impose an overall

<sup>&</sup>lt;sup>4</sup> Some communities may be more used to the reverse fraction and PoA $\geq$  1. This is the matter of an arbitrary choice. Choosing PoA $\leq$  1 will enable its depiction in Section 6.

point-of-view, causing a bias and maybe a dictatorship. So, with flexibility, we do not take side with any efficient-outcome. The freedom degree of choosing what precise efficient-outcome an equilibrium should be compared to is left free, yielding multiple efficiency ratios. Indeed, in the MO case, an efficiency ratio  $\rho \in \mathbb{R}^d_+$  will only mean that there exists at least one efficient outcome  $z \in \mathcal{F}$  such that y is at least as efficient as  $\rho \star z$ . That is:  $y \in (\rho \star \mathcal{F}) + \mathbb{R}^d_+$ . Secondly, in MOGs, in average, there are many Pareto-equilibria. An efficiency guarantee  $\rho \in \mathbb{R}^d_+$ , must hold for each equilibrium-outcome. For an SO game, this amounts to:  $\{\rho \in \mathbb{R} \mid \rho \leq \min[u(PE)] \mid \max[u(A)]\}$ . Definition 4 follows. Recall that given  $x \in \mathbb{R}^d_+$ , we have  $\mathcal{C}(x) = \{y \in \mathbb{R}^d_+ \mid x \succeq y\}$ .

### Definition 4 (The guaranteed ratios of efficiency for a MOG).

Given a MOG, a vector  $\rho \in \mathbb{R}^d_+$  bounds the MOG's inefficiency if and only if:

$$\forall y \in \mathcal{E}, \quad \exists z \in \mathcal{F}, \quad y \succeq \rho \star z$$

Hence, the set of guaranteed ratios is:  $R[\mathcal{E}, \mathcal{F}] = \bigcap_{y \in \mathcal{E}} \bigcup_{z \in \mathcal{F}} \mathcal{C}(y/z) \subseteq \mathbb{R}^d_+.$ 

This means that for each  $y \in \mathcal{E}$ , there is an efficient outcome  $z^{(y)} \in \mathcal{F}$  such that y dominates  $\rho \star z^{(y)}$ . In other words, if  $\rho \in R[\mathcal{E}, \mathcal{F}]$ , then each equilibrium accords on the satisfiability of the ratio of efficiency  $\rho$ . That is:  $\mathcal{E} \subseteq (\rho \star \mathcal{F}) + \mathbb{R}^d_+$  (see Figure 2).

*Remark 1.*  $R[\mathcal{E}, \mathcal{F}]$  only depends on WST[ $\mathcal{E}$ ] and  $\mathcal{F}$ , that is:  $R[\mathcal{E}, \mathcal{F}] = R[WST[\mathcal{E}], \mathcal{F}]$ .

Thirdly, if two bounds on the efficiency  $\rho$  and  $\rho'$  are such that  $\rho \succ \rho'$ , then  $\rho'$  brings no more information and there is no need to know  $\rho'$ . Consequently, MO-PoA is defined by using EFF on the guaranteed efficiency ratios, as the following set of *tight* ratios:

Definition 5 (MO Price of Anarchy). Given a MOG, we define the MO-PoA as:

$$MO-PoA = EFF[R[\mathcal{E}, \mathcal{F}]]$$

Figure 2 illustrates that if  $\rho \in MO$ -PoA, then  $\mathcal{E} \subseteq (\rho \star \mathcal{F}) + \mathbb{R}^d_+$ . That is: equilibriaoutcomes are at least as good as  $\rho \star \mathcal{F}$ . Moreover, since  $\rho$  is tight,  $\mathcal{E}$  sticks to  $\rho \star \mathcal{F}$ .

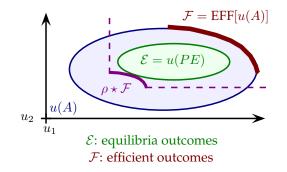


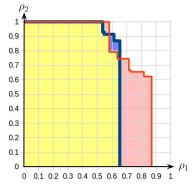
Fig. 2:  $\rho \in MO$ -PoA bounds below the equilibria's inefficiency:  $\mathcal{E} \subseteq (\rho \star \mathcal{F}) + \mathbb{R}^d_+$ 

### 3.1 Proof-of-concept for the MO-PoA

To illustrate the insights provided by the MO-PoA, we depict the MO-PoA of Examples 1 and 2. Section 6 provides a set of experiments on random MO normal forms.

*Example 3 (The Efficiency ratios of Ocean Shores).* Let us display the efficiency ratios of Example 1 and of Figure 1. From Remark 1, the efficiency ratios of Ocean Shores only depend of  $WST[\mathcal{E}] = \{(30, 53), (40, 38)\}$  and  $\mathcal{F} = \{(46, 61), \dots, (69, 31)\}$ . The part below the red line corresponds to  $R[(30, 53), \mathcal{F}]$  and the part below the blue line to  $R[(40, 38), \mathcal{F}]$ . The yellow part is the conjunction on both equilibria: their intersection  $R[\mathcal{E}, \mathcal{F}]$ . Let us now interpret this MO-PoA, which does not make stance on what the overall efficiency should be.

Firstly, for some overall subjectivities, the guaranteed efficiency on objective 2 is already total (100%, if not more), while we can only guarantee 50% on the objective 1. Secondly, for each  $\rho \in R[\mathcal{E}, \mathcal{F}]$ , we have  $\rho_1 \leq 65\%$ . Hence, whatever the subjective overall efficiency, one cannot guarantee more than 65% of efficiency on the objective 1. Thirdly, from 50% to 65% of guaranteed efficiency on the objective 1, the various overall subjectivities trade the guaranteed efficiency on the objective 2 from (resp.) 100% to 75%.



The striking power of the MO-PoA in Example 3 relies in its total respect and conservation of each subjective point-of-view about what the overall efficiency should be. It also conserves the information on all efficiency objectives, achieving some sort of compatibility with *both* the objective and subjective value theories.

#### *Example 4* (*The efficiency of the tobacco industry and the consumer*).

In the efficiency analysis, we ignore the very subjective addictive reward, but not money, nor life-expectancy. Hence, as far as we are concerned, the sole efficient outcome is  $\mathcal{F} = \{(n-1).(48, -, 70)\}$ . We still maintain the addictive reward in the agent's behaviour, in order to keep all the equilibria of the encompassing behavioural model, but we do not consider addiction in the overall evaluations. Hence, the equilibria outcomes are

$$\mathcal{E} = \{\theta.(38, -, 55) + (n - 1 - \theta).(46, -, 65) \mid 0 \le \theta \le n - 1\}$$

where n-1 is the world's population, and  $\theta$  the number of smokers. Note that WST[ $\mathcal{E}$ ] = {(38, -, 55)}. Consequently, here, the MO-PoA is the singleton {(38/48, -, 55/70)}. This means that in the worst case, we can lose up to 10k\$ and 15 years of life-expectancy per-consumer. This critical information was not lost by the multi-objective price of an-archy, achieving our proof-of-concept.

In order to assess the MO-PoA, the next sections show the dead-ends of an *analytical* approach, and then provide *algorithmic* tools.

### 4 Analytical Approaches to MO-PoA: Major Dead-ends

#### 4.1 Generalizing Smoothness Arguments to MO Games

Most known (SO) PoA results rely on a smoothness-analysis [30]. A crucial step for smoothness-analysis is to sum the best response inequalities, as follows. Take a SO game and an equilibrium  $a \in PE$ . From the best-response conditions  $\forall i \in N, \forall b^i \in A^i, v^i(a) \ge v^i(b^i, a^{-i})$ , one has:  $\forall b \in A, \sum_{i=1}^n v^i(a) \ge \sum_{i=1}^n v^i(b^i, a^{-i})$ . However, the Pareto-equilibrium conditions are rather:  $\forall i \in N, \forall b^i \in A^i, v^i(b^i, a^{-i}) \neq v^i(a)$ . As shown in the following counter-example, such  $\neq$  relations cannot be summed:

$$\begin{pmatrix} 2\\4 \end{pmatrix} \not\simeq \begin{pmatrix} 3\\1 \end{pmatrix} \text{ and } \begin{pmatrix} 3\\1 \end{pmatrix} \not\simeq \begin{pmatrix} 1\\2 \end{pmatrix} \qquad \text{but} \qquad \begin{pmatrix} 2\\4 \end{pmatrix} + \begin{pmatrix} 3\\1 \end{pmatrix} \succ \begin{pmatrix} 3\\1 \end{pmatrix} + \begin{pmatrix} 1\\2 \end{pmatrix}$$

Hence, Pareto-equilibria fall outside of the framework of Smoothness-analysis.

### 4.2 Reducing MO-PoA to SO-PoA by Using Scalarizations

It is a common MO methodology to relate MO concepts with the results of a linear scalarization. It enables MO to easily inherit (because of linearity) from some features of SO. Here, this would mean, to relate the MOG's MO-PoA with the (SO) PoA of its linear scalarizations. Given a MOG J and  $\lambda \in \mathbb{R}^d_+$ ,  $\lambda.J$  denotes the SO game obtained by scalarizing each MO evaluation  $v^i(a) \in \mathbb{R}^d_+$  into  $\lambda.v^i(a) \in \mathbb{R}_+$ . Since we have for each  $\lambda$  in  $\mathbb{R}^d_+$  that  $PE(\lambda.J) \subseteq PE(J)$ , then J contains more equilibria. Hence more anarchy is suspected in J. Therefore, the MO-PoA should be worse than each linear (SO) PoA. (e.g.: In this maximization setting, the MO-PoA should be farther from 1 than the (SO) PoA.) While this is often true, it cannot be generalized as shown in Example 5 (see e.g. its conclusion).

*Example* 5 (*MO-PoA not related to (SO) PoA*).  $N = \{\text{row, column}\}, A^{\text{row}} = \{r_1, r_2, r_3\}, A^{\text{column}} = \{c_1, c_2, c_3\} \text{ and } d = 2$ . The *row* (resp. *column*) agent chooses the *row* (resp. *column*). For a small  $\varepsilon > 0$  the evaluations are:

$v^{\mathrm{row}}$	$c_1$	$c_2$	$c_3$	$v^{\text{column}}$	$c_1$	$c_2 c_3$
$r_1$	$(1, 2 - 3\varepsilon)$	$(0,2)(\frac{3}{2})$	$+3\varepsilon, \frac{3}{2}+2\varepsilon)$	$r_1$	$(2-3\varepsilon,1)$	$(2,1)(\frac{3}{2},\frac{1}{2})$
$r_2$	(1,2)	(0,0)	(0, 0)	$r_2$	(2, 0)	(0,0) $(0,0)$
$r_3$	$(\frac{1}{2},\frac{3}{2})$	(0,0)	(0, 0)	$r_3$	$\left(\frac{3}{2}+2\varepsilon,\frac{3}{2}+3\varepsilon\right)$	$\epsilon$ ) (0,0) (0,0)
		$v^{\rm row} + v^{\rm co}$	$ umn  c_1$	$c_2$	$c_3$	
		$r_1$	$(1-\varepsilon)(3,$	3)(2,3)	) $(1+\varepsilon)(3,2)$	
		$r_2$	(3,2)	(0, 0	) (0,0)	
		$r_3$	$(1+\varepsilon)(2,$	3)(0,0)	) (0,0)	

$$\begin{split} &\mathsf{PE} = \{(r_1, c_2), (r_2, c_1)\}, \mathcal{E} = \{(2, 3), (3, 2)\} \text{ and } \mathcal{F} = \{(1 + \varepsilon)(2, 3), (1 - \varepsilon)(3, 3), (1 + \varepsilon)(3, 2)\}. \\ &\mathsf{Consequently, we have: MO-PoA} = \{((1 + \varepsilon)^{-1}, (1 + \varepsilon)^{-1})\}. \\ &\mathsf{Given} \ \lambda = (\lambda_1, \lambda_2) \in \mathbb{R}^d_+ \text{ s.t. } ||\lambda||_1 = 1, \text{ let PoA}(\lambda) \text{ denote the (SO) PoA of } \lambda.J: \end{split}$$

$$\forall \lambda \in \mathbb{R}^d_+, \quad (1+\varepsilon)^{-1}\frac{2}{3} \leq \text{SO-PoA}(\lambda) \leq (1-\varepsilon)\frac{5}{6} \quad \ll \quad (1+\varepsilon)^{-1} \equiv \text{MO-PoA}(\lambda) \leq (1-\varepsilon)\frac{5}{6}$$

*Conclusion:* in the most general case, we cannot assess MO-PoA by using upper or lower bounds based on the (SO) PoAs of the MOG's linear scalarizations, since the (SO) PoAs can be both better  $(\bigcup_{\lambda \in \mathbb{R}^d_+} \text{PE}(\lambda.J) \subseteq \text{PE}(J))$  the MO-PoA or worse (Example 5). For instance, the well known PoA of routing games, may have no (upper or lower) implications on the MO-PoA of MO routing games.

Less linearly, the whole set of Pareto equilibria was completely characterized as the set of equilibria of the many SO games constructed using all the Tchebycheff scalarizations [36]. Unfortunately, Tchebycheff scalarizations are non-linear, which does not enable to transfer results and provide valid boundaries on the MO-PoA.

We do not consider this section as a failure to assess the MO-PoA. Facing a difficult analysis, we are left with no other choice than *computing* the MO-PoA, as in the following section.

### 5 Polynomial-time Computation of the MO-PoA

In this section, we provide a polynomial-time algorithm for the computation of MO-PoA, for MOGs given in MO normal form, which representation length is  $L = n\alpha^n d$ .

#### Theorem 1 (Polynomial time Computation of the MO-PoA).

Given a MO normal form, one can compute the MO-PoA in polynomial time:

 $\begin{array}{rcl}O(n\alpha^{n+1}d + \alpha^{2n}d + (qm)^{2d-1}d) &=& O(L^{4d-2})\\where \ q = |\mathcal{E}| = O(\alpha^n) \ and \ m = |\mathcal{F}| = O(\alpha^n). \ \text{If } d = 2, \ \text{it can be lowered to:}\\O(n\alpha^n \log_2(\alpha) + (qm)^2 \log_2(qm)) &=& O(L^4 \log_2(L))\end{array}$ 

The proof of Theorem 1 relies on a very general procedure based on two phases:

1. Given a MOG, compute the worst equilibria  $WST[\mathcal{E}]$  and the efficient outcomes  $\mathcal{F}$ .

2. Given WST[ $\mathcal{E}$ ] and  $\mathcal{F}$ , compute MO-PoA = EFF[R[WST[ $\mathcal{E}$ ],  $\mathcal{F}$ ]].

### 5.1 Phase 1: Computing the Efficient Outcomes and the Worst Equilibria

*Remark* 2. Given a finite set Y of vectors from  $\mathbb{R}^d_+$ , the sets EFF[Y] or WST[Y] can be computed by doing the  $O(|Y|^2)$  pairwise Pareto-comparisons. This can be lowered by inserting iteratively the vectors of  $Y = \{y^1, \ldots, y^j, \ldots, y^m\}$  into a set EFF[ $\{y^1, \ldots, y^j\}$ ] that is constructed iteratively. If B is an upper-bound on the number of efficient vectors while inserting Y in the partial set EFF[ $\{y^1, \ldots, y^j\}$ ], then computing the final set EFF[Y] takes time O(B|Y|). In the bi-objective case, this even lowers to  $O(|Y|\log_2(B))$ , by sorting the temporary set on one component.

Phase 1 is easy, if the MOG is given in normal form. The MOG is made of the MO evaluations of each agent on each action-profile, that is:  $O(n\alpha^n)$  vectors. Hence, the computation of u(A) requires for each  $a \in A$ , the addition of n vectors. Therefore, the computation of u(A) takes time  $O(\alpha^n nd)$  (linear in the size of the input) and yields  $O(\alpha^n)$  vectors. From Remark 2, the computation of  $\mathcal{F} = \text{EFF}[u(A)]$  given u(A) takes time  $O(|u(A)|^2 d) = O(\alpha^{2n} d)$ . To conclude, the computation of  $\mathcal{F}$  takes time

 $O(n\alpha^n d + \alpha^{2n} d)$ , which is polynomial (quadratic) in the size of the input. If d = 2, this can be significantly lowered to  $O(n\alpha^n d + \alpha^n \log_2(\alpha^n) d) = O(n\alpha^n \log_2(\alpha))$ .

The computation of WST[ $\mathcal{E}$ ] can be achieved by first computing PE. For this purpose, for each agent  $i \in N$  and each adversary action profile  $a^{-i} \in A^{-i}$ , one has to compute which individual actions give a Pareto-efficient evaluation in  $v^i(A^i, a^{-i})$ , in order to mark which action-profiles can be a PE from *i*'s point of view. Overall, computing PE takes time  $O(n\alpha^{n-1}\alpha^2 d)$ . Using back u(A), computing  $\mathcal{E} = u(\text{PE})$  is straightforward. Again, from Remark 2, the computation of WST[ $\mathcal{E}$ ] given  $\mathcal{E}$  takes time  $O(|\mathcal{E}|^2 d) = O(\alpha^{2n} d)$ . To sum up, the computation of WST[ $\mathcal{E}$ ] takes time  $O(n\alpha^{n+1}d + \alpha^{2n}d)$ . If d = 2, this lowers to  $O(n\alpha^n \log_2(\alpha))$ .

### 5.2 Phase 2: Computing the MO-PoA Given WST[ $\mathcal{E}$ ] and $\mathcal{F}$

In Phase 2, given WST[ $\mathcal{E}$ ] and  $\mathcal{F}$ , we compute MO-PoA = EFF[R[WST[ $\mathcal{E}$ ],  $\mathcal{F}$ ]]. Recall that  $q = |WST[\mathcal{E}]|$  and  $m = |\mathcal{F}|$ . At first glance, the development of the intersection of unions R[WST[ $\mathcal{E}$ ],  $\mathcal{F}$ ] =  $\bigcap_{y \in WST[\mathcal{E}]} \bigcup_{z \in \mathcal{F}} \mathcal{C}(y/z)$  yields an exponential  $m^q$ . Fortunately, we have the following result: one can compute the MO-PoA in polynomial time.

**Theorem 2** (On Algorithm 1 for the MO-PoA). Provided WST[ $\mathcal{E}$ ] and  $\mathcal{F}$ , with sizes  $q = |WST[\mathcal{E}]|$  and  $m = |\mathcal{F}|$ , Algorithm 1 returns the MO-PoA in polynomial time  $O((qm)^{2d-1}d)$ . Moreover, for d = 2, Algorithm 1 only takes time  $O((qm)^2 \log_2(qm))$ .

Below,  $D^t$  is a set of vectors. Given two vectors  $x, y \in \mathbb{R}^d_+$ , let  $x \wedge y$  denote the vector defined by  $\forall k \in \mathcal{O}, (x \wedge y)_k = \min\{x_k, y_k\}$  and recall that  $\forall k \in \mathcal{O}, (x/y)_k = x_k/y_k$ .

Algorithm 1: Computing MO-PoA in polynomial-time	
<b>Input</b> : WST $[\mathcal{E}] = \{y^1, \dots, y^q\}$ and $\mathcal{F} = \{z^1, \dots, z^m\}$ <b>Output</b> : MO-PoA = EFF $[R[WST[\mathcal{E}], \mathcal{F}]]$	
$\begin{array}{l} \textbf{create}  D^1 \leftarrow \{y^1/z \in \mathbb{R}^d_+ \mid z \in \mathcal{F}\} \\ \textbf{for} \ t = 2, \dots, q \ \textbf{do} \\ \mid  D^t \leftarrow \text{EFF}[\{\rho \ \land \ (y^t/z) \ \mid \ \rho \in D^{t-1}, \ z \in \mathcal{F}\}] \\ \textbf{end} \end{array}$	
return D <sup>q</sup>	

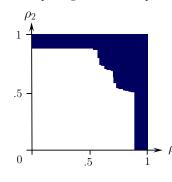
*Proof.* Due to lack of space, we omit the detailed proof. Algorithm 1 is the iterative development of the intersection  $\bigcap_{y \in WST[\mathcal{E}]} \bigcup_{z \in \mathcal{F}} C(y/z)$ , by proceeding on some setalgebra. Though this development seems to yield  $m^q$  terms (cone representations), one can prove that in fact, it remains polynomial.

For fixed d, this section provided a polynomial time algorithm for the computation of the MO-PoA, given a MO normal form. Moreover, in practice, the sizes of WST[ $\mathcal{E}$ ] and  $\mathcal{F}$  are much smaller than  $O(\alpha^n)$ . Section 6 assessed this procedure's practicality. The formal polynomial-time comes from the fact that the normal form is a non-compact representation, with respect to the number of agents n.

## 6 Experiments on Random Normal Form Games

We now provide numerical experiments on random MO normal form games, focusing and depicting the efficiency analysis on the two first objectives k = 1, 2. The other objectives k > 2 are purely behavioural. Although random MO normal forms are only of fundamental interest, this is the most general starting point, and several observations follow. The MO-PoA of each MOG was assessed by using Theorem 1, yielding for instance the output in Example 6.

*Example* 6 (*The MO-PoA of one MOG with* n = 7 *agents,* d = 2 *objectives,*  $\alpha = 3$  *actions-per-agent, and independent evaluations drawn uniformly in*  $\{1, \ldots, 100\}$ ).



The white part corresponds to the set of guaranteed ratios of efficiency  $\rho \in R[\mathcal{E}, \mathcal{F}] \cap [0, 1]^d$  and the dark-blue part to  $\rho \notin R[\mathcal{E}, \mathcal{F}]$ . Recall that if  $\rho \in$  $R[\mathcal{E}, \mathcal{F}]$ , then  $\rho$  guarantees for each equilibriumoutcome  $y \in \mathcal{E}$ , that there exists an efficientoutcome  $z^{(y)}$  such that  $y \succeq \rho \star z^{(y)}$ . Conversely, if  $\rho \notin R[\mathcal{E}, \mathcal{F}]$ , then there exists an *un-efficient* equilibrium  $y \in \mathcal{E}$ , such that whatever  $z \in \mathcal{F}$ , the guarantee  $y \succeq \rho \star z^{(y)}$  does *not* hold. In other words, for each  $\rho \in R[\mathcal{E}, \mathcal{F}]$ , it holds that each equilibrium has at least  $\rho$  times some efficiency.

#### 6.1 The Model with Independent Random Evaluations

We did experiments on normal forms with n = 2, 3, 4, 5 agents, d = 2, 3, 4 objectives, and  $\alpha = 2, \ldots, 6$  actions-per-agent. Each evaluation  $v_k^i(a)$  was drawn independently and uniformly in  $\{1, \ldots, 100\}$ . For each tuple  $(n, d, \alpha)$ , we drew 100 random MOGs, and averaged their MO-PoA. Each square in Table 1 corresponds to such an average MO-PoA. Recall that we focus the efficiency analysis on the two first objectives and that the following objectives are purely behavioural.

Observations. The symmetry (with respect to objectives) of this random MOG sampling is reflected in the symmetry of the average MO-PoA. The most striking observation is the negative impact of the number of purely behavioural objectives on the MO-PoA: as the former grows, the later decreases. One can also note the negative impact of the number of agents n and of the number of actions-per-agent  $\alpha$ , on the MO-PoA.

### 6.2 Random Evaluations with Dependencies Between Agents

In Table 2, we fixed d = 3 objectives. The efficiency analysis is focused on the two first objectives, and the last objective is purely behavioural. We also fixed n = 5 agents and  $\alpha = 3$  actions-per-agent. This time, we introduced positive and negative dependencies between agents, represented by a vector  $s \in \{0, +, -\}^d$ . (Recall that the last component of s is indexed by the behavioural objective.) For  $k \in \mathcal{O}$  with positive dependencies  $\gamma \in \mathbb{R}^d_+$ , we first draw a MOG with independent evaluations. Then, for each  $a \in A$ , we draw uniformly a number  $U_k(a) \in \{1, \ldots, 100\}$  and we add  $\gamma U_k(a)$  to  $v_k^i(a)$  for

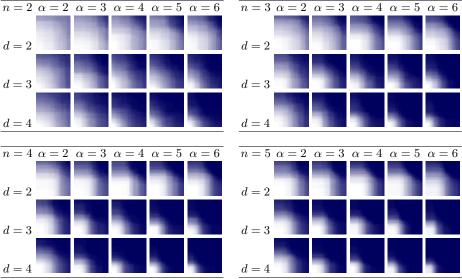


Table 1: Average MO-PoAs of 100 MOGs with independent random evaluations

each agent *i*. Similarly, for  $k \in \mathcal{O}$  with negative dependencies  $\gamma \in \mathbb{R}^d_+$ , for each pair of agent  $\{i, j\}$ , we draw uniformly a number  $U_k^{ij} \in \{-50, \ldots, 50\}$  and then add  $+\gamma U_k^{ij}$  to  $v_k^i(a)$  and  $-\gamma U_k^{ij}$  to  $v_k^j(a)$  (with  $\{v_k^i(a) \mid i \in N\}$  shifted to stay positive). Table 2 depicts various MO-PoA averages (over 100 random MOGs), depending on the sign of the dependencies *s* (rows) and their intensity  $\gamma$  (columns).

*Observations.* When the efficiency objectives have positive dependencies between agents  $((s_1s_2) = (++))$ , the MO-PoA lowers significantly. This may be due to the fact that it induces more equilibria. When only the first efficiency objective has a positive dependency between agents, the guaranteed efficiency on this objective 1 lowers significantly, while the efficiency on objective 2 keeps the same. This effect is emphasized by a positive dependency in the behavioural objective, and attenuated by a negative one. A negative dependency between agents in objective 2 has a similar (but lesser) impact.

## 7 Conclusion

*Discussion of the results.* In this paper, multi-objective games [33] are reintroduced, as a model which makes less assumptions on the preferences of each agent. This super-class of non-cooperative normal form games is shown (on a real-life example) to maintain information on the various objectives of economic models. A measure for MOGs' efficiency is defined: the multi-objective price of anarchy (MO-PoA). It does not make any stance on what efficiency should exactly be, and maintains critical information which would otherwise be lost. The formal analysis of the MO-PoA is far more difficult than in the single-objective case, as most of the techniques known fail to provide valid boundaries. Pareto-efficiency encompasses many partially rational behaviours, and that does

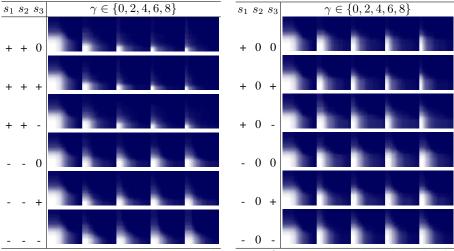


Table 2: Average MO-PoAs in MOGs with  $n = 5, d = 3, \alpha = 3$ , and the dependencies s.

not allow for the usual mathematical proofs. For the assessment of the MO-PoA, a polynomial-time algorithm is provided for MO normal forms. The size of this input is an exponential of the number of agents n.

*Prospects.* While this algorithmic work holds for normal forms, it does not hold for massively multi-agent games. It should be extended to compact game representations, like for instance MO graphical games or MO action-graph games. The real-life Example 2 suggests the use of an anonymity structure, and this work could be extended to multi-objective action-graph games. Action-graph games [5,9,15,16] are a graphical model for game theory, which - for massively multi-agent games - can be even more compact than graphical games, when the game holds an anonymity structure. This way, the multi-objective efficiency of multi-objective generalizations of auctions or Cournot-competitions [12,13,24] could be studied. This would enable a proper economic model and new insights explaining other critical economic malfunctions. We believe that there is space for an efficiency measure of equilibria to be defined, for the *average* case. Regarding mixed strategies, we think that the Pareto-Nash definition [33] needs more work, because a pure strategy Pareto-equilibrium is not necessarily a mixed strategy Pareto-Nash equilibrium.

## References

- 1. Global Issues: Tobacco. http://www.globalissues.org/article/533/tobacco (2014)
- 2. Adam, S.: An inquiry into the nature and causes of the wealth of nations. Edwin Cannan's annotated edition (1776)
- Aland, S., Dumrauf, D., Gairing, M., Monien, B., Schoppmann, F.: Exact price of anarchy for polynomial congestion games. In: STACS 2006, pp. 218–229. Springer (2006)
- Awerbuch, B., Azar, Y., Epstein, A.: The price of routing unsplittable flow. In: Proceedings of the thirty-seventh annual ACM symposium on Theory of computing. pp. 57–66. ACM (2005)
- Bhat, N.A., Leyton-Brown, K.: Computing nash equilibria of action-graph games. In: Proceedings of the 20th conference on Uncertainty in artificial intelligence. pp. 35–42. AUAI Press (2004)
- Christodoulou, G., Koutsoupias, E.: The price of anarchy of finite congestion games. In: Proceedings of the thirty-seventh annual ACM symposium on Theory of computing. pp. 67– 73. ACM (2005)
- Cobb, C., Halstead, T., Rowe, J.: The genuine progress indicator. San Francisco, CA: Redefining Progress (1995)
- Daskalakis, C., Dimakis, A.G., Mossel, E., et al.: Connectivity and equilibrium in random games. The Annals of Applied Probability 21(3), 987–1016 (2011)
- Daskalakis, C., Goldberg, P.W., Papadimitriou, C.H.: The complexity of computing a Nash equilibrium. SIAM Journal on Computing 39(1), 195–259 (2009)
- Dresher, M.: Probability of a pure equilibrium point in n-person games. Journal of Combinatorial Theory 8(1), 134–145 (1970)
- 11. GRI: Sustainability reporting guidelines on economic, environmental, and social performance. Global Reporting Initiative (2000)
- Guo, X., Yang, H.: The price of anarchy of cournot oligopoly. In: Internet and Network Economics, pp. 246–257. Springer (2005)
- Immorlica, N., Markakis, E., Piliouras, G.: Coalition formation and price of anarchy in Cournot oligopolies. In: Internet and Network Economics, pp. 270–281. Springer (2010)
- Ismaili, A., Bampis, E., Maudet, N., Perny, P.: How the number of strategies impacts the likelihood of equilibria in random graphical games. In: Proceedings of the 2014 international conference on Autonomous agents and multi-agent systems. pp. 285–292 (2014)
- Jiang, A.X., Leyton-Brown, K.: Computing pure nash equilibria in symmetric action graph games. In: AAAI. vol. 1, pp. 79–85 (2007)
- Jiang, A.X., Leyton-Brown, K., Bhat, N.A.: Action-graph games. Games and Economic Behavior 71(1), 141–173 (2011)
- Kearns, M.: Graphical games. In: Nisan, N., Roughgarden, T., Tardos, E., Vazirani, V.V. (eds.) Algorithmic Game Theory, chap. 7. Cambridge, UK: Cambridge University Press (2007)
- Kearns, M., Littman, M.L., Singh, S.: Graphical models for game theory. In: Proceedings of the Seventeenth conference on Uncertainty in artificial intelligence. pp. 253–260. Morgan Kaufmann Publishers Inc. (2001)
- Koutsoupias, E., Papadimitriou, C.: Worst-case equilibria. In: STACS 99. pp. 404–413. Springer (1999)
- 20. Madeley, J.: Big business, poor peoples: the impact of transnational corporations on the world's poor. Palgrave Macmillan (1999)
- 21. Marx, K.: Das Kapital. Verlag von Otto Meisner (1867)
- 22. Menger, C.: Principles of economics. Ludwig von Mises Institute (1871)

- Monderer, D., Shapley, L.S.: Potential games. Games and economic behavior 14(1), 124–143 (1996)
- Nadav, U., Piliouras, G.: No regret learning in oligopolies: Cournot vs. Bertrand. In: Algorithmic Game Theory, pp. 300–311. Springer (2010)
- Papadimitriou, C.H., Yannakakis, M.: On the approximability of trade-offs and optimal access of web sources. In: Foundations of Computer Science, 2000. Proceedings. 41st Annual Symposium on. pp. 86–92. IEEE (2000)
- 26. Patrone, F., Pusillo, L., Tijs, S.: Multicriteria games and potentials. Top 15(1), 138–145 (2007)
- Ricardo, D.: On the Principles of Political Economy and Taxation. London: John Murray (1817)
- 28. Rinott, Y., Scarsini, M.: On the number of pure strategy Nash equilibria in random games. Games and Economic Behavior 33(2), 274–293 (2000)
- 29. Rosenthal, R.W.: A class of games possessing pure-strategy Nash equilibria. International Journal of Game Theory 2(1), 65–67 (1973)
- Roughgarden, T.: Intrinsic robustness of the price of anarchy. In: Proceedings of the fortyfirst annual ACM symposium on Theory of computing. pp. 513–522. ACM (2009)
- Roughgarden, T., Tardos, E.: Introduction to the inefficiency of equilibria. Algorithmic Game Theory 17, 443–459 (2007)
- 32. Roy, B.: Multicriteria methodology for decision aiding, vol. 12. Springer (1996)
- Shapley, L.S.: Equilibrium points in games with vector payoffs. Naval Research Logistics Quarterly 6(1), 57–61 (1959)
- Walras, L.: Éléments d'économie politique pure, ou, Théorie de la richesse sociale. F. Rouge (1896)
- 35. WHO: WHO report on the global tobacco epidemic, 2011: warning about the dangers of tobacco: executive summary (2011)
- 36. Wierzbicki, A.P.: Multiple criteria games theory and applications. Systems Engineering and Electronics, Journal of 6(2), 65–81 (1995)

## **A Detailed Proofs**

This Appendix is not intended to appear in the proceedings. The paper does not refer to it.

*Proof (Remark 1).* First, since  $\mathcal{E} \supseteq WST[\mathcal{E}]$ , then  $R[\mathcal{E}, \mathcal{F}]$  operates a conjunction on a wider set than  $R[WST[\mathcal{E}], \mathcal{F}]$ , and is therefore more demanding. Hence, we have:  $R[\mathcal{E}, \mathcal{F}] \subseteq R[WST[\mathcal{E}], \mathcal{F}]$ . So, we only have to prove the second inclusion, that is: if  $\rho \in R[WST[\mathcal{E}], \mathcal{F}]$ , then  $\rho \in R[\mathcal{E}, \mathcal{F}]$ . (That is: a guaranteed efficiency ratio  $\rho$  from  $R[WST[\mathcal{E}], \mathcal{F}]$  also holds in  $R[\mathcal{E}, \mathcal{F}]$ .)

Take  $\rho \in R[WST[\mathcal{E}], \mathcal{F}]$  and let us prove that  $\rho$  holds in  $R[\mathcal{E}, \mathcal{F}]$ . Take  $y \in \mathcal{E}$ . If  $y \in WST[\mathcal{E}]$ , then  $y \succ \rho \star z$  is straightforward by the definition of  $\rho$ . Otherwise,  $y \in \mathcal{E} \setminus WST[\mathcal{E}]$ . Since  $y \notin WST[\mathcal{E}]$ , then there exists  $y' \in \mathcal{E}$  such that  $y \succ y'$ . Moreover, since  $\succ$  is transitive and irreflexive, and  $\mathcal{E}$  is finite, by iterating the previous step, we can find in  $WST[\mathcal{E}]$  a y' such that  $y \succ y'$ . Since  $y' \in WST[\mathcal{E}]$ , then there exists  $z \in \mathcal{F}$  such that  $y' \succeq \rho \star z$ . Hence, we have:  $y \succ y' \succeq \rho \star z$ . This implies that  $y \succ \rho \star z$ , which means that the ratio  $\rho$  also holds in  $R[\mathcal{E}, \mathcal{F}]$ .

*Proof (Example 5, statement on the MO-PoA).* We prove the statement that MO-PoA =  $\{((1 + \varepsilon)^{-1}, (1 + \varepsilon)^{-1})\}$ . Recall that  $\mathcal{E} = \{(2, 3), (3, 2)\}$  and  $\mathcal{F} = \{(1 + \varepsilon)(2, 3), (1 - \varepsilon)(3, 3), (1 + \varepsilon)(3, 2)\}$ . Therefore, the efficiency ratios of (2, 3) and (3, 2) are:

$$R[(2,3),\mathcal{F}] = \mathcal{C}\left(\left\{(1+\varepsilon)^{-1}\begin{pmatrix}1\\1\end{pmatrix}, (1-\varepsilon)^{-1}\begin{pmatrix}2/3\\1\end{pmatrix}, (1+\varepsilon)^{-1}\begin{pmatrix}2/3\\3/2\end{pmatrix}\right\}\right)$$
$$R[(3,2),\mathcal{F}] = \mathcal{C}\left(\left\{(1+\varepsilon)^{-1}\begin{pmatrix}3/2\\2/3\end{pmatrix}, (1-\varepsilon)^{-1}\begin{pmatrix}1\\2/3\end{pmatrix}, (1+\varepsilon)^{-1}\begin{pmatrix}1\\1\end{pmatrix}\right\}\right)$$

where for  $X \subseteq \mathbb{R}^d_+$ , we denote  $\mathcal{C}(X) = \bigcup_{x \in X} \mathcal{C}(x)$ . At this point, there are two methods. (1) You draw the cone-unions on a piece of paper; you intersect them; and you realize that MO-PoA =  $\{((1 + \varepsilon)^{-1}, (1 + \varepsilon)^{-1})\}$ . (2) Since,  $R[\mathcal{E}, \mathcal{F}] = R[(2, 3), \mathcal{F}] \cap R[(3, 2), \mathcal{F}]$ , developping the intersection of the two cone-unions (in Algorithm 1's fashion) yields the MO-PoA.

Proof (Example 5, statement on the (SO) PoA). Given  $(\lambda_1, \lambda_2) \in \mathbb{R}^d_+$  s.t.  $||\lambda||_1 = 1$ , let SO-PoA $(\lambda)$  denote the (SO) PoA of  $\lambda J$ . The equilibria of  $\lambda J$  are the same as J. Remark that  $\max_{a \in A} \{\sum_{i=1}^n \lambda v^i(a)\} = \max \lambda \mathcal{F}$  and that  $\lambda_2 = \lambda_1 - 1$ . Hence:

$$\operatorname{PoA}(\lambda) = \frac{\min \lambda \mathcal{E}}{\max \lambda \mathcal{F}} = \frac{\max\{3 - \lambda_1, 2 + \lambda_1\}}{\max\{(1 + \varepsilon)(3 - \lambda_1), (1 + \varepsilon)(2 + \lambda_1), (1 - \varepsilon)3\}}$$

By the symmetry of  $\mathcal{E}$  and  $\mathcal{F}$  with respect to objectives, we focus on  $\lambda_1 \leq 1/2$ :

$$\operatorname{PoA}(\lambda) = \frac{\min \lambda \mathcal{E}}{\max \lambda \mathcal{F}} = \frac{2 + \lambda_1}{\max\{(1 + \varepsilon)(3 - \lambda_1), (1 - \varepsilon)3\}}$$

This is a non-decreasing function of  $\lambda_1$ , which minimum is PoA(0), and which maximum is PoA(1/2). Consequently, we have:

$$\forall \lambda \in \mathbb{R}^d_+, \quad (1+\varepsilon)^{-1}\frac{2}{3} \leq \text{SO-PoA}(\lambda) \leq (1-\varepsilon)\frac{5}{6}$$

1		

### A.1 Correctness of Algorithm 1 and Proof of Theorem 2

In order to compute MO-PoA = EFF[ $R[WST[\mathcal{E}], \mathcal{F}]$ ], let us study the structure of  $\bigcap_{y \in WST[\mathcal{E}]} \bigcup_{z \in \mathcal{F}} C(y/z)$ , by restricting a set-algebra to the following objects:

**Definition 6** (Cone-Union). For a set of vectors  $X \subseteq \mathbb{R}^d_+$ , the Cone-Union  $\mathcal{C}(X)$  is:

$$\mathcal{C}(X) = \bigcup_{x \in X} \mathcal{C}(x) = \{ y \in \mathbb{R}^d_+ \mid \exists x \in X, x \succeq y \}$$

Let C denote the set of all cone-unions of  $\mathbb{R}^d_+$ .

To define an algebra on C, one can supply C with  $\cup$  and  $\cap$ .

Lemma 1 (On the Set-Algebra  $(\mathcal{C}, \cup, \cap)$ ). Given two descriptions of cone-unions  $X^1, X^2 \subseteq \mathbb{R}^d_+$ , we have:

$$\mathcal{C}(X^1) \cup \mathcal{C}(X^2) = \mathcal{C}(X^1 \cup X^2)$$

Given two descriptions of cones  $x^1, x^2 \in \mathbb{R}^d_+$ , we have:

$$\mathcal{C}(x^1) \cap \mathcal{C}(x^2) = \mathcal{C}(x^1 \wedge x^2)$$

where  $x^1 \wedge x^2 \in \mathbb{R}^d_+$  is:  $\forall k \in \mathcal{O}, (x^1 \wedge x^2)_k = \min\{x^1_k, x^2_k\}.$ Given two descriptions of cone-unions  $X^1, X^2 \subseteq \mathbb{R}^d_+$ , we have:

$$\mathcal{C}(X^1) \cap \mathcal{C}(X^2) = \left( \bigcup_{x^1 \in X^1} \mathcal{C}(x^1) \right) \cap \left( \bigcup_{x^2 \in X^2} \mathcal{C}(x^2) \right)$$
$$= \bigcup_{(x^1, x^2) \in X^1 \times X^2} \mathcal{C}(x^1) \cap \mathcal{C}(x^2)$$
$$= \bigcup_{(x^1, x^2) \in X^1 \times X^2} \mathcal{C}(x^1 \wedge x^2)$$
$$= \mathcal{C}(X^1 \wedge X^2)$$

where  $X^1 \wedge X^2 = \{x^1 \wedge x^2 \mid x^1 \in X^1, x^2 \in X^2\} \subseteq \mathbb{R}^d_+$ . *Therefore*,  $(\mathcal{C}, \cup, \cap)$  *is stable, and then is a set-algebra.* 

Proof. The three properties derive from simple set calculus.

The main consequence of Lemma 1 is that  $R[WST[\mathcal{E}], \mathcal{F}] = \bigcap_{y \in WST[\mathcal{E}]} \bigcup_{z \in \mathcal{F}} C(y/z)$ is a cone-union. Moreover, one can do the development for  $\bigcap_{y \in WST[\mathcal{E}]} \bigcup_{z \in \mathcal{F}} C(y/z)$  within the cone-unions, using distributions and developments.

*Remark 3.* For a finite set  $X \subseteq \mathbb{R}^d_+$ , we have:  $\mathcal{C}(X) = \mathcal{C}(\text{EFF}[X])$ .

*Proof.* Firstly, we prove  $\mathcal{C}(X) \subseteq \mathcal{C}(\text{EFF}[X])$ . If  $y \in \mathcal{C}(X)$ , then there exists  $x \in X$  such that  $x \succeq y$ . There are two cases,  $x \in \text{EFF}[X]$  and  $x \notin \text{EFF}[X]$ . If  $x \in \text{EFF}[X]$ , then  $y \in \mathcal{C}(\text{EFF}[X])$ , by definition of a cone-union. Otherwise, if  $x \notin \text{EFF}[X]$ , then there exists  $z \in X$  such that  $z \succ x$ . And since X is finite, we can find such a z in EFF[X], by iteratively taking  $z' \succ z$  until  $z \in \text{EFF}[X]$ , which will happen because X is finite and  $\succ$  is transitive and irreflexive. Hence, there exists  $z \in \text{EFF}[X]$  such that  $z \succ x \succeq y$  and then  $z \succeq y$ . Consequently,  $y \in \mathcal{C}(\text{EFF}[X])$ , by definition of a cone-union.

Conversely,  $Y \subseteq X \Rightarrow \mathcal{C}(Y) \subseteq \mathcal{C}(X)$  proves  $\mathcal{C}(\text{EFF}[X]) \subseteq \mathcal{C}(X)$ .

As a consequence of Remark , for  $x \in \mathbb{R}^d_+$ , a simple cone  $\mathcal{C}(x)$  is fully described by its summit x. The main consequence of this remark is that  $\mathcal{C}(X)$  can be fully described and represented by EFF[X]. For instance, since  $R[\text{WST}[\mathcal{E}], \mathcal{F}]$  is a cone-union (thanks to Lemma 1), and since MO-PoA =  $\text{EFF}[R[\text{WST}[\mathcal{E}], \mathcal{F}]]$  (by definition of the MO-PoA), then  $R[\text{WST}[\mathcal{E}], \mathcal{F}]$  is fully represented (as a cone-union) by the MO-PoA, which means that  $R[\text{WST}[\mathcal{E}], \mathcal{F}] = \mathcal{C}(\text{MO-PoA})$ .

Recall that  $q = |WST[\mathcal{E}]|$  and  $m = |\mathcal{F}|$ . In this subsection, we also denote  $WST[\mathcal{E}] = \{y^1, \ldots, y^q\}$  and  $\mathcal{F} = \{z^1, \ldots, z^m\}$ . Let  $\mathcal{A}_q^m$  denote the set of functions  $\pi$  from  $\{1, \ldots, q\}$  to  $\{1, \ldots, m\}$ . (We have:  $|\mathcal{A}_q^m| = m^q$ .)

## Corollary 1 (The cone-union of MO-PoA).

Given  $WST[\mathcal{E}] = \{y^1, \dots, y^q\}$  and  $\mathcal{F} = \{z^1, \dots, z^m\}$ , we have:

$$R[WST[\mathcal{E}], \mathcal{F}] = \bigcup_{\pi \in \mathcal{A}_q^m} \bigcap_{t=1}^q \mathcal{C}(y^t / z^{\pi(t)})$$

and therefore:

$$MO\text{-}PoA = EFF\left[\left\{\bigwedge_{t=1}^{q} y^{t} / z^{\pi(t)} \mid \pi \in \mathcal{A}_{q}^{m}\right\}\right]$$

*Proof.* For the first statement, just think to a development. We write down  $R[WST[\mathcal{E}], \mathcal{F}] = \bigcap_{y \in WST[\mathcal{E}]} \bigcup_{z \in \mathcal{F}} C(y/z)$  into the layers just below. There is one layer per  $y^t$  in  $WST[\mathcal{E}] = \{y^1, \ldots, y^t, \ldots, y^q\}$ :

$$\begin{array}{c} \left( \ \mathcal{C}(\frac{y^1}{z_1^1}) \cup \mathcal{C}(\frac{y^1}{z^2}) \cup \ldots \cup \mathcal{C}(\frac{y^1}{z^m}) \ \right) \text{ layer 1} \\ \bigcap \left( \ \mathcal{C}(\frac{y}{z^1}) \cup \mathcal{C}(\frac{y^2}{z^2}) \cup \ldots \cup \mathcal{C}(\frac{y^2}{z^m}) \ \right) \text{ layer 2} \\ \vdots \\ \bigcap \left( \ \mathcal{C}(\frac{y^q}{z^1}) \cup \mathcal{C}(\frac{y^q}{z^2}) \cup \ldots \cup \mathcal{C}(\frac{y^q}{z^m}) \ \right) \text{ layer q} \end{array}$$

Imagine the simple cones as vertices and imagine edges going from each vertex of layer t to each vertex of the next layer (t + 1). The development into a union outputs as many intersection-terms as paths from the first layer to the last one. Let the function  $\pi : \{1, \ldots, q\} \rightarrow \{1, \ldots, m\}$  denote a path from layer 1 to layer q, where  $\pi(t)$  is the vertex chosen in layer t. Consequently, in the result of the development into an union, each term is an intersection  $\bigcap_{t=1}^{q} C(y^t/z^{\pi(t)})$ .

The second statement results from the first statement, Lemma 1 and Remark A.1.

$$\begin{split} R[\text{WST}[\mathcal{E}], \mathcal{F}] &= \bigcup_{\pi \in \mathcal{A}_q^m} \bigcap_{t=1}^q \mathcal{C}(y^t / z^{\pi(t)}) \\ &= \bigcup_{\pi \in \mathcal{A}_q^m} \mathcal{C}\left(\bigwedge_{t=1}^q y^t / z^{\pi(t)}\right) \\ &= \mathcal{C}\left(\left\{\bigwedge_{t=1}^q y^t / z^{\pi(t)} \ | \ \pi \in \mathcal{A}_q^m\right\}\right) \end{split}$$

That  $R[WST[\mathcal{E}], \mathcal{F}] = \mathcal{C}(MO-PoA)$  concludes the proof.

Ultimately, this proves the **correctness** of Algorithm 1 for the computation of MO-PoA, given WST $[\mathcal{E}] = \{y^1, \ldots, y^q\}$  and  $\mathcal{F} = \{z^1, \ldots, z^m\}$ . It consists in the iterative development of the intersection  $R(\mathcal{E}, \mathcal{F})$ , which can be seen as dynamic programming on the paths of the layer graph. For  $k \in \{1, \ldots, q\}$ , we denote  $D^t$  the description of the cone-union corresponding to the intersection:

$$\mathcal{C}(D^t) = \bigcap_{l=1}^t \bigcup_{z \in \mathcal{F}} \mathcal{C}(y^l/z)$$

Recursively, for t > 1,  $C(D^t) = C(D^{t-1}) \cap (\bigcup_{z \in \mathcal{F}} C(y^t/z))$ . From Lemma 1 and Remark A.1, in order to develop, we then have to iterate the following:

$$D^{t} = \operatorname{EFF}[\{\rho \land (y^{t}/z) \mid \rho \in D^{t-1}, \ z \in \mathcal{F}\}]$$

We now proceed with the **time complexity** of Algorithm 1. At first glance, since there are  $m^q$  paths in the layer graph, then there are  $O(m^q)$  elements in MO-PoA. Fortunately, they are much less, because we have:

#### Theorem 3 (MO-PoA is polynomially-sized).

Given a MOG and denoting  $d = |\mathcal{O}|$ ,  $q = |WST[\mathcal{E}]|$  and  $m = |\mathcal{F}|$ , we have:

 $|MO-PoA| \leq (qm)^{d-1}$ 

*Proof.* Given  $\rho \in MO$ -PoA, for some  $\pi \in \mathcal{A}_q^m$ , we have  $\rho = \bigwedge_{t=1}^q y^t / z^{\pi(t)}$ , and then  $\forall k \in \mathcal{O}, \rho_k = \min_{t=1...q} \{y_k^t / z_k^{\pi(t)}\}$ . Therefore,  $\rho_k$  is exactly realized by the *k*th component of at least one cone summit  $y^t / z^{\pi(t)}$  in the layer graph (that is a vertex in the layer-graph above). Consequently, there are at most as many possible values for the *k*th component of  $\rho$ , as the number of vertices in the layer graph, that is qm. This holds for the *d* components of  $\rho$ ; hence there are at most  $(qm)^d$  vectors in MO-PoA. More precisely, by Lemma 2 (below), since MO-PoA is an efficient set, then there are at most  $(qm)^{d-1}$  vectors in MO-PoA.

**Lemma 2.** Let  $Y \subseteq \mathbb{R}^d_+$  be a set of vectors, with at most M values on each component:

$$|EFF[Y]| \le M^{d-1}$$

*Proof.* At most  $M^{d-1}$  valuations are realized on the d-1 first components. If you fix the d-1 first components, there is at most one Pareto-efficient vector which maximizes the last component.

In Algorithm 1, there are  $\Theta(q)$  steps. At each step t, from Theorem 3, we know that  $|D^{t-1}| \leq (qm)^{d-1}$ . Hence,  $|\{\rho \land (y^t/z) \mid \rho \in D^{t-1}, z \in \mathcal{F}\}| \leq q^{d-1}m^d$ , and the computation of the efficient set  $D^t$  requires time  $O((q^{d-1}m^d)^2d)$ . However, by using an insertion process as described in Remark 2, since there are at most  $B = |D^t| \leq (qm)^{d-1}$  Pareto-efficient vectors at each insertion, then we only need  $O(q^{d-1}m^d \times (qm)^{d-1})$  Pareto-comparisons. If d = 2, time lowers to  $O(q^{d-1}m^d \log_2(qm)d^2) = O(qm^2 \log_2(qm))$ .

Ultimately, Algorithm 1 takes q steps and then time  $O(q(q^{d-1}m^d)(qm)^{d-1}d) = O((qm)^{2d-1}d)$ . If d = 2, this lowers to  $O((qm)^2 \log_2(qm))$ .

# **B** Table of Notations

This Appendix is not intended to appear in the proceedings. The paper does not refer to it.

Tables 3, 4 and 5 contain the main notations used throughout the paper. Please feel free to use them, to make your reading more comfortable.

Table 3: Acronyms			
notation	definition		
MO	multi-objective		
SO	single-objective		
MOG	multi-objective game		
(SO) GG	(single-objective) game		
MOGG	multi-objective graphical game		
(SO) PoA	(single-objective) price of anarchy		
MO-PoA	multi-objective price of anarchy		

Table 4: MO and vectors

	notation	definition
	$\mathbb{R}^d_+$	$\{x \in \mathbb{R}^d   \forall k = 1 \dots d, x_k \ge 0\}$
	$\mathbb{R}^{d}_{++}$	$\{x \in \mathbb{R}^d   \forall k = 1 \dots d, x_k > 0\}$
For $x, y \in \mathbb{R}^d_+$ ,	$x.y \in \mathbb{R}$	the scalar product, that is:
		$\sum_{k=1}^{d} x_k y_k$
For $s \in \mathbb{R}_+$ and $y \in \mathbb{R}^d$	$sy \in \mathbb{R}^d_+$	the scalar-vector product, that is:
		$\forall k = 1, \dots, d : (sy)_k = sy_k$
For $x, y \in \mathbb{R}^d_+$ ,	$x \star y \in \mathbb{R}^d_+$	the component-wise product, that is:
		$\forall k = 1, \dots, d : (x \star y)_k = x_k y_k$
For $x \in \mathbb{R}^d_+$ and $Y \subseteq \mathbb{R}^d_+$ ,	$x \star Y \subseteq \mathbb{R}^d_+$	the component-wise product, defined by:
		$\{x \star y \mid y \in Y\}$
For $x, y \in \mathbb{R}^{d}_{++}$ ,	$x/y \in \mathbb{R}^d_+$	the component-wise division, that is:
		$\forall k = 1, \dots, d : (x \star y)_k = x_k/y_k$
For $x \in \mathbb{R}^d_+$ and $Y \subseteq \mathbb{R}^d_+$ ,	$x/Y \subseteq \mathbb{R}^d_+$	the component-wise division, defined by:
		$\{x/y \mid y \in Y\}$
For $x, y \in \mathbb{R}^{d}_{++}$ ,	$x^y \in \mathbb{R}^d_+$	the component-wise exponentiation, that is:
		$\forall k = 1, \dots, d : (x^y)_k = x_k^{y_k}$
For $y, x \in \mathbb{R}^d_+$ ,	$y \succsim x$	y weakly Pareto-dominates $x$ , that is:
		$\forall k = 1, \dots, d, y_k \ge x_k$
For $y, x \in \mathbb{R}^d_+$ ,	$y \succ x$	y Pareto-dominates $x$ , that is:
		$y \succsim x$ and $\exists k \in \{1, \ldots, d\}, y_k > x_k$
For $y, x \in \mathbb{R}^d_+$ ,	$y \not\succ x$	y does not Pareto-dominates $x$ , that is:
		$\exists k \in \{1,, d\}, y_k < x_k \text{ or } \forall k \in \{1,, d\}, y_k = x_k$
For $y \in \mathbb{R}^d_+$ ,	$\mathcal{C}(y) \subseteq \mathbb{R}^{d}_{+}$	the dominance-cone of $y$ , that is:
		$\{x \in \mathbb{R}^d_+   y \succsim x\}$
For $Y \in \mathbb{R}^d_+$ ,	$\mathcal{C}(Y) \subseteq \mathbb{R}^a_+$	the cone-union of $y$ , that is:
		$\bigcup_{y \in Y} \mathcal{C}(y) = \{ x \in \mathbb{R}^d_+   \exists y \in Y, y \succeq x \}$
For $Y \subseteq \mathbb{R}^{a}_{+}$ ,	$\mathrm{EFF}[Y] \subseteq Y$	the subset of Pareto-efficient vectors, that is:
		$\{y^* \in Y \mid \forall y \in Y, \text{ not } (y \succ y^*)\}$
For $Y \subseteq \mathbb{R}^a_+$ ,	$WST[Y] \subseteq Y$	the subset of worst vectors, that is:
		$\{y^- \in Y \mid \forall y \in Y, \text{ not } (y^- \succ y)\}$
For a function $f: A \to Z$	$f(E) \subseteq Z$	image set, defined by:
and a subset $E \subseteq A$		$ \{f(a) a\in E\}$

Table 5: MO games			
	notation	definition	
	N	Set of agents $\{1, \ldots, i, \ldots, n\}$	
	$A^i \ni a^i$	Agent <i>i</i> 's action-set and an action	
	$\alpha$	Worst cardinality for an action-set, $\max_{i \in N} \{ A^i \}$	
	$A \ni a$	Set of overall action profiles $\times_{i \in N} A^i$	
		and an overall action profile $(a^1, \ldots, a^n)$	
For $M \subseteq N$ ,	$A^M$	Set of partial action profiles $\times_{i \in M} A^i$	
	$\mathcal{O}$	Set of all objectives $\{1, \ldots, k, \ldots, d\}$	
For $i \in N$ ,	$v^i: A \to \mathbb{R}^d_+$	Agent <i>i</i> 's individual MO evaluation function	
	MOG	tuple $(N, \{A^i\}_{i \in N}, \mathcal{O}, \{v^i\}_{i \in N})$	
For a MOG,	PE	Set of Pareto-equilibria, that is:	
		$\{a \in A \mid \forall i \in N, v^i(a^i, a^{-i}) \in \mathrm{EFF}[v^i(A^i, a^{-i})]\}$	
	G = (N, E)	interaction di-graph	
For $G = (N, E)$ and $i \in N$ ,	$\mathcal{N}(i)$	inner-neighbourhood, that is:	
		$\{j \in N \mid (j,i) \in E\}$	
For $G = (N, E)$ ,	$\Delta$	Highest inner-degree: $\max_{i \in N} \{  \mathcal{N}(i)  \}$	
	MOGG	tuple $(G = (N, E), \{A^i\}_{i \in N}, \mathcal{O}, \{v^i\}_{i \in N}),$	
a MOG where:		each $v^i: A^{\mathcal{N}(i)} \to \mathbb{R}^d_+$ is local.	
		(It depends only on $A^{\mathcal{N}(i)}$ .)	
For tobacco industry,	heta	the number of consumers who decide to smoke.	
	$u: A \to \mathbb{R}^d_+$	the vector-valued utilirian social welfare:	
	I	$u(a) = \sum_{i \in N} v^i(a)$	
For a MOG.	$\mathcal{F} \subseteq u(A)$	the set of efficient outcomes $\text{EFF}[u(A)]$	
	$\mathcal{E} \subseteq u(A)$	the set of equilibria outcomes $u(PE)$	
	$WST[\overline{\mathcal{E}}] \subseteq u(A)$		
For WST[ $\mathcal{E}$ ] and $\mathcal{F}$ ,		$q =  WST[\mathcal{E}] $ and $m =  \mathcal{F} $	
		the ratios of efficiency for the equilibrium $y$ , that is:	
	[0/]	$\{\rho \in \mathbb{R}^d_+ \mid \exists z \in \mathcal{F}, y \succeq \rho \star z\} = \bigcup_{z \in \mathcal{F}} \mathcal{C}(y/z)$	
For $\mathcal{E}$ and $\mathcal{F}$ .	$R[\mathcal{E},\mathcal{F}] \subset \mathbb{R}^d_+$	the ratios of efficiency for the MOG, defined by:	
,	L / · J =+	$\bigcap_{y \in \mathcal{E}} R[y, \mathcal{F}] = \bigcap_{y \in \mathcal{E}} \bigcup_{z \in \mathcal{F}} \mathcal{C}(y/z)$	
		$= \{ \rho \in \mathbb{R}^d_+ \mid \forall y \in \mathcal{E}, \exists z \in \mathcal{F}, y \succeq \rho \star z \}$	
For a MOG.	$MO-PoA \subseteq \mathbb{R}^d_+$	the multi-objective price of anarchy, defined by:	
	+	$\left  \mathrm{EFF}[R[\mathcal{E},\mathcal{F}]] = \mathrm{EFF}\left[\bigcap_{y \in \mathrm{WST}[\mathcal{E}]} \bigcup_{z \in \mathcal{F}} \mathcal{C}(y/z)\right] \right $	
	\ <b>-</b>		
For a MOG $J$ and $\lambda \in \mathbb{R}^d_+$	$\lambda.J$	linearly scalarized (SO) game	
		each individual evaluation $v^i$ becomes $\lambda . v^i$	

Table 5: MO games