# Proton scattering on carbon nuclei in bichromatic laser field at moderate energies

I.F. Barna<sup>a,b</sup>, and S. Varró<sup>a,b</sup>

<sup>a</sup>Wigner Research Center of the Hungarian Academy of Sciences, Konkoly Thege Miklós út 29 – 33, Budapest 1121, Hungary <sup>b</sup>ELI-HU Nonprofit Kft., Dugonics tér 13, 6720 Szeged, Hungary

### Abstract

We present the general theory for proton nuclei scattering in a bichromatic laser field. As a physical example we consider proton collision on carbon twelve at 49 MeV/amu moderate energies in the field of a titan sapphire laser with its second harmonic.

*Keywords:* multi-photon process, bichromatic field, optical potential, elastic and inelastic proton scattering *PACS:* 25.40Cm, 25.40Ep

# 1. Introduction

Optical laser field intensities exceeded the 10<sup>22</sup> W/cm<sup>2</sup> limit nowadays, where radiation effects dominate the electron dynamics. In such a strong field nonlinear laser-matter interaction in atoms, molecules and plasmas can be investigated both theoretically and experimentally. Two of such high-field effects are high harmonic generations, or plasma-based laser-electron acceleration. These field intensities open a path to high field quantum electrodynamics phenomena like vacuum-polarization effects of pair production [1]. In most of the presented studies the dynamics of the participating electrons are investigated. Numerous surveys on laser assisted electron collisions are available such as [2]. However, there are only few nuclear photoexcitation investigations done where some low-lying first excited states of medium of heavy elements are populated with the help of x-ray free electron laser pulses [3]. Nuclear excitation by atomic electron rescattering in a laser field was investigated by Kornev [4].

To our knowledge there are no publications available where laser assisted proton or nucleus nucleus collisions were investigated in strong laser fields.

For the projectile target interaction we consider the global optical Woods-Saxon (WS) [5] model potential. This formalism has been a very successful method to study the single particle spectra of nucleus in the last half century. Detailed description can be found in any

basic nuclear physics textbooks like Greiner [6]. The nuclear physics community recently evaluated the closed analytic form of the Fourier transformed WS interaction [7] which is an important point.

We incorporate these results into a first Born approximation scattering cross section formula where the initial and final proton wave functions are Volkov waves and the induced photon emission and absorption processes are taken into account up to arbitrary orders.

The general theory of laser assisted collision in bichromatic fields were worked out by Varro and Ehlotzky [8, 9, 10]. An overview about the field can be found in [11]. A positron impact ionization of atomic hydrogen in bichromatic field was investigated by Jun [12] by theoretical mean which is one of the latest result is this field. In the following study we extend our former description of proton-nuclei collision in monochromatic laser fields to bichromatic ones [13]. As examples we consider proton <sup>12</sup> C collisions at 49 MeV with various IR, X-ray laser fields.

# 2. Theory

Now we summarize our non-relativistic quantum mechanical description. The laser field is handled in the classical way via the minimal coupling. The laser beam is taken to be linearly polarized and the dipole approximation is used. If the dimensionless intensity parameter (or the normalized vector potential)  $a_0 = 8.55 \cdot 10^{-10} \sqrt{I(\frac{W}{cm^2})} \lambda(\mu m)$  of the laser field is smaller than unity the non-relativistic description in dipole approxi-

Email address: barna.imre@wigner.mta.hu (I.F. Barna)

Preprint submitted to Nuclear Physics B

mation is valid. For 800 nm laser wavelength this means a critical intensity of  $I = 2.13 \cdot 10^{18}$  W/cm<sup>2</sup>. In case of protons  $a_0$  is replaced by  $a_p = ((m_p/m_e)^{-1})a_0$ , where the proton to electron mass ratio is  $(m_p/m_e)=1836$ ). Accordingly, for 800 nm wavelength the critical intensity for protons is  $I_{crit} = 3.91 \cdot 10^{21}$  W/cm<sup>2</sup>.

Additionally, we consider moderate proton kinetic energy, not so much above the Coulomb barrier and neglect the interchange term between the proton projectile an the target carbon protons. This proton exchange effect could be included in the presented model with the help of Woods-Saxon potentials of non-local type [14] but not in the scope of the recent study.

The following calculation is similar to the monochromatic case which was published earlier [13].

To describe the non-relativistic scattering process of a proton on a nucleus in a spherically symmetric external field the following Schrödinger equation has to be solved,

$$\left[\frac{1}{2m}\left(\hat{\mathbf{p}} - \frac{e}{c}\mathbf{A}\right)^2 + U(\mathbf{r})\right]\Psi = i\hbar\frac{\partial\Psi}{\partial t},\qquad(1)$$

where  $\hat{\mathbf{p}} = -i\hbar\partial/\partial\mathbf{r}$  is the momentum operator of the proton, and  $U(\mathbf{r})$  represents the scattering potential of the nucleon, Let's consider the following external laser field in the form of

$$\mathbf{A}(t) = \epsilon_1(\mathcal{E}_1/\omega)\cos(\omega t) + \epsilon_m(\mathcal{E}_m/m\omega)\cos(m\omega t + \tilde{\varphi}) \quad (2)$$

where  $\epsilon_1$  and  $\epsilon_m$  are the two independent polarization vectors. We take the same linear polarization for both fields from now on  $\mathcal{E}_1$  and  $\mathcal{E}_m$  are the two electric field strengths and  $\tilde{\varphi}$  is the relative phase, respectively. In practical experiments the value of *m* is fixed to 2, 3 which means the second and third harmonics. The maximal, experimentally achievable  $\mathcal{E}_2/\mathcal{E}_1$  ratio is about 10 percent created on non-linear medium, for the third harmonic the ratio is even worse. However, with weakening of the main beam with the ground frequency any kind of  $\mathcal{E}_{2,3/\mathcal{E}_1}$  ratio is available in realistic experiments.

Figure 1 presents the scattering geometry for a better understanding. The  $\mathbf{p}_i$  and  $\mathbf{p}_f$  are the initial and final proton momenta,  $\theta$  is the scattering angle of the proton, the laser is linearly polarized in the x-z plain, and the propagation of the laser field is parallel to the z axis.

Without the external scattering potential  $U(\mathbf{r})$  the particular solution of (1) can be immediately written down as non-relativistic Volkov states  $\varphi_p(\mathbf{r}, t)$  which exactly incorporate the interaction with the laser field,

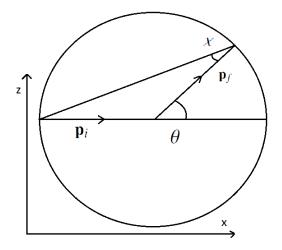


Figure 1: The geometry of the scattering process. The  ${}^{12}C$  nucleus is in the center of the circle,  $\mathbf{p}_i$  and  $\mathbf{p}_f$  stand for the initial and final scattered proton momenta,  $\theta$  is the proton scattering angle, laser pulse propagates parallel to the x axis and linearly polarized in the x-z plain. The  $\chi$  angle is needed for the laser-proton momentum transfer.

$$\varphi_p(\mathbf{r}, t) = \frac{1}{(2\pi\hbar)^{3/2}} exp\left[\frac{i}{\hbar}\mathbf{p}\cdot\mathbf{r} - \int_{t_0}^t dt' \frac{1}{2m} \left(\mathbf{p} - \frac{e}{c}\mathbf{A}(t')\right)^2\right]$$
(3)

Volkov states, which are modulated de Broglie waves, parametrized by momenta  $\mathbf{p}$  and form an orthonormal and complete set,

$$\int d^3 r \varphi_p^*(\mathbf{r}, t) \varphi_{p'}(\mathbf{r}, t) = \delta_3(\mathbf{p} - \mathbf{p}')$$
$$\int d^3 p \varphi_p(\mathbf{r}, t) \varphi_p^*(\mathbf{r}', t) = \delta_3(\mathbf{r} - \mathbf{r}').$$
(4)

To solve the original problem of Eq. (1) we write the exact wave function as a superposition of an incoming Volkov state and a correction term, which vanishes at the beginning of the interaction (in the remote past  $t_0 \rightarrow -\infty$ ). The correction term can also be expressed in terms of the Volkov states, since these form a complete set (see the equation of (4)),

$$\Psi(\mathbf{r},t) = \varphi_{p_i}(\mathbf{r},t) + \int d^3 p a_p(t) \varphi_p(\mathbf{r},t), \quad a_p(t_0) = 0.$$
(5)

It is clear that the unknown expansion coefficients  $a_p(t)$  describe the non-trivial transition symbolized as  $\mathbf{p}_i \rightarrow \mathbf{p}$ , from a Volkov state of momentum  $\mathbf{p}_i$  to another

Volkov state with momentum **p**. If we take the projection of  $\Psi$  into some Volkov state  $\varphi_p(t)$  we get

$$\int d^3 r \varphi_p^*(\mathbf{r}, t) \Psi(\mathbf{r}, t) = \delta_3(\mathbf{p} - \mathbf{p}_i) + a_p(t).$$
(6)

By e inserting  $\Psi$  of Eq. (5) into the complete Schrdinger equation (1), we receive the following integro-differential equation for the coefficients  $a_p(t)$ ,

$$i\hbar\dot{a}_{p'}(t) = \int d^3r\varphi_{p'}^*(\mathbf{r},t')U(\mathbf{r})\varphi_{p_i}(\mathbf{r},t') + \int d^3p a_p(t) \int d^3\varphi_{p'}^*(\mathbf{r},t')U(\mathbf{r})\varphi_p(\mathbf{r},t'),$$
(7)

where the scalar product was taken with  $\varphi_{p'}(t)$  on both sides of the resulting equation and the orthogonality property of the Volkov sates was taken after all (see the first Eq. of (4)). Owing to the initial condition  $a_p(t_0) = 0$ , displayed already in Eq. (4) the formal solution of (6) can be formulated as

$$a_{p'}(t) = -\frac{i}{\hbar} \int_{t_0}^t dt' \int d^3 r \varphi_{p'}^*(\mathbf{r}, t') U(\mathbf{r}) \varphi_{p_i}(\mathbf{r}, t') -\frac{i}{\hbar} \int_{t_0}^t dt' \int d^3 p a_p(t') \times \int d^3 r \varphi_{p'}^*(\mathbf{r}, t') U(\mathbf{r}) \varphi_p(\mathbf{r}, t').$$
(8)

In the spirit of the iteration procedure used in scattering theory the (k + 1)-th iterate of  $a_p(t)$  is expresses by the k-th iterate on the right hand side in (8) like

$$a_{p}^{(k+1)}(t) = -\frac{i}{\hbar} \int_{t_{0}}^{t} dt' \int d^{3}r \varphi_{p'}^{*}(\mathbf{r}, t') U(\mathbf{r}) \varphi_{p_{i}}(\mathbf{r}, t')$$
$$-\frac{i}{\hbar} \int_{t_{0}}^{t} dt' \int d^{3}p a_{p}^{(k)}(t') \times$$
$$\int d^{3}r \varphi_{p'}^{*}(\mathbf{r}, t') U(\mathbf{r}) \varphi_{p}(\mathbf{r}, t').$$
(9)

In the first Born approximation (where the transition amplitude is linear in the scattering potential  $U(\mathbf{r})$ ) we receive the transition amplitude in the next form

$$T_{fi} = \lim_{t \to \infty} \lim_{t_0 \to -\infty} a_{p_f}^{(1)}(t) = -\frac{i}{\hbar} \int_{-\infty}^{\infty} dt' \int d^3 r \varphi_{p_f}^*(\mathbf{r}, t') U(\mathbf{r}) \varphi_{p_i}(\mathbf{r}, t').$$
(10)

By taking the explicit form of the Volkov states (3) with the bichromatic vector potential (2) note that the  $A^2$  term

drops out from the transition matrixelement (10), and  $T_{fi}$  becomes

$$T_{fi} = \sum_{n=-\infty}^{\infty} T_{fi}^{(n)},$$
  
$$T_{fi}^{(n)} = -2\pi i \delta \left( \frac{p_f^2 - p_i^2}{2m} + n\hbar \omega \right) \frac{U(\mathbf{q})}{(2\pi\hbar)^3} C_n(a, b; \tilde{\varphi}),$$
(11)

where the Dirac delta stand for energy conservation,  $U(\mathbf{r})$  is the Fourier transformed interaction potential. The main difference to the monochromatic field  $C_n(a, b; \varphi)$  which is the generalized Bessel function with the form of

$$C_n(a,b;\tilde{\varphi}) = \sum_{\lambda=-\infty}^{\infty} J_{n-m\lambda}(a) J_{\lambda}(b) e^{-i\lambda\tilde{\varphi}}.$$
 (12)

for the second or third harmonics if m = 2, 3. The generalized phase-dependent Bessel functions of the first order can be obtained by expanding its generating function into a Fourier series viz.

$$e^{\{i[asin(\omega t)+bsin(n\omega+\tilde{\varphi})]\}} = \sum_{n=-\infty}^{\infty} e^{in\omega t} C_n(a,b;\tilde{\varphi}).$$
(13)

Here the various different Fourier components of the expansions of the two exponential on the left-hand side into ordinary Bessel functions  $J_{\lambda}$  yielding the same final harmonic frequency  $n\omega$  may be considered in this classical problem as the infinite number of different phase-dependent "*reaction channels*" contributing to the matrix element of (11). Note that this is a generalization of the Jacobi-Anger formula which was used in the monochromatic case

$$e^{iasin(\omega t)} = \sum_{\lambda = -\infty}^{\infty} J_{\lambda}(a)e^{i\lambda\omega t}.$$
 (14)

With the well-known symmetry property of the Bessel functions of the first kind  $J_{-\lambda}(a) = (-1)^{\lambda} J_{\lambda}(a)$  we can easily verify the following symmetry relations for the second and third harmonics (12)

$$C_{-n}(a, b_2; \tilde{\varphi}) = (-1)^n C_n^*(a, b_2; \tilde{\varphi} - \pi),$$
  

$$C_{-n}(a, b_3; \tilde{\varphi}) = (-1)^n C_n^*(a, b_3; \tilde{\varphi}).$$
(15)

The  $U(\mathbf{q})$  is the Fourier transformed of the scattering potential with the momentum transfer of  $\mathbf{q} \equiv \mathbf{p}_i - \mathbf{p}_f$  where  $\mathbf{p}_i$  is the initial and  $\mathbf{p}_f$  is the final proton momenta. The absolute value is  $q = \sqrt{p_i^2 + p_f^2 - 2p_i p_f \cos(\theta_{p_i, p_f})}$ . In our case, for 49 MeV energy protons absorbing optical photons the following approximation is valid  $q \approx 2p_i |sin(\theta/2)|$ . As we mentioned earlier the polarization vector of the laser pulses are parallel with the initial proton momenta  $\epsilon \parallel \mathbf{p}_i$ , then  $\epsilon(\mathbf{p}_i - \mathbf{p}_f) = p_i(1 - \cos(\theta))$ .

The Dirac delta describes photon absorptions (n < 0)and emissions (n > 0) with energy conservation. The arguments of the two Bessel functions are the following

$$a = \frac{m_e}{m_p} a_0 \epsilon (\mathbf{p}_i - \mathbf{p}_f) c / \hbar \omega$$
 (16)

$$b_m = \frac{m_e}{m_p} a_m \epsilon_m (\mathbf{p}_i - \mathbf{p}_f) c / \hbar m \omega_0$$
(17)

where  $a_m = \frac{eE_m}{m_e cm\omega} = 10^{-9} \sqrt{I_m}/E_{ph}$ . where the laser energy  $\hbar\omega$  is measured in eV, the proton energy  $E_p$  in MeV and the laser intensity I in W/cm<sup>2</sup>.

Collecting the constants together the very final formulas for the arguments are

$$a = 10^{-4} \sqrt{I} [1 - \cos(\theta)], \qquad b_m = \frac{10^{-4} \sqrt{I}_m [1 - \cos(\theta)]}{m}.$$
(18)

(Note, that this formula is valid for any kind of external laser field. For a 49 MeV proton projectile even the 10 keV X-ray laser has a negligible energy.) The final differential cross section formula for the laser associated collision with simultaneous n<sup>th</sup>-order photon absorption and emission processes is a bichromatic field of a frequency plus it's m<sup>th</sup>-order high-harmonic is

$$\frac{d\sigma^{(n,m)}}{d\Omega} = \frac{p_f}{p_i} \frac{d\sigma_B}{d\Omega} \left| \sum_{\lambda = -\infty}^{\infty} J_{n-m\lambda}(a) J_{\lambda}(b_m) e^{-i\lambda\tilde{\varphi}} \right|^2 \quad (19)$$

where  $\frac{d\sigma_B}{d\Omega}$  is the usual Born cross section for the scattering on the potential as was mentioned above. At the low energy limit, where the photon energy is much below the kinetic energy of the scattered particle the Born cross section can be extracted from the sum. The expression Eq. (19) was first calculated by [8, 9, 10].

If we investigate  $d\sigma^{n,m}/d\sigma_B = |C_n(a, b_m, \tilde{\varphi})|^2$ , we can study the modification of the cross sections due to the interaction with the laser fields. This is the main goal of the recent study.

We must say some words about the central scattering potential U(r) which is the sum of the Coulomb potential of a uniform charged sphere [15] and a short range optical [5] potential

$$U(r) = V_c(r) + V_{ws}(r) + i[W(r) + W_s(r)] + V_{ls}(r)\mathbf{l} \cdot \sigma$$
(20)

where the Coulomb term is

$$V_c = \frac{Z_p Z_t e^2}{2R_0} \left(3 - \frac{r^2}{R_c^2}\right) \qquad r < R_c$$
$$V_c = \frac{Z_p Z_t e^2}{r} \qquad r \ge R_c \qquad (21)$$

where  $R_c = r_0 A_t^{1/3}$  is the target radius calculated from the mass number of the target with  $r_0 = 1.25 fm$ .  $Z_p, Z_t$ are the charge of the projectile and the target and *e* is the elementary charge. This kind of regularized Coulomb potential helps us to avoid singular cross sections and routinely used in nuclear physics.

The short range nuclear part is given via

$$V_{ws}(r) = -V_r f_{ws}(r, R_0, a_0)$$
  

$$W(r) = -V_v f_{ws}(r, R_s, a_s)$$
  

$$W_s(r) = -W_s(-4a_s) f'_{ws}(r, R_s, a_s)$$
  

$$V_{ls}(r) = -(V_{so} + iW_{so})(-2)g_{ws}(r, R_{so}, a_{so})$$
  

$$f_{ws}(r, R, a) = \frac{1}{1 + exp\left(\frac{r-R}{a}\right)}$$
  

$$f'_{ws}(r, R, a) = \frac{d}{dr} f_{ws}(r, R, a)$$
  

$$g_{ws}(r, R, a) = f'_{ws}(r, R, a)/r.$$
 (22)

The constants  $V_r$ ,  $W_v$ ,  $V_{so}$  and  $W_{so}$  are the strength parameters, and  $a_{0,s,so}$ ,  $R_{0,s,so}$  are the diffuseness and the radius parameters given for large number of nuclei. The f function is called the shape function of the interaction. As we will see at moderate collisions energies the complex terms become zero. According to the work of [7] the complete analytic form of the Fourier transform of the WS potential can be calculated on the complex plain with contour integration using the residuum theorem. For exhaustive details see [7]. The Fourier transformed second term of Eq. (20) reads

$$V_{ws}(q) = \frac{V_r}{\pi^2} \left\{ \frac{\pi a_0 e^{-\pi a_0 q}}{q(1 - e^{-2\pi a_0 q})^2} \left[ R_0 (1 - e^{-2\pi a_0 q}) \cos(qR_0) - \pi a_0 (1 + e^{-2\pi a_0 q}) \sin(qR_0) \right] - a_0^3 e^{-\frac{R_0}{a_0}} \left[ \frac{1}{(1 + a_0^2 q^2)^2} - \frac{2e^{-\frac{R_0}{a_0}}}{(4 + a_0^2 q^2)^2} \right] \right\}.$$
 (23)

The surface term  $W_s(r)$  (fourth term in Eq. (20)) gives the following formula in the momentum space:

$$\begin{split} W_{s}(q) &= -4a_{s} \frac{W_{s}}{\pi^{2}} \left\{ \frac{\pi a_{s}e^{-\pi a_{s}q}}{(1-e^{-2\pi a_{s}q})^{2}} \left[ (\pi a_{s}(1+e^{-2\pi a_{s}q}) - \frac{1}{q}(1-e^{-2\pi a_{s}q}) \cos(qR_{s}) + R_{s}(1-e^{-2\pi a_{s}q}) \sin(qR_{s}) \right] + a_{s}^{2}e^{-\frac{R_{s}}{a_{s}}} \left[ \frac{1}{(1+a_{s}^{2}q^{2})^{2}} - \frac{4e^{-\frac{R_{s}}{a_{s}}}}{(4+a_{s}^{2}q^{2})^{2}} \right] \right\}. \end{split}$$

$$(24)$$

The last term in Eq. (20), the transformed spin-orbit coupling term leads to

$$V_{ls}(q) = -\frac{a_{so}}{\pi^2} (V_{so} + iW_{so}) \left\{ \frac{2\pi e^{-\pi a_{so}q}}{1 - e^{-2\pi a_{so}q}} \sin(qR_{so}) + \left(25\right) \right. \\ \left. e^{\frac{-R_{so}}{a_{so}}} \left( \frac{1}{1 + a_{so}^2 q^2} - \frac{2e^{-R_{so}/a_{so}}}{4 + a_{so}^2 q^2} \right) \right\}.$$

where **q** is the momentum transfer as defined above. The low energy transfer approximation formula  $q \approx$   $2p_i|sin(\theta/2)|$  is valid. The Fourier transform of the charged sphere Coulomb field is also far from being trivial

$$V_{c}(q) = \frac{Z_{p}Z_{t}e^{2}}{2^{\frac{5}{6}}\sqrt{\pi}q^{3}} \left(-2 \cdot 3^{\frac{1}{3}}q\cos[2^{\frac{2}{3}}3^{\frac{1}{3}}q] + 2^{\frac{1}{3}}(1+2 \cdot 2^{\frac{1}{3}}3^{\frac{2}{3}}q^{2})\sin[2^{\frac{2}{3}}3^{\frac{1}{3}}q]\right) + 3Z_{p}Z_{t}e^{2}\sqrt{\frac{2}{\pi}}\left(\frac{i\pi|q|}{2q} - \operatorname{Ci}[2^{\frac{2}{3}}3^{\frac{1}{3}}q] + \log(q) - \log|q| - i\operatorname{Si}[2^{\frac{2}{3}}3^{\frac{1}{3}}q]\right)$$
(26)

where Ci and Si are the cosine integral and the sine integral functions for details see [16], respectively.

# 3. Results

We applied the outlined method to 49 MeV proton - <sup>12</sup>C scattering. The parameters of the Woods-Saxon potential are the following the three potential strength  $V_R$ ,  $W_s$ ,  $V_{so}$  are 31.31, 5.98, 2.79 MeV, the three diffuseness  $a_0$ ,  $a_s$ ,  $a_{so}$  are 0.68, 0.586, 0.22 fm and the three radius parameters  $R_0$ ,  $R_s$ ,  $R_{so}$  are 1.276, 0.89, 0.716 fm.

The shape of the differential cross section, which is proportional to the Fourier transformed of the various Woods-Saxon potential terms for 49 MeV elastic proton -  $^{12}$ C scattering Eq.(23,24,25) are presented and analyzed in our former study [13] in details. Our calculated total cross section of the elastic scattering is 201 mbarn which is consistent with the data of [17].

Figure 2 shows the angular differential cross section for the elastic, monochromatic and bichromatic fields at  $10^{12} W/cm^2$  laser intensities. In our former study we found that at higher laser intensities the laser assisted cross sections are many magnitudes below the elastic Born cross sections. This can be understood from the mathematical properties of the Bessel functions. The maximum (with respect to the index *n*) of the Bessel function is around  $n_{max} \approx z$  where *z* is the argument. If the intensity is  $I = 10^{16} W/cm^2$  the argument of (18) is about  $10^4$ . This also means that for a satisfactory convergence to calculate the generalized Bessel functions the value of the sum  $\lambda = 1000$  should be. For such large values of the argument (|n| << |z|) the following asymptotic expansion can approximate [18] (formula 8.451)

$$J_{\pm n}(z) \approx \sqrt{\frac{2}{\pi z}} \cos(z \mp n\pi/2 - \pi/4).$$
 (27)

For small arguments however, (|z| << |n|) the power expansion is valid  $J_n(z) \approx (z/2)^n$  [18] (formula 8.440). As we mentioned earlier instead of the complete angular differential cross section it is enough to investigate the

properties of  $d\sigma_{Total}/d\sigma_{Born} = J_n^2(z)$  for monochromatic or  $d\sigma_{Total}/d\sigma_{Born} = |C_n(a, b_m, \tilde{\varphi})|^2$  for bichromatic laser assisted scattering to know how the differential cross sections behave at parameter changes. Is is known that  $\sum_{\lambda=-\infty}^{+\infty} J_{\lambda}^2(z) = 1$  or similarly  $\sum_{\lambda=-\infty}^{+\infty} |C_{\lambda}(a, b_m, \tilde{\varphi})|^2 = 1$ . Therefore the total inelastic contributions (where any photons are absorbed or emitted) are the following  $1 - J_0^2(z)$  for the monochromatic case and  $1 - |C_0(a, b_m, \tilde{\varphi})|^2$ for bichromatic case. Figure 3 presents such results for  $I = 10^{12} W/cm^2$  intensities. Note, the remarkable contributions at small scattering angles.

The role of the relative phase between the two corresponding frequencies  $\tilde{\varphi}$ , as a coherent control parameter is also instructive to examine. First we may fix the scattering angle to a fix degree say  $\theta = 7^{\circ}$  and investigate how the various phases change the absolute value of the  $C_n$ . Figure 4 presents the relative phase dependence of  $|C_n(a, b_2, \tilde{\varphi})|$  for one,two and three photon absorptions. The major contribution is at the single photon absorption which meets our physical intuition.

Figure 5 presents the role of the intensity rations  $I/I_2$  at the above fixed ange for various relative phase  $\tilde{\varphi}$ . The larger the intensity of the second harmonic the larger the role of the relative phase.

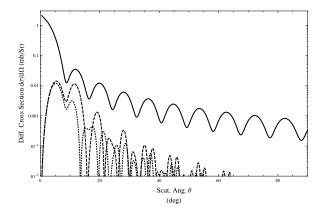


Figure 2: The calculated angular differential cross sections for  $I = 10^{12}$  W/cm<sup>2</sup> laser field intensity. The thick solid line is the n = 0 elastic Born cross section, the dashed line is for the monochromatic case for one photon absorption, and the doted line is for bichromatic fields at single photon absorption as well Eq. (19). The intensity ratio is  $I/I_2 = 2$  with  $\tilde{\varphi} = 0$  relative phase difference.

### 4. Summary

We presented a formalism which gives an analytic angular differential cross section formula for proton nucleon scattering on a Woods-Saxon optical potential in a bichromatic laser field where the n<sup>th</sup>-order photon absorption end emission is taken into account simultane-

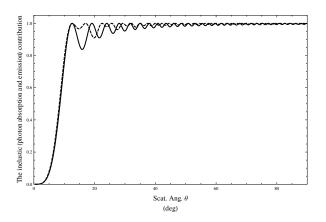


Figure 3: The total inelastic contributions of the laser assisted scattering. Solid line is for the monocromatic and the dashed line is for the bichromatic field. Parameters are as the same as in Fig. 2.

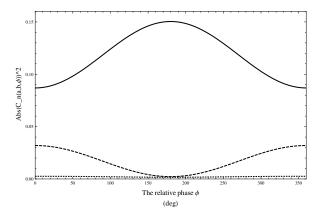


Figure 4: Shows the dependence on the relative phase between the fundamental and the second harmonics of the same intensity  $I = 10^{12}$   $W/cm^2$ . The solid line is for one photon the dashed line is for two photon and the dotted line is for three photon absorptions.

ously in a non-perturbative way. As a physically relevant example we investigated the proton - <sup>12</sup>C collision system at moderate 49 MeV proton energies in the field of an optical Ti:sapphire system with wavelength of 800 nm and its second harmonic. The role of the relative phase between the fields are investigated. We hope that our study will give a strong impetus and bring the nuclear and laser physics community together to perform such experiments in the ELI or X-FEL facilities which will be available in a couple of years.

#### 5. Acknowledgment

S. V. has been supported by the National Scientific Research Foundation OTKA, Grant No. K 104260. Partial support by the ELI-ALPS project is also acknowledged. The ELI-ALPS project (GOP-1.1.1-12/B-

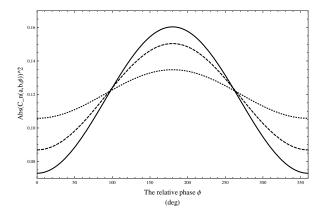


Figure 5: The role of relative intensity of the two frequencies  $I/I_2$  for single photon absorption as the function of the relative phase  $\tilde{\varphi}$ . The solid line refers to the numerical value  $I/I_2 = 1$ , the dashed line to 2 and the dotted line to 10 intensity ratios, respectively.

2012-0001) is supported by the European Union and cofinanced by the European Regional Development Fund.

#### 6. References

- A. Di Piazza, C. Müller, K. Z. Hatsagortsyan, C. H. Keitel, Rev. Mod. Phys. 84 (2012) 1177–1228.
- [2] F. Ehlotzky, A. Jaron, J. Kaminski, Physics Reports 297 (1998) 63–153.
- [3] J. Gunst, Y. A. Litvinov, C. H. Keitel, A. Pálffy, Phys. Rev. Lett. 112 (2014) 082501.
- [4] A. S. Kornev, B. A. Zon, Laser Physics Letters 4 (2007) 588.
- [5] R. D. Woods, D. S. Saxon, Phys. Rev. 95 (1954) 577-578.
- [6] W. Greiner, J. A. Maruhn, Nuclear Models, Springer-Verlag Berlin Heidelberg, Heidelberg, Germany, 1996.
- [7] L. Hlophe, C. Elster, R. C. Johnson, N. J. Upadhyay, F. M. Nunes, G. Arbanas, V. Eremenko, J. E. Escher, I. J. Thompson, Phys. Rev. C 88 (2013) 064608.
- [8] S. Varró, F. Ehlotzky, Optics Communications 99 (1993) 177 184.
- [9] S. Varró, F. Ehlotzky, Phys. Rev. A 47 (1993) 715 718.
- [10] S. Varró, F. Ehlotzky, Journal of Physics B: Atomic, Molecular and Optical Physics 28 (1995) 2729.
- [11] F. Ehlotzky, Physics Reports 345 (2001) 175 264.
- [12] L. Jun, L. Shu-Min, Chin. Phys 19 (2010) 113405.
- [13] I. Barna, S. Varró, Laser and Particle Beams 33 (2015) 299–305.
- [14] I. F. Barna, B. Apagyi, W. Scheid, J. Phys. G 26 (2000) 323-331.
- [15] A. Rudchik, et al., The European Physical Journal A 44 (2010) 221–231.
- [16] M. Abramowitz, I. A. Stegun, Handbook of mathematical functions, 10th Edition, Vol. 55 of Applied Mathematics Series, U.S. Government Printing Office, Washington, D.C. 20402, 1972, Ch. 9, p. 364.
- [17] I. Abdul-Jalil, D. F. Jackson, Journal of Physics G: Nuclear Physics 5 (1979) 1699.
- [18] I. Gradsteyn, I. Ryzhik, Table of Integrals, Series, and Products, Nauka, Moscow., 1971, 8.451.