AN ULTRA-LUMINOUS QUASAR AT z=5.363 WITH A TEN BILLION SOLAR MASS BLACK HOLE AND A METAL-RICH DLA AT $z\sim 5$

 $\begin{array}{l} \text{Feige Wang}^{1,2}, \text{ Xue-Bing Wu}^{1,3}, \text{ Xiaohui Fan}^{2,3}, \text{ Jinyi Yang}^{1,2}, \text{ Zheng Cai}^2, \text{ Weimin Yi}^{4,5}, \text{ Wenwen Zuo}^6, \text{ Ran Wang}^3, \text{ Ian D. McGreer}^2, \text{ Luis C. Ho}^{1,3}, \text{Minjin Kim}^7, \text{ Qian Yang}^1, \text{ Fuyan Bian}^{8,9}, \text{ Linhua Jiang}^3 \end{array}$ Draft version February 23, 2018

ABSTRACT

We report the discovery of an ultra-luminous quasar J030642.51+185315.8 (hereafter J0306+1853) at redshift 5.363, which hosts a super-massive black hole (SMBH) with $M_{BH}=(1.07\pm0.27)\times$ $10^{10}~M_{\odot}$. With an absolute magnitude $M_{1450}=-28.92$ and bolometric luminosity $L_{bol}\sim3.4\times10^{14}L_{\odot}$, J0306+1853 is one of the most luminous objects in the early Universe. It is not likely to be a beamed source based on its small flux variability, low radio loudness and normal broad emission lines. In addition, a z = 4.986 Damped Ly α system (DLA) with $[M/H] = -1.3 \pm 0.1$, among the most metal rich DLAs at $z \gtrsim 5$, is detected in the absorption spectrum of this quasar. This ultra-luminous quasar puts strong constraint on the bright-end of quasar luminosity function and massive-end of black hole mass function. It will provide a unique laboratory to the study of BH growth and the co-evolution between BH and host galaxy with multi-wavelength follow-up observations. The future high resolution spectra will give more insights to the DLA and other absorption systems along the line-of-sight of J0306+1853.

Subject headings: galaxies: active — galaxies: high-redshift — quasars: emission lines — quasars: absorption lines — quasars: individual (SDSS J0306+1853)

1. INTRODUCTION

Supermassive black holes (SMBHs) reside in the centers of most galaxies, with masses in the range of $M_{BH} \sim$ $10^6 - 10^9 M_{\odot}$. In the local universe, only a few objects have the measured black hole masses $\dot{M}_{BH} \sim 10^{10} M_{\odot}$ (e.g. McConnell et al. 2011; Van den Bosch et al. 2012). Understanding when and how SMBHs form and grow is an important topic in extragalactic astronomy. One of the most direct ways to place constraints on the BH seeds and the growth of SMBHs is to study the masses of SMBHs hosted by luminous high redshift quasars (e.g. Volonteri & Rees 2006; Trakhtenbrot et al. 2011).

BH masses in guasars can be estimated by the single epoch virial mass estimate methods based on the low-ionization H β and MgII emission lines (e.g. Vestergaard & Peterson 2006; McLure & Dunlop 2004). High-ionization lines such as CIV can also be used (e.g. Vestergaard & Peterson 2006); however, CIV is thought to be less reliable than H β and MgII in limited S/N and resolution data (e.g. Shen et al. 2011; Trakhtenbrot & Netzer 2012; Denney et al. 2013).

¹ Department of Astronomy, School of Physics, Peking Uni-

versity, Beijing 100871, China
² Steward Observatory, University of Arizona, 933 North Cherry Avenue, Tucson, AZ 85721, USA

Kavli Institute for Astronomy and Astrophysics, Peking University, Beijing 100871, China

⁴ Yunnan Observatories, Chinese Academy of Sciences, Kunming 650011, China

Key Laboratory for the Structure and Evolution of Celestial Objects, Chinese Academy of Sciences, Kunming 650011, China Shanghai Astronomical Observatory, Chinese Academy of Sciences, Shanghai 200030, China

⁷ Korea Astronomy and Space Science Institute, Daejeon 305-

348, Korea

8 Mount Stromlo Observatory, Research School of Astronomy and Astrophysics, Australian National University, Weston Creek, ACT 2611, Australia ⁹ Stromlo Fellow

The Sloan Digital Sky survey (SDSS; York et al. 2000) and the SDSS-III Baryonic Oscillation Spectroscopic Survey (BOSS; Dawson et al. 2013) have provided the largest high redshift quasar sample and resulted in the discovery of several hundred $z \gtrsim 4$ quasars with bolometric luminosity of several $10^{13}~L_{\odot}$ (Schneider et al. 2010; Pâris et al. 2014). The SDSS quasar sample has been used to study the quasar luminosity function (QLF; Richards et al. 2006a; Ross et al. 2013) and BH mass function (BHMF; Kelly et al. 2010; Kelly & Shen 2013) at low and moderate redshifts. The BHMF suggested that the maximum mass of a black hole in quasar to be $\sim 3 \times 10^{10} M_{\odot}$ (Kelly et al. 2010; Kelly & Shen 2013) at those redshifts. From the combination of SDSS quasars and Stripe 82 faint guasar sample, McGreer et al. (2013) presented the most detailed study on the $z \sim 5$ QLF. especially at the faint end. However, the slope of the QLF at the bright end still has large uncertainties (e.g. Richards et al. 2006a; McGreer et al. 2013), mainly due to the small number of quasars observed to have ex-

tremely high luminosities (e.g. $M_{1450} \lesssim -27.5$). The discoveries of luminous $z \sim 6$ quasars (e.g. Fan et al. 2001; Willott et al. 2010; Bañados et al. 2014) and $z \gtrsim 6.5$ quasars (e.g. Mortlock et al. 2011; Venemans et al. 2015) with luminosity of $\sim 10^{13} L_{\odot}$ and Mg II based BH mass of $\sim 10^9~M_{\odot}$, suggest that the fast growth of BH may start from very early epochs ($z \gtrsim 20$) and involve massive seed BHs $(M_{seed} \gtrsim 10^3 M_{\odot})$ (e.g. Volonteri & Rees 2006). Recently, the first ten billion solar mass BH at z > 6 has been discovered in an ultraluminous quasar J0100+2802 at z = 6.30, selected from SDSS and Wide-field Infrared Survey Explorer (WISE; Wright et al. 2010) photometric data (Wu et al. 2015). This discovery posts significant challenge to the theory of BH formation and the early BH-galaxy coevolution again.

Wang et al.

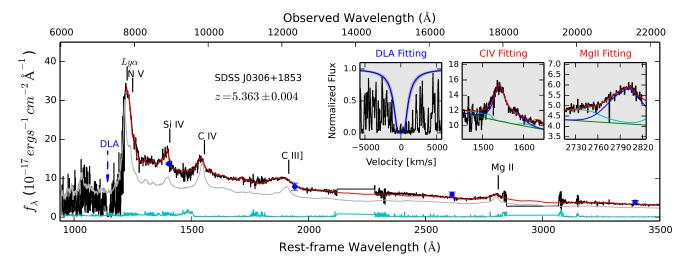


Fig. 1.— The spectrum of J0306+1853. The red line shows the best fitting and the grey line shows SDSS composite spectrum (Vanden Berk et al. 2001). The cyan line shows the noise spectrum. The blue points, from left to right, represent SDSS z-band, 2MASS J, H and Ks photometry. The blue arrow labels the position of a DLA at z=4.986. The left inner plot shows the Voigt profile fitting of the DLA. Blue curve is the best-fit and gray shade includes 95% limit. The column density of the DLA is $N_{\rm HI}=10^{20.50^{+0.10}_{-0.12}}~{\rm cm}^{-2}$. Two right small insets show the fitting of C IV and Mg II emission lines; the green lines represent power-law and Balmer continuum, the cyan lines denote FeII contribution and the blue lines are contributions from C IV and Mg II emissions. The gaps in the spectrum are due to the low sky transparency there.

WISE mapped the whole sky at 3.4, 4.6, 12, and 22 μm (W1, W2, W3, W4). Wu et al. (2012) suggested an efficient way to find high redshift quasars by combining SDSS and WISE photometric data, since most late-type stars have a significantly bluer WISE colors than those of quasars. Carnall et al. (2015) used a similar method by combing optical and WISE colors to search $z \gtrsim 5.7$ quasars within VST ATLAS survey. We are conducting a $z \gtrsim 5$ quasar survey based on SDSS-WISE colors and have discovered several ultra-luminous quasars (F. Wang, et al. 2015, in preparation). Remarkably, we discovered an ultra-luminous quasar J0306+1853 at z=5.363 with a bolometric luminosity of $L_{bol} \sim 3.4 \times 10^{14} L_{\odot}$ and a BH mass of $1.07 \times 10^{10} M_{\odot}$. J0306+1853, along with J0100+2802, are the only two quasars yet known with $M_{1450} \sim -29$ and the BH mass up to ten billion solar masses at z > 5. Considering the high completeness of our selection method, these two quasars could be the only two ten billion solar mass BHs hosted by ultra-luminous quasars in entire the SDSS footprint. We also present the detection of a $z \sim 5$ metally-enriched Damped Ly α system (DLA) in the spectrum of J0306+1853. Throughout this Letter, we use a Λ -dominated flat cosmology with $H_0 = 70 \text{ kms}^{-1} \text{Mpc}^{-1}, \ \Omega_m = 0.3 \text{ and } \Omega_{\Lambda} = 0.7.$ The optical magnitudes in this letter are in AB system, and infrared magnitudes are in Vega system.

2. OBSERVATIONS AND DATA

J0306+1853 was selected as a high redshift quasar candidate based on SDSS and WISE photometric data (F. Wang, et al. 2015, in preparation). J0306+1853 is undetected in the u, g-bands but is relatively bright in the $r,\ i,\ z$ bands ($r=19.89\pm0.03,\ i=17.96\pm0.01,\ z=17.49\pm0.02$) and is strongly detected in four WISE bands (W1 = 14.31 ± 0.03, W2 = 13.46 ± 0.04, W3 = 10.51 ± 0.10, W4 = 7.59 ± 0.16). With $r-i=1.93,\ i-z=0.47,\ J0306+1853$ is in the area of the griz color space strongly contaminated by M dwarfs (Richards et al. 2002). However, with W1 – W2 = 0.86,

it is clearly separated from late-type stars. J0306+1853 can also be selected by the z-W2/W1-W2 selection criteria used in Carnall et al. (2015). Besides, J0306+1853 is also detected in Two Micron All Sky Survey (2MASS; Skrutskie et al. 2006) in J, H and Ks bands with $J=16.50\pm0.13$, $H=15.70\pm0.12$ and $Ks=15.12\pm0.13$, respectively. The overall shape of the spectral energy distribution (SED) of J0306+1853 built from SDSS, 2MASS and WISE photometry is consistent with the type I quasar composite SED (Richards et al. 2006b).

The first low-resolution optical spectrum of this source was obtained with the Lijiang 2.4m telescope using the Yunnan Fainter Object Spectrograph and Camera (YFOSC) on November 25, 2013 (UT). A 22-minutes exposure was taken with the G3 grism $(\lambda/\Delta\lambda \sim 680$ at 7000Å) and a 1".8 slit. This low resolution spectrum clearly shows a sharp break at about 7700Å, and is consistent with a quasar at redshift beyond 5.3. A possible $z\sim 5$ DLA system is also visible in the spectrum. To confirm this, a higher resolution optical spectroscopic observation using Magellan Echellette spectrometer (MagE; Marshall et al. 2008) on the 6.5m Magellan/Clay Telescope, with 30 minutes integration time, was taken on January 3, 2014. Our configuration of the MagE optical spectrum provides a resolution of $\lambda/\Delta\lambda = 4100$ in the wavelength range from 6000Å to 10,000Å with a 1".0 slit. The data were reduced by a custom-built pipeline (G. Becker, private communication) and flux calibrated using a standard star.

In order to obtain the C IV and Mg II based BH masses and the metallicity of the DLA system in J0306+1853, we took a near-IR spectrum with the Folded-Port Infrared Echellette (FIRE; Simcoe et al. 2010), an IR echelle spectrograph on the 6.5m Magellan/Baade Telescope. The observation was carried out on January 17, 2014, with an integration time of 60 minutes, and provided a resolution of $R \sim 5000$ from 0.82 to 2.5 μm . We reduced the data using the IDL based pipeline (FIREHOSE; Simcoe et al.

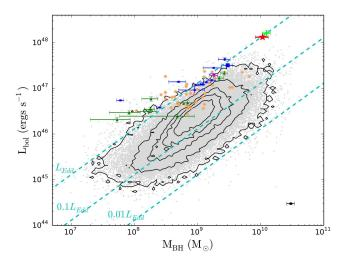


Fig. 2.— Distribution of quasar bolometric luminosities and black hole masses estimated from Mg II lines. The Red star represents J0306+1853 and the light green cycle represents the luminous quasar J0100+2802 at z = 6.30 (Wu et al. 2015). The brown points denote $z\sim4.8$ quasars from Trakhtenbrot et al. (2011). The blue squares denote SDSS high redshift quasars at \sim 6 (Kurk et al. 2007; Jiang et al. 2007; De Rosa et al. 2011). The green upper triangles denote CFHQS high-redshift quasars at $z \sim 6$ (Willott et al. 2010; De Rosa et al. 2011). The purple lower triangle denotes the most distance quasar ULAS J1120+0641 at z=7.085 (Mortlock et al. 2011). Black contours and grey dots denote SDSS low redshift quasars from Shen et al. (2011) (with broad absorption line quasars excluded). The error bars represent the 1σ standard measurement errors, and the mean error bar for low redshift quasars is presented in the bottom-right corner. The dashed lines denote the luminosity in different fraction of Eddington luminosity. Note that the systematic uncertainties (not included in error bars) of virial BH masses could be up to a factor of 0.5 dex.

2011) and the flux was calibrated with a nearby A0V telluric star. The magnitudes estimated from MagE and FIRE spectra are consistent with the SDSS and 2MASS photometric data ($\Delta m \lesssim 0.2$) and thus imply a small variability of J0306+1853 in a long time baseline. Finally, we combined the MagE optical spectrum and FIRE infrared spectrum and scaled it to match the SDSS zband and 2MASS J, H and Ks-bands photometric data for the absolute flux calibration (See Figure 1.). The final spectrum yields a redshift of $z=5.363\pm0.004$ based on the Mg II line fitting.

J0306+1853 is undetected in the NRAO VLA Sky Survey (NVSS; Condon et al. 1998), the completeness limit of which is about 2.5 mJy at 1.4 GHz. This constrains the radio loudness of J0306+1853 to be $R=f_{6cm}/f_{2500}\lesssim 76$ following Shen et al. (2011), where f_{6cm} and f_{2500} are the flux density (f_{ν}) at rest-frame 6 cm and 2500 Å, respectively. The radio loudness upper limit together with the small variability suggest J0306+1853 is not a beamed source.

3. LUMINOSITY AND BLACK HOLE MASS MEASUREMENTS

To derive line widths and continuum luminosities used for single-epoch virial BH mass estimators, we performed least- χ^2 global fitting to the combined optical and near-IR spectrum. The spectrum was de-reddened for Galactic extinction using the Cardelli et al. (1989) Milky Way reddening law and E(B-V) derived from the Schlegel et al. (1998) dust map. The spectrum was then

shifted to rest frame using the redshift based on Mg II. We first fit a pseudo-continuum model to account for the power-law continuum, Fe II emission, and Balmer continuum in the line free region. Templates of Fe II emission were from Shen et al. (2011) by combining the Vestergaard & Wilkes (2001) template (1000-2200 \hat{A}) and the Salviander et al. (2007) template (2200-3090 \mathring{A}). The Fe II template is broadened by convolving the template with Gaussians with a range of intrinsic line widths and then scaled to match the observed spectrum. We model the Balmer continuum following De Rosa et al. (2011), which assumed a partially optically thick gas clouds with uniform temperature $T_e = 15,000K$ and normalized to the power-law continuum at $\lambda_{rest} = 3675 A$. From the best pseudo-continuum fit, we measured the rest-frame 3000 Å and 1350 Å power-law luminosities as $2.04\times10^{47}~{\rm ergs~s^{-1}}$ and $3.46\times10^{47}~{\rm ergs~s^{-1}}$, and the absolute magnitude at rest-frame 1450 Å as $M_{1450,AB} = -28.92 \pm 0.04$. By assuming an empirical conversion factor from the luminosity at 1350 Å (Shen et al. 2011), we estimate the bolometric luminosity as $L_{bol} = 3.81 \times L_{1350 \text{ Å}} = (1.32 \pm 0.08) \times 10^{48} \text{ ergs s}^{-1}$. We get the Eddington mass to be $\sim 10^{10} M_{\odot}$ by assuming Eddington accretion, which is an approximate lower limit of the BH mass (e.g. Kurk et al. 2007).

We then fit individual emission lines after subtracting the pseudo-continuum. As two gaussian model provided a sufficiently good model of the line profiles of Mg II and C IV given the S/N of our spectra, we use two Gaussians to fit Mg II and C IV emission lines, respectively. For other emission lines, we use one Gaussian to fit isolated lines and multiple Gaussians to fit blended lines, same as did in Jiang et al. (2007). The best fitting is shown in Figure 1. We noticed that a portion of red part of Mg II profile is missed in the FIRE spectrum due to the low transmission, which may cause some uncertainties in the estimation of Mg II line width. The FWHMs and equivalent widths (EWs) of Mg II and C IV are $5722 \pm 640 \; \mathrm{km \; s^{-1}}, \, 22.6 \pm 2.8 \, \mathring{A} \; \mathrm{and} \; 7320 \pm 680 \; \mathrm{km \; s^{-1}}, \, 25.1 \pm 2.1 \, \mathring{A}, \; \mathrm{respectively}.$

To estimate the black hole mass of J0306+1853, we adopt the relation obtained by Vestergaard & Osmer (2009) for Mg II estimator:

$$\frac{M_{BH}(\text{Mg II})}{M_{\odot}} = 10^{6.86} \left[\frac{\lambda L_{\lambda}(3000 \text{ Å})}{10^{44} \text{ ergs s}^{-1}} \right]^{0.5} \left[\frac{\text{FWHM(Mg II)}}{10^3 \text{ km s}^{-1}} \right]^2$$
(1)

and Vestergaard & Peterson (2006) for C IV estimator:

$$\frac{M_{BH}(\text{C IV})}{M_{\odot}} = 10^{6.66} \left[\frac{\lambda L_{\lambda} (1350 \text{ Å})}{10^{44} \text{ ergs s}^{-1}} \right]^{0.53} \left[\frac{\text{FWHM(C IV})}{10^3 \text{ km s}^{-1}} \right]^2$$
(2)

These relations give the black hole mass of J0306+1853 as $M_{BH}({\rm Mg~II}) = (1.07 \pm 0.27) \times 10^{10}~M_{\odot}$ and $M_{BH}({\rm C~IV}) = (2.16 \pm 0.48) \times 10^{10}~M_{\odot}$. The Eddington ratio is $L_{bol}/L_{Edd} = 0.95$ for Mg II based measurement and 0.47 for C IV based measurement. The uncertainties of BH mass is measured from the 68% range of the distributions from fitting 200 mock spectra generated using the method in Shen et al. (2011). Note that it does not include systematic errors of using different BH mass estimators. By using different

4 Wang et al.

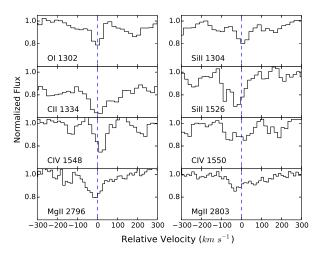


Fig. 3.— Velocity profiles of metal transitions for the z=4.986 DLA. The total column density of Si is $N_{\rm Si}=10^{14.8}~{\rm cm}^{-2}$ and the metallicity of this DLA is [M/H] = -1.3 ± 0.1 . See §4 for details.

FeII templates (e.g. Salviander et al. 2007; Tsuzuki et al. 2006) and different estimators (e.g. McLure & Dunlop 2004; Vestergaard & Osmer 2009; Wang et al. 2009; Shen et al. 2011; Trakhtenbrot & Netzer 2012), the Mg II based BH mass of J0306+1853 could be in the range of 7.3-20.7 billion solar mass and the systematic uncertainties of MgII based BH masses could be ~ 0.5 dex (e.g. Shen et al. 2013). However, the Mg II based BH mass measurement is still the most reliable method for measuring BH masses at high redshift. We will only use the Mg II based BH mass for subsequent discussion. Figure 2 shows the distribution of quasar bolometric luminosities and black hole masses estimated from the MgII lines for a large sample of quasars from literatures over a wide range of redshifts. Adopting the M_{BH} estimate based on McLure & Dunlop (2004) calibration, the BH in J0306+1853 is more massive by ~ 0.25 dex than the most massive one found in Trakhtenbrot et al. (2011), or by 0.38 dex compared with the De Rosa et al. (2011) study. It is close to the most massive black holes at any redshift, and together with J0100+2822 (Wu et al. 2015), the most massive BH yet discovered at z > 5. Considering the high completeness of our selection method, J0306+1853 and J0100+2802 could be the only two ten billions solar mass BHs hosted by ultra-luminous quasars at z > 5 in the SDSS footprint.

4. A DAMPED $Ly\alpha$ SYSTEM AT $z\sim5.0$

Damped Ly α systems (DLAs) are atomic hydrogen gas clouds measured in absorptions to background quasars with a column density higher than 2×10^{20} cm⁻², which are unique laboratories for understanding the conversion of neutral gas into stars at high redshift (Wolfe et al. 2005). However, the number of known high redshift DLAs are very rare and only about ten DLAs have been discovered at z>4.7 (Rafelski et al. 2012). The studies of metallicities of these high redshift DLAs suggest a rapid decline in metallicity of DLAs at $z\sim 5$ (Rafelski et al. 2012, 2014).

A z=4.986 DLA system clearly presents in the absorption spectrum of J0306+1853 (Figure 1.). We determine the $N_{\rm HI}$ value of the DLA system by fit-

ting a Voigt profile using the method of Rafelski et al. (2012). The best fit yields a column density of $N_{\rm HI}=10^{20.50^{+0.10}_{-0.12}}~{\rm cm^{-2}}$. We estimate the error on the $N_{\rm HI}$ value by manually selecting values that ensure that $N_{\rm HI}$ solutions with assuming a single component of DLA plus possible deblending $Ly\alpha$ forest in the wings. However, we need to caution that the systematic effects of line saturation and continuum placement will lend larger uncertainties in most cases (e.g. Rafelski et al. 2012), and the systematic uncertainties for all the measurements could be $\sim 0.1~{\rm dex}$.

This DLA is also associated with a number of corresponding metal lines, including C II $\lambda 1334$, Si II $\lambda 1304$, $\lambda 1526$, O_I $\lambda 1302$, C_{IV} $\lambda 1548$, $\lambda 1550$ and Mg_{II} $\lambda 2796$, $\lambda 2803$ (Figure 3). Rafelski et al. (2012) suggests that S and Si are ideal elements to determine metallicity. We use the apparent optical depth method (AODM; Savage & Sembach 1991) to derive the total column density of Si with Si II $\lambda 1304$, $\lambda 1526$ absorption lines, and find $N_{\rm Si} = 10^{14.8} \, {\rm cm}^{-2}$. The rest-frame equivalent width of Si II $\lambda 1304$ and Si II $\lambda 1526$ are $0.070 \pm 0.005 \mathring{A}$ and $0.10 \pm 0.007 \text{Å}$, respectively. We estimate the metallicity of this DLA is $[M/H] = -1.3 \pm 0.1$. Note that the error does not include systematic uncertainties. This makes it among the most metal-rich DLAs found to date at $z \geq 5$. Although the metallicity of the DLA in J0306+1853 is about 0.7 dex higher than the average metallicity of other $z\sim 5$ DLAs, the existence of such system is still consistent with the rapid decline in metallicity of DLAs at $z \gtrsim 5$ (Rafelski et al. 2014).

5. DISCUSSION AND SUMMARY

Although gravitational lensing is a possible explanation for its high luminosity and inferred BH mass, we do not expect a large lensing magnification as J0306+1853 is an unresolved object in the FIRE acquisition image under the 1"0 seeing condition. Besides, J0306+1853 is not possible to be a beamed source as implicated from the small flux variability, small radio loudness and the normal broad emission lines. The bright-end slope of $z\sim 5$ QLF is measured to be $\beta\lesssim -4$, indicating a rapid decline in the space density of luminous quasars at high redshift (McGreer et al. 2013). We searched the entire SDSS footprint ($\sim 14,000~\rm deg^2$) with our SDSS-WISE selection method and find J0306+1853 to be the only quasar with such high luminosity at this redshift. Since our selection method is highly complete for luminous quasars at $z\gtrsim 5$ (J. Yang, et al. 2015, in preparation), J0306+1853 is possible to be the only quasar with $M_{1450} < -28.9$ at redshift $z \gtrsim 5$ in the SDSS footprint. From the prediction using the $z \sim 5$ QLF (McGreer et al. 2013), the number of quasars with such high luminosity at $4.7 \lesssim z \lesssim 5.4$ is about two in the whole sky and the probability to find one such luminous quasar in the SDSS footprint with our selection method is $\sim 35\%$. Together with J0100+2802 at higher redshift, J0306+1853 is the only other known quasar with M_{1450} up to ~ -29 at z > 5. Although the discovery of J0306+1853 is consistent with the expectation from the current measurements of the QLF, its existence (and our finding of only a single object at this luminosity) shows that the luminosity function extends to much greater luminosities than previously explored, and sets a strong constraint

on the bright end slope. A detailed studies of the QLF will be presented in a forthcoming paper (J. Yang, et al. 2015, in preparation) based on a complete sample of SDSS–WISE selected $z\sim 5$ quasars.

Kelly & Shen (2013) estimated the BHMF and Eddington ratio function (BHERF) at $z \lesssim 5$ for Type 1 quasars from uniformly selected $\sim 58,000$ SDSS quasars. Assuming there is no evolution from redshift of 4.75 to 5.25, their BHMF predicts that there should be several tens quasars with BH mass large than 10 billion M_{\odot} at redshift between 5.0 and 5.5. Since J0306+1853 is the only quasar discovered in our survey with M_{BH} of 10^{10} M_{\odot} and Eddington ratio close to the order unity discovered, this would imply that there is a population of fainter quasars with lower Eddington ratio hosting 10^{10} M_{\odot} black holes. A complete survey of such objects requires high quality near-IR spectroscopy of a large sampe of fainter $z \sim 5$ quasars.

Absorption spectra of high-redshift quasars provides one of the most powerful tools to study intergalactic medium (IGM) in the early universe (e.g. Simcoe et al. 2011). Future high signal-to-noise, high resolution spectra of ultra-luminous quasars as J0306+1853 will be very promising probes to the study of the IGM evolution and the shape of the ionizing background at $z\gtrsim 5$.

We thank the referee for providing constructive comments and suggestions. F. Wang and X.-B. Wu thank the supports by the NSFC grant No.11373008, the Strategic Priority Research Program "The Emergence of Cosmological Structures" of the Chinese Academy of Sciences, Grant No. XDB09000000, and the National Key Basic Research Program of China 2014CB845700. X. Fan and I. D. McGreer thank the support from the US NSF grant AST 11-07682. Funding for the Lijiang 2.4m telescope is provided by Chinese Academy of Sciences and the People's Government of Yunnan Province. This paper includes data gathered with the 6.5 meter Magellan Telescopes located at Las Campanas Observatory, Chile. We thank George Becker for providing MagE spectral data reduction. This research uses data obtained through the Telescope Access Program (TAP), which has been funded by the Strategic Priority Research Program "The Emergence of Cosmological Structures" (Grant No. XDB09000000), National Astronomical Observatories, Chinese Academy of Sciences, and the Special Fund for Astronomy from the Ministry of Finance. We acknowledge the use of SDSS, 2MASS, WISE photometric data.

Facilities: 2.4m/YNAO (YFOSC), Magellan (MagE), Magellan (FIRE), Sloan (SDSS), WISE, 2MASS.

REFERENCES

Bañados, E., Venemans, B. P., Morganson, E., et al. 2014, AJ, 148, 14

Cardelli, J. A., Clayton, G. C., & Mathis, J. S. 1989, ApJ, 345, 245

Carnall, A. C., Shanks, T., Chehade, B., et al. 2015, arXiv:1502.07748

Condon, J. J., Cotton, W. D., Greisen, E. W., et al. 1998, AJ, 115, 1693

Dawson, K. S., Schlegel, D. J., Ahn, C. P., et al. 2013, AJ, 145,

Denney, K. D., Pogge, R. W., Assef, R. J., et al. 2013, ApJ, 775, 60

De Rosa, G., Decarli, R., Walter, F., et al. 2011, ApJ, 739, 56 Fan, X., Strauss, M., Richards, G., et al. 2001, AJ, 121,31

Jiang, L., Fan, X., Vestergaard, M., et al. 2007b, AJ, 134, 1150

Kelly, B. C., & Shen, Y. 2013, 764, 45

Kelly, B. C., Vestergaard, M., Fan, X., et al. 2010 ApJ, 719, 1315
Kurk, J. D., Walter, F., Fan, X., et al. 2007, ApJ, 669, 32
Marshall, J. L., Burles, S., Thompson, I. B., et al. 2008, Proc. SPIE, 7014, 169

McConnell, N. J., Ma, C.-P., Gebhardt, K., et al. 2011, Nature, 480, 215

McGreer, I. D., Jiang, L., Fan, X., et al. 2013, ApJ, 768, 105 McLure, R. J., & Dunlop, J. S. 2004, MNRAS, 352, 1390

Mortlock, D. J., Warren, S. J., Venemans, B. P., et al. 2011, Nature, 474, 616

Pâris, I., Petitjean, P., Aubourg, Ê., et al. 2014, A&A, 563, A54 Rafelski, M., Neeleman, M., Fumagalli, M., et al. 2014, ApJ, 782, L29

Rafelski, M., Wolfe, A. M., Prochaska, J. X., et al. 2012, ApJ, 755,89

Richards, G. T., Fan, X., Newberg, H. J., et al. 2002, AJ, 123, 2945

Richards, G. T., Lacy, M., Storrie-Lombardi, L. J., et al. 2006b, AJ, 166, 470

Richards, G. T., Strauss, M. A., Fan, X., et al. 2006a, AJ, 131, 2766

Ross, N. P., McGreer, I. D., White, M., et al. 2013, ApJ, 773, 14
Salviander, S., Shields, G. A., Gebhardt, K., et al. 2007, ApJ, 662, 131

Savage, B. D., & Sembach, K. R., et al. 1991, ApJ, 379, 245
Schlegel, D. J., Finkbeiner, D. P., & Davis, M. 1998, ApJ, 500, 505

Schneider, D. P., Richards, G. T., Hall, P. B., et al. 2010, AJ, 139, 2360

Shen, Y. 2013, BASI, 41, 61

Shen, Y., Richards, G. T., Strauss, M. A., et al. 2011, ApJS, 194, 45

Simcoe, R. A., Burgasser, A. J., Bochanski, J. J., et al. 2010, Proc. SPIE, 7735, 38

Simcoe, R. A., Cooksey, K. L., Matejek, K, et al. 2011, ApJ, 743, 21

Skrutskie, M. F., Cutri, R. M., Stiening, R., et al., 2006, AJ, 131, 1163

Trakhtenbrot, B., & Netzer, H. 2012, MNRAS, 427, 3081

Trakhtenbrot, B., Netzer, H., Lira, P., et al. 2011, ApJ, 730, 7 Tsuzuki, Y., Kawara, K., Yoshii, Y., et al. 2006, ApJ, 650, 57 Van den Bosch, R. C. E., Gebhardt, K., Gültekin, K., et al. 2012,

Nature, 491, 729 Vanden Berk, D. E., Richards, G. T., Bauer, A., et al. 2001, AJ,

122, 549 Venemans, B. P., Bañados, E., Decarli, R., et al. 2015, ApJ, 801,

Vestergaard, M., & Osmer, P. S. 2009, ApJ, 699, 800

Vestergaard, M., & Peterson, B. M. 2006, ApJ, 641, 689

Vestergaard, M., & Wilkes, B. J. 2001, ApJS, 134, 1

Volonteri, M., & Rees, M. 2006, ApJ, 650, 669

Wang, J.-G., Dong, X.-B., Wang, T.-G., et al. 2009, ApJ, 707, 1334

Willott, C. J., Albert, L., Arzoumanian, D., et al. 2010, AJ, 140, $546\,$

Wolfe, A. M., Gawiser, E., & Prochaska, J. X. 2005, ARA&A, 43, 861

Wright, E. L., Eisenhardt, P., Mainzer, A. K., et al. 2010, AJ, 140, 1868

Wu, X.-B., Hao, G., Jia, Z., et al. 2012, AJ, 144, 49

Wu, X.-B., Wang, F., Fan, X., et al. 2015, Nature, 518, 512York, D. G., Adelman, J., Anderson, J. E., Jr., et al. 2000, AJ,

ork, D. G., Adelman, J., Anderson, J. E., Jr., et al 120, 1579