PLANET FORMATION SIGNPOSTS: OBSERVABILITY OF CIRCUMPLANETARY DISKS VIA GAS KINEMATICS

SEBASTIAN PEREZ^{1,2}, A. DUNHILL³, S. CASASSUS^{1,2}, P. ROMAN^{2,4}, J. SZULÁGYI⁵, C. FLORES^{1,2}, S. MARINO^{1,2}, M. MONTESINOS^{1,2}

¹ Departamento de Astronomía, Universidad de Chile, Casilla 36-D, Santiago, Chile

² Millennium Nucleus "Protoplanetary Disks", Chile

³ Instituto de Astrofísica, Pontificia Universidad Católica de Chile, Vicuña Mackenna 4860, 7820436 Macul, Santiago, Chile

⁴ Center of Mathematical Modelling, Universidad de Chile. and

⁵University of Nice-Sophia Antipolis, CNRS, Observatoire de la Côte d'Azur, Laboratoire Lagrange, F-06304, Nice, France

Draft version February 14, 2018

ABSTRACT

The identification of on-going planet formation requires the finest angular resolutions and deepest sensitivities in observations inspired by state-of-the-art numerical simulations. Hydrodynamic simulations of planetdisk interactions predict the formation of circumplanetary disks (CPDs) around accreting planetary cores. These CPDs have eluded unequivocal detection –their identification requires predictions in CPD tracers. In this work, we aim to assess the observability of embedded CPDs with ALMA as features imprinted in the gas kinematics. We use 3D Smooth Particle Hydrodynamic (SPH) simulations of CPDs around 1 and 5 M_{Jup} planets at large stellocentric radii, in locally isothermal and adiabatic disks. The simulations are then connected with 3D radiative transfer for predictions in CO isotopologues. Observability is assessed by corrupting with realistic long baseline phase noise extracted from the recent HL Tau ALMA data. We find that the presence of a CPD produces distinct signposts: 1) compact emission separated in velocity from the overall circumstellar disk's Keplerian pattern, 2) a strong impact on the velocity pattern when the Doppler shifted line emission sweeps across the CPD location, and 3) a local increase in the velocity dispersion. We test our predictions with a simulation tailored for HD 100546 –which has a reported protoplanet candidate. We find that the CPDs are detectable in all 3 signposts with ALMA Cycle 3 capabilities for both 1 and 5 M_{Jup} protoplanets, when embedded in an isothermal disk.

Subject headings: protoplanetary disks

1. INTRODUCTION

Planets are expected to form during the evolution of circumstellar disks of gas and dust (e.g., Armitage 2011). As a protoplanetary core grows to approximately a Saturn mass, it becomes massive enough to open a gap in the disk (Lin & Papaloizou 1986; Lubow et al. 1999). This process is the result of competition between gravitational, viscous and pressure torques exerted onto the disk by the planet and by the disk itself (Crida et al. 2006). The gap splits the disk into two radially distinct zones. There are multiple detections of dust-depleted gaps and cavities in well studied protoplanetary disks (Andrews et al. 2011; Perez et al. 2015), but interestingly, no unambiguous detection of a forming planet has yet been confirmed.

Hydrodynamical models of planet-disk interactions show that a single giant protoplanet continues accreting from the outer disk at formidable rates ($\sim 2 \times 10^{-4} M_{Jup} yr^{-1}$, Gressel et al. 2013; Shabram & Boley 2013; Szulágyi et al. 2014) even after its gap is evacuated (Kley 1999; Papaloizou & Nelson 2005). Accretion streams converge onto the vicinity of the giant developing a circumplanetary disk (CPD) through which angular momentum disperses thus regulating planetary accretion (Lubow et al. 1999; Ayliffe & Bate 2009).

In two-dimensional (2D) simulations, strong shocks appear near the planet's Hill sphere leading to excessive inflow redirected towards the planet, rapidly depleting the CPD material (Lubow et al. 1999; D'Angelo et al. 2002). These shocks appear much weaker in three-dimensional (3D) calculations, leading to more persistent CPD structures (Bate et al. 2003; Ayliffe & Bate 2009). Grid-based simulations show that the inflow of gas onto the protoplanet mostly happens in the vertical direction, allowing material to cross the shock front near the Hill radius (Machida et al. 2010; Szulágyi et al. 2014). Similar results were found for MHD simulations by Gressel et al. (2013).

Most models show that CPD radii truncate to about 1/3 (Ayliffe & Bate 2009; Shabram & Boley 2013) or even 1/2 (Gressel et al. 2013; Szulágyi et al. 2014) of the planet's Hill radius. This implies that a Jupiter mass planet on a 100 AU orbit could bear a CPD with a diameter of 4.5–7 AU. If located at 100 pc away from Earth, the projected diameter translates into ~45-70 mas, within range of modern astronomical instrumentation.

Gas-giant protoplanet candidates have been detected embedded in the HD 100546 and HD 169142 disks, two in each system (Quanz et al. 2013; Reggiani et al. 2014; Currie et al. 2014; Biller et al. 2014). Both systems are young and nearby Herbig Ae/Be stars (<10 Myr old, <145 pc) bearing large circumstellar disks with confirmed gaps (Osorio et al. 2014; Walsh et al. 2014). The two directly imaged detections are L' (3.8µm) emission blobs: one is at 0.5" angular separation (\sim 52 AU at 100 pc) from HD 100546 (also detected in M' emission at 4.8 μ m, Quanz et al. 2014), and the other is at 0.16'' (~23 AU at 145 pc) from HD 169142. The compact source in HD 169142 falls within a symmetric gap imaged in polarized scattered light by Quanz et al. (2013b). Interestingly, there are no near-IR counterparts for either candidate, supporting the idea that these are in fact accreting gas giants with SEDs driven by circumplanetary accretion (Zhu 2015).

These CPDs have eluded unambiguous detection, mainly because of the lack of predictions on CPD tracers. Isella et al. (2014) presented deep continuum observations to detect a

Table 1Simulations parameters

Value
$0.35 R_p$
$1.85 R_p$
$\Sigma \propto R^{-1}(\hat{*})$
0.05 (constant with R)
$5 \times 10^{-4} M_{\odot}$
$7 imes 10^{-5} M_{\odot}^{\odot}$

Note. — (*) normalized so that $R_p = 1$ AU would give $\Sigma = 100 \,\mathrm{g \ cm^{-2}}$ at $R = R_p$. (†) for the nominal disk model presented in Sec. 4.

CPD around a protoplanet candidate in LkCa 15, with no positive results. CPD continuum emission may in fact be scant since large dust grains (>100 μ m), probed by sub-mm continuum observations, are sieved out of the planet-induced gap by the outer disk pressure bump. Interestingly, only small grains (<100 μ m) enter the dust-depleted cavity (Zhu et al. 2012) and make it into the CPD. This dust-filtration is evidenced by the numerous dust-depleted cavities seen in sub-mm observations (Andrews et al. 2011). CPD observational signposts to unambiguously confirm forming planet candidates are scant. Realistic 3D simulations coupled with radiative transfer are needed to predict the observational signatures of circumplanetary disks at various wavelengths.

In this work, we connect 3D Smooth Particle Hydrodynamics (SPH) of CPD dynamics (Section 2) with 3D radiative transfer (Section 3) in the context of interferometric observations of line emission. We aim to study the observability of CPDs as features imprinted in the gas kinematics (Section 4). We compute predictions tailored for the Atacama Large Millimeter Array (ALMA) for common gas tracers (Section 4.1). Implications and conclusions are discussed in Section 5.

2. NUMERICAL SIMULATIONS

We carried out a set of 3D SPH simulations to characterise the CPD morphology and kinematics, which we feed into a radiative transfer code (see Section 3). We address the question of observability signposts of a single snap CPD embedded in its parent disk, after the simulations have reached a reasonably steady state. Exploring how planet-disk interactions evolve with time is beyond the scope of this paper.

2.1. Three-dimensional SPH Simulations

We used a modified version of the SPH code GADGET-2 (Springel 2005) to perform a suite of 3D simulations of a planet embedded in a protoplanetary disk. The code has been modified to make it more suitable for simulating planets embedded in disks (see Dunhill et al. 2013). We have simulated the full disk azimuth but a restricted radial range.

We implement radial boundary conditions in a manner similar to Ayliffe & Bate (2010), reducing the range of the simulated disk while still providing high resolution around the planet. Although spiral waves launched by the planet reflect off the boundary, they do not affect the disk dynamics at the radius of the planet. A fuller description of this method will be given in a forthcoming paper (Dunhill et al., in prep). We summarise used disk parameters in Table 1.

To reduce the effect of transient waves on the planet at the start of the simulation, we include an initial gap in the disk using the prescription of (Lubow & D'Angelo 2006). We model the planet as a point mass potential with a sink radius, inside

which any gas particles are swallowed and their mass and momentum added to the planet. The potential is unsoftened outside the sink radius. Initially, $R_{\rm sink} = 0.05 R_p$ and decays exponentially to $R_{\rm sink} = 0.001 R_p$ after approximately 8 orbits. This corresponds to ~2 Jupiter radii for $R_p = 1$ AU.

We performed three different runs, two locally isothermal (SPH1 and SPH2, where T(R) is enforced so that H/R remains constant) and one with an adiabatic equation of state (SPH3, using an adiabatic index $\gamma = 5/3$). It has been shown before that using an isothermal EOS yields slightly larger circumplanetary disks than using more realistic radiation physics (Ayliffe & Bate 2009). SPH1 has a planet mass $M_p = 1 M_J$, while SPH2 and SPH3 have $M_p = 5 M_J$, all orbiting a 1 M_{\odot} star.

For the simulations with $M_p = 5 M_{\rm Jup}$, we model the disk using 2 million SPH particles. In order to achieve an equivalent resolution within the CPD, we used 16 million SPH particles in SPH1. We vertically resolve the CPD into ~ 4 SPH smoothing lengths h (typically $h \sim 10^{-3}R_p$ in the CPD midplane) ensuring that we do not under-estimate the midplane density (Nelson 2006). At this resolution, the artificial viscosity in the simulations gives an effective Shakura-Sunyaev alpha parameter of $\alpha \sim 0.005$ within the CPDs. Due to the extreme computational expense, we halted SPH1 after 10 orbits of the circumstellar disk, although lower-resolution tests indicate that it has settled into a steady state by this time. SPH2 and SPH3 were halted after 50 orbits (see Fig. 1).

These simulations are limited in that we neglect complex radiation physics, including only viscous and shock heating but not passive heating. However, the CPD structures we focus on are still present in radiation hydrodynamic runs as shown by Ayliffe & Bate (2009).

3. RADIATIVE TRANSFER PREDICTIONS

The main driver of this investigation is to study under which conditions an accreting protoplanet would be detectable through ALMA observations of line emission. We have chosen bright and commonly observed CO transitions which lie within the sub-millimeter (sub-mm) range in ALMA. Rotational transitions of ¹²CO and the isotopologues, ¹³CO and C¹⁸O, are known to trace the gas in protoplanetary disk gaps and cavities (Bruderer 2013; Perez et al. 2015). Most importantly, these lines contain important kinematic information, essential to detect companion objects embedded in the gas inside dust-depleted cavities.

We consider two model disks for our analysis. A nominal disk located at 100 pc, inclined by 20° and hosting a planet at 100 AU, used to illustrate the observational features revealed through CO kinematics. The second model is tailored for the HD 100546 disk, with an inclination of 42° and a 5 $M_{\rm Jup}$ planet candidate at $R_{\rm p} = 52$ AU (Quanz et al. 2014). Our simulations are resampled accordingly in Cartesian coordinates using a linear interpolation scheme via SPLASH (Price 2007). The Cartesian cells are perfectly cubic, with a cell size of 0.014 R_p , which, after scaling becomes 1.4 AU and 0.7 AU for $R_p = 100$ AU and 52 AU, respectively.

For the isothermal runs (SPH1 and SPH2), temperature is an imposed function of orbital radius, while for the adiabatic run (SPH3) we use the SPH internal energies to calculate temperature by assuming a standard mean molecular weight and adiabatic index. We scale the discs using a $T(R) \propto R^{-1/2}$, consistent with measurements of flaring discs (Kenyon & Hartmann 1987; Andrews et al. 2011). After scaling, temperatures at 100 AU reach ~60 K for the isothermal disks and

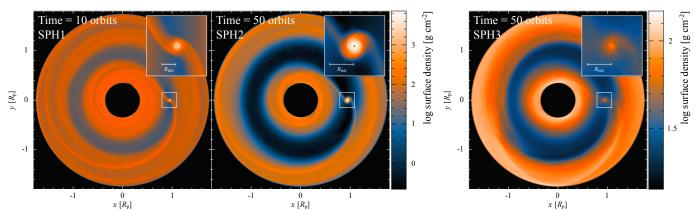


Figure 1. Surface density maps after 10 and 50 orbits for the isothermal and adiabatic simulations listed in Table 1. Axes are in planet orbital radius $R_{\rm p}$ units. *Left and middle* show isothermal runs for 1 and 5 $M_{\rm Jup}$ planet candidates. *Right*. Adiabatic simulations for a 5 $M_{\rm Jup}$ (50 orbits). Upper right insets show a close up to the CPD kinematics. The planet bears a disk and drives a spiral wave without disrupting the disk structure heavily. Figures made using the SPLASH code (Price 2007).

 \sim 2000 K for SPH3, well above CO freeze-out (20-25 K).

In the event of CO freeze-out, a similar RT calculation can be applied to species with enhanced abundances where CO is depleted, such as DCO^+ or N_2H^+ , or species that are formed by surface reactions with CO ice, such as H_2CO , which have recently been detected in disks at or beyond the CO snow-line (Qi et al. 2013a,b; Mathews et al. 2013).

We compute synthetic images in CO(2-1) with the radiative transfer code RADMC3D (Dullemond et al. 2015). Line radiative transfer is done in LTE, using molecular data from the LAMDA database¹. Line widths include thermal broadening and a local (spatially unresolved) microscopic turbulence set to a constant value of 0.1 km s^{-1} . We used a fiducial molecular abundance relative of H₂ relative to ¹²CO of 10⁻⁴. We adopted an ISM isotopic abundance ¹²C/¹³C of 76 (Stahl et al. 2008) and 500 (Wilson & Rood 1994) for ¹³CO and C¹⁸O, respectively.

Channel maps are rendered using RADMC3D ray-tracing. The results are synthetic data cubes centered on the star, with a total width in velocity of $\sim 16 \text{ km s}^{-1}$, and individual channels of 0.1 km s^{-1} . These data cubes represent our sky model which is subsequently Fourier transformed and resampled to ALMA's visibility plane.

For completeness, we calculate the continuum assuming a simple dust distribution consisting of 30 per-cent amorphous carbon grains (Li & Greenberg 1997) and 70 per-cent astronomical silicates (Draine & Lee 1984), following the gas density. Grain size distribution follow a power-law with exponent 3.5 from 0.05 to 1000 μ m. We compute dust opacities with Mie theory. CPD dust continuum predictions are addressed elsewhere in the literature (see, Wolf & D'Angelo 2005; Isella et al. 2014), but are strongly affected by gas pressure bumps (D'Angelo & Podolak 2015). Continuum emission in sub-mm observations arises from dust thermal radiation and does not contain kinematic information, thereby, it is not within the scope of this paper.

4. RESULTS AND DISCUSSION

Fig. 2 presents our ¹³CO channel maps predictions, at velocities -1.0, 0.0, +1.0, +2.0 and +3.0 km s⁻¹, for the nominal disk model. Top and middle panels are isothermal simulations for 1 and 5 $M_{\rm Jup}$ planets (SPH1 and SPH2, respectively), while bottom panels show adiabatic results (SPH3). We find that the presence of a CPD produces deviations from circumstellar Keplerian kinematics. The circumplanetary disk is in itself a miniature Keplerian accretion disk embedded in the gap, and it can be separated in velocity from the overall Keplerian pattern of the circumstellar disk. This velocity separation can be seen in Fig. 2 as compact emission at the CPD position. This compact emission is persistent over a velocity range given by the CPD kinematics.

Spectra extracted from the vicinity of the CPDs produces a broader profile when compared with a spectrum extracted from the point symmetric opposite side of the disk (see Fig. 3). The profile extracted from the vicinity of the 1 $M_{\rm Jup}$ planet shows a broad core on top of even broader wings (top spectrum in Fig. 3). The middle panel in Fig. 3 shows that the isothermal CPD around the 5 $M_{\rm Jup}$ planet exhibits a distinct double-peaked profile, with a peak separation of ~1.5 km s⁻¹. Full CPD spectra span over $\Delta v \sim 2.5$ km s⁻¹ for the isothermal 1 $M_{\rm Jup}$ CPD, while the 5 $M_{\rm Jup}$ covers more than $\Delta v \sim 4$ km s⁻¹. The double-peaked profile for the 1 $M_{\rm Jup}$ case is unresolved at 0.1 km s⁻¹ resolution. The width of these spectral features may inform on the size of their respective CPDs, and ultimately on the mass of the accreting planet via their Hill radii. Fig. 3 also shows that the CPD line wings for SPH1 and SPH2 end in an abrupt shoulder. This is likely due to our planet accretion model; a point mass with a sink radius inside which particles are swallowed and their kinematics cannot be sampled.

The adiabatic CPD spectrum does not reveal distinctive features (bottom spectra in Fig. 3). The compact CPD emission is also much less distinctive in the adiabatic disk (bottom panels in Fig. 2). In opposition to the isothermal disk where all compressive work is radiated away immediately, the adiabatic disk cannot cool, reaching temperatues of ~ 2000 K around the CPD. This causes the hot gas to rapidly fill back the gap preventing a CPD to fully develop (see second moment map in Fig. 3), which hinders clear identification of spectral features in an adiabatic flow. Indeed, adiabatic and isothermal disks represent two extrema of the phenomenon that we are modelling.

A second signpost of planet formation arises when the Doppler shifted line emission of the circumstellar disk's Keplerian pattern sweeps across the CPD location. The butterfly pattern becomes strongly bent and twisted, while the point-symmetric location at the opposite side of the disk remains undisturbed. This can be seen in the central panels of

http://www.strw.leidenuniv.nl/~moldata/

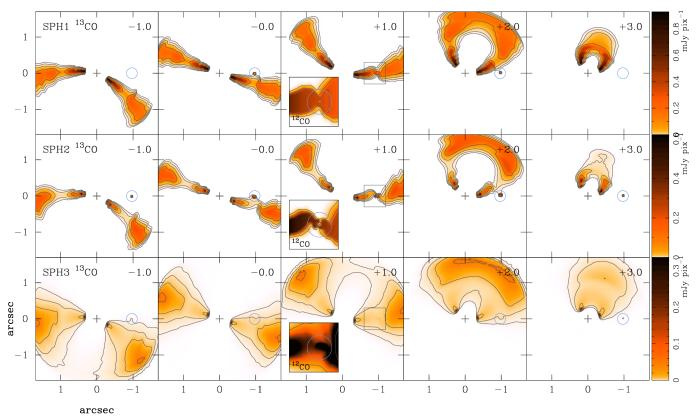


Figure 2. Predictions for ¹³CO emission based on SPH1, SPH2 and SPH3 (top, middle and bottom, respectively). The crosses show the central star and circles indicate the CPD position. From left to right, the maps velocities correspond to -1.0, 0.0, +1.0, +2.0 and +3.0 km s⁻¹. Channel widths are 0.1 km s⁻¹. Maps at 0.0 km s⁻¹ represent systemic velocity. Inset frames show predictions for ¹²CO. Color scale and contours are logarithmic. See Section 4 for a full description. Fluxes are given in Jy pixel⁻¹, where each synthetic pixel is 12 mas.

Fig. 2. The insets show the same twisted pattern but for 12 CO. Optically thicker than 13 CO, the 12 CO maps still reveal the kinematic bend, even for a 1 M_{Jup} planet whose gap is shallower and its 12 CO appear optically thick around the CPD. For SPH3 the CPD vicinity is much hotter than in the isothermal cases, producing enhanced 12 CO emission (see bottom inset in Fig. 2).

As noted in Section 3, our choice of temperature profile in SPH1 and SPH2 is inconsistent with the scaling used for the RT calculations. Self-consistency should result in a CPD approximately twice as thick as in the SPH, reducing the midplane densities and emitted fluxes by a similar factor. It is possible that the signatures highlighted in Figures 2 and 3 would thus be at lower contrast to the background, but still present at detectable levels as the velocities are largely unaffected. CO freeze out at the CPD's location would be prevented by adding a background temperature to account for accretion radiation feedback (Montesinos et al. 2015) and incident radiation from their environment (see Shabram & Boley 2013). Including self-consistent thermal physics in future simulations will settle this discrepancy.

4.1. HD 100546 through a 15 km baseline sub-mm observation

To assess the observability of these kinematic CPD signposts, we performed a second calculation tailored for the protoplanet candidate in HD 100546, based on the SPH2 run. We tied the fluxes of our model to match approximately previous CO observations of this source (Walsh et al. 2014; Pineda et al. 2014). We filtered our sky model using the *uv*-coverage from the long baseline (\sim 15 km) Science Verification observations of HL Tau (Partnership et al. 2015). We corrupted our model with thermal and phase noises extracted directly from the HL Tau dataset. The simulated observation was then self-calibrated and CLEANed using routines in the CASA package.

Fig. 4 shows the HD 100546 simulated ALMA observation. Left and right panels show selected channels for ¹²CO and ¹³CO emission. The upper panels illustrate the recovery of the bent Keplerian locus, while lower panels show how the CPD compact emission can also be detected. Both emission features are recovered at the 5 σ level (rms noise is ~1 mJy beam⁻¹).

5. CONCLUSIONS

The presence of a CPD produces distinct signposts in simulated CO maps: a striking compact emission separated in velocity from the overall Keplerian pattern of the circumstellar disk; a strong influence on the velocity pattern of the gas when the Doppler shifted line emission sweeps across the CPD location; and a local increase in the velocity dispersion. Moreover, for the locally isothermal simulation with a 5 M_{Jup} , the CPD spectra even exhibits a double-peaked profile. These distinctive features rely on kinematics and can reveal the presence of an embedded CPD perturber even in optically thick tracers like ¹²CO.

The feasibility of an ALMA observation of HD 100546 was assessed by corrupting our synthetic visibilities with realistic phase and thermal noises extracted from the HL Tau long baseline campaign. We found that these CPDs are detectable in all 3 signposts with ALMA Cycle 3 capabilities for both, 1

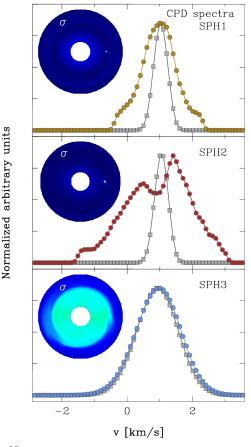


Figure 3. ¹³CO CPD spectra extracted from an 80 mas aperture (in radius) centered on the planet (circle in Fig. 2). Top, middle and bottom spectra correspond to SPH1, SPH2 and SPH3, respectively. Squared data points (grey curve) are spectra extracted from the point symmetric location at the opposite side of the disk. Insets show second moment maps (velocity dispersion, σ) calculated over the region of interest.

and 5 $M_{\rm Jup}$ protoplanets, when embedded in a locally isothermal disk. On the other hand, in the pessimistic case of an adiabatic disk the CPD formation was hampered, hence detectability is scant. Previous radiation hydrodynamic calculations, show that CPDs are better described by isothermal disks and that the adiabatic simulation is in fact a rather pesimistic case (see Ayliffe & Bate 2009, their fig. 12).

The immediate vicinity of the planet's Hill sphere, including the CPD itself, offers an environment for gas-phase physics which produces distinctive kinematic observational features. Future ALMA long baseline observations of gas tracers could detect these signposts of planet formation, and provide not only confirmation of forming planets but also valuable kinematic information on CPD physics.

We thank the referee for a careful review. SP acknowledges financial support by FONDECYT grant 3140601. Financial support was provided by Millennium Nucleus RC130007 (Chilean Ministry of Economy), and additionally by FONDECYT grants 1130949, 1141175, 3140634. AD and PR acknowledge ALMA-CONICYT grants 31120007 and 31120006. SM acknowledges CONICYT-PCHA 2014-22140628. MM acknowledges CONICYT-PCHA 2014-22140628. MM acknowledges CONICYT-Gemini grant 32130007. The Geryon2 cluster housed at Centro de Astro-Ingenieria UC was used for the SPH calculations. The BASAL PFB-06 CATA, Anillo ACT-86, FONDEQUIP AIC-

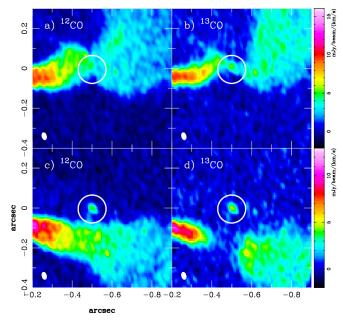


Figure 4. Channel map signpost predictions for HD 100546's CPD candidate. Calculation based on the 5 $M_{\rm Jup}$ isothermal SPH2 run for two channels centered at systemic velocity (bottom panels) and +2 km/s (top panels). Continuum subtracted ¹²CO and ¹³CO(2-1) emission after corrupting by HL Tau's phase and thermal noise. a) and b) show the twisted Keplerian butterfly pattern, while c) and d) illustrate the striking CPD emission offset from the global Keplerian pattern. Channel widths are binned to 0.5 km s⁻¹. The rms noise is ~1 mJy beam⁻¹ in each bin

57, and QUIMAL-130008 provided funding for improvements to the Geryon2 cluster.

REFERENCES

- Partnership, A., Brogan, C. L., Pérez, L. M., et al. 2015, ApJ, 808, L3
- Andrews, S. M., Wilner, D. J., Espaillat, C., et al. 2011, ApJ, 732, 42
- Ayliffe, B. A., & Bate, M. R. 2009, MNRAS, 397, 657
- Ayliffe, B. A., & Bate, M. R. 2010, MNRAS, 408, 876
- Armitage, P. J. 2011, ARA&A, 49, 195
- Bate, M. R., Lubow, S. H., Ogilvie, G. I., & Miller, K. A. 2003, MNRAS, 341, 213
- Biller, B. A., Males, J., Rodigas, T., et al. 2014, ApJ, 792, L22
- Bruderer, S. 2013, A&A, 559, AA46
- Currie, T., Muto, T., Kudo, T., et al. 2014, ApJ, 796, L30
- Crida, A., Morbidelli, A., & Masset, F. 2006, Icarus, 181, 587
- D'Angelo, G., Henning, T., & Kley, W. 2002, A&A, 385, 647
- D'Angelo, G., & Podolak, M. 2015, arXiv:1504.04364
- Dunhill, A. C., Alexander, R. D., & Armitage, P. J. 2013, MNRAS, 428, 3072
- Dullemond, C., Juhasz, A., Pohl, A., et al. 2015, RADMC3D v0.39, http://www.ita.uni-heidelberg.de/dullemond/ software/radmc-3d/
- Draine, B. T., & Lee, H. M. 1984, ApJ, 285, 89
- Gressel, O., Nelson, R. P., Turner, N. J., & Ziegler, U. 2013, ApJ, 779, 59
- Isella, A., Chandler, C. J., Carpenter, J. M., Pérez, L. M., & Ricci, L. 2014, ApJ, 788, 129
- Kenyon, S. J., & Hartmann, L. 1987, ApJ, 323, 714
- Kley, W. 1999, MNRAS, 303, 696
- Kraus, A. L., Andrews, S. M., Bowler, B. P., et al. 2015, ApJ, 798, LL23
- Li, A., & Greenberg, J. M. 1997, A&A, 323, 566
- Lin, D. N. C., & Papaloizou, J. 1986, ApJ, 309, 846
- Lubow, S. H., Seibert, M., & Artymowicz, P. 1999, ApJ, 526, 1001
- Lubow, S. H., & D'Angelo, G. 2006, ApJ, 641, 526
- Machida, M. N., Kokubo, E., Inutsuka, S.-I., & Matsumoto, T. 2010, MNRAS, 405, 1227
- Montesinos, M., Cuadra, J., Perez, S., Baruteau, C., & Casassus, S. 2015, ApJ, 806, 253
- Mathews, G. S., Klaassen, P. D., Juhász, A., et al. 2013, A&A, 557, A132 Nelson, A. F. 2006, MNRAS, 373, 1039

Osorio, M., Anglada, G., Carrasco-González, C., et al. 2014, ApJ, 791, L36 Papaloizou, J. C. B., & Nelson, R. P. 2005, A&A, 433, 247

- Perez, S., Casassus, S., Ménard, F., et al. 2015, ApJ, 798, 85
- Pineda, J. E., Quanz, S. P., Meru, F., et al. 2014, ApJ, 788, L34

Price, D. J. 2007, PASA, 24, 159

- Qi, C., Öberg, K. I., Wilner, D. J., et al. 2013, Science, 341, 630
- Qi, C., Öberg, K. I., Willer, D. J. 2013, ApJ, 765, 34 Quanz, S. P., Amara, A., Meyer, M. R., et al. 2013, ApJ, 766, LL1
- Quanz, S. P., Avenhaus, H., Buenzli, E., et al. 2013, ApJ, 766, L2
- Quanz, S. P., Amara, A., Meyer, M. R., et al. 2014, arXiv:1412.5173 Reggiani, M., Quanz, S. P., Meyer, M. R., et al. 2014, ApJ, 792, LL23
- Shabram, M., & Boley, A. C. 2013, ApJ, 767, 63
- Springel, V. 2005, MNRAS, 364, 1105

- Stahl, O., Casassus, S., & Wilson, T. 2008, A&A, 477, 865
- Szulágyi, J., Morbidelli, A., Crida, A., & Masset, F. 2014, ApJ, 782, 65
- Walsh, C., Juhász, A., Pinilla, P., et al. 2014, ApJ, 791, L6
- Wilson, T. L., & Rood, R. 1994, ARA&A, 32, 191
- Wolf, S., & D'Angelo, G. 2005, ApJ, 619, 1114
- Wootten, A., Snell, R., & Glassgold, A. E. 1979, ApJ, 234, 876
- Zhu, Z., Nelson, R. P., Hartmann, L., Espaillat, C., & Calvet, N. 2011, ApJ, 729, 47
- Zhu, Z., Nelson, R. P., Dong, R., Espaillat, C., & Hartmann, L. 2012, ApJ, 755, 6
- Zhu, Z. 2015, ApJ, 799, 16