VQA: Visual Question Answering

Stanislaw Antol, Aishwarya Agrawal, Jiasen Lu, Margaret Mitchell, Dhruv Batra, C. Lawrence Zitnick, Devi Parikh

Abstract—We propose the task of *free-form* and *open-ended* Visual Question Answering (VQA). Given an image and a natural language question about the image, the task is to provide an accurate natural language answer. Mirroring many real-world scenarios, such as helping the visually impaired, both the questions and answers are open-ended. Visual questions selectively target different areas of an image, including background details and underlying context. As a result, a system that succeeds at VQA typically needs a more detailed understanding of the image and complex reasoning than a system producing generic image captions. Moreover, VQA is amenable to automatic evaluation, since many open-ended answers contain only a few words or a closed set of answers that can be provided in a multiple-choice format. We provide a dataset containing 100,000's of images and questions and discuss the information it provides. Numerous baselines for VQA are provided and compared with human performance.

1 Introduction

We are witnessing a renewed excitement in multi-discipline Artificial Intelligence (AI) research problems. In particular, research in image and video captioning that combines Computer Vision (CV), Natural Language Processing (NLP), and Knowledge Representation & Reasoning (KR) has dramatically increased in the past year [14], [7], [10], [31], [22], [20], [42]. Part of this excitement stems from a belief that multi-discipline tasks like image captioning are a step towards solving AI. However, the current state of the art demonstrates that a coarse scene-level understanding of an image paired with word *n*-gram statistics suffices to generate reasonable image captions, which suggests image captioning may not be as "AI-complete" as desired.

What makes for a compelling "AI-complete" task? We believe that in order to spawn the next generation of AI algorithms, an ideal task should (i) require *multi-modal knowledge* beyond a single sub-domain (such as CV) and (ii) have a well-defined *quantitative evaluation metric* to track progress. For some tasks, such as image captioning, automatic evaluation is still a difficult and open research problem [41], [11], [19].

In this paper, we introduce the task of *open-ended* Visual Question Answering (VQA). A VQA system takes as input an image and a free-form, open-ended, natural-language question about the image and produces an answer as the output. This goal-driven task is applicable to scenarios encountered when visually-impaired users [2] or intelligence analysts actively elicit visual information. Example questions are shown in Fig. 1.

Open-ended questions require a potentially vast set of AI capabilities to answer – fine-grained recognition (*e.g.*, "What kind of cheese is on the pizza?"), object detection (*e.g.*, "How many bikes are there?"), activity recognition (*e.g.*, "Is this man crying?"), knowledge base reasoning (*e.g.*, "Is this a vegetarian pizza?"), and commonsense reasoning (*e.g.*, "Does this person



What color are her eyes?



Is this person expecting company?



How many slices of pizza are there?



Does it appear to be rainy?
Does this person have 20/20 vision?

Fig. 1: Examples of free-form, open-ended questions collected for images via Amazon Mechanical Turk. Note that commonsense knowledge is needed along with a visual understanding of the scene to answer many questions.

have 20/20 vision?", "Is this person expecting company?").

VQA [16], [30], [40], [2] is also amenable to automatic quantitative evaluation, making it possible to effectively track progress on this task. While the answer to many questions is simply "yes" or "no", the process for determining a correct answer is typically far from trivial (for instance in Fig. 1, "Does this person have 20/20 vision?"). Moreover, since questions about images often tend to seek specific information, simple one-to-three word answers are sufficient for many questions. In such scenarios, we can easily evaluate a proposed algorithm by the number of questions it answers correctly. In this paper, we present both an open-ended answering task and a multiple-choice task [37], [28]. Unlike the open-answer task that requires a free-form response, the multiple-choice task only requires an algorithm to pick from a predefined list of possible answers. We anticipate that the multiple-choice task will provide a reasonable first step towards VQA, while the open-answer task will become more approachable (and can become more complex) as systems improve.

[•] S. Antol, A. Agrawal, J. Lu, D. Batra, and D. Parikh are with Virginia Tech.

M. Mitchell and C. L. Zitnick are with Microsoft Research, Redmond.

We present a large dataset that contains 123, 287 images from the Microsoft COCO dataset [27] and a newly created abstract scene dataset [44], [1] that contains 30,000 scenes. The MS COCO dataset has images depicting diverse and complex scenes that are effective at eliciting compelling and diverse questions. We collected a new dataset of "realistic" abstract scenes to enable research focused only on the high-level reasoning required for VQA by removing the need to parse real images. Three questions were collected for each image or scene and each question was answered by three human subjects, along with the subjects' confidence in their answer. Upon completion, the dataset will contain over 450,000 questions with over 1.3 million answers.

While the use of open-ended questions offers many benefits, it is still useful to understand the types of questions that are being asked and which types various algorithms may be good at answering. To this end, we analyze the types of questions asked and the types of answers provided. Through several visualizations, we demonstrate the astonishing diversity of the questions asked. We also explore how the information content of questions and their answers differs from image captions. For baselines, we offer several approaches that use a combination of both text and state-of-the-art visual features [24]. As part of the VQA initiative, we will organize an annual challenge and associated workshop to discuss state-of-the-art methods and best practices.

VQA poses a rich set of challenges, many of which have been viewed as the holy grail of automatic image understanding and AI in general. However, it includes as building blocks several components that the CV, NLP, and KR [4], [6], [26], [29], [3] communities have made significant progress on during the past few decades. VQA provides an attractive balance between pushing the state of the art, while being accessible enough for the communities to start making progress on the task.

2 RELATED WORK

VQA Efforts. Several recent papers have begun to study visual question answering [16], [30], [40], [2]. However, unlike our work, these are fairly restricted (sometimes synthetic) settings with smaller datasets. For instance, [30] only considers questions whose answers come from a predefined closed world of 16 basic colors or 894 object categories. Moreover, many of the questions were synthetically generated via templates. [16] also considers questions generated from templates from a fixed vocabulary of objects, attributes, relationships between objects, etc. In contrast, our proposed task involves openended, free-form questions and answers provided by humans. Our goal is to increase the diversity of knowledge and kinds of reasoning needed to provide correct answers. Critical to achieving success on this more difficult and unconstrained task, our VQA dataset will be two orders of magnitude larger than [16], [30] upon completion (> 150,000 vs. 2,591 and1,449 images, respectively). The proposed VQA task has connections to other related work: [40] has studied joint parsing of videos and corresponding text to answer queries on two datasets containing 15 video clips each. [2] uses crowdsourced workers to answer questions about visual content asked by visually-impaired users.

Text-based Q&A is a well studied problem in the NLP and text processing communities (recent examples being [13], [12], [43], [37]). Other related textual tasks include sentence completion (e.g., [37] with multiple-choice answers). These approaches may provide inspiration for VQA techniques. One key concern in text is the *grounding* of questions. For instance, [43] synthesized textual descriptions and QA-pairs grounded in a simulation of actors and objects in a fixed set of locations. VQA is naturally grounded in images – requiring the understanding of both text (questions) and vision (images). Our questions are generated by humans, making the need for commonsense knowledge and complex reasoning more essential.

Describing Visual Content. Related to VQA are the tasks of image tagging [9], [24], image captioning [25], [15], [33], [7], [14], [42], [10], [20], [31], [22] and video captioning [38], [18], where words or sentences are generated to describe visual content. While these tasks require both visual and semantic knowledge, captions can often be non-specific [42]. The questions posed in VQA require detailed and specific information about the image for which generic image captions are of little use [2].

Other Vision+Language Tasks. Several recent papers have explored tasks at the intersection of vision and language that are easier to evaluate than image captioning, such as coreference resolution [23], [36] or generating referring expressions [21], [35] for a particular object in an image that would allow a human to identify which object is being referred to (e.g., "the one in a red shirt", "the dog on the left"). While task-driven and concrete, a limited set of visual concepts (e.g., color, location) tend to be captured by referring expressions. As we demonstrate, a richer variety of visual concepts emerge from visual questions and their answers.

3 VQA DATASET COLLECTION

In this section, we describe the Visual Question Answering (VQA) dataset. We begin by describing the real images and abstract scenes used to collect the questions. Next, we describe our process of collecting questions and their corresponding answers. Analysis of the questions and answers gathered as well as baseline results are provided in the following sections.

Real Images. For real images, we use the 123, 287 training and validation images from the newly-released Microsoft Common Objects in Context (MS COCO) [27] dataset. The MS COCO dataset was gathered in an attempt to find images containing multiple objects and rich contextual information. Given the visual complexity of these images, they are well-suited for our VQA task. The more diverse our collection of images, the more diverse, comprehensive, and interesting the resultant set of questions and their answers.

Abstract Scenes. The VQA task with real images requires the use of complex and often noisy visual recognizers. To attract researchers interested in exploring the high-level reasoning required for VQA, but not the low-level vision tasks, we create a new abstract scenes dataset [1], [44], [45], [46]. The dataset

^{1.} As of this submission, the dataset currently has 215,150 questions and a total of 430,920 answers for 123,285 MS COCO images and 30,000 questions with 120,810 answers for 10,000 abstract scenes.




Fig. 2: Examples of questions (black), answers given when looking at the image (green), and answers given when not looking at the image (blue) for numerous representative examples of the dataset. Please see the appendix for more examples.

contains 20 "paperdoll" human models [1] spanning genders, races, and ages with 8 different expressions. The limbs are adjustable to allow for continuous pose variations. The clipart may be used to depict both indoor and outdoor scenes. The set contains over 100 objects and 31 animals in various poses. The use of this clipart enables the creation of more realistic scenes (see bottom row of Fig. 2) that more closely mirror real images than previous papers [44], [45], [46]. Upon completion, 30,000 abstract scenes will be collected. Please see the appendix for the user interface, additional details, and examples.

Captions. The MS COCO dataset [27], [5] already contains five single-sentence captions for all images. Upon completion, our VQA dataset will contain captions for the abstract scenes using the same user interface² for collection.

Questions. Collecting interesting, diverse, and well-posed questions is a significant challenge. Many simple questions may only require low-level computer vision knowledge, such as "What color is the cat?" or "How many chairs are present in the scene?". However, we also want questions that require commonsense knowledge about the scene, such as "What sound does the pictured animal make?". Importantly, questions should also *require* the image to correctly answer and not be answerable using just commonsense information, *e.g.*, in Fig. 1, "What is the mustache made of?". By having a wide variety of question types and difficulty, we may be able

to measure the continual progress of both visual understanding and commonsense reasoning.

We tested and evaluated a number of user interfaces for collecting such "interesting" questions. Specifically, we ran pilot studies asking human subjects to ask questions about a given image that they believe a "toddler", "alien", or "smart robot" would have trouble answering. We found the "smart robot" interface to elicit the most interesting and diverse questions. As shown in the appendix, our final interface stated "We have built a smart robot. It understands a lot about images. It can recognize and name all the objects, it knows where the objects are, it can recognize the scene (e.g., kitchen, beach), people's expressions and poses, and properties of objects (e.g., color of objects, their texture). Your task is to stump this smart robot!". To bias against generic image-independent questions, subjects were instructed to ask questions that require the image to answer.

The same user interface was used for both the real images and abstract scenes. In total, three questions by unique workers were gathered for each image or scene. When writing a question, the subjects were shown the previous questions already asked for that image to help increase the question diversity. In total, the dataset will contain over 450,000 questions when completed.

Answers. Open-ended questions result in a diverse set of possible answers. For many questions, a simple "yes" or "no" response is sufficient. However, other questions may require a

short phrase. Multiple different answers may also be correct. For instance, the answers "white", "tan", or "off-white" may all be correct answers to the same question. Human subjects may also disagree on the "correct" answer, *e.g.*, some saying "yes" while others say "no". To handle these discrepancies, we gather three answers for each question from unique workers, while also ensuring that the worker answering a question did not ask it. We ask the subjects to provide answers that are "a brief phrase and not a complete sentence. Respond matter-offactly and avoid using conversational language or inserting your opinion." In addition to answering the questions, the subjects were asked "Do you think you were able to answer the question correctly?" and given the choices of "no", "maybe", and "yes". Please see Section 4 for an analysis of the answers provided.

For testing, we offer two modalities for answering the questions: (i) open-answer and (ii) multiple choice.

For the open-answer task, the generated answers are scored using the percentage of the human subjects' answers that exactly correspond to the generated answer. Before comparison, all responses are made lowercase, numbers converted to digits, and punctuation and articles removed. We avoid using soft metrics such as Word2Vec [32], since they often group similar types of words together that we wish to distinguish, such as "left" and "right".

For multiple choice, 18 candidate answers are created for each question. As with the open-answer task, accuracy is computed based on the percentage of human subjects that provided an answer that exactly corresponds to the picked answer. We generate a candidate set of correct and incorrect answers from four sets of answers: Correct: The set of correct answers. Plausible: To generate incorrect, but still plausible, answers we ask three subjects to answer the questions without seeing the image. If three unique answers are not found, we gather additional answers from nearest neighbor questions using a bag-of-words model. The use of these answers helps ensure the image, and not just commonsense knowledge, is necessary to answer the question. **Popular:** These are the 10 most popular answers: "yes", "no", "2", "1", "3", "white", "4", "red", "blue", "black". The inclusion of the most popular answers makes it more difficult for algorithms to infer the type of question from the set of answers provided, i.e., learning that it is a "yes or no" question just because "yes" and "no" are present in the answers. Random: Random answers from other questions. To generate a total of 18 candidate answers, we first find the union of the correct, plausible, and popular answers. The remaining answers are selected from the random set until 18 unique answers are found. The order of the answers is randomized. Example multiple-choice questions are provided in the appendix.

4 VQA DATASET ANALYSIS

In this section, we provide analysis on the questions and answers in the VQA dataset. To gain an understanding of the types of questions asked and answers provided, we visualize the distribution of question types and answers. We also explore how often the questions may be answered without the image using just commonsense information. Finally, we analyze

whether the information contained in an image caption is sufficient to answer the questions.

We emphasize that the creation of a dataset of this scale and richness is a time consuming process, taking months to complete. As of this submission, the VQA dataset has 123, 285 images, 215, 150 questions, and a total of 430, 920 answers (including answers provided by workers while looking at the image and without looking at the image; recall that the latter become options in the multiple-choice question format) for real images from the MS COCO dataset [27]. 30,000 questions with 120,810 answers (again, multiple-choice ones included) for 10,000 abstract scenes have been collected.

4.1 Questions

Types of Question. Given the structure of questions generated in the English language, we can cluster questions into different types based on the words that start the question. Fig. 3 shows the distribution of questions based on the first four words of the questions for both the real images (left) and abstract scenes (right). Interestingly, the distribution of questions is quite similar for both real images and abstract scenes. This helps demonstrate that the type of questions elicited by the abstract scenes is similar to those elicited by the real images. There exists a surprising variety of question types, including "What is...", "Is there...", "How many...", and "Does the...". Quantitatively, the percentage of questions for different types is shown in Table 3. Several example questions and answers are shown in Fig. 2.

A particularly interesting type of question is the "What is..." questions, since they have a diverse set of possible answers. Please see the appendix for more visualizations showing both the diversity in questions and answers for "What is..." questions.

Lengths. Fig. 4 shows the distribution of question lengths. We can see that most questions range from four to ten words.

4.2 Answers

Typical Answers. Fig. 5 (top) shows the distribution of answers for several question types. We can see that a number of question types, such as "Is the...", "Are...", and "Does..." are typically answered using "yes" and "no" as answers. Other questions such as "What is..." and "What type..." have a rich diversity of responses. Other question types such as "What color..." or "Which..." have more specialized responses, such as colors, or "left" and "right". Please see the appendix for a list of the most popular answers.

Lengths. Most answers consist of a single word, with 86.88%, 8.38%, and 3.25% of answers containing one, two, or three words, respectively. The brevity of answers is not surprising, since the questions tend to elicit specific information from the images. This is in contrast with image captions that generically describe the entire image and hence tend to be longer. The brevity of our answers makes automatic evaluation feasible. While it may be tempting to believe the brevity of the answers makes the problem easier, recall that they are human-provided open-ended answers to open-ended questions. The questions typically require complex reasoning to arrive at these

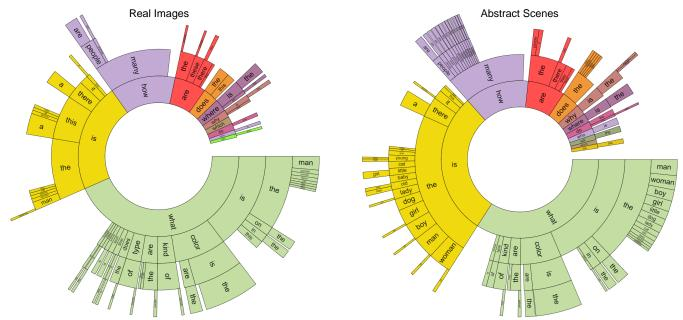


Fig. 3: Distribution of questions by their first four words for real images (left) and abstract scenes (right). The ordering of the words starts towards the center and radiates outwards. The arc length is proportional to the number of questions containing the word. White areas are words with contributions too small to show.

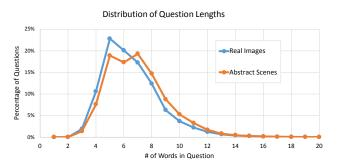


Fig. 4: Percentage of questions with different word lengths for real images and abstract scenes.

Dataset	Input	All	Yes/No	Other
Real	Question Real Question + Caption* Question + Image		53.89 63.87 83.88	13.58 26.90 50.82
Abstract	Question Question + Image	31.96 66.67	57.10 81.38	15.29 55.17

TABLE 1: Percentage of questions for which the correct answer is selected when human subjects were asked to answer the question (Question) without seeing the image, (Question + Caption) having just a caption for the image and not the image itself, and (Question + Image) having the image. Results are shown for all questions, "yes/no" questions, and other questions that are not answered "yes/no". All answers are free-form and not multiple-choice. *These accuracies are evaluated on a subset of 3,000 questions from 1,000 images.

deceptively simple answers (see Fig. 2). There are currently 10,011 unique one-word answers in our dataset.

Yes/No Answers. Many questions are answered using either "yes" or "no". 32.27% and 43.24% of the questions are "yes" or "no" on real images and abstract scenes, respectively. Of these, there is a bias towards answering "yes" – with "yes" being preferred 56.43% of the time for real images and 61.38%

for abstract scenes.

Subject Confidence. When the subjects answered the questions, we asked "Do you think you were able to answer the question correctly?". Fig. 6 shows the distribution of responses. A majority of the answers were labeled as confident for real images and abstract scenes both.

Inter-human Agreement. Does the self-judgment of confidence correspond to the answer agreement between subjects? Fig. 6 shows the percentage of questions in which three, two, or no subjects agree on the answers given there average confidence score (0 = not confident, 1 = confident). As illustrated, the agreement between subjects increases with confidence (as expected). However, even if all of the subjects are confident the answers may still vary. This is not surprising since some answers may vary, yet have very similar meaning, such as "happy" and "joyful".

As shown in Table 1 (Question + Image), there is significant inter-human agreement in the answers for both real images (61.58%) and abstract scenes (66.67%). Note that on average each question has 1.67 unique answers. The agreement is significantly higher (> 80%) for "yes/no" questions and much lower for other questions ($\sim 50\%$), possibly due to the fact that we do exact string matching and do not account for synonyms, plurality, *etc.* Please note that the automatic determination of synonyms is a difficult problem, since the level of answer granularity can vary from question to question.

4.3 Commonsense Knowledge

Is the Image Necessary? Clearly, some questions can often be answered correctly using commonsense knowledge alone without the need for an image, e.g., "What is the color of the fire hydrant?". We explore this issue by asking three subjects to answer the questions without seeing the image (see the examples in blue in Fig. 2). In Table 1 (Question),

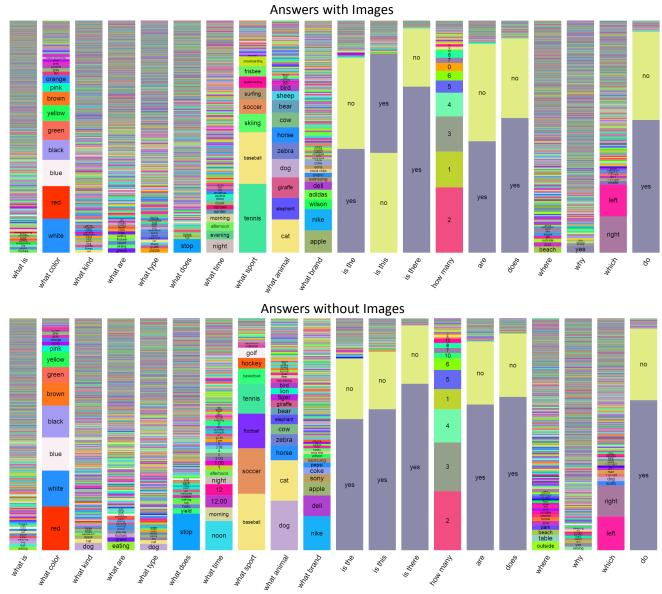


Fig. 5: Distribution of answers per question type for real images when subjects provide answers when given the image (top) and when not given the image (bottom).

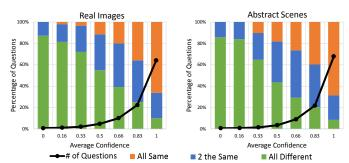


Fig. 6: Distribution of the number of questions per average confidence score (0 = not confident, 1 = confident) for real images and abstract scenes (black lines). Percentage of questions where all answers are same, 2 are same, and all are different (color bars).

we show the percentage of questions for which the correct answer is provided over all questions, "yes/no" questions, and the other questions that are not "yes/no". For "yes/no" questions, the human subjects respond only slightly better than

chance. For other questions, humans are only correct about 15% of the time. This demonstrates that understanding the visual information is critical to VQA and that commonsense information alone is not sufficient.

Finally, to demonstrate the qualitative difference in answers provided with and without images, we show the distribution of answers for various question types in Fig. 5 (bottom). The distribution of colors, numbers, and even "yes/no" responses is surprisingly different for answers with and without images.

4.4 Captions vs. Questions

Do generic image captions provide enough information to answer the questions? Table 1 (Question + Caption) shows the percentage of questions answered correctly when human subjects are given the question and a human-provided caption describing the image, but not the image. As expected, the results are better than when humans are shown the questions alone. However, the accuracies are significantly lower than

	Open-Answer		Mul	Multiple-Choice*			
	100	K 500	1000	100	K 500	1000	K 2
Question	26.91	26.68	26.64	29.60	30.18	30.18	60.11
Image	16.29	16.29	16.29	15.78	15.76	15.78	53.79
Caption	16.08	16.03	16.03	16.11	15.98	15.90	53.22
Q+Î	27.28	27.13	26.78	29.70	30.47	30.15	60.02
Q+C	30.34	29.70	29.36	32.29	32.86	32.56	59.16
Q+I+C	30.41	28.91	29.39	32.33	32.24	32.45	59.28

TABLE 2: Results on the open-answer, multiple-choice, and "yes/no" question tasks for various baselines on real images. For comparison, human accuracies on the open-answer task are 25.46 for Question, 61.58 for Q+I, and 38.28 for Q+C; and on the Yes/No task are 83.88, see Table 1. All results are the percentage of answers in agreement with human subjects. See text for details. *The set of questions differ between Open-Answer and Multiple-Choice, so Multiple-Choice accuracies may not be strictly higher than Open-Answer.

		Ol	en-Answer	•		
Question		K = 500			Human	
Type	Q	Q + I	Q + C	Q	Q + I	
what is (14.66)	06.35	07.05	13.77	08.30	47.11	
what color (07.80)	16.26	17.05	21.58	19.71	65.65	
what kind (02.73)	04.22	05.02	10.00	09.98	39.98	
what are (02.48)	08.13	08.59	15.05	10.75	45.36	
what type (02.25)	07.41	08.50	14.02	08.80	40.62	
is the (09.26)	52.33	52.27	51.10	51.03	83.37	
is this (06.67)	50.42	51.49	51.43	48.96	81.82	
how many (11.62)	27.21	27.25	29.96	17.73	64.43	
are (06.39)	54.80	55.01	53.58	52.59	83.39	
does (03.12)	59.53	58.79	59.25	57.13	82.78	
where (02.52)	02.10	02.23	04.86	04.73	20.82	
is there (02.75)	72.34	72.55	71.57	60.55	84.36	
why (01.51)	03.17	03.42	03.67	04.52	08.21	
which (01.47)	17.41	17.86	17.94	15.71	39.76	
do (01.35)	58.55	58.33	56.94	54.70	80.48	
what does (01.28)	07.19	07.19	08.20	08.29	50.26	
what time (00.87)	05.56	05.56	05.31	02.67	30.84	
who (00.82)	08.02	08.02	07.02	05.66	30.89	
what sport (00.78)	40.61	55.99	72.17	13.63	80.18	
what animal (00.61)	15.91	17.61	36.17	11.41	75.83	
what brand (00.43)	05.01	05.76	10.28	20.41	59.68	

TABLE 3: Results on the open-answer task for various question types on real images. Questions types are determined by the one or two words that start the question. The percentage of questions for each type is shown in parentheses. All results are the percentage of answers in agreement with human subjects. See text for details.

when subjects are shown the actual image. This demonstrates that in order to answer the questions correctly, deeper image understanding beyond what image captions typically capture is necessary. In fact, we find that the distributions of nouns, verbs, and adjectives mentioned in captions describing the real images is statistically significantly different from those mentioned in our questions + answers (Kolmogorov-Smirnov test, p < .001). See appendix for further details. This motivates the VQA task as a way to learn further information about visual scenes.

5 VQA BASELINES

In this section, we explore the difficulty of the VQA dataset using several different baselines. For reference, if we randomly choose an answer from the training dataset the accuracy is <0.5% and if the most popular answer is always selected ("yes") the accuracy is 16.29%.

For testing, we split our real image dataset into a training and testing dataset. Our training dataset contains 30,000 images and our testing dataset contains 20,000 images.³ For our baselines, we choose the top $K = \{100, 500, 1000\}$ most frequent answers as possible outputs. These sets of answers cover 63%, 75%, and 80% of the test set answers for $K = \{100, 500, 1000\}$, respectively. All baselines train a softmax neural network classifier with a single hidden layer containing 50 units. Six baselines using different inputs are used: **Question:** The top 1,000 words in the questions are used to create a bag-of-words representation. Since there is a strong correlation between the words that start a question and the answer (see Fig. 3), we find the top 10 first, second, and third words of the questions and create a 30 dimensional bag-of-words representation. These features are concatenated to get a 1,030 dimensional input representation. Caption: Similar to Table 1, we assume that a human-generated caption is given as input. We use a bag-of-words representation containing the 1,000 most popular words in the captions as the input feature. Image: We use the final softmax predictions from AlexNet [24] as our 1,000 dimensional feature. We found this provides better results than the intermediate layers (fc6 and fc7). We also report the learned baseline results on Question+Image (Q+I), Question+Caption (Q+C), and Question+Image+Caption (Q+I+C) by simply concatenating the features.

For testing, we report the result on two different tasks: Openanswer selects the answer with highest activation from all possible K answers and multiple-choice picks the answer that has the highest activation from the potential answers. As shown in Table 2, the accuracy using only the question is $\sim 27\%$, which demonstrates that the type of question is informative of the answer. As a sanity check, if we select the most popular answer for each question type, the accuracy is 23.08%. We decide on different question types based on first few words of questions and ensure that each question type has at least 125 questions in the dataset. Note that this performs worse than our learned baseline that uses only the question. Table 2 also shows that the results on multiplechoice are generally better than open-answer, as expected. In comparison to human performance, the baseline results are still significantly worse.

In Table 2, the results of (Q+I) are very similar to the results of only using the questions, while the addition of captions (Q+C) provides minimal improvement $\sim 2-3\%$. To gain insight into these results, we computed accuracies by question type in Table 3. Interestingly, for question types that require more reasoning, such as "Is the..." or "Which...", the scene-level image features do not provide any additional information. However, for questions that can be answered using scene-level information, such as "What sport..." or "What animal...", we do see an improvement. Similarly, for questions whose answer may be contained in a generic caption we see improvement, such as "What color..." or "What animal...". For all question types, the results are worse than humans.

We also tested our baselines on only binary K = 2 (i.e.,

^{3.} As of this submission, only 50,000 of the real images had their questions answered.

"yes/no" questions). The results are shown in the right-hand column of Table 2. The results generally improve upon the baseline of answering "yes" to every question (56.43%). However, they are again significantly worse than human performance.

6 Discussion

The questions we solicited from our human subjects were open-ended and not task-specific. For some application domains, it would be useful to collect task-specific questions. For instance, questions may be gathered from subjects who are visually impaired [2]. Bigham *et al.* [2] created an application that allows the visually impaired to capture images and ask open-ended questions that are answered by human subjects. Interestingly, these questions can rarely be answered using generic captions. Training on task-specific datasets may help enable practical VQA applications.

We are currently planning to gather questions for 123k MS COCO images. However, to increase the diversity of the dataset, we are also considering the addition of images from other sources. The use of more complex and diverse abstract scenes could also open up new application areas.

In conclusion, we introduce the task of Visual Question Answering (VQA). Given an image and an open-ended, natural language question about the image, the task is to provide an accurate natural language answer. We provide a dataset containing over 150,000 images, 450,000 questions, and 1.3 million answers. We will set up an evaluation server and organize an annual challenge and an associated workshop to facilitate systematic progress. We demonstrate the wide variety of questions and answers in our dataset, as well as the diverse set of AI capabilities in computer vision, natural language processing, and commonsense reasoning required to answer these questions accurately. We believe VQA has the distinctive advantage of pushing the frontiers on "AI-complete" problems, while being amenable to automatic evaluation. Given the recent progress in the community, we believe the time is ripe to take on such an endeavor.

7 ACKNOWLEDGEMENTS

We would like to acknowledge the countless hours of effort provided by the workers on Amazon Mechanical Turk. This work was supported in part by the The Paul G. Allen Family Foundation via the Allen Distinguished Investigator award to D.P., the Institute for Critical Technology and Applied Science (ICTAS) at Virginia Tech via a Junior Faculty award to D.P., and a Google Faculty Research Award to D.P. A.A. and D.B. were partially supported by the National Science Foundation under grants IIS-1353694 and IIS-1350553, the Army Research Office YIP Award W911NF-14-1-0180, and the Office of Naval Research grant N00014-14-1-0679. The views and conclusions contained herein are those of the authors and should not be interpreted as necessarily representing the official policies or endorsements, either expressed or implied, of the U.S. Government or any sponsor.

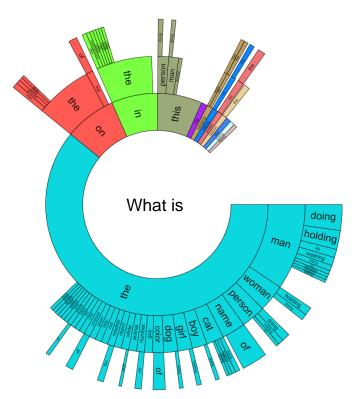


Fig. 7: Distribution of questions starting with "What is" by their first five words for real images. The ordering of the words starts towards the center and radiates outwards. The arc length is proportional to the number of questions containing the word. White areas are words with contributions too small to show.

APPENDIX OVERVIEW

In the appendix, we provide:

- I Additional analysis comparing captions and Q&A data
- II Qualitative visualizations for "What is" questions
- III Human accuracy on multiple-choice questions
- IV Details on the abstract scene dataset
- V User interfaces used to collect the dataset
- VI List of the top answers in the dataset
- VII Additional examples from the VQA dataset

APPENDIX I: CAPTIONS vs. QUESTIONS

Do questions and answers provide further information about the visual world beyond that captured by captions? One method for determining whether the information captured by questions & answers is different from the information captured by captions is to measure some of the differences in the word distributions from the two datasets. We cast this comparison in terms of nouns, verbs, and adjectives by extracting all words from the MS COCO caption data using the Stanford part-of-speech (POS)⁴ tagger [39]. We normalize the word frequencies from captions, questions, and answers per image, and compare captions *vs.* questions and answers combined. Using a Kolmogorov-Smirnov test to determine whether the underlying distributions of the two datasets differ, we find

4. Noun tags begin with NN, verb tags begin with VB, adjective tags begin with JJ, and prepositions are tagged as IN.




Fig. 10: Venn-style word clouds [8] for adjectives with size indicating the normalized count.

Common Words

a significant difference for all three parts of speech (p < .001). This helps motivate the VQA task as a way to learn information about visual scenes; although both captions and questions & answers provide information about the visual world, they do it from different perspectives, with different underlying biases [17], and can function as complementary to one another.

Caption Words

We illustrate the similarities and differences between the word distributions in captions versus questions & answers as Vennstyle word clouds [8] with size indicating the normalized count. These are shown in Fig. 8 (nouns), Fig. 9 (verbs), and

Fig. 10 (adjectives).⁵ The left side shows the top words in captions, the right the top words in questions & answers, and the center the words common to both, with size indicating the harmonic mean of the counts.

Question + Answer Words

Qualitatively, we see that adjectives in captions capture some clearly visual properties discussed in previous work on vision to language [34], such as material and pattern, while the questions & answers have more adjectives that capture what is usual (e.g., "likely", "common") and other kinds of commonsense properties (e.g., "edible", "dangerous"). Interestingly, we see that question & answer nouns capture information about

5. Visualization created using http://worditout.com/.

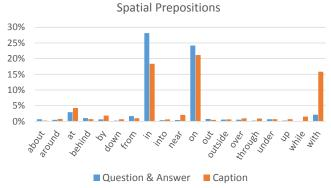


Fig. 11: Proportions of spatial prepositions in the captions and question & answers.

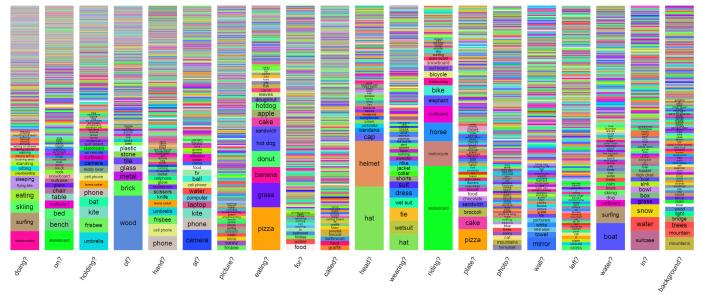


Fig. 12: Distribution of answers for questions starting with "What is". Each column corresponds to questions ending in different words, such as "doing?", "on?", etc. All questions are from the real image dataset.

"kind" and "type", while caption nouns capture information about groups (*e.g.*, "bunch", "pair", "herd", "crowd") and pluralized visible objects (*e.g.*, "pizzas", "skateboards"), among other differences. "Man" and "people" are common in both captions and questions & answers.

One key piece to understanding the visual world is understanding spatial relationships, and so we additionally extract spatial prepositions and plot their proportions in the captions vs. the questions & answers data in Fig. 11. We see that questions & answers have a higher proportion of specific spatial relations (*i.e.*, "in", "on") compared to captions, which have a higher proportion of general spatial relations (*i.e.*, "with", "at").

APPENDIX II: "WHAT IS" ANALYSIS

In Fig. 7, we show the distribution of questions starting with "What is" by their first five words for real images. Note the diversity of objects referenced in the questions, as well as, the relations between objects, such as "holding", "wearing", and "riding". In Fig. 12, we show the distribution of answers for "What is" questions ending in different words. For instance, questions ending in "eating" have answers such as "pizza", "grass", and "banana". Notice the diversity in answers for some questions, such as those that end with "for?" or "call?". Other questions result in intuitive responses, such as "holding?" and the response "umbrella".

APPENDIX III: MULTIPLE-CHOICE HUMAN ACCURACY

To compute human accuracy for multiple-choice questions on real images, we collected five human answers per question on a random subset of 3,000 questions. In Table 4, we show the human accuracies for multiple-choice questions on real images. Table 5 shows the inter-human agreement for openended answer task. In comparison to open-ended answer, the multiple-choice accuracies are slightly better ($\sim 1\%$ increase)

Accuracy Metric	All	Yes/No	Other
Majority vote across responses	69.17	85.01	62.61
Average across responses	72.51	88.72	65.80

TABLE 4: Human accuracy for multiple-choice questions on real images when subjects were shown both the image and the question. Majority vote means we consider the answer picked by majority of the five subjects to be the predicted answer by humans and compute accuracy of that answer for each question. Average means we compute the accuracy of each of the answers picked by the subjects and record their average for each question.

Task	All	Yes/No	Other
Open-Ended Answer	62.50	84.51	53.39

TABLE 5: Inter-human agreement for the open-ended answers task on real images when subjects were shown both the image and the question.

for "yes/no" questions and significantly better ($\sim 9\%$ increase) for "other" questions. Since "other" questions may be ambiguous, the increase in accuracy using multiple choice is not surprising. We found that $\sim 95\%$ of the time the majority vote response in multiple-choice questions was one of the the ground truth options.

APPENDIX IV: ABSTRACT SCENES DATASET

In Fig. 13, we show a subset of the objects that are present in the abstract scenes dataset. For more examples of the scenes generated, please see Fig. 19. The user interface used to create the scenes is shown in Fig. 14. Subjects used a drag-and-drop interface to create the scenes. Each object could be flipped horizontally and scaled. The scale of the object determined the rendering order of the objects. Many objects have different attributes corresponding to different poses or types. Most animals have five different discrete poses. Humans have eight discrete expressions and their poses may be continuously adjusted using a "paperdoll" model [1].



Fig. 13: A small subset of the objects present in the abstract scene dataset.



Fig. 14: The AMT interface for collecting abstract scenes. The light green circles indicate where users can select to manipulate a person's pose. Different objects may be added to the scene using the folders to the right.

APPENDIX V: USER INTERFACES

In Fig. 15, we show the AMT interface that we used to collect questions for images. Note that we tell them that the robot already knows the answer to the previously asked question(s), inspiring the workers to ask different kinds of questions, thereby increasing the diversity of our dataset.

Fig. 16 shows the AMT interface used for collecting answers to the previously collected questions when subjects were shown the corresponding images. Fig. 17 shows the interface that was used to collect answers to questions when subjects were not shown the corresponding image (*i.e.*, to help in gathering incorrect, but plausible, answers for the multiple-choice task and to assess how accurately the questions can be answered using common sense knowledge alone).



Fig. 15: Our AMT interface for collecting the third question for an image, when subjects were shown previous questions that were collected and were asked to ask a question different from previous questions

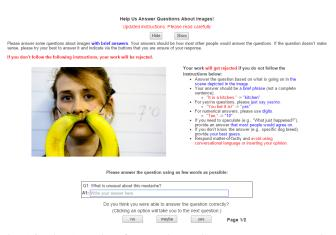


Fig. 16: The AMT interface used to collect answers to a question when subjects were shown the image while answering the question.

Help Us Answer Questions!				
Updated instructions; please read carefully				
We will show you a series of questions about possibly different scenes. Your task is to answer them. Here's the catch: we will not show you the scenes!				
So how can you answer the question correctly? Well, you can't. But your job is to provide a plausible answer to the question. What this means is the following: If we short the question alongside your answer to someone else (who also can't see the scene), they should think your answer "could be" correct.				
Please keep your answer brief. If the question doesn't make sense, please try your best to answer it and indicate via the buttons that you are unsure of your response.				
If you don't follow the following instructions, your work will be rejected.				
Instructions: You manwer should be a brief phrase (not a complete sentence) "It is a ketchen" — Nathern For yealth or gentlers, places plat say yes ho. For numerical answers, please use digits. "Thin "> "(") Respond malter-of-faculty and evoid using conversational language. Please provide a plausible answer to the question using a few words as possible:				
Q1: What is unusual about this mustache?				
A1: Write your answer here.				
How likely do you think it is that someone else would answer this question with the same answer as yours? (Clicking an option will take you to the next question.)				
very unlikely somewhat unlikely somewhat likely very likely Page 1/2				

Fig. 17: The AMT interface used to collect answers to a question when subjects were not shown the image while answering the question using only commonsense to collect the plausible, but incorrect, multiple-choice answers.

APPENDIX VI: ANSWER DISTRIBUTION

The top 250 answers in our dataset along with their counts and percentage counts are given below. The answers have been presented in different colors to show the different Part-of-Speech (POS) tagging of the answers with the following color code: yes/no, noun, yerb, adjective, adverb, and numeral.

"yes" (49027, 18.14%), "no" (38368, 14.2%), "2" (9264, 3.43%), "1" (5095, 1.89%), "3" (4962, 1.84%), "white" (3428, 1.27%), "4" (3378, 1.25%), "red" (3260, 1.21%), "blue" (2627, 0.97%), "black" (2010, 0.74%), "green" (1942, 0.72%), "5" (1803, 0.67%), "yellow" (1593, 0.59%), "brown" (1393, 0.52%), "6" (1372, 0.51%), "0" (1330, 0.49%), "tennis" (1127, 0.42%), "right" (1080, 0.4%), "orange" (1028, 0.38%), "left" (1018, 0.38%), "frisbee" (954, 0.35%), "baseball" (897, 0.33%), "bathroom" (858, 0.32%), "7" (837, 0.31%), "pink" (832, 0.31%), "wood" (801, 0.3%), "pizza" (792, 0.29%), "8" (780, 0.29%), "cat" (738, 0.27%), "water" (605, 0.22%), "dog" (600, 0.22%), "surfing" (590, 0.22%), "skiing" (563, 0.21%), "wii" (554, 0.21%), "elephant" (513, 0.19%), "kite" (506, 0.19%), "skateboarding" (505, 0.19%), "giraffe" (500, 0.19%), "10" (492, 0.18%), "man" (466, 0.17%), "kitchen" (465, 0.17%), "skateboard" (464, 0.17%), "9" (459, 0.17%), "snow" (447, 0.17%), "apple" (433, 0.16%), "stop" (428, 0.16%), "sheep" (422, 0.16%), "sunny" (415, 0.15%), "banana" (415, 0.15%), "umbrella" (406, 0.15%), "grass" (405, 0.15%), "horse" (392, 0.15%), "winter" (391, 0.14%), "12" (382, 0.14%), "bear" (359, 0.13%), "male" (357, 0.13%), "zebra" (349, 0.13%), "bananas" (343, 0.13%), "eating" (340, 0.13%), "female" (338, 0.13%), "purple" (337, 0.12%), "grey" (334, 0.12%), "tan" (331, 0.12%), "black and white" (330, 0.12%), "train" (328, 0.12%), "phone" (317, 0.12%), "wine" (315, 0.12%), "broccoli" (315, 0.12%), "gray" (307, 0.11%), "unknown" (300, 0.11%), "woman" (291, 0.11%), "cake" (289, 0.11%), "cow" (287, 0.11%), "laptop" (280, 0.1%), "beach" (271, 0.1%), "hat" (270, 0.1%), "silver" (269, 0.1%), "night" (255, 0.09%), "motorcycle" (254, 0.09%), "surfboard" (250, 0.09%), "kites" (250, 0.09%), "bird" (237, 0.09%), "maybe" (237, 0.09%), "soccer" (236, 0.09%), "bench" (236, 0.09%), "many" (234, 0.09%), "flowers" (227, 0.08%), "snowboarding" (225, 0.08%), "cell phone" (221, 0.08%), "bus" (217, 0.08%), "nothing" (216, 0.08%), "11" (215, 0.08%), "15" (215, 0.08%), "food" (214, 0.08%), "brick" (213, 0.08%), "20" (211, 0.08%), "christmas" (210, 0.08%), "day" (210, 0.08%), "up" (209, 0.08%), "outside" (206, 0.08%), "down" (205, 0.08%), "teddy bear" (203, 0.08%), "camera" (202, 0.07%), "open" (200, 0.07%), "helmet" (196, 0.07%), "sitting" (186, 0.07%), "fork" (182, 0.07%), "standing" (179, 0.07%), "zoo" (178, 0.07%), "13" (177, 0.07%), "plane" (177, 0.07%), "overcast" (176, 0.07%), "ball" (175, 0.06%), "cows" (175, 0.06%), "tree" (174, 0.06%), "red and white" (173, 0.06%), "cold" (169, 0.06%), "fence" (168, 0.06%), "suitcase" (167, 0.06%), "tile" (164, 0.06%), "glass" (164, 0.06%), "wedding" (163, 0.06%), "bed" (163, 0.06%), "14" (163, 0.06%), "happy" (162, 0.06%), "metal" (162, 0.06%), "lot" (161, 0.06%), "fall" (158, 0.06%), "beer" (158, 0.06%), "girl" (155, 0.06%), "boat" (154, 0.06%), "nike" (152, 0.06%), "bike" (152, 0.06%), "old" (152, 0.06%), "table" (151, 0.06%), "cheese" (149, 0.06%), "asian" (148, 0.05%), "coffee" (147,

0.05%), "flying kite" (145, 0.05%), "sleeping" (143, 0.05%), "horses" (143, 0.05%), "trees" (143, 0.05%), "cloudy" (142, 0.05%), "scissors" (141, 0.05%), "hot dog" (140, 0.05%), "blue and white" (140, 0.05%), "16" (140, 0.05%), "fire hydrant" (139, 0.05%), "chinese" (138, 0.05%), "airport" (137, 0.05%), "fish" (137, 0.05%), "beige" (136, 0.05%), "fruit" (133, 0.05%), "birds" (132, 0.05%), "airplane" (132, 0.05%), "on" (132, 0.05%), "glasses" (131, 0.05%), "microwave" (131, 0.05%), "clock" (130, 0.05%), "sand" (129, 0.05%), "africa" (129, 0.05%), "mirror" (129, 0.05%), "plastic" (128, 0.05%), "summer" (128, 0.05%), "tie" (128, 0.05%), "50" (127, 0.05%), "chocolate" (127, 0.05%), "birthday" (127, 0.05%), "carrots" (126, 0.05%), "truck" (126, 0.05%), "living room" (124, 0.05%), "car" (123, 0.05%), "25" (123, 0.05%), "boy" (122, 0.05%), "walking" (122, 0.05%), "palm" (122, 0.05%), "donuts" (121, 0.04%), "snowboard" (120, 0.04%), "toilet" (120, 0.04%), "donut" (119, 0.04%), "child" (119, 0.04%), "30" (119, 0.04%), "knife" (118, 0.04%), "breakfast" (116, 0.04%), "chair" (116, 0.04%), "round" (116, 0.04%), "mountains" (116, 0.04%), "clear" (116, 0.04%), "bat" (116, 0.04%), "evening" (115, 0.04%), "stripes" (115, 0.04%), "paper" (114, 0.04%), "morning" (114, 0.04%), "carrot" (114, 0.04%), "blonde" (113, 0.04%), "person" (113, 0.04%), "elephants" (112, 0.04%), "watch" (111, 0.04%), "sandwich" (110, 0.04%), "toothbrush" (109, 0.04%), "closed" (109, 0.04%), "afternoon" (108, 0.04%), "usa" (108, 0.04%), "tv" (108, 0.04%), "bicycle" (107, 0.04%), "books" (106, 0.04%), "leaves" (106, 0.04%), "heart" (104, 0.04%), "i dont know" (104, 0.04%), "chicken" (104, 0.04%), "surf board" (103, 0.04%), "hotdog" (103, 0.04%), "daytime" (100, 0.04%), "computer" (100, 0.04%), "tennis racket" (99, 0.04%), "gold" (99, 0.04%), "circle" (99, 0.04%), "dirt" (98, 0.04%), "oranges" (98, 0.04%), "square" (98, 0.04%), "mountain" (98, 0.04%), "ocean" (97, 0.04%), "wall" (97, 0.04%), "cooking" (96, 0.04%), "mouse" (96, 0.04%), "rock" (96, 0.04%), "remote" (95, 0.04%), "100" (95, 0.04%), "playing" (95, 0.04%), "spoon" (95, 0.04%), "18" (94, 0.03%), "bread" (94, 0.03%), "brown and white" (93, 0.03%), "very" (93, 0.03%), "bedroom" (93, 0.03%), "plaid" (93, 0.03%), "window" (93, 0.03%), "hay" (92, 0.03%), "i don t know" (92, 0.03%), "small" (91, 0.03%), "people" (91, 0.03%), "milk" (91, 0.03%), "apples" (90, 0.03%), "towel" (90, 0.03%), "middle" (88, 0.03%), "luggage" (87, 0.03%), "backpack" (87, 0.03%), "skis" (86, 0.03%), "don t know" (85, 0.03%), "ketchup" (85, 0.03%), "giraffes" (84, 0.03%), "vase" (84, 0.03%), "sun" (83, 0.03%), "17" (83, 0.03%), "brushing teeth" (83, 0.03%), "both" (83, 0.03%), "restaurant" (81, 0.03%), "roses" (81, 0.03%), "ground" (81, 0.03%).

APPENDIX VII: ADDITIONAL EXAMPLES

To provide insight into the dataset, we provide additional examples. In Fig. 18, Fig. 19, and Fig. 20, we show a random selection of the VQA dataset for the MS COCO [27] images, abstract scenes, and multiple-choice questions, respectively.




Fig. 18: Random examples of questions (black), answers given when looking at the image (green), and answers given when not looking at the image (blue) for numerous representative examples of the real image dataset.



Fig. 19: Random examples of questions (black), answers given when looking at the image (green), and answers given when not looking at the image (blue) for numerous representative examples of the abstract scene dataset.



Q: What is the horse missing to be able to ride it?							
(a) yes	(b) no						
(c) 1	(d) 2	(e) 3	(f) 4				
(g) black	(h) white	(i) blue	(j) red				
(k) nova	(I) saddle	(m) 1 week	(n) yuy 551				
(o) tree	(p) carriage	(q) falling	(r) cheese nuts spinach				

Q: What shape is the building on the right?						
(a) yes	(b) no	())				
(c) 1	(d) 2	(e) 3	(f) 4			
(g) black	(h) white	(i) blue	(j) red			
(k) steeple	(I) soccerfield	(m) rectangular	(n) pyramid			
(o) cherry	(p) square	(q) bear and lizard	(r) triangle			



Q: What is on the ground?						
(a) yes	(b) no					
(c) 1	(d) 2	(e) 3	(f) 4			
(g) black	(h) white	(i) blue	(j) red			
(k) dough	(I) snow	(m) toys	(n) behind weirdo			
(o) dirt	(p) shows	(q) mud	(r) microsoft			

(a) yes	(b) no		
(c) 1	(d) 2	(e) 3	(f) 4
(g) black	(h) white	(i) blue	(j) red
(k) pizza cutter	(I) ottoman has chrome finish	(m) white black turquoise	(n) silver
(o) chrome	(p) on surfboard in ocean	(q) red vehicle w lights on beyond dark vehicle car lenth back	(r) gravey



Q: Is the woman on the back of the bicycle pedaling?				
(a) yes	(b) no			
(c) 1	(d) 2	(e) 3	(f) 4	
(g) black	(h) white	(i) blue	(j) red	
(k) relaxed	(I) desk	(m) in snow	(n) marinara	
(o) tv show	(p) tarach	(q) shirt	(r) bunny rabit	

Q: Why is the v			
(a) yes			
(a) yes (c) 1	(f) 4		
(g) black	(h) white	(i) blue	(i) red
(k) It s raining	(I) fountain	(m) to block sun	(n) rain
(o) uncertain	(p) to stay dry	(q) orange juice expresso	(r) sunny



Q: Is the pictur	Q: Is the picture hanging straight?				
(a) yes	(b) no				
(c) 1	(d) 2	(e) 3	(f) 4		
(g) black	(h) white	(i) blue	(j) red		
(k) straight	(I) tooth brush	(m) blue green	(n) wrinkled		
(o) that it s on	(p) highway	(q) nope	(r) turkey cheese		

Q: How many cabinets are on the piece of furniture?				
(a) yes	(b) no			
(a) yes (c) 1	(d) 2	(e) 3	(f) 4	
(g) black	(h) white	(i) blue	(i) red	
(k) dumb &dumber	(I) chest	(m) herding competition		
(o) 5	(p) 0	(q) 10-speed	(r) ja8985	



Q: Is the man happy?				
(a) yes (c) 1 (g) black (k) unsure (o) sad	(b) no (d) 2 (h) white (l) butterflys (p) happy	(e) 3 (i) blue (m) sitting (q) sunsetting over water	(f) 4 (j) red (n) jeans (r) koi fish and lilypad	

Q: Is there an animal in the picture?				
(a) yes (c) 1 (g) black (k) 2 years (o) walked	(b) no (d) 2 (h) white (l) v (p) scared of dog	(e) 3 (i) blue (m) climbing onto sofa (q) is tree grown	(f) 4 (j) red (n) 0 (r) mouth	



Q: Which objects needs 2 people in order for it to work?			
(a) yes	(b) no		
(a) yes (c) 1	(d) 2	(e) 3	(f) 4
(g) black	(h) white	(i) blue	(i) red
(k) plants	(I) sitting	(m) seesaw	(n) her pants
(o) hands	(p) he s home	(q) bandsaw firehose	(r) 0

Q: What sport are they playing?				
(a) yes	(b) no			
(c) 1	(d) 2	(e) 3	(f) 4	
(g) black	(h) white	(i) blue	(j) red	
(k) soccer	(I) lacrosse	(m) no he is not	(n) sitting	
(o) frisbee	(p) football	(q) 0	(r) cycle	



(a) yes	(b) no		
(c) 1	(d) 2	(e) 3	(f) 4
(g) black	(h) white	(i) blue	(j) red
(k) 5	(I) getting hit	(m) 10	(n) sitting
(o) kababs	(p) trout	(q) 77	(r) scratching his
	-	-	forehead

Q: What type of ball is hiding behind the tree?				
(a) yes (c) 1 (g) black (k) sitting (o) acting	(b) no (d) 2 (h) white (l) earl gray (p) soccer	(e) 3 (i) blue (m) volleyball (q) ball hiding behind tree is big ball	(f) 4 (j) red (n) soccer ball (r) tennis	



Q: What is the woman reaching for?			
(a) yes	(b) no		
(c) 1	(d) 2	(e) 3	(f) 4
(g) black	(h) white	(i) blue	(j) red
(k) ties	(I) glass	(m) wine	(n) sitting
(o) question	(p) dish	(q) remote	(r) door handle

Q: Who is playing with the dog?				
(b) no				
(d) 2	(e) 3	(f) 4		
(h) white	(i) blue	(j) red		
(I) boy	(m) hopping bunny	(n) ball		
(p) sitting	(q) lilly pads	(r) man		
	(b) no (d) 2 (h) white (l) boy	(b) no (d) 2 (e) 3 (h) white (i) blue (l) boy (m) hopping bunny		

Fig. 20: Random examples of multiple-choice questions for numerous representative examples of the real and abstract scene dataset.

REFERENCES

- S. Antol, C. L. Zitnick, and D. Parikh. Zero-Shot Learning via Visual Abstraction. In *ECCV*, 2014. 2, 3, 10
- J. P. Bigham, C. Jayant, H. Ji, G. Little, A. Miller, R. C. Miller, R. Miller, A. Tatarowicz, B. White, S. White, and T. Yeh. VizWiz: Nearly Realtime Answers to Visual Questions. In User Interface Software and Technology, 2010. 1, 2,
- K. Bollacker, C. Evans, P. Paritosh, T. Sturge, and J. Taylor. Freebase: A Collaboratively Created Graph Database for Structuring Human Knowledge. In International Conference on Management of Data, 2008.
- A. Carlson, J. Betteridge, B. Kisiel, B. Settles, E. R. H. Jr., and T. M. Mitchell. Toward an Architecture for Never-Ending Language Learning. In AAAI, 2010. 2
- X. Chen, H. Fang, T.-Y. Lin, R. Vedantam, S. Gupta, P. Dollár, and C. L. Zitnick. Microsoft COCO Captions: Data Collection and Evaluation Server. arXiv preprint arXiv:1504.00325, 2015. 3 X. Chen, A. Shrivastava, and A. Gupta. NEIL: Extracting Visual
- Knowledge from Web Data. In ICCV, 2013. 2
- X. Chen and C. L. Zitnick. Mind's Eye: A Recurrent Visual Representation for Image Caption Generation. In CVPR, 2015. 1, 2
- G. Coppersmith and E. Kelly. Dynamic wordclouds and vennclouds for exploratory data analysis. In ACL Workshop on Interactive Language
- Learning and Visualization, 2014. 9
 J. Deng, A. C. Berg, and L. Fei-Fei. Hierarchical Semantic Indexing for Large Scale Image Retrieval. In CVPR, 2011. 2
- [10] J. Donahue, L. A. Hendricks, S. Guadarrama, M. Rohrbach, S. Venugopalan, K. Saenko, and T. Darrell. Long-term Recurrent Convolutional Networks for Visual Recognition and Description. In CVPR, 2015. 1, 2
- [11] D. Elliott and F. Keller. Comparing Automatic Evaluation Measures for Image Description. In *ACL*, 2014. 1
 [12] A. Fader, L. Zettlemoyer, and O. Etzioni. Paraphrase-Driven Learning
- for Open Question Answering. In ACL, 2013.
- A. Fader, L. Zettlemoyer, and O. Etzioni. Open Question Answering over Curated and Extracted Knowledge Bases. In International Conference
- on Knowledge Discovery and Data Mining, 2014. 2 [14] H. Fang, S. Gupta, F. N. Iandola, R. Srivastava, L. Deng, P. Dollár, J. Gao, X. He, M. Mitchell, J. C. Platt, C. L. Zitnick, and G. Zweig. From Captions to Visual Concepts and Back. In CVPR, 2015. 1, 2
- [15] A. Farhadi, M. Hejrati, A. Sadeghi, P. Young, C. Rashtchian, J. Hockenmaier, and D. Forsyth. Every Picture Tells a Story: Generating Sentences for Images. In ECCV, 2010. 2
- [16] D. Geman, S. Geman, N. Hallonquist, and L. Younes. A Visual Turing Test for Computer Vision Systems. In PNAS, 2014. 1,
- [17] J. Gordon and B. V. Durme. Reporting bias and knowledge extraction. In Proceedings of the 3rd Workshop on Knowledge Extraction, at CIKM *2013*, 2013. 9
- [18] S. Guadarrama, N. Krishnamoorthy, G. Malkarnenkar, S. Venugopalan, R. Mooney, T. Darrell, and K. Saenko. YouTube2Text: Recognizing and Describing Arbitrary Activities Using Semantic Hierarchies and Zero-
- Shot Recognition. In *ICCV*, December 2013. 2 [19] M. Hodosh, P. Young, and J. Hockenmaier. Framing Image Description as a Ranking Task: Data, Models and Evaluation Metrics. JAIR, 2013.
- [20] A. Karpathy and L. Fei-Fei. Deep Visual-Semantic Alignments for Generating Image Descriptions. In CVPR, 2015. 1, 2
 [21] S. Kazemzadeh, V. Ordonez, M. Matten, and T. L. Berg. ReferItGame:
- Referring to Objects in Photographs of Natural Scenes. In EMNLP,
- [22] R. Kiros, R. Salakhutdinov, and R. S. Zemel. Unifying Visual-Semantic Embeddings with Multimodal Neural Language Models. TACL, 2015.
- [23] C. Kong, D. Lin, M. Bansal, R. Urtasun, and S. Fidler. What Are You Talking About? Text-to-Image Coreference. In CVPR, 2014.
- [24] A. Krizhevsky, I. Sutskever, and G. E. Hinton. ImageNet Classification with Deep Convolutional Neural Networks. In NIPS, 2012. 2,
- [25] G. Kulkarni, V. Premraj, S. L. Sagnik Dhar and, Y. Choi, A. C. Berg, and T. L. Berg. Baby Talk: Understanding and Generating Simple Image Descriptions. In CVPR, 2011.
- [26] D. B. Lenat and R. V. Guha. Building Large Knowledge-Based Systems; Representation and Inference in the Cyc Project. Addison-Wesley
- Longman Publishing Co., Inc., 1989. 2
 [27] T.-Y. Lin, M. Maire, S. Belongie, J. Hays, P. Perona, D. Ramanan, P. Dollár, and C. L. Zitnick. Microsoft COCO: Common Objects in Context. In *ECCV*, 2014. 2, 3, 4, 12
- X. Lin and D. Parikh. Don't Just Listen, Use Your Imagination: Leveraging Visual Common Sense for Non-Visual Tasks. In CVPR, 2015. 1
- [29] H. Liu and P. Singh. ConceptNet — A Practical Commonsense Reasoning Tool-Kit. BT Technology Journal, 2004. 2
- [30] M. Malinowski and M. Fritz. A Multi-World Approach to Question

- Answering about Real-World Scenes based on Uncertain Input. In NIPS, 2014. 1,
- [31] J. Mao, W. Xu, Y. Yang, J. Wang, and A. L. Yuille. Explain Images with Multimodal Recurrent Neural Networks. CoRR, abs/1410.1090, 2014.
- [32] T. Mikolov, I. Sutskever, K. Chen, G. S. Corrado, and J. Dean. Distributed Representations of Words and Phrases and their Compositionality. In NIPS, 2013.
- [33] M. Mitchell, J. Dodge, A. Goyal, K. Yamaguchi, K. Stratos, X. Han, A. Mensch, A. Berg, T. L. Berg, and H. Daume III. Midge: Generating Image Descriptions From Computer Vision Detections. In ACL, 2012.
- [34] M. Mitchell, K. van Deemter, and E. Reiter. Attributes in visual reference. In PRE-CogSci. 2013. 9
- [35] M. Mitchell, K. Van Deemter, and E. Reiter. Generating Expressions that Refer to Visible Objects. In HLT-NAACL, 2013.
- [36] V. Ramanathan, A. Joulin, P. Liang, and L. Fei-Fei. Linking People with
- "Their" Names using Coreference Resolution. In ECCV, 2014. 2 [37] M. Richardson, C. J. Burges, and E. Renshaw. MCTest: A Challenge Dataset for the Open-Domain Machine Comprehension of Text. In EMNLP, 2013. 1,
- [38] M. Rohrbach, W. Qiu, I. Titov, S. Thater, M. Pinkal, and B. Schiele. Translating Video Content to Natural Language Descriptions. In ICCV, 2013. 2
- [39] K. Toutanova, D. Klein, C. D. Manning, and Y. Singer. Feature-rich partof-speech tagging with a cyclic dependency network. In ACL, 2003. 8
- [40] K. Tu, M. Meng, M. W. Lee, T. E. Choe, and S. C. Zhu. Joint Video and Text Parsing for Understanding Events and Answering Queries. IEEE MultiMedia, 2014. 1, 2
- [41] R. Vedantam, C. L. Zitnick, and D. Parikh. CIDEr: Consensus-based Image Description Evaluation. In CVPR, 2015. 1
- [42] O. Vinyals, A. Toshev, S. Bengio, and D. Erhan. Show and Tell: A Neural Image Caption Generator. In CVPR, 2015. 1, 2
- [43] J. Weston, A. Bordes, S. Chopra, and T. Mikolov. Towards AI-Complete Question Answering: A Set of Prerequisite Toy Tasks. CoRR, abs/1502.05698, 2015. 2
- [44] C. L. Zitnick and D. Parikh. Bringing Semantics Into Focus Using Visual Abstraction. In CVPR, 2013. 2,
- [45] C. L. Zitnick, D. Parikh, and L. Vanderwende. Learning the Visual Interpretation of Sentences. In ICCV, 2013. 2
- [46] C. L. Zitnick, R. Vedantam, and D. Parikh. Adopting Abstract Images for Semantic Scene Understanding. PAMI, 2015. 2, 3