Iterated altans and their properties

Nino Bašić^{*} Tomaž Pisanski[†]

April 30, 2015

Abstract

Recently a class of molecular graphs, called *altans*, became a focus of attention of several theoretical chemists and mathematicians. In this paper we study primary iterated altans and show, among other things, their connections with nanotubes and nanocaps. The question of classification of bipartite altans is also addressed. Using the results of Gutman we are able to enumerate Kekulé structures of several nanocaps of arbitrary length.

Keywords: altan, benzenoid, Kekulé structure, nanotube, nanocap.

Math. Subj. Class. (2010): 92E10, 05C90

1 Introduction

Altans were first introduced as special planar systems, obtained from benzenoids by attachment of a ring to all outer vertices of valence two [19, 26], in particular in connection with concentric decoupled nature of the ring currents (see papers by Zanasi et al. [25, 26] and also Mallion and Dickens [8, 9]). The graph-theoretical approach to ring current was initiated by Milan Randić in 1976 [31]. It was also studied by Gomes and Mallion [11]. Full description is provided for instance in [29, 30]. Moreover, see paper [10] by Patrick Fowler and Wendy Myrvold on 'The Anthracene Problem'.

Later altans were generalized by Ivan Gutman [18] to arbitrary graphs. We essentially follow Gutman's approach. Our point of departure is a *peripherally rooted graph*, i.e. an ordered pair (G, S) which consists of an arbitrary graph G and a cyclically ordered subset S of its vertices, called the *peripheral root*.

Let *n* denote the order of *G* and let *k* denote the cardinality of *S*. Assume that $V(G) = \{0, 1, \ldots, n-1\}$. The operation A(G, S) maps the pair (G, S) to a new pair (G_1, S_1) as follows: Let $S_0 = \{n, n+1, \ldots, n+k-1\}$ and $S_1 = \{n+k, n+k+1, \ldots, n+2k-1\}$. Let the vertex set of *G* be augmented by $S_0 \cup S_1$. Through the vertices $S_0 \cup S_1$, we construct a *peripheral* cycle graph *C* of length 2k in the cyclic order

 $(n, n+k, n+1, n+k+1, n+2, \dots, n+k-1, n+2k-1, n).$

^{*}Faculty of Mathematics and Physics, University of Ljubljana, Slovenia, e-mail: nino.basic@fmf.uni-lj.si

[†]FAMNIT, University of Primorska, Slovenia, e-mail: tomaz.pisanski@upr.si

Finally, we attach C to G by k edges between S and S_0 of the form $(s_i, n+i), 0 \le i < k$, where s_i is the *i*-th vertex of S. The vertices of C that have valence 2 in the final construction form are exactly the ones originating from S_1 and are the new peripheral root of the altan. The new peripheral root, S_1 , is ordered in the natural way.

Example 1. A bipartite graph may give rise to non-bipartite or bipartite altans. Let $G = C_6$ and S = (0, 1, 2, 3, 4, 5). Graph G and the non-bipartite A(G, S) are depicted in Figure 1.

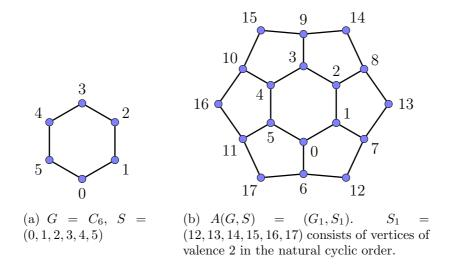


Figure 1: Altan of the benzene is not bipartite since A(G, S) contains pentagons.

Example 2. The altan of the graph G in Figure 2 is bipartite.

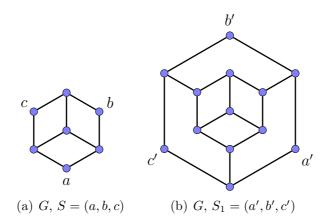


Figure 2: Since G is bipartite and all vertices of S belong to the same set of bipartition, A(G, S) is bipartite as well.

Note that the altan in Example 1 is non-bipartite while the one in Example 2 is bipartite. We can classify bipartite altans.

Theorem 3. Let (G, S) be a graph G with a peripheral root S. The altan A(G, S) is bipartite if and only if

- a) G is bipartite and
- b) members of S belong to the same bipartition set.

Proof. First, we will show that conditions a) and b) imply that $A(G, S) = (G_1, S_1)$ is bipartite. Let G be bipartite and let us colour its vertices black and white. We may assume that S has all of its vertices coloured black. Their adjacent vertices, S_0 , can be coloured white. This can be further extended, by colouring S_1 black, to a proper black and white vertex colouring of G_1 . Hence G_1 is bipartite. Furthermore, (G_1, S_1) also satisfies the conditions a) and b) of the Theorem.

Now we will show the vice versa. Let A(G, S) be bipartite. Graph G is a subgraph of G_1 , so it is bipartite as well. If G is bipartite but not all vertices of S are coloured with the same colour, then two consecutive vertices of S, say u and v, would be coloured differently. Recall that vertices of S are cyclically ordered. Hence there is a u, v-path in G of odd length. By attaching the cycle C to G to form A(G, S) it is possible to connect u to v by a path of length 4. This means there is a cycle of odd length in graph G_1 , a contradiction.

From the definition of the altan operation it follows that we may repeat it several times. Let $A^n(G,S)$ denote the *n*-th altan of (G,S), i.e. $\underbrace{A(A(\cdots A(G,S)\cdots))}_n$. We obtain the

following consequence of Theorem 3.

Corollary 4. Let (G, S) be a graph with peripheral root S and let $n \ge 1$ be an arbitrary integer. $A^n(G, S)$ is bipartite if and only if (G, S) satisfies the conditions of Theorem 3.

Proof. It follows by induction. The basis of induction is given by Theorem 3. \Box

2 Altans of benzenoid systems

Let B be a finite benzenoid system. The altan of B is assumed to have the cyclically ordered peripheral vertices, S, of valence 2. Their order is obtained by traversing B along its perimeter.

Theorem 5. For any finite benzenoid B its altan A(B) is non-bipartite.

Proof. By [20] each finite benzenoid has two consecutive peripheral vertices of valence 2, say u and v. Both vertices u and v are attached to the outer cycle C of A(B) to vertices u' and v' respectively that are two-apart in C. Let w' be the vertex on C adjacent to both u' and v'. Vertices uvv'w'u' form a cycle of length 5. Altan A(B) is not bipartite.

Note that the result follows also from Theorem 1. Although B is bipartite, the corresponding peripheral root S is not all coloured with the same color.

For a bipartite graph G and a peripheral root S we may define partition S_b and S_w with black and white coloured sets. For a connected G the partition is unique. We can consider two bipartite altans $A(G, S_b)$ and $A(G, S_w)$. In case of benzenoids the definition is natural and the bipartite altans are determined by the benzenoid itself.

Example 6. Black and white altans may be isomorphic (see Figures 3 and 4) or not (see Figure 5.)

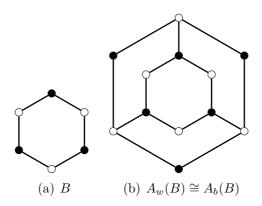


Figure 3: Black and white altans are isomorphic: $A_w(B) \cong A_b(B)$.

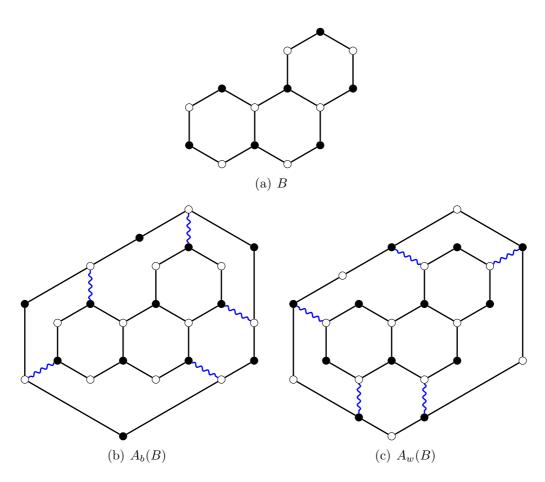


Figure 4: Black and white altans are isomorphic, $A_b(B) \cong A_w(B)$, but come with different orientation.

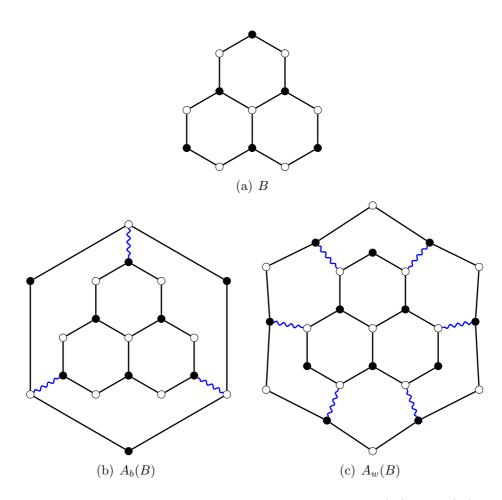


Figure 5: Black and white non-isomorphic altans $A_b(B) \ncong A_w(B)$.

Proposition 7. If G is bipartite, then both $A(G, S_b)$ and $A(G, S_w)$ satisfy conditions of Theorem 3.

Proof. Since all vertices of S_b are coloured black and all vertices of S_w are coloured white, Theorem 3 applies to both black and white altans and the conclusion follows in each case.

In [18, 19] it was shown that A(G, S) has twice the number of Kekulé structures as G. We note that this number is independent of the order in which we choose the vertices of S. It is even independent of the choice of S itself. It is not hard to see that $A^n(G)$ at some point becomes similar to a hexagonal nanotube with the original graph G as part of the cap. The structure of the periphery of $A^n(G, S)$ is composed of a ring of k hexagons where k = |S|. Here we give the answers to the question of which benzenoids B or more general fullerene patches will give rise to a capped nanotube $A^n(B)$.

There is a special class of benzenoids, called convex benzenoids [4]. It can be defined in several equivalent ways. Each benzenoid B is uniquely determined by its boundary-edges code b(B) [21], see also [23], which in turn gives the distances between any two boundary vertices of valence 3. By definition the benzene is assigned the code 6.

Definition 8. A benzenoid B is convex if and only if its boundary-edges code b(B) does not contain symbol 1.

Example 9. The distinction between convex and non-convex benzenoids is visible from their boundary-edges codes. For instance, the boundary-edges code 24334 of the benzenoid on Figure 6(a) is 24334 and does not contain 1. Therefore the benzenoid is convex while the boundary-edges code for the benzenoid in Figure 6(b) is 144144, containing a 1. Hence the benzenoid itself is non-convex. See Figure 6.

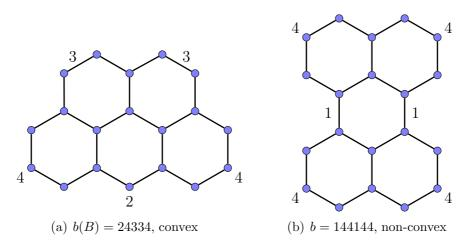


Figure 6: The distinction between convex and non-convex benzenoids is visible from their boundary-edges code.

3 Altans of fullerene- and other patches

Now we generalize benzenoids to more general planar systems that we call patches. Our definition is more general than the definition of Jack Graver and his co-authors [2, 12,

13, 14, 15, 16]. Each patch has a unique boundary-edges code, however unlike benzenoids that are uniquely determined by their boundary-edges codes, the same boundary-edges code may belong to more than one patch or even to a fullerene patch (as defined below).

Definition 10. A patch Π is either a cycle or a 3-valent 2-connected plane (multi)graph with a distinguished outer face whose edges may be arbitrarily subdivided.

In the following example we depict some benzenoids as patches arising from plane cubic graphs.

Example 11. Some plane cubic 2-connected graphs may be expanded to benzenoids; see Figure 7.

Example 12. The graph in Figure 8 does not give rise to any patch.

Clearly a patch is a proper generalization of a benzenoid.

Definition 13. A patch Φ with interior faces pentagons and hexagons is called a fullerene patch.

The above definition coincides with the definition of Graver et al. [13, 14].

Definition 14. A patch Φ with interior faces hexagons is called a helicene patch.

Proposition 15. The class of helicene patches and helicenes coincide.

Proof. It follows directly from the definitions.

In particular this means that the following is true:

Proposition 16. Each benzenoid is a helicene patch but there are helicene patches that are not benzenoids.

Proof. The implication follows directly from the definition. It is not an equivalence, since each proper helicene such as the one from Figure 9 is a counter-example to the converse.

For a patch Π , the altan of the patch, $A(\Pi)$, is clearly defined, i.e. its peripheral root contains cyclically ordered vertices of valence 2 on the perimeter.

Proposition 17. If Π is a patch with k vertices of valence 2, then $A(\Pi)$ is a patch with k vertices of valence 2 and boundary-edges code 2^k . Furthermore, the faces of Π are augmented by a ring of k faces to form the internal faces of $A(\Pi)$.

Proof. This follows directly from the definition of altans.

A (k, 1)-nanotube is a ring of k hexagons. We may view is as the black altan of a cycle on 2k vertices: $A_b(C_{2k})$. If we glue s such rings one on top of the other we obtain a (k, s)-nanotube.

Corollary 18. If Π is a patch with boundary code 2^k then the ring of faces attached to Π when forming $A(\Pi)$ is a (k, 1)-nanotube.

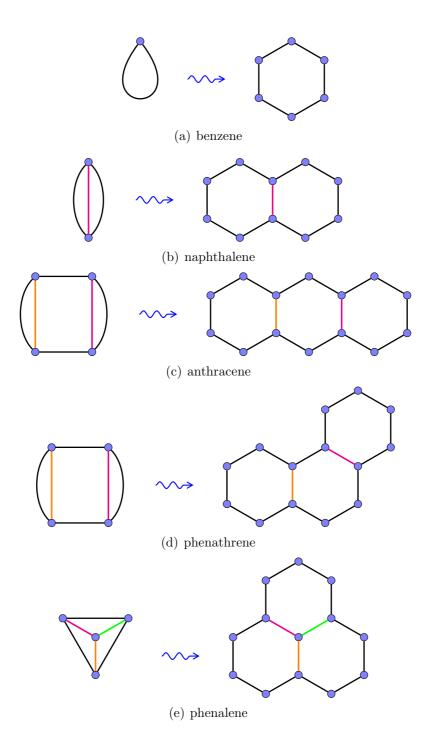


Figure 7: Smallest benzenoids as patches. Benzene is obtained from a loop and the rest are obtained from plane cubic 2-connected graphs.

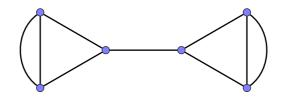


Figure 8: A plane cubic graph that is not 2-connected does not have a boundary cycle and is therefore not able to produce any patch.

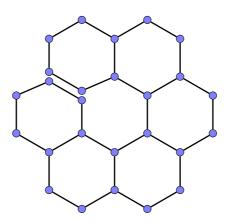


Figure 9: Not all patches with internal 6-cycles are benzenes. The patch in this figure is a helicene.

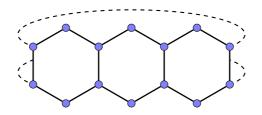


Figure 10: (k, 1)-nanotube

Corollary 19. Let Π be an arbitrary patch with k vertices of valence 2. The iterated altan $A^n(\Pi)$ is composed of $A(\Pi)$ to which a (k, n - 1)-nanotube is attached.

Proof. It follows easily by induction.

Definition 20. A patch Π is convex if its boundary-edges code contains no 1.

Proposition 21. Let Π be a patch. The ring of new faces of $A(\Pi)$ contains only faces of length ≥ 5 and $A(\Pi)$ is convex.

Proof. Each vertex of valence 2 on the peripheral cycle is adjacent to two vertices of valence 3. Therefore each new face of $A(\Pi)$ contains at least 3 peripheral vertices. It must contain at least two old vertices. Actually it will contain two consecutive old vertices if and only if they were adjacent boundary vertices of valence 2 of Π . By definition $A(\Pi)$ is convex by Proposition 17.

Proposition 22. Let Π be a patch. The ring of new faces of $A(\Pi)$ contains only faces of length 5 or 6 if and only if Π is convex.

Proof. The pentagons are covered already in the prof of previous Proposition. A face of length > 6 appears if and only if the boundary edges code contains one or more consecutive 1s.

Theorem 23. A benzenoid B will give rise to a fullerene nano-tube if and only if it is convex.

Proof. It follows by induction from Proposition 22.

Theorem 24. If Π is a convex fullerene patch with p pentagons and boundary-edges code: $b(\Pi) = (2 + a_1)(2 + a_2) \dots (2 + a_k), a_i \ge 0, d = a_1 + a_2 + \dots + a_k$. Then d + p = 6 and $A(\Pi)$ is a fullerene patch with edges boundary code 2^k and 6 pentagons.

Proof. This result may be viewed as a consequence of the fact that a nanotube may be capped only by a fullerene patch having 6 pentagons. All action takes place at the initial step passing from Π to $A(\Pi)$ since the width of the tube cones not change after eventual iterated applications of altan operation.

4 Kekulé structures of iterated altans

We have seen that $A^n(G)$ behaves essentially like a capped nanotube. In the first step from G to A(G) all irregularities happen. After that each $A^{n+1}(G)$ is obtained from $A^n(G)$ by attaching a ring of hexagons to its periphery.

Gutman [18] proved the following:

Lemma 25 (Gutman, 2014). Let G be a graph having K = K(G) Kekulé structures. Then any of its altans A(G) has 2K i.e. twice the number of Kekulé structures.

We may apply it to the iterated altans:

Theorem 26. The number of Kekulé structures in the n-th iterated altan of G is $2^n K(G)$.

Proof. From Gutman's Lemma by induction.

This result has many interesting consequences. The first one is confirmation of the result of Sachs et al. [32] that the number of Kekulé structures of a (k, s)-nanotube is independent of k and is equal to 2^{s+1} . More generally we may compute the number of Kekulé structures of any patch extended by a nanotube.

Corollary 27. Let Π be a patch then $K(A^n(\Pi)) = 2^n K(\Pi)$.

In particular this means that a nanotube capped by six pentagons (half of a dodecahedron) has no Kekulé structures, while the nanotube capped by half of the buckyball and its 11 Kekulé structures gives rise to the total of 11×2^n Kekulé structures. We should mention that our nanotubes correspond to a very special *untwisted* case of much more general nanotubes, alias *tubules* considered in the 73 page paper [32].

Acknowledgements: The authors would like to thank Patrick W. Fowler, Jack Graver and Milan Randić for useful conversation in preparation of this paper. Research supported in part by the ARRS Grant P1-0294. This material is based upon work supported by the Air Force Office of Scientific Research, Air Force Materiel Command, USAF under Award No. FA9550-14-1-0096.

References

 G. Brinkmann, O. Delgado-Friedrichs, and U. von Nathusius, Numbers of faces and boundary encodings of patches, Graphs and Discovery, DIMACS Ser. Discrete Math. Theoret. Comput. Sci., vol. 69, Amer. Math. Soc., 2005, pp. 27–38.

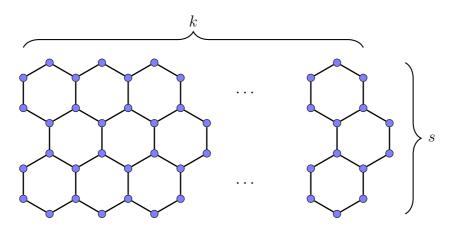


Figure 11: (k, s)-nanotube

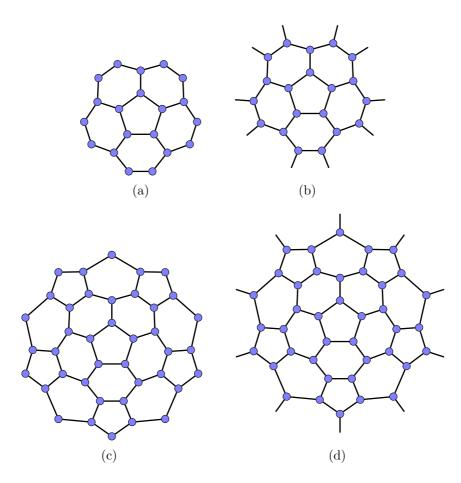


Figure 12: A cap Π with a single pentagon (see (a), (b)) that turns into a bucky-ball dome $A(\Pi)$ with six pentagons (see (c), (d)) after the first altan and to a longer capped nanotube after any additional altan operation.

- G. Brinkmann, J. E. Graver, and C. Justus, Numbers of faces in disordered patches, J. Math. Chem. 45 (2009), no. 2, 263–278.
- [3] R. Cruz, H. Giraldo, and J. Rada, Extremal Values of Vertex-Degree Topological Indices Over Hexagonal Systems, MATCH Commun. Math. Comput. Chem. 70 (2013), no. 2, 501–512.
- [4] R. Cruz, I. Gutman, and J. Rada, Convex hexagonal systems and their topological indices, MATCH Commun. Math. Comput. Chem. 68 (2012), no. 1, 97–108.
- [5] R. Cruz, I. Gutman, and J. Rada, On benzenoid systems with a minimal number of inlets, Serb. Chem. Soc. 78 (2013), no. 9, 1351–1357.
- [6] S. J. Cyvin, J. Brunvoll, and B. N. Cyvin, *Theory of coronoid hydrocarbons*, Lecture Notes in Chemistry, vol. 54, Springer-Verlag, 1991.
- [7] S. J. Cyvin and I. Gutman, Kekulé structures in benzenoid hydrocarbons, Lecture Notes in Chemistry, vol. 48, Springer-Verlag, 1988.
- [8] T. K. Dickens and R. B. Mallion, pi-electron ring-currents and bond-currents in some conjugated altan-structures, J. Phys. Chem. A 118 (2014), no. 20, 3688–3697.
- [9] T. K. Dickens and R. B. Mallion, Topological Huckel-London-Pople-McWeeny ring currents and bond currents in altan-corannulene and altan-coronene, J. Phys. Chem. A 118 (2014), no. 5, 933–939.
- [10] P. W. Fowler and W. Myrvold, The "anthracene problem": Closed-form conjugatedcircuit models of ring currents in linear polyacenes, J. Phys. Chem. A 115 (2011), no. 45, 13191–13200.
- [11] J. A. N. F. Gomes and R. B. Mallion, A quasi-topological method for the calculation of relative 'ring current' intensities in polycyclic, conjugated hydrocarbons, Rev. Port. Quim. 21 (1979), 82–89.
- [12] J. E. Graver, The (m, k)-patch Boundary Code Problem, MATCH Commun. Math. Comput. Chem. 48 (2003), 189–196.
- [13] J. E. Graver, C. Graves, and S. J. Graves, *Fullerene patches II*, Ars Math. Contemp. 7 (2014), no. 2, 405–421.
- [14] J. E. Graver and C. M. Graves, *Fullerene patches I*, Ars Math. Contemp. 3 (2010), no. 1, 109–120.
- [15] C. Graves and S. J. Graves, Counting symmetric and near-symmetric fullerene patches, J. Math. Chem. 52 (2014), no. 9, 2423–2441.
- [16] C. Graves and J. McLoud-Mann, Side lengths of pseudoconvex fullerene patches, Ars Math. Contemp. 5 (2012), no. 2, 291–302.
- [17] X. Guo, P. Hansen, and M. Zheng, Boundary uniqueness of fusenes, Disc. Appl. Math. 118 (2002), no. 3, 209–222.

- [18] I. Gutman, Altan derivatives of a graph, Iranian J. Math. Chem. 5 (2014), 85–90.
- [19] I. Gutman, Topological properties of altan-benzenoid hydrocarbons, Serb. Chem. Soc. 79 (2014), no. 12, 1515–1521.
- [20] I. Gutman and S. J. Cyvin, Introduction to the theory of benzenoid hydrocarbons, Springer-Verlag, 1989.
- [21] P. Hansen, C. Lebatteux, and M. Zheng, *The boundary-edges code for polyhexes*, J. Mol. Struct. (Theochem) **363** (1996), no. 2, 237–247.
- [22] W. C. Herndon and A. J. Bruce, *Perimeter code for benzenoid aromatic hydrocarbons*, Graph Theory and Topology in Chemistry, Studies in physical and theoretical chemistry, vol. 51, 1987, pp. 491–513.
- [23] J. Kovič, T. Pisanski, A. T. Balaban, and P. W. Fowler, On symmetries of benzenoid systems, MATCH Commun. Math. Comput. Chem. 72 (2014), no. 1, 3–26.
- [24] I. Lukovits, A. Graovac, E. Kalman, G. Kaptay, P. Nagy, S. Nikolić, J. Sytchev, and N. Trinajstić, *Nanotubes: Number of Kekulé structures and aromaticity*, J. Chem. Inf. Comput. Sci. 43 (2003), no. 2, 609–614.
- [25] G. Monaco, M. Memoli, and R. Zanasi, Additivity of current density patterns in altan-molecules, J. Phys. Org. Chem. 26 (2013), no. 2, 109–114.
- [26] G. Monaco and R. Zanasi, On the additivity of current density in polycyclic aromatic hydrocarbons, J. Chem. Phys. 131 (2009), no. 4.
- [27] J. Rada, R. Cruz, and I. Gutman, Vertex-degree-based topological indices of catacondensed hexagonal systems, Chem. Phys. Lett. 572 (2013), 154–157.
- [28] J. Rada, R. Cruz, and I. Gutman, Benzenoid Systems with Extremal Vertex-Degree-Based Topological Indices, MATCH Commun. Math. Comput. Chem. 72 (2014), no. 1, 125–136.
- [29] M. Randić, Aromaticity of polycyclic conjugated hydrocarbons, Chem. Rev. 103 (2003), no. 9, 3449–3605.
- [30] M. Randić, Graph theoretical approach to pi-electron currents in polycyclic conjugated hydrocarbons, Chem. Phys. Lett. 500 (2010), no. 1–3, 123–127.
- [31] M. Randić, Conjugated circuits and resonance energies of benzenoid hydrocarbons, Chem. Phys. Lett. 38 (1976), no. 1, 68–70.
- [32] H. Sachs, P. Hansen, and M. L. Zheng, *Kekulé count in tubular hydrocarbons*, MATCH Commun. Math. Comput. Chem. (1996), no. 33, 169–241.