Control of Homodirectional and General Heterodirectional Linear Coupled Hyperbolic PDEs

Long Hu, Florent Di Meglio, Rafael Vazquez, Miroslav Krstic

Abstract

Research on stabilization of coupled hyperbolic PDEs has been dominated by the focus on pairs of counter-convecting ("heterodirectional") transport PDEs with distributed local coupling and with controls at one or both boundaries. A recent extension allows stabilization using only one control for a system containing an arbitrary number of coupled transport PDEs that convect at different speeds against the direction of the PDE whose boundary is actuated. In this paper we present a solution to the fully general case, in which the number of PDEs in either direction is arbitrary, and where actuation is applied on only one boundary (to all the PDEs that convect downstream from that boundary). To solve this general problem, we solve, as a special case, the problem of control of coupled "homodirectional" hyperbolic linear PDEs, where multiple transport PDEs convect in the same direction with arbitrary local coupling. Our approach is based on PDE backstepping and yields solutions to stabilization, by both full-state and observer-based output feedback, trajectory planning, and trajectory tracking problems.

L. Hu is with Sorbonne Universités, UPMC Univ Paris 06, UMR 7598, Laboratoire Jacques-Louis Lions, F-75005, Paris, France. School of Mathematical Sciences, Fudan University, Shanghai 200433, China. E-mail: hu@ann.jussieu.fr, hul10@fudan.edu.cn. This author was supported by the China Scholarship Council for Ph.D. study at UPMC (No. 201306100081) and was partially supported by ERC advanced grant 266907 (CPDENL) of the 7th Research Framework Programme (FP7).

F. Di Meglio is with MINES ParisTech, PSL Research University, CAS - Centre automatique et systèmes, 60 bd St Michel, 75006 Paris, France. florent.di_megliomines-paristech.fr

Rafael Vazquez is with the Department of Aerospace Engineering, Universidad de Sevilla, Camino de los Descubrimiento s.n., 41092 Sevilla, Spain. rvazquez1@us.es

M. Krstic is with the Department of Mechanical and Aerospace Engineering, University of California San Diego, La Jolla, CA 92093-0411, USA. krstic@ucsd.edu

I. INTRODUCTION

a) Background: Coupled first-order linear hyperbolic systems, typically formulated on a 1-D spatial domain normalized to the interval (0, 1), are common in modeling of traffic flow [2], heat exchangers [26], open channel flow [6], [9] or multiphase flow [10], [14], [15].

Research on stabilization of such PDEs has been dominated by the focus on pairs of counterconvecting transport PDEs with distributed local coupling. In [7] a first solution allowing actuation on only one boundary and permitting coupling coefficients of arbitrary size was presented. A recent extension [12] by three of the authors of the present paper allows stabilization using only one control for a system containing an arbitrary number of coupled transport PDEs that convect at different speeds against the direction of the PDE whose boundary is actuated.

In this paper we present a solution to the fully general case of coupled hyperbolic PDEs. We divide such PDE systems into two categories:

- *homodirectional* systems of *m* transport PDEs, for which all the *m* transport velocities have the same signs, i.e., all of the PDEs convect in the same direction. Because of the finite length of the spatial domain, these are inherently stable but the coupling between states can cause undesirable transient behaviors and the trajectory planning problem is non-trivial.
- *heterodirectional* systems of *n* + *m* transport PDEs, for which there exist at least two transport velocities with opposite signs, i.e., where *m* PDEs convect in one direction and *n* PDEs convect in the opposite direction. The coupling between states traveling in opposite directions may cause instability.

In this paper we present control designs for the fully general case of coupled heterodirectional hyperbolic PDEs, allowing the numbers m and n of PDEs in either direction to be arbitrary, and with actuation applied on only one boundary (to all the m PDEs that convect downstream from that boundary). To solve this general problem, we solve, as a special case, the heretofore unsolved problem of control of coupled homodirectional hyperbolic linear PDEs, where multiple transport PDEs convect in the same direction, have possibly distinct speeds, and arbitrary local coupling.

Our approach is based on PDE backstepping and yields solutions to stabilization, by both fullstate and observer-based output feedback, trajectory planning, and trajectory tracking problems.

b) Literature: Controllability of hyperbolic systems has first been investigated using explicit computation of the solution along the characteristic curves in the framework of C^1 norm [16],

[21], [23]. Later, the so-called Control Lyapunov Functions methods emerged, enabling the design of dissipative boundary conditions for nonlinear hyperbolic systems in the context of both C^1 norm and H^2 norm [4], [5], [8]. Further, using Lyapunov functions method, sufficient boundary conditions for the exponential stability of linear [13] or nonlinear [17], [18] hyperbolic systems of balance laws have been derived. All of these results impose restrictions on the magnitude of the coupling coefficients, which are responsible for potential instabilities.

In [7], a full-state feedback control law, with actuation only on one end of the domain, which achieves H^2 exponential stability of closed-loop 2–state heterodirectional linear and quasilinear hyperbolic systems is derived using a backstepping method. With a similar backstepping transformation, an output-feedback controller is designed in [12] for heterodirectional systems with m = 1 (controlled) negative velocity and n (arbitrary) positive ones. These results hold regardless of the (bounded) magnitude of the coupling coefficients. Unfortunately, the method presented in [7], [12] can not be extended to the case m > 1.

c) Contribution: The first step towards this paper's general solution for m > 1 was presented (but not published as a paper) in [24] for m = 2 and n = 0. In conference paper [20], an extension to m = 2 and n = 1 is achieved.

The contribution of this article is two-fold. For (n + m)-state heterodirectional systems, we derive a stabilizing boundary feedback law that ensures finite-time convergence of all the states to zero. For homodirectional systems (for which stability is not an issue), we design a boundary control law ensuring tracking of a given reference trajectory at the uncontrolled boundary.

Both designs rely on the backstepping approach. A particular choice of the target system, featuring a cascade structure similar to [7, Section 3.5], enables the use of a classical Volterra integral transformation. Well-posedness of the system of kernel equations, which is the main technical challenge of this paper, is proved by a method of successive approximations using a novel recursive bound.

In the case of heterodirectional systems, the approach yields a full-state feedback law that would necessitate full distributed measurements to be implemented, which is not realistic in practice. For this reason, we derive an observer relying on measurements of the states at a single boundary (the anti-controlled one). Along with the full-state feedback law, this yields an output feedback controller amenable to implementation.

d) Organization: In Section II we introduce the model equations. In Section III we present the stabilization result for heterodirectional systems: the target system is presented in Section III-A while the backstepping transformation is derived in Section III-B. The design is summarized in Section III-C. In Section IV we present the boundary observer design. In Section V we present the motion planning result for homodirectional systems. Section VI contains the main technical difficulty of the paper, i.e. the proof of well-posedness of the backstepping transformation. We conclude in Section VII by discussing open problems.

II. System description

We consider the following general linear hyperbolic system

$$u_t(t, x) + \Lambda^+ u_x(t, x) = \Sigma^{++} u(t, x) + \Sigma^{+-} v(t, x)$$
(1)

$$v_t(t,x) - \Lambda^{-} v_x(t,x) = \Sigma^{-+} u(t,x) + \Sigma^{--} v(t,x)$$
(2)

with the following boundary conditions

$$u(t,0) = Q_0 v(t,0), \qquad v(t,1) = R_1 u(t,1) + U(t)$$
(3)

where

$$u = \begin{pmatrix} u_1 & \cdots & u_n \end{pmatrix}^T, \qquad \qquad v = \begin{pmatrix} v_1 & \cdots & v_m \end{pmatrix}^T$$
(4)

$$\Lambda^{+} = \begin{pmatrix} \lambda_{1} & 0 \\ & \ddots & \\ 0 & \lambda_{n} \end{pmatrix}, \qquad \qquad \Lambda^{-} = \begin{pmatrix} \mu_{1} & 0 \\ & \ddots & \\ 0 & \mu_{m} \end{pmatrix}$$
(5)

with

$$-\mu_1 < \dots < -\mu_m < 0 < \lambda_1 \le \dots \le \lambda_n \tag{6}$$

and

$$\Sigma^{++} = \left\{ \sigma_{ij}^{++} \right\}_{1 \le i \le n, 1 \le j \le n}, \qquad \Sigma^{+-} = \left\{ \sigma_{ij}^{+-} \right\}_{1 \le i \le n, 1 \le j \le m}, \tag{7}$$

$$\Sigma^{-+} = \left\{ \sigma_{ij}^{-+} \right\}_{1 \le i \le m, 1 \le j \le n}, \qquad \Sigma^{--} = \left\{ \sigma_{ij}^{--} \right\}_{1 \le i \le m, 1 \le j \le m}$$
(8)

$$Q_0 = \left\{q_{ij}\right\}_{1 \le i \le n, 1 \le j \le m}, \qquad \qquad R_1 = \left\{\rho_{ij}\right\}_{1 \le i \le m, 1 \le j \le n}, \qquad (9)$$

$$U(t) = \begin{pmatrix} U_1(t) & \cdots & U_m(t) \end{pmatrix}^{t}$$
(10)

Remark 1: We consider here constant coupling coefficients and transport velocities for the sake of readability. The method straightforwardly extends to spatially varying coefficients, with more involved technical developments.

Besides, we also make the following assumption without loss of generality

$$\forall j = 1, ..., m \qquad \qquad \sigma_{jj}^{--} = 0, \tag{11}$$

i.e. there are no (internal) diagonal coupling terms for *v*-system. Such coupling terms can be removed using a change of coordinates as presented in, e.g., [7] and [20]. This yields spatially-varying coupling terms, which is not an issue in the light of Remark 1.

Remark 2: If two or more states have the same transport speeds (i.e. $\mu_i = \mu_j$ for some $i \neq j$) we refer to those states as *isotachic*. This case was intentionally avoided in (6). To deal with isotachic states, we consider the change of coordinates $\bar{v}(t, x) = A(x)v(t, x)$. The matrix A(x) is a block-diagonal matrix, with $A_{ii} = 1$ if $\mu_i \neq \mu_j$ for $j \neq i$. If there is a set of n_i isotachic states (i.e. there is *i* such that $\mu_j = \mu_i$ for $j = i + 1, ..., i + n_i - 1$, then there is in A(x) a corresponding block B(x) of dimension $n_i \times n_i$ in A(x). Each of these B(x) is computed independently for each isotachic set of states. If we call Σ_{iso} the matrix of coupling coefficients among these isotachic states (i.e. with coefficients σ_{jk}^{--} for $j, k = i, i + 1, ..., i + n_i - 1$), then B(x) is computed from the initial value problem $B(x) = 1/\mu_i B(x) \Sigma_{iso}$, $B(0) = I_{n_i \times n_i}$. It is easy to see that this transformation is invertible, since one can define a matrix C(x) from $C(x) = 1/\mu_i \Sigma_{iso} B(x)$, $C(0) = I_{n_i \times n_i}$. One has that C(x) is the inverse of B(x) as $B(0)C(0) = I_{n_i \times n_i}$ and $\frac{d}{dx}B(x)C(x) = 0$. Applying this invertible transformation eliminates the coupling coefficients between isotachic states, but results in some spatially-varying coupling terms, which is not an issue as explained in Remark 1.

III. STABILIZATION OF HETERODIRECTIONAL SYSTEMS

In this section, we derive a stabilizing feedback law for the general (n + m)-state system. Notice that this is interesting only in the case $n \neq 0$, since instability arises from coupling between states traveling in opposite directions. Following the backstepping approach, we seek to map system (1)–(3) to a target system with desirable stability properties using an invertible Volterra transformation.

A. Target system

1) Target system design: We map system (1)-(3) to the following target system

$$\alpha_t(t,x) + \Lambda^+ \alpha_x(t,x) = \Sigma^{++} \alpha(t,x) + \Sigma^{+-} \beta(t,x)$$

+
$$\int_0^x C^+(x,\xi) \alpha(\xi) d\xi + \int_0^x C^-(x,\xi) \beta(\xi) d\xi$$
(12)

$$\beta_t(t,x) - \Lambda^- \beta_x(t,x) = G(x)\beta(0) \tag{13}$$

with the following boundary conditions

$$\alpha(t,0) = Q_0 \beta(t,0), \qquad \beta(t,1) = 0 \tag{14}$$

where C^+ and C^- are L^{∞} matrix functions on the domain

$$\mathcal{T} = \{0 \le \xi \le x \le 1\},\tag{15}$$

while $G \in L^{\infty}(0, 1)$ is a lower triangular matrix with the following structures

$$G(x) = \begin{pmatrix} 0 & \cdots & \cdots & 0 \\ g_{2,1}(x) & \ddots & \ddots & \vdots \\ \vdots & \ddots & \ddots & \vdots \\ g_{m,1}(x) & \cdots & g_{m,m-1}(x) & 0 \end{pmatrix}.$$
 (16)

The coefficients of C^+ , C^- and G will be determined in section III-B.

2) *Stability of the target system:* The following lemma assess the finite-time stability of the target system.

Lemma 3.1: Consider system (12),(13) with boundary conditions (14). Its zero equilibrium is reached in finite time $t = t_F$, where

$$t_F := \frac{1}{\lambda_1} + \sum_{j=1}^m \frac{1}{\mu_j}.$$
 (17)

Proof: Noting (13)-(14) and (16), we find that the β -system is in fact a cascade system, which allows us to explicitly solve it by recursion as follows. The explicit solution of β_1 is given by

$$\beta_{1}(t,x) = \begin{cases} \beta_{1}(0,x+\mu_{1}t) & \text{if } t < \frac{1-x}{\mu_{1}}, \\ 0 & \text{if } t \ge \frac{1-x}{\mu_{1}}. \end{cases}$$
(18)

Notice in particular that β_1 is identically zero for $t \ge \mu_1^{-1}$. From the time $t \ge \mu_1^{-1}$ on, we have that $\beta_2(t, x)$ satisfies the following equation

$$\beta_{2t}(t,x) - \mu_2 \beta_{2x}(t,x) = 0.$$
⁽¹⁹⁾

Similarly, by expressing the solution along the characteristic lines, one obtains that

$$\beta_2(t,x) \equiv 0 \quad \forall t \ge \mu_1^{-1} + \mu_2^{-1}.$$
 (20)

Thus, by mathematical induction, one can easily get that β_j ($j = 1, \dots, m$) vanishes after

$$t = \sum_{k=1}^{j} \frac{1}{\mu_k}.$$
 (21)

This yields that

$$\beta(t,x) \equiv 0, \quad t > \sum_{j=1}^{m} \frac{1}{\mu_j}.$$
(22)

When $t > \sum_{j=1}^{m} \frac{1}{\mu_j}$, the α -system becomes

$$\alpha_t(t,x) + \Lambda^+ \alpha_x(t,x) = \Sigma^{++} \alpha(t,x) + \int_0^x C^+(x,\xi) \alpha(\xi) d\xi$$
(23)

with the boundary conditions

$$\alpha(t,0) = 0. \tag{24}$$

Since there are no zero transport velocities for the α -system (see (6)), we may change the status of *t* and *x*, and Equations (23) can be rewritten as

$$\alpha_x(t,x) + (\Lambda^+)^{-1} \alpha_t(t,x) = (\Lambda^+)^{-1} \Sigma^{++} \alpha(t,x) + \int_0^x (\Lambda^+)^{-1} C^+(x,\xi) \alpha(\xi) d\xi$$
(25)

with the initial condition (24). Then by the uniqueness of the system (24),(25), and noting the order of the transport speeds of the α -system (see (6)), this yields that α identically vanishes for

$$t \ge \frac{1}{\lambda_1} + \sum_{j=1}^m \frac{1}{\mu_j} \tag{26}$$

This concludes the proof.

B. Backstepping transformation

To map system (1)–(3) to the target system (12)–(14), we consider the following backstepping (Volterra) transformation

$$\alpha(t, x) = u(t, x) \tag{27}$$

$$\beta(t,x) = v(t,x) - \int_0^x \left[K(x,\xi)u(\xi) + L(x,\xi)v(\xi) \right] d\xi$$
(28)

where the kernels to be determined *K* and *L* are defined on the triangular domain \mathcal{T} . Deriving (28) with respect to space and time, plugging into the target system equations and noticing that $\beta(t, 0) \equiv v(t, 0)$ yields the following system of kernel equations

$$0 = K(x, x)\Lambda^{+} + \Lambda^{-}K(x, x) + \Sigma^{-+}$$
(29)

$$0 = \Lambda^{-} L(x, x) - L(x, x)\Lambda^{-} + \Sigma^{--}$$
(30)

$$0 = K(x, 0)\Lambda^{+}Q_{0} + G(x) - L(x, 0)\Lambda^{-}$$
(31)

$$0 = \Lambda^{-} K_{x}(x,\xi) - K_{\xi}(x,\xi)\Lambda^{+} - K(x,\xi)\Sigma^{++} - L(x,\xi)\Sigma^{-+}$$
(32)

$$0 = \Lambda^{-} L_{x}(x,\xi) + L_{\xi}(x,\xi)\Lambda^{-} - L(x,\xi)\Sigma^{--} - K(x,\xi)\Sigma^{+-}$$
(33)

and yields the following equations for $C^{-}(x,\xi)$ and $C^{+}(x,\xi)$

$$C^{-}(x,\xi) = L(x,\xi) + \int_{\xi}^{x} C^{-}(x,s)L(s,\xi)d\xi$$
(34)

$$C^{+}(x,\xi) = K(x,\xi) + \int_{\xi}^{x} C^{-}(x,s)K(s,\xi)d\xi$$
(35)

Remark 3: For each $x \in [0, 1]$, Equation (34) is a Volterra equation of the second kind on [0, x] with $C^{-}(x, \cdot)$ as the unknown. Besides, Equation (35) explicitly gives $C^{+}(x, \xi)$ as a function of $C^{-}(x, \xi)$ and $K(x, \xi)$. Therefore, provided the kernels K and L are well-defined and bounded, so are C^{+} and C^{-} .

Developing equations (29)-(33) leads to the following set of kernel PDEs

for $1 \le i \le m$, $1 \le j \le n$

$$\mu_i \partial_x K_{ij}(x,\xi) - \lambda_j \partial_\xi K_{ij}(x,\xi) = \sum_{k=1}^n \sigma_{kj}^{++} K_{ik}(x,\xi) + \sum_{p=1}^m \sigma_{pj}^{-+} L_{ip}(x,\xi)$$
(36)

for $1 \le i \le m$, $1 \le j \le m$

$$\mu_i \partial_x L_{ij}(x,\xi) + \mu_j \partial_{\xi} L_{ij}(x,\xi) = \sum_{p=1}^m \sigma_{pj}^{--} L_{ip}(x,\xi) + \sum_{k=1}^n \sigma_{kj}^{+-} K_{ik}(x,\xi)$$
(37)

along with the following set of boundary conditions

$$\forall 1 \le i \le m, 1 \le j \le n, \qquad \qquad K_{ij}(x, x) = -\frac{\sigma_{ij}^{-+}}{\mu_i + \lambda_j} \stackrel{\Delta}{=} k_{ij}$$
(38)

$$\forall 1 \le i, j \le m, i \ne j, \qquad \qquad L_{ij}(x, x) = -\frac{\sigma_{ij}}{\mu_i - \mu_j} \stackrel{\Delta}{=} l_{ij} \qquad (39)$$

$$\forall 1 \le i \le j \le m, \qquad \mu_j L_{ij}(x,0) = \sum_{k=1}^n \lambda_k K_{ik}(x,0) q_{k,j} \tag{40}$$

To ensure well-posedness of the kernel equations, we add the following artificial boundary conditions for $L_{ij}(i > j)$

$$L_{ij}(1,\xi) = l_{ij}, \text{ for } 1 \le j < i \le m$$
 (41)

While the g_{ij} , for $1 \le j < i \le n$, are given by

$$g_{ij}(x) = \mu_j L_{ij}(x,0) - \sum_{p=1}^n \lambda_p q_{pj} K_{ip}(x,0)$$
(42)

provided the K and L kernels are properly defined by (36)–(41), which we prove in the next section.

Remark 4: The choice of imposing (41) as the boundary condition for $L_{ij}(1 \le j < i \le m)$, on the boundary x = 1 is arbitrary and was designed to ensure continuity of some of the kernels. This degree of freedom in the control design had never appeared in previous backstepping designs for hyperbolic system [7], [12]. The impact of the boundary values of L_{ij} , $1 \le j < i \le m$ on the transient behavior of the closed-loop system remains an open question, out of the scope of this article.

Remark 5: If there are isotachic states, and the transformation explained in Remark 2 is applied, then the L_{ij} kernels for *i*, *j* corresponding to isotachic states ($\mu_i = \mu_j$) have all boundary conditions of the type (40) instead of (39)—which would become singular—or (41). The results that follow do not change, but we have omitted the case for the sake of brevity.

The well-posedness of the target system equations is assessed in the following Theorem.

10

Moreover, all the boundary traces for the *K*-kernel and *L*-kernel are functions of $L^{\infty}(0, 1)$. The proof of this Theorem is the main technical difficulty of the paper and is presented in Section VI.

C. Control law and main stabilization result

We are now ready to state the main stabilization result as follows.

Theorem 3.3: Consider system (1)-(2) with boundary conditions (3) and the following feedback control law

$$U(t) = -R_1 u(t, 1) + \int_0^1 \left[K(1, \xi) u(\xi) + L(1, \xi) v(\xi) \right] d\xi$$
(43)

For any initial condition $(u_0, v_0) \in (L^{\infty}(0, 1))^{(n+m)\times(n+m)}$, the zero equilibrium is reached in finite time $t = t_F$, where t_F is given by (17).

Proof: First, notice that evaluating transformation (28) at x = 1 yields (43). Besides, rewriting transformation (28) as follows

$$\begin{pmatrix} \alpha(t,x)\\ \beta(t,x) \end{pmatrix} = \begin{pmatrix} u(t,x)\\ v(t,x) \end{pmatrix} - \int_0^x \begin{pmatrix} 0 & 0\\ K(x,\xi) & L(x,\xi) \end{pmatrix} \begin{pmatrix} u(t,\xi)\\ v(t,\xi) \end{pmatrix} d\xi.$$
(44)

one notices that it is a classical Volterra equation of the second kind. One can check from, e.g., [19] that there exists a unique matrix function $\mathcal{R} \in (L^{\infty}(\mathcal{T}))^{(n+m)\times(n+m)}$ such that

$$\begin{pmatrix} u(t,x)\\ v(t,x) \end{pmatrix} = \begin{pmatrix} \alpha(t,x)\\ \beta(t,x) \end{pmatrix} - \int_0^x \mathcal{R}(x,\xi) \begin{pmatrix} \alpha(t,\xi)\\ \beta(t,\xi) \end{pmatrix} d\xi.$$
(45)

Applying Lemma 3.1 implies that (α, β) go to zero in finite time $t = t_F$, therefore, by (45), (u, v) also converge to zero in finite time.

IV. UNCOLLOCATED OBSERVER DESIGN AND OUTPUT FEEDBACK CONTROLLER

In this section, we derive an observer that relies on the measurement of the v states at the left boundary, i.e.

$$y(t) = v(t, 0)$$
 (46)

Then, using the estimates from the observer along with the control law (43), we derive an output feedback controller.

A. Observer design

The observer equations read as follows

$$\hat{u}_t(t,x) + \Lambda^+ \hat{u}_x(t,x) = \Sigma^{++} \hat{u}(t,x) + \Sigma^{+-} \hat{v}(t,x) - P^+(x)(\hat{v}(t,0) - v(t,0))$$
(47)

$$\hat{v}_t(t,x) - \Lambda^- \hat{v}_x(t,x) = \Sigma^{-+} \hat{u}(t,x) + \Sigma^{--} \hat{v}(t,x) - P^-(x)(\hat{v}(t,0) - v(t,0))$$
(48)

with the following boundary conditions

$$\hat{u}(t,0) = Q_0 v(t,0),$$
 $\hat{v}(t,1) = R_1 \hat{u}(t,1) + \hat{u}(t)$ (49)

where $P^+(\cdot)$ and $P^-(\cdot)$ have yet to be designed. This yields the following error system

$$\tilde{u}_t(t,x) + \Lambda^+ \tilde{u}_x(t,x) = \Sigma^{++} \tilde{u}(t,x) + \Sigma^{+-} \tilde{v}(t,x) - P^+(x)\tilde{v}(t,0)$$
(50)

$$\tilde{v}_t(t,x) - \Lambda^- \tilde{v}_x(t,x) = \Sigma^{-+} \tilde{u}(t,x) + \Sigma^{--} \tilde{v}(t,x) - P^-(x)\tilde{v}(t,0)$$
(51)

with the following boundary conditions

$$\tilde{u}(t,0) = 0,$$
 $\tilde{v}(t,1) = R_1 \tilde{u}(t,1)$ (52)

Remark 6: One should notice that the output is directly injected at the left boundary, which means potential sensor noise is only filtered throughout the spatial domain. Combining the approach of [12] and the cascade structure of (12)–(14), we now derive a target system and backstepping transformation to design observer gains $P^+(\cdot)$ and $P^-(\cdot)$ that yield finite-time stability of the error system (50)–(52).

B. Target system and backstepping tranformation

We map system (50)–(52) to the following target system

$$\tilde{\alpha}_{t}(t,x) + \Lambda^{+} \tilde{\alpha}_{x}(t,x) = \Sigma^{++} \tilde{\alpha}(t,x) + \int_{0}^{x} D^{+}(x,\xi) \tilde{\alpha}(\xi) d\xi$$
(53)

$$\tilde{\beta}_t(t,x) - \Lambda^- \tilde{\beta}_x(t,x) = \Sigma^{-+} \tilde{\alpha}(t,x) + \int_0^x D^-(x,\xi) \tilde{\alpha}(\xi) d\xi$$
(54)

with the following boundary conditions

$$\tilde{\alpha}(t,0) = 0, \qquad \qquad \tilde{\beta}(t,1) = R_1 \tilde{\alpha}(t,1) - \int_0^1 H(\xi) \tilde{\beta}(\xi) d\xi \qquad (55)$$

where D^+ and D^- are L^{∞} matrix functions on the domain \mathcal{T} and $H \in L^{\infty}(0, 1)$ is an upper triangular matrix with the following structure

$$H(x) = \begin{pmatrix} 0 & h_{1,2}(x) & \cdots & h_{1,m}(x) \\ \vdots & \ddots & \ddots & \vdots \\ \vdots & \ddots & \ddots & h_{m-1,m}(x) \\ 0 & \cdots & \cdots & 0 \end{pmatrix}$$
(56)

all of which have yet to be determined.

Proposition 4.1: The solutions of system (53)–(14) converge to zero in finite time. More precisely, one has

$$\forall t \ge t_F, \quad \tilde{\alpha} \equiv \tilde{\beta} \equiv 0 \tag{57}$$

where t_F is defined by (17).

Proof The system consists in a cascade of the $\tilde{\alpha}$ -system (that has zero input at the left boundary) into the $\tilde{\beta}$ -system. Further, the $\tilde{\beta}$ is a cascade of its slow states into its fast states. The rigorous proof follows the same steps that the proof of Lemma 3.1 and is therefore omitted here.

To map system (50)–(52) to the target system (53)–(55), we consider the following backstepping (Volterra) transformation

$$\tilde{u}(t,x) = \tilde{\alpha}(t,x) + \int_0^x M(x,\xi)\tilde{\beta}(\xi)d\xi$$
(58)

$$\tilde{v}(t,x) = \tilde{\beta}(t,x) + \int_0^x N(x,\xi)\tilde{\beta}(\xi)d\xi$$
(59)

where the kernels to be determined M and N are defined on the triangular domain \mathcal{T} . Deriving (58),(59) with respect to space and time yields the following kernel equations

for $1 \le i \le n$, $1 \le j \le m$

$$\lambda_i \partial_x M_{ij}(x,\xi) - \mu_j \partial_\xi M_{ij}(x,\xi) = \sum_{k=1}^n \sigma_{ik}^{++} M_{kj}(x,\xi) + \sum_{p=1}^m \sigma_{ip}^{+-} N_{pj}(x,\xi)$$
(60)

for $1 \le i \le m$, $1 \le j \le m$

$$\mu_i \partial_x N_{ij}(x,\xi) + \mu_j \partial_{\xi} N_{ij}(x,\xi) = \sum_{k=1}^n \sigma_{ik}^{-+} M_{kj}(x,\xi) + \sum_{p=1}^m \sigma_{ip}^{--} N_{pj}(x,\xi)$$
(61)

along with the following set of boundary conditions

$$\forall 1 \le i \le m, \ 1 \le j \le n \qquad \qquad M_{ij}(x, x) = \frac{\sigma_{ij}^{+-}}{\mu_i + \lambda_j} \stackrel{\Delta}{=} m_{ij} \qquad (62)$$

$$\forall 1 \le i, j \le m, \ i \ne j, \qquad \qquad N_{ij}(x, x) = 0 \tag{63}$$

besides, evaluating (58),(59) at x = 1 yields

$$\forall 1 \le j \le i \le m$$
 $N_{ij}(1, x) = \sum_{k=1}^{n} \rho_{ik} M_{kj}(1, x)$ (64)

To ensure well-posedness of the kernel equations, we add the following artificial boundary conditions for $N_{ij}(i < j)$

$$\forall 1 \le i < j \le m, \qquad \qquad N_{ij}(x,0) = 0 \tag{65}$$

while the d_{ij}^+ , d_{ij}^- and h_{ij} are given by

$$h_{ij}(x) = N_{ij}(1, x) - \sum_{k=1}^{n} \rho_{ik} M_{kj}(1, x)$$
(66)

$$d_{ij}^{+}(x,\xi) = -\sum_{k=1}^{m} M_{ik}(x,\xi)\sigma_{kj}^{-+} + \int_{\xi}^{x} \sum_{k=1}^{m} M_{ik}(x,s)d_{kj}^{-}(s,\xi)ds$$
(67)

$$d_{ij}^{-}(x,\xi) = -\sum_{k=1}^{m} N_{ik}(x,\xi)\sigma_{kj}^{-+} + \int_{\xi}^{x} \sum_{k=1}^{m} N_{ik}(x,s)d_{kj}^{-}(s,\xi)ds$$
(68)

provided the M and N kernels are properly defined. Interestingly, the well-posedness of the system of kernel equations of the observer (60)–(65) is equivalent to that of the controller kernels (36)–(41). Indeed, considering the following alternate variables

$$\bar{M}_{ij}(\chi, y) = M_{ij}(1 - y, 1 - \chi) = M_{ij}(x, \xi),$$
(69)

$$\bar{N}_{ij}(\chi, y) = N_{ij}(1 - y, 1 - \chi) = N_{ij}(x, \xi)$$
(70)

yields

for $1 \le i \le n$, $1 \le j \le m$

$$\mu_j \partial_{\chi} \bar{M}_{ij}(\chi, y) - \lambda_i \partial_y \bar{M}_{ij}(\chi, y) = -\sum_{k=1}^n \sigma_{ik}^{++} \bar{M}_{kj}(\chi, y) - \sum_{p=1}^m \sigma_{ip}^{+-} \bar{N}_{pj}(\chi, y)$$
(71)

for $1 \le i \le m$, $1 \le j \le m$

$$\mu_{j}\partial_{\chi}\bar{N}_{ij}(\chi,y) + \mu_{i}\partial_{y}\bar{N}_{ij}(\chi,y) = -\sum_{k=1}^{n}\sigma_{ik}^{-+}\bar{M}_{kj}(\chi,y) - \sum_{p=1}^{m}\sigma_{ip}^{--}\bar{N}_{pj}(\chi,y)$$
(72)

along with the following set of boundary conditions

$$1 \le i \le m, \ 1 \le j \le n \ \bar{M}_{ij}(\chi,\chi) = \frac{\sigma_{ij}^{+-}}{\mu_i + \lambda_j} \stackrel{\Delta}{=} m_{ij}$$
(73)

$$\forall 1 \le i, j \le m, \ i \ne j, \quad \bar{N}_{ij}(\chi, \chi) = 0 \tag{74}$$

$$\forall 1 \le j \le i \le m, \quad \bar{N}_{ij}(\chi, 0) = \sum_{k=1}^{n} \rho_{ik} \bar{M}_{kj}(\chi, 0) \tag{75}$$

$$\forall 1 \le i < j \le m, \quad \bar{N}_{ij}(1, y) = 0 \tag{76}$$

which has the exact same structure as the controller kernel system, the well-posedness of which is assessed in Theorem 3.2.

C. Output feedback controller

The estimates can be used in an observer-controller scheme to derive an output feedback law yielding finite-time stability of the zero equilibrium. More precisely, we have the following Lemma.

Lemma 4.2: Consider the system composed of the original (1)–(3) and target systems (47)–(49) with the following control law

$$U(t) = \int_0^1 \left[K(1,\xi)\hat{u}(\xi) + L(1,\xi)\hat{v}(\xi) \right] d\xi - R_1\hat{u}(t,1)$$
(77)

where K and L are defined by (36)–(41). Its solutions (u, v, \hat{u}, \hat{v}) converge in finite time to zero.

Proof Proposition 4.1 along with the existence of the observer backstepping transformation (58),(59) yields convergence of the observer error states \tilde{u} , \tilde{v} defined by (50)–(52) to zero for $t \ge t_F^{-1}$. Therefore, for $t \ge t_F$, one has $v(t,0) = \hat{v}(t,0)$ and Theorem 3.3 applies to the observer system (47)–(49). Therefore, for $t \ge 2t_F$, one has $(\tilde{u}, \tilde{v}, \hat{u}, \hat{v}) \equiv 0$ which also yields $(u, v) \equiv 0$.

¹the proof of this claim follows the exact same steps as in the controller case, see Section III-C

V. MOTION PLANNING FOR HOMODIRECTIONAL SYSTEMS

A. Definition of the motion planning problem

Consider now the case n = 0. Then system (1)–(3) reduces to

$$v_t(t, x) - \Lambda^- v_x(t, x) = \Sigma^{--} v(t, x),$$
(78)

where coefficients Λ^{-} and Σ^{--} defined as in (5) and (8), with boundary conditions

$$v(t,1) = U(t).$$
 (79)

For simplicity in this section we drop the super-indices in the coefficients.

Equation (78) represents a system of *m* states moving in the same direction (in this case, from right to left). We call such a system *homodirectional* (in oposition with *heterodirectional* systems, whose states move in different directions, such as (1)–(3) with $n, m \neq 0$). Homodirectional systems are inherently finite-time stable. Physically, this is due to the fact that they are transport equations with information flowing only in one direction; thus, setting U(t) to zero in (79) and solving the equations with the method of characteristics, we obtain $u(t, x) \equiv 0$ for $t \geq \frac{1}{\mu_m}$ (the slowest transport time in (78)).

For (78)–(79) we consider the following *motion planning* problem. Given $\Phi(t)$, a known function defined as

$$\Phi(t) = \begin{pmatrix} \Phi_1(t) & \cdots & \Phi_n(t) \end{pmatrix}^T,$$
(80)

find the value of U(t) so that $v(t, 0) \equiv \Phi(t)$ for $t \ge t_M$, for some $t_M > 0$.

Remark 7: Even though the plant (78) is finite-time stable, and a formula for the states can be written by using the method of characteristics, the motion planning problem is not trivial to solve. The entanglement of different states moving with different speeds severely complicates finding a solution. This design difficulty will be explicitly shown with an example in Section V-C.

B. Tracking control design

The following result solves the motion planning problem.

Theorem 5.1: Consider system (78) with boundary conditions (79), initial condition $v_0 \in (L^2(0, 1))^m$, and feedback control law

$$U_{i}(t) = \Phi_{i}\left(t + \frac{1}{\mu_{i}}\right) + \sum_{j=1}^{i=m} \int_{0}^{1} L_{ij}(1,\xi) v_{j}(\xi) d\xi - \sum_{j=1}^{i-1} \int_{0}^{1} \frac{\mu_{j}}{\mu_{i}} L_{ij}(\xi,0) \Phi_{j}\left(t + \frac{1-\xi}{\mu_{i}}\right) d\xi$$
(81)

October 1, 2018

Then, $v(t, 0) \equiv \Phi(t)$ if $t \ge t_M$, for $t_M = \sum_{j=1}^m \frac{1}{\mu_j}$.

Remark 8: The motion planning problem has been solved for the homodirectional case for the sake of clarity. However, it can be formulated for the full heterodirectional system (1)–(3) with only minor modifications. Noting $u(t, 0) = Q_0 v(t, 0)$, the values of some u_i 's could be chosen as part of the output instead of some of the v_i 's, for a total of *m* states. The only condition would be that all the rows of the output vector (written in terms of the v_i 's) are linearly independent.

Proof: We start by using the backstepping transformation (28)—where the kernels K are zero due to n being zero—to map (78)–(79) into the target system

$$\beta_t(t,x) - \Lambda \beta_x(t,x) = G(x)\beta(0), \tag{82}$$

where G(x) was defined in Section III-B as a function of the kernels, with the following boundary conditions

$$\beta(t,1) = B(t),\tag{83}$$

where B(t) in (83) is a function defined as

$$B(t) = \begin{pmatrix} B_1(t) & \cdots & B_n(t) \end{pmatrix}^T,$$
(84)

with components to be determined. *B* represents an extra degree of freedom that did not appear in the target system for the homodirectional control problem (Equation 14). It will be used to solve the motion planning problem. The presence of B(t) in the boundary conditions does not change the backstepping transformation; however it modifies the feedback control law to

$$U(t) = B(t) + \int_0^1 L(1,\xi)v(\xi)d\xi.$$
 (85)

Now, noticing that if one sets x = 0 in the transformation (28) one obtains $v_i(t, 0) = \beta_i(t, 0)$, it is clear that we only need to solve the motion planning problem for the target β system by using B(t). The next steps of the proof are devoted to finding the value of B(t).

Using the method of characteristics, the explicit solution for each state $\beta_i(t, x)$ of (83) with boundary condition (83) at time $t \ge \frac{1-x}{\mu_i}$ is

$$\beta_{i}(t,x) = B_{i}\left(t + \frac{x-1}{\mu_{i}}\right) + \frac{1}{\mu_{i}}\int_{x}^{1}G(\xi)\beta\left(t + \frac{x-\xi}{\mu_{i}}, 0\right)d\xi,$$
(86)

Using (16) and (42) in (86), we obtain

$$\beta_i(t,x) = B_i\left(t + \frac{x-1}{\mu_i}\right) + \sum_{j=1}^{i-1} \int_x^1 \frac{\mu_j}{\mu_i} L_{ij}(\xi,0) \beta_j\left(t + \frac{x-\xi}{\mu_i},0\right) d\xi.$$
(87)

To solve now the motion planning problem, consider first (87) for i = 1 and x = 0, for $t \ge \frac{1}{\mu_1}$. Imposing $\beta_1(t, 0) = \Phi_1(t)$, we obtain:

$$\Phi_1(t) = B_1 \left(t - \frac{1}{\mu_1} \right), \tag{88}$$

thus, setting $B_1(t) = \Phi_1\left(t + \frac{1}{\mu_1}\right)$ for $t \ge 0$, we obtain the desired behavior for $\beta_1(t, 0)$ for $t \ge \frac{1}{\mu_1}$. Now consider (87) for i = 2 and x = 0, for $t \ge \frac{1}{\mu_2}$. Imposing $\beta_2(t, 0) = \Phi_2(t)$, we obtain:

$$\Phi_2(t) = B_2\left(t - \frac{1}{\mu_2}\right) + \int_0^1 \frac{\mu_2}{\mu_1} L_{21}(\xi, 0) \beta_1\left(t - \frac{\xi}{\mu_2}, 0\right) d\xi.$$
(89)

Solving for B_2 as before

$$B_2(t) = \Phi_2\left(t + \frac{1}{\mu_2}\right) - \int_0^1 \frac{\mu_1}{\mu_2} L_{21}(\xi, 0) \beta_1\left(t + \frac{1 - \xi}{\mu_2}, 0\right) d\xi.$$
(90)

To be able to substitute $\beta_1(t, 0)$ for $\Phi_1(t)$ in the whole domain of the integral in (90) we need to wait until $t = \frac{1}{\mu_1}$. Thus choosing

$$B_2(t) = \Phi_2\left(t + \frac{1}{\mu_2}\right) - \int_0^1 \frac{\mu_1}{\mu_2} L_{21}(\xi, 0) \Phi_1\left(t + \frac{1 - \xi}{\mu_2}, 0\right) d\xi, \tag{91}$$

we get that $\beta_2(t,0) = \Phi_2(t)$ for $t \ge \frac{1}{\mu_1} + \frac{1}{\mu_2}$ (as we have to wait an extra $\frac{1}{\mu_2}$ time for (91) to propagate). It is clear that this procedure can be continued for i = 3, ..., m. Thus we obtain that

$$B_{i}(t) = \Phi_{i}\left(t + \frac{1}{\mu_{i}}\right) - \sum_{j=1}^{i-1} \int_{0}^{1} \frac{\mu_{j}}{\mu_{i}} L_{ij}(\xi, 0) \Phi_{j}\left(t + \frac{1-\xi}{\mu_{i}}\right) d\xi$$
(92)

solves the motion problem for β_i for $t \ge \sum_{j=1}^{i} \frac{1}{\mu_j}$. Applying (92) for i = 1, ..., m and substituting in (85) produces the feedback law (81), thus solving the motion planning problem in time $t_M = \sum_{j=1}^{m} \frac{1}{\mu_j}$.

Remark 9: Theorem 5.1 gives in fact *tracking* (in finite-time) of the desired output signal, a result stronger than pure motion planning. To obtain a pure motion planning result, one should take (87)—the explicit solutions of the target system obtained in the proof of the theorem—and substitute the values of B_i found in (92), so that the β_i 's are explicit functions of the Φ_i 's. Then, using the inverse backstepping transformation (45), find the v_i 's as explicit functions of the Φ_i 's and substitute them in the control law (81), which would then be an exclusive function of the outputs. We omit this result for lack of space.

Next we present an specific example of a motion planning problem for m = 2. Consider the plant

$$v_{1t}(t,x) - \mu_1 v_{1x}(t,x) = \sigma_{12} v_2(t,x), \tag{93}$$

$$v_{2t}(t,x) - \mu_2 v_{2x}(t,x) = \sigma_{21} v_1(t,x), \tag{94}$$

with boundary conditions

$$v_1(t, 1) = U_1(t), \quad v_2(t, 1) = U_2.$$
 (95)

The objective is to design $U_1(t)$ and $U_2(t)$ so that $v_1(t, 0) = \Phi_1(t)$ and $v_2(t, 0) = \Phi_2(t)$ for some functions Φ_1, Φ_2 for $t \ge t_M$. Notice that since (93)–(95) is explicitly solvable, one might think that the inputs can be directly designed. Using the method of characteristics to explicitly write a solution of the system, one gets, after time $t = \frac{1}{\mu_2}$,

$$v_1(t,0) = U_1\left(t - \frac{1}{\mu_1}\right) + \frac{1}{\mu_1} \int_0^1 \sigma_{12} v_2\left(t - \frac{\xi}{\mu_1}, \xi\right) d\xi,$$
(96)

$$v_2(t,0) = U_2\left(t - \frac{1}{\mu_2}\right) + \frac{1}{\mu_2} \int_0^1 \sigma_{21} v_1\left(t - \frac{\xi}{\mu_2}, \xi\right) d\xi.$$
(97)

However, if one tries to proceed as in the proof of Theorem 5.1, by plugging in $\Phi_1(t)$ in (96) and $\Phi_2(t)$ in (97), and then solve for $U_1(t)$ and $U_2(t)$, one ends up with a feedback law that requires knowing *future* values of v_1 and v_2 , i.e., a *non-causal* (and therefore not implementable) feedback law. Thus, a direct approach does not work even for the m = 2 case. To solve the motion planning problem, we resort to Theorem 5.1; in this particular case, the motion planning problem is solved by the inputs

$$U_1(t) = \Phi_1\left(t + \frac{1}{\mu_1}\right) + \int_0^1 L_{11}(1,\xi)v_1(\xi)d\xi + \int_0^1 L_{12}(1,\xi)v_2(\xi)d\xi,$$
(98)

$$U_{2}(t) = \Phi_{2}\left(t + \frac{1}{\mu_{2}}\right) - \int_{0}^{1} \frac{\mu_{1}}{\mu_{2}} L_{21}(\xi, 0) \Phi_{1}\left(t + \frac{1 - \xi}{\mu_{2}}\right) d\xi + \int_{0}^{1} L_{21}(1, \xi) v_{1}(\xi) d\xi + \int_{0}^{1} L_{22}(1, \xi) v_{2}(\xi) d\xi,$$
(99)

$$L_{11}(x,\xi) = \begin{cases} \frac{\sqrt{\sigma_{12}\sigma_{21}}}{\mu_2 - \mu_1} \sqrt{\frac{\mu_1\xi - \mu_2 x}{\mu_1 (x - \xi)}} I_1 \left(\frac{2}{\mu_1 - \mu_2} \sqrt{\frac{\sigma_{12}\sigma_{21}(x - \xi)(\mu_1\xi - \mu_2 x)}{\mu_1}}\right), & \xi \ge \frac{\mu_2}{\mu_1} x \\ 0, & \xi < \frac{\mu_2}{\mu_1} x \end{cases}$$
(106)

$$L_{12}(x,\xi) = \begin{cases} \frac{\sigma_{21}}{\mu_2 - \mu_1} I_0 \left(\frac{2}{\mu_1 - \mu_2} \sqrt{\frac{\sigma_{12}\sigma_{21}(x - \xi)(\mu_1\xi - \mu_2 x)}{\mu_1}} \right), & \xi \ge \frac{\mu_2}{\mu_1} x \\ 0, & \xi < \frac{\mu_2}{\mu_1} x \end{cases}$$
(107)

$$L_{21}(x,\xi) = \frac{\sigma_{21}\xi}{\mu_1 x - \mu_2 \xi} J_0 \left(\frac{2}{\mu_1 - \mu_2} \sqrt{\frac{\sigma_{12}\sigma_{21}(x - \xi)(\mu_1 x - \mu_2 \xi)}{\mu_2}} \right) + \mu_1 \sqrt{\frac{\sigma_{21}\mu_2(x - \xi)}{\sigma_{12}(\mu_1 x - \mu_2 \xi)^3}} J_1 \left(\frac{2}{\mu_1 - \mu_2} \sqrt{\frac{\sigma_{12}\sigma_{21}(x - \xi)(\mu_1 x - \mu_2 \xi)}{\mu_2}} \right),$$
(108)

$$L_{22}(x,\xi) = \xi \sqrt{\frac{\sigma_{12}\sigma_{21}}{\mu_2(x-\xi)(\mu_1 x - \mu_2 \xi)}} J_1\left(\frac{2}{\mu_1 - \mu_2} \sqrt{\frac{\sigma_{12}\sigma_{21}(x-\xi)(\mu_1 x - \mu_2 \xi)}{\mu_2}}\right)$$
(109)

where the kernels L_{11} , L_{12} , L_{21} and L_{22} satisfy

 $\mu_1 \partial_x L_{11}(x,\xi) + \mu_1 \partial_\xi L_{11}(x,\xi) = \sigma_{21} L_{12}(x,\xi)$ (100)

$$\mu_1 \partial_x L_{12}(x,\xi) + \mu_2 \partial_\xi L_{12}(x,\xi) = \sigma_{12} L_{11}(x,\xi), \tag{101}$$

$$\mu_2 \partial_x L_{21}(x,\xi) + \mu_1 \partial_\xi L_{21}(x,\xi) = \sigma_{21} L_{22}(x,\xi)$$
(102)

$$\mu_2 \partial_x L_{22}(x,\xi) + \mu_2 \partial_\xi L_{22}(x,\xi) = \sigma_{12} L_{21}(x,\xi), \tag{103}$$

with boundary conditions

$$L_{11}(x,0) = L_{12}(x,0) = L_{22}(x,0) = 0,$$
(104)

$$L_{12}(x,x) = \frac{\sigma_{12}}{\mu_2 - \mu_1}, \quad L_{21}(x,x) = \frac{\sigma_{21}}{\mu_1 - \mu_2},$$
 (105)

plus the artificial boundary condition $L_{21}(1,\xi) = l_{21}(\xi)$, where the function l_{21} is arbitrary. These kernel PDEs can be explicitly solved using techniques akin to those used in [25]. The resulting kernels (whose validity can be verified by substitution in the kernel equations) are given by (106)– (109). where I₀ and I₁ are the modified Bessel functions of order 0 and 1, and J₀ and J₁ are the (regular) Bessel functions of order 0 and 1, respectively.

The kernels appearing in (96)–(97) are depicted in Fig 1 for the case $\mu_1 = 1$, $\mu_2 = 0.2$ and $\sigma_{12} = 2$, $\sigma_{21} = 5$. It can be seen that $L_{11}(1,\xi)$ and $L_{12}(1,\xi)$ have a monotone behaviour (they are always negative or zero), whereas $L_{21}(1,\xi)$, $L_{21}(\xi,0)$, and $L_{22}(1,\xi)$ are oscillatory. Fig. 2 shows L_{11} and L_{12} in the whole domain \mathcal{T} ; notice that $L_{12}(x,\xi)$ is discontinuous along the line $\xi = \frac{\mu_2}{\mu_1}$ (which is the lower domain on Figure 6), whereas $L_{11}(x,\xi)$ is not discontinuous. On the

other hand, it is evident that $l_{21}(\xi) = L_{21}(1,\xi)$ is rather non-trivial. In fact, the procedure that was followed to find these explicit solutions was not setting a value of l_{21} a priori, but rather *extending* the domain shown in Figure 4 up to $x = \frac{\mu_1}{\mu_1 - \mu_2}$, so that boundary condition (105) can be used to actually find the value of l_{21} .

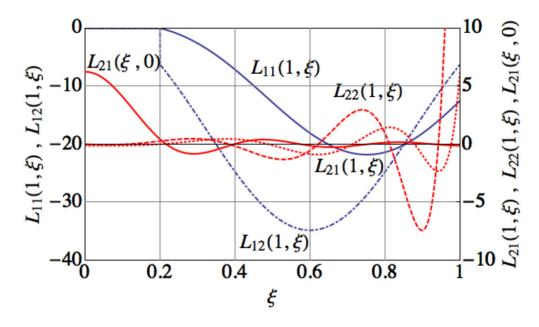


Fig. 1: Motion planning kernels (n = 0, m = 2). Solid: $L_{11}(1,\xi)$ and $L_{21}(\xi,0)$. Dash-dotted: $L_{12}(1,\xi)$. Dotted: $L_{21}(1,\xi)$. Dashed: $L_{22}(1,\xi)$.

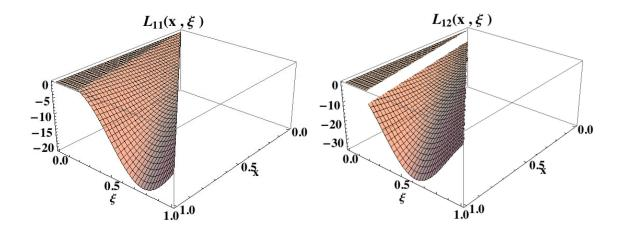


Fig. 2: Motion planning kernels $L_{11}(x,\xi)$ and $L_{12}(x,\xi)$ (n = 0, m = 2).

VI. PROOF OF THEOREM 3.2: WELL-POSEDNESS OF THE KERNEL EQUATIONS

To prove well-posedness of the kernel equations, we classically transform them into integral equations and use the method of successive approximations.

Remark 10: Similar proofs have been derived for less general systems, e.g. in [7] or [12]. The proof is more involved here due to the existence of *homodirectional controlled* states, which lead to the homodirectional kernel PDEs (37).

A. Method of characteristics

1) Characteristics of the K kernels: For each $1 \le i \le m$, $1 \le j \le n$, and $(x,\xi) \in \mathcal{T}$, we define the following characteristic lines $(x_{ij}(x,\xi;\cdot),\xi_{ij}(x,\xi;\cdot))$ corresponding to Equations (36)

$$\begin{cases} \frac{dx_{ij}}{ds}(x,\xi;s) = -\mu_i, \quad s \in \left[0, s_{ij}^F(x,\xi)\right] \\ x_{ij}(x,\xi;0) = x, \quad x_{ij}(x,\xi;s_{ij}^F(x,\xi)) = x_{ij}^F(x,\xi) \end{cases},$$
(110)
$$\begin{cases} \frac{d\xi_{ij}}{ds}(x,\xi;s) = \lambda_j, \quad s \in \left[0, s_{ij}^F(x,\xi)\right] \\ \xi_{ij}(x,\xi;0) = \xi, \quad \xi_{ij}(x,\xi;s_{ij}^F(x,\xi)) = x_{ij}^F(x,\xi) \end{cases}$$
(111)

These lines, depicted on Figure 3, originate at the point (x,ξ) and terminate on the hypothenuse at the point $(x_{ij}^F(x,\xi), x_{ij}^F(x,\xi))$. The expressions of $x_{ij}(x,\xi;s)$, $\xi_{ij}(x,\xi;s)$ $s_{ij}^F(x,\xi)$ and $x_{ij}^F(x,\xi)$ are omitted here because of lack of space, but are straightforward to compute. Integrating (36) along these characteristic lines and plugging in the boundary condition (38) yields

$$K_{ij}(x,\xi) = k_{ij} + \int_0^{s_{ij}^F(x,\xi)} \left[\sum_{k=1}^n \sigma_{kj}^{++} K_{ik}(x_{ij}(x,\xi;s),\xi_{ij}(x,\xi;s)) + \sum_{p=1}^m \sigma_{pj}^{-+} L_{ip}(x_{ij}(x,\xi;s),\xi_{ij}(x,\xi;s)) \right] ds$$
(112)

2) Characteristics of the *L* kernels: For each $1 \le i \le m$, $1 \le j \le m$, and $(x,\xi) \in \mathcal{T}$, we define the following characteristic lines $(\chi_{ij}(x,\xi;\cdot), \zeta_{ij}(x,\xi;\cdot))$ corresponding to Equations (37)

$$\frac{d\chi_{ij}}{d\nu}(x,\xi;\nu) = \epsilon_{ij}\mu_i, \quad \nu \in \left[0, \nu_{ij}^F(x,\xi)\right],$$

$$\chi_{ij}(x,\xi;0) = x, \quad \chi_{ij}(x,\xi;\nu_{ij}^F(x,\xi)) = \chi_{ij}^F(x,\xi),$$
(113)

$$\begin{bmatrix}
\frac{d\zeta_{ij}}{d\nu}(x,\xi;\nu) = \epsilon_{ij}\mu_j, \quad \nu \in \left[0,\nu_{ij}^F(x,\xi)\right] \\
\zeta_{ij}(x,\xi;0) = \xi, \quad \zeta_{ij}(x,\xi;\nu_{ij}^F(x,\xi)) = \zeta_{ij}^F(x,\xi)$$
(114)

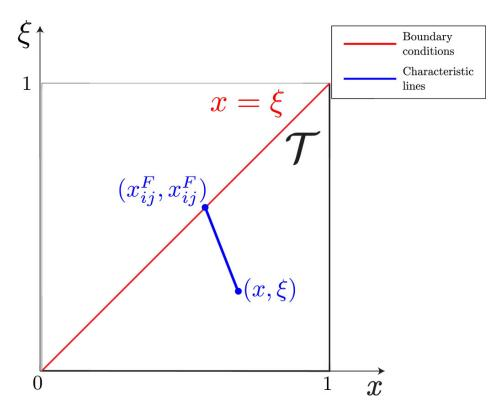


Fig. 3: Characteristic lines of the K kernels

where ϵ_{ij} is defined by

$$\epsilon_{ij}(x,\xi) = \begin{cases} 1 & \text{if } i > j \\ -1 & \text{otherwise} \end{cases}$$
(115)

These lines all originate at (x,ξ) and terminate on $\partial \mathcal{T}$ at the point $(\chi_{ij}^F(x,\xi),\zeta_{ij}^F(x,\xi))$. They are depicted on Figures 4–6 in the three distinct cases i < j, i = j and i > j. The detailed expressions of $\chi_{ij}(x,\xi;s)$, $\zeta_{ij}(x,\xi;s)$ $v_{ij}^F(x,\xi)$, $\chi_{ij}^F(x,\xi)$ and $\zeta_{ij}^F(x,\xi)$ are, again, omitted here because of space constraints. Integrating (37) along these characteristics and plugging in the boundary conditions (39),(40) and (41) yields

$$L_{ij}(x,\xi) = \delta_{ij}(x,\xi) l_{ij} + \left(1 - \delta_{ij}(x,\xi)\right) \frac{1}{\mu_j} \sum_{r=1}^n \lambda_r q_{rj} K_{ir}(\chi_{ij}^F(x,\xi), 0) - \epsilon_{ij} \int_0^{\nu_{ij}^F(x,\xi)} \left[\sum_{p=1}^m \sigma_{pj}^{--} L_{ip}\left(\chi_{ij}(x,\xi;\nu), \zeta_{ij}(x,\xi;\nu)\right) + \sum_{k=1}^n \sigma_{kj}^{+-} K_{ik}\left(\chi_{ij}(x,\xi;\nu), \zeta_{ij}(x,\xi;\nu)\right) \right] d\nu \quad (116)$$

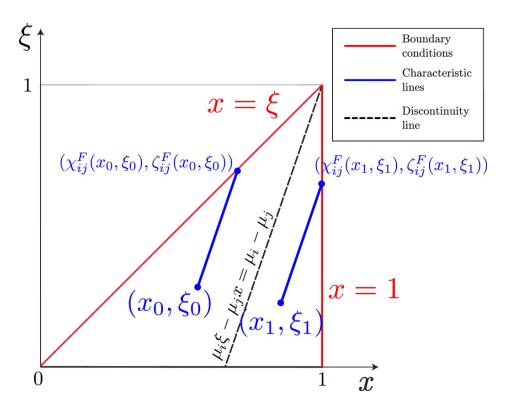


Fig. 4: Characteristic lines of the kernels L_{ij} for i > j

where the coefficient $\delta_{ij}(x,\xi)$, defined by

$$\delta_{ij}(x,\xi) = \begin{cases} 0 & \text{if } i = j \\ 0 & \text{if } i < j \text{ and } \mu_i \xi - \mu_j x \le 0 , \\ 1 & \text{otherwise} \end{cases}$$
(117)

reflects the fact that some characteristics terminate on the $\xi = 0$ boundary of \mathcal{T} , while others terminate on the hypotenuse or on the x = 1 boundary of \mathcal{T} . Plugging in (112) evaluated

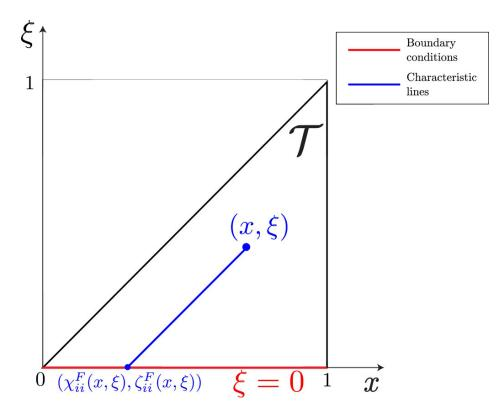


Fig. 5: Characteristic lines of the kernels L_{ii}

at $(\chi_{ij}^F(x,\xi),0)$ yields

$$\begin{split} L_{ij}(x,\xi) &= \delta_{ij}(x,\xi) l_{ij} + \left(1 - \delta_{ij}(x,\xi)\right) \frac{1}{\mu_j} \sum_{r=1}^n \lambda_r q_{rj} k_{ir} \\ &+ \left(1 - \delta_{ij}(x,\xi)\right) \frac{1}{\mu_j} \sum_{r=1}^n \lambda_r q_{rj} \int_0^{s_{ir}^F(\chi_{ij}^F(x,\xi),0)} \left[\sum_{k=1}^n \sigma_{kr}^{++} K_{ik}(x_{ir}(\chi_{ij}^F(x,\xi),0;s),\xi_{ir}(\chi_{ij}^F(x,\xi),0;s)) \right. \\ &+ \left. \sum_{p=1}^m \sigma_{pr}^{-+} L_{ip}(x_{ir}(\chi_{ij}^F(x,\xi),0;s),\xi_{ir}(\chi_{ij}^F(x,\xi),0;s)) \right] ds \\ &- \epsilon_{ij} \int_0^{v_{ij}^F(x,\xi)} \left[\sum_{p=1}^m \sigma_{pj}^{--} L_{ip}\left(\chi_{ij}(x,\xi;\nu),\zeta_{ij}(x,\xi;\nu)\right) + \left. \sum_{k=1}^n \sigma_{kj}^{+-} K_{ik}\left(\chi_{ij}(x,\xi;\nu),\zeta_{ij}(x,\xi;\nu)\right) \right] d\nu \quad (118) \end{split}$$

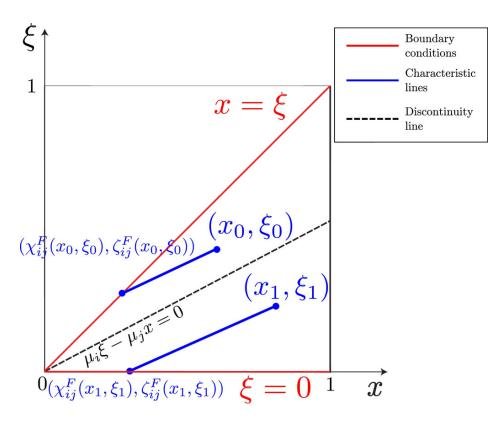


Fig. 6: Characteristic lines of the kernels L_{ij} for i < j

B. Method of successive approximations

We now use the method of successive approximations to solve equations (112),(118). Define first

$$\forall 1 \le i \le m, 1 \le j \le n, \quad \varphi_{ij}(x,\xi) = k_{ij}, \tag{119}$$

$$\forall 1 \le i \le m, 1 \le j \le m,$$

$$\psi_{ij}(x,\xi) = \delta_{ij}(x,\xi) l_{ij} + \left(1 - \delta_{ij}(x,\xi)\right) \frac{1}{\mu_j} \sum_{r=1}^n \lambda_r q_{rj} k_{ir}$$
(120)

DRAFT

Besides, we define **H** as the vector containing all the kernels, reordered line by line and stacked up, and similarly ϕ , as follows

$$\mathbf{H} = \begin{pmatrix} H_{1} \\ \vdots \\ H_{nm} \\ H_{nm+1} \\ \vdots \\ H_{nm+m^{2}} \end{pmatrix} = \begin{pmatrix} K_{11} \\ \vdots \\ K_{mn} \\ L_{11} \\ \vdots \\ L_{mm} \end{pmatrix}, \qquad \boldsymbol{\phi} = \begin{pmatrix} \phi_{1} \\ \vdots \\ \phi_{nm} \\ \phi_{nm+1} \\ \vdots \\ \phi_{nm+m^{2}} \end{pmatrix} = \begin{pmatrix} \varphi_{11} \\ \vdots \\ \varphi_{mn} \\ \psi_{11} \\ \vdots \\ \psi_{mm} \end{pmatrix}$$
(121)

We consider the following linear operators acting on **H**, for $1 \le i \le m, 1 \le j \le n$

$$\Phi_{ij}[\mathbf{H}](x,\xi) = \int_0^{s_{ij}^F(x,\xi)} \left[\sum_{k=1}^n \sigma_{kj}^{++} K_{ik}(x_{ij}(x,\xi;s),\xi_{ij}(x,\xi;s)) + \sum_{p=1}^m \sigma_{pj}^{-+} L_{ip}(x_{ij}(x,\xi;s),\xi_{ij}(x,\xi;s)) \right] ds$$
(122)

and for $1 \le i \le m, 1 \le j \le m$

$$\Psi_{ij}[\mathbf{H}](x,\xi) = \left(1 - \delta_{ij}(x,\xi)\right) \frac{1}{\mu_j} \sum_{r=1}^n \lambda_r q_{rj} \int_0^{s_{ir}^F(\chi_{ij}^F(x,\xi),0)} \left[\sum_{k=1}^n \sigma_{kr}^{++} K_{ik}(x_{ir}(\chi_{ij}^F(x,\xi),0;s),\xi_{ir}(\chi_{ij}^F(x,\xi),0;s)) + \sum_{p=1}^m \sigma_{pr}^{-+} L_{ip}(x_{ir}(\chi_{ij}^F(x,\xi),0;s),\xi_{ir}(\chi_{ij}^F(x,\xi),0;s))\right] ds - \epsilon_{ij} \int_0^{v_{ij}^F(x,\xi)} \left[\sum_{p=1}^m \sigma_{pj}^{--} L_{ip}\left(\chi_{ij}(x,\xi;\nu),\zeta_{ij}(x,\xi;\nu)\right) + \sum_{k=1}^n \sigma_{kj}^{+-} K_{ik}\left(\chi_{ij}(x,\xi;\nu),\zeta_{ij}(x,\xi;\nu)\right)\right] d\nu. \quad (123)$$

Define then the following sequence

$$\mathbf{H}^0(x,\xi) = 0,\tag{124}$$

$$\mathbf{H}^{q}(x,\xi) = \boldsymbol{\phi}(x,\xi) + \boldsymbol{\Phi}[\mathbf{H}^{q-1}](x,\xi)$$
(125)

$$= \begin{pmatrix} \varphi_{11}(x,\xi) + \Phi_{11}[\mathbf{H}^{q-1}](x,\xi) \\ \vdots \\ \varphi_{1n}(x,\xi) + \Phi_{1n}[\mathbf{H}^{q-1}](x,\xi) \\ \varphi_{21}(x,\xi) + \Phi_{21}[\mathbf{H}^{q-1}](x,\xi) \\ \vdots \\ \varphi_{mn}(x,\xi) + \Phi_{mn}[\mathbf{H}^{q-1}](x,\xi) \\ \vdots \\ \psi_{11}(x,\xi) + \Psi_{11}[\mathbf{H}^{q-1}](x,\xi) \\ \vdots \\ \psi_{mn}(x,\xi) + \Psi_{mm}[\mathbf{H}^{q-1}](x,\xi) \end{pmatrix}$$
(126)

One should notice that if the limit exists, then $\mathbf{H} = \lim_{q \to +\infty} \mathbf{H}^q(x,\xi)$ is a solution of the integral equations, and thus solves the original hyperbolic system. Besides, define for $q \ge 1$ the increment $\Delta \mathbf{H}^q = \mathbf{H}^q - \mathbf{H}^{q-1}$, with $\Delta \mathbf{H}^0 = \boldsymbol{\phi}$ by definition. Since the functional $\boldsymbol{\Phi}$ is linear, the following equation $\Delta \mathbf{H}^q(x,\xi) = \boldsymbol{\Phi}[\mathbf{H}^{q-1}](x,\xi)$ holds. Using the definition of $\Delta \mathbf{H}^q$, it follows that if the sum $\sum_{q=0}^{+\infty} \Delta \mathbf{H}^q(x,\xi)$ is finite, then

$$\mathbf{H}(x,\xi) = \sum_{q=0}^{+\infty} \Delta \mathbf{H}^q(x,\xi)$$
(127)

In the next section, we prove convergence of the series in L^{∞} .

C. Convergence of the successive approximation series

To prove convergence of the series, we look for a recursive upper bound, similarly to, e.g. [12]. More precisely, let ϵ be such that

$$0 < \epsilon < 1 - \max_{1 \le j < i \le m} \left\{ \frac{\mu_i}{\mu_j} \right\}.$$
(128)

Then, the following result holds

Proposition 6.1: For $q \ge 1$, assume that

$$\forall (x,\xi) \in \mathcal{T}, \ \forall i=1,...,nm+m^2 \qquad |\Delta H_i(x,\xi)| \le \bar{\phi} \frac{M^q (x-(1-\epsilon)\xi)^q}{q!} \qquad (129)$$

then, it follows that

$$\forall (x,\xi) \in \mathcal{T}, \ \forall i = 1, ..., m, \ \forall j = 1, ..., n, \quad \left| \Phi_{ij} [\Delta \mathbf{H}](x,\xi) \right| \le \bar{\phi} \frac{M^{q+1} (x - (1-\epsilon)\xi)^{q+1}}{(q+1)!} \tag{130}$$

and

$$\forall (x,\xi) \in \mathcal{T}, \ \forall i = 1, ..., m, \ \forall j = 1, ..., m, \quad \left| \Psi_{ij}[\Delta \mathbf{H}](x,\xi) \right| \le \bar{\phi} \frac{M^{q+1}(x - (1-\epsilon)\xi)^{q+1}}{(q+1)!} \tag{131}$$

The proof of this proposition relies on the following Lemma, which is crucial and different with previous works.

Lemma 6.2: For $q \in \mathbb{N}$, $(x,\xi) \in \mathcal{T}$, and $s_{ij}^F(x,\xi)$, $v_{ij}^F(x,\xi)$, $x_{ij}(x,\xi,\cdot)$, $\xi_{ij}(x,\xi,\cdot)$, $\chi_{ij}(x,\xi,\cdot)$, $\zeta_{ij}(x,\xi,\cdot)$, $\zeta_{ij}(x,\xi,\cdot)$, $\chi_{ij}(x,\xi,\cdot)$, $\chi_{ij}(x$

$$\forall 1 \le i \le m, \ \forall 1 \le j \le n \\ \int_0^{s_{ij}^F(x,\xi)} \left(x_{ij}(x,\xi;s) - (1-\epsilon)\xi_{ij}(x,\xi;s) \right)^q ds \le M_\lambda \frac{(x-(1-\epsilon)\xi)^{q+1}}{q+1}$$
(132)

 $\forall 1 \le i, j \le m$

$$\int_{0}^{\nu_{ij}^{F}(x,\xi)} \left(\chi_{ij}(x,\xi;\nu) - (1-\epsilon)\zeta_{ij}(x,\xi;\nu) \right)^{q} d\nu \le M_{\lambda} \frac{(x-(1-\epsilon)\xi)^{q+1}}{q+1}$$
(133)

where

$$M_{\lambda} = \max_{i,p=1,\dots,m,j=1,\dots,n} \left\{ \frac{1}{\mu_i + (1-\epsilon)\lambda_j}, \frac{1}{-\epsilon_{ij} \left(\mu_i - (1-\epsilon)\mu_p\right)} \right\}$$
(134)

Proof: Consider the following change of variables, noting (110),(111),

$$\tau = x_{ij}(x,\xi;s) - (1-\epsilon)\xi_{ij}(x,\xi;s),$$
(135)

$$d\tau = \left[\frac{dx_{ij}}{ds}(x,\xi;s) - (1-\epsilon)\frac{d\xi_{ij}}{ds}(x,\xi;s)\right]ds$$
(136)

$$= \left(-\mu_i - (1-\epsilon)\lambda_j\right) ds \tag{137}$$

The left-hand-side of (132) becomes

$$\int_{0}^{s_{ij}^{F}(x,\xi)} \left(x_{ij}(x,\xi;s) - (1-\epsilon)\xi_{ij}(x,\xi;s) \right)^{q} ds = \int_{x-(1-\epsilon)\xi}^{x_{ij}^{F}(x,\xi) - (1-\epsilon)\xi_{ij}^{F}(x,\xi)} \frac{-\tau^{q}}{\mu_{i} + (1-\epsilon)\lambda_{j}} d\tau$$
(138)

(139)

$$=\frac{(x-(1-\epsilon)\xi)^{q+1} - (x_{ij}^F(x,\xi) - (1-\epsilon)\xi_{ij}^F(x,\xi))^{q+1}}{(\mu_i + (1-\epsilon)\lambda_j)(q+1)}$$

(140)

$$\leq M_{\lambda} \frac{(x - (1 - \epsilon)\xi)^{q+1}}{q+1} \tag{141}$$

DRAFT

where we have used the fact that for all $1 \le i \le m$, $1 \le j \le n$, one has

$$x_{ij}^{F}(x,\xi) - (1-\epsilon)\xi_{ij}^{F}(x,\xi) \ge 0$$
(142)

which is trivially satisfied since $(x_{ij}^F(x,\xi),\xi_{ij}^F(x,\xi)) \in \partial \mathcal{T}$ and $\epsilon > 0$. Consider now the following change of variables

$$\tau = \chi_{ij}(x,\xi;s) - (1-\epsilon)\zeta_{ij}(x,\xi;s), \tag{143}$$

$$d\tau = \left[\frac{d\chi_{ij}}{ds}(x,\xi;s) - (1-\epsilon)\frac{d\zeta_{ij}}{ds}(x,\xi;s)\right]ds$$
(144)

$$=\epsilon_{ij}\left(\mu_i - (1-\epsilon)\mu_j\right)ds \tag{145}$$

Thus, the left-hand-side of (133) becomes

$$\int_{0}^{v_{ij}^{F}(x,\xi)} \left(\chi_{ij}(x,\xi;\nu) - (1-\epsilon)\zeta_{ij}(x,\xi;\nu) \right)^{q} d\nu = \int_{x-(1-\epsilon)\xi}^{\chi_{ij}^{F}(x,\xi) - (1-\epsilon)\zeta_{ij}^{F}(x,\xi)} \frac{\tau^{q}}{\epsilon_{ij} \left(\mu_{i} - (1-\epsilon)\mu_{j} \right)} d\tau \tag{146}$$

$$\left(x - (1-\epsilon)\xi \right)^{q+1} - \left(v_{i}^{F}(x,\xi) - (1-\epsilon)\zeta_{ij}^{F}(x,\xi) \right)^{q+1}$$

$$=\frac{(x-(1-\epsilon)\xi)^{q+1} - (\chi_{ij}^{r}(x,\xi) - (1-\epsilon)\zeta_{ij}^{r}(x,\xi))^{r}}{-\epsilon_{ij}(\mu_{i} - (1-\epsilon)\mu_{j})(q+1)}$$
(147)

Given the definition of ϵ_{ij} given by (115), one has

$$-\epsilon_{ij}\left(\mu_i - (1-\epsilon)\mu_j\right) = \begin{cases} \mu_i - (1-\epsilon)\mu_j & \text{if } i \le j\\ (1-\epsilon)\mu_j - \mu_i & \text{if } i > j \end{cases}$$
(148)

Therefore, given the definition of ϵ (Equation (128)) in the case i > j and the ordering of the μ_i in the case $i \le j$, one has

$$-\epsilon_{ij}\left(\mu_i - (1 - \epsilon)\mu_j\right) > 0 \tag{149}$$

Besides, since $(\chi_{ij}^F(x,\xi),\zeta_{ij}^F(x,\xi)) \in \mathcal{T}$, one has $(\chi_{ij}^F(x,\xi) - (1-\epsilon)\zeta_{ij}^F(x,\xi)) > 0$ and (147) becomes

$$\int_{0}^{\nu_{ij}^{r}(x,\xi)} \left(\chi_{ij}(x,\xi;\nu) - (1-\epsilon)\zeta_{ij}(x,\xi;\nu) \right)^{q} d\nu \le M_{\lambda} \frac{(x-(1-\epsilon)\xi)^{q+1}}{q+1}$$
(150)

which concludes the proof.

Remark 11: Notice that (149) also implies that, for any $(x,\xi) \in \mathcal{T}$ and $1 \le i \le m$, $1 \le j \le n$ the function

$$\nu \in [0, \nu_{ij}^F(x, \xi)] \mapsto \chi_{ij}(x, \xi; \nu) - (1 - \epsilon)\zeta_{ij}(x, \xi; \nu)$$
(151)

October 1, 2018

is strictly decreasing, in particular the following inequality holds

$$0 \le \chi_{ij}^F(x,\xi) - (1-\epsilon)\zeta_{ij}^F(x,\xi) \le x - (1-\epsilon)\xi$$
(152)

which will be useful in the proof of Proposition 6.1.

Proof of Proposition 6.1: Define

$$\bar{\lambda} = \max\{\lambda_n, \mu_1\}, \quad \underline{\lambda} = \max\left\{\frac{1}{\lambda_1}, \frac{1}{\mu_n}\right\},$$
(153)

$$\bar{\sigma} = \max_{i,j} \{ \sigma^{++}, \sigma^{-+}, \sigma^{+-}, \sigma^{--} \}, \quad \bar{q} = \max_{i,j} \{ q_{ij} \}$$
(154)

$$M = \left(n\bar{\lambda}\underline{\lambda}\bar{q} + 1\right)(n+m)\bar{\sigma}M_{\lambda},\tag{155}$$

$$\bar{\phi} = \max_{i,j} \max_{(x,\xi)\in\mathcal{T}} \left\{ |\varphi_{i,j}(x,\xi)|, \ |\psi_{i,j}(x,\xi)| \right\}$$
(156)

Let now $q \in \mathbb{N}$ and assume that

$$\forall (x,\xi) \in \mathcal{T}, \ \forall i = 1, ..., nm + m^2$$
 $|\Delta H_i(x,\xi)| \le \bar{\phi} \frac{M^q (x - (1 - \xi))^q}{q!}$ (157)

Then, for $1 \le i \le m$, $1 \le j \le n$, $(x, \xi) \in \mathcal{T}$ one has

$$\begin{aligned} \left| \Phi_{ij}[\Delta \mathbf{H}](x,\xi) \right| &\leq \int_{0}^{s_{ij}^{F}(x,\xi)} \left| \sum_{k=1}^{n} \sigma_{kj}^{++} \Delta K_{ik}(x_{ij}(x,\xi;s), \xi_{ij}(x,\xi;s)) + \sum_{p=1}^{m} \sigma_{pj}^{-+} \Delta L_{ip}(x_{ij}(x,\xi;s), \xi_{ij}(x,\xi;s)) \right| ds \quad (158) \end{aligned}$$

using (132) and (157), this yields

$$\left|\Phi_{ij}[\Delta\mathbf{H}](x,\xi)\right| \le (n+m)\bar{\sigma} \cdot \int_{0}^{s_{ij}^{F}(x,\xi)} \bar{\phi} \frac{M^{q}\left(x_{ij}(x,\xi;s) - (1-\epsilon)\xi_{ij}(x,\xi;s)\right)^{q}}{q!} ds$$
(159)

$$\leq (n+m)\bar{\sigma}\frac{\bar{\phi}M^{q}}{q!}M_{\lambda}\frac{(x-(1-\xi))^{q+1}}{q+1}$$
(160)

$$\leq \bar{\phi} \frac{M^{q+1}(x - (1 - \epsilon)\xi)^{q+1}}{(q+1)!} \tag{161}$$

Similarly, for $1 \le i, j \le m$, one gets, using (157)

$$\begin{aligned} \left|\Psi_{ij}[\Delta\mathbf{H}](x,\xi)\right| &\leq \bar{\lambda}\underline{\lambda}\bar{q}(n+m)\bar{\sigma}\sum_{r=1}^{n}\int_{0}^{s_{ir}^{F}(\chi_{ij}^{F}(x,\xi),0)}\bar{\phi}\frac{M^{q}\left(x_{ir}(\chi_{ij}^{F}(x,\xi),0;s)-(1-\epsilon)\xi_{ir}(\chi_{ij}^{F}(x,\xi),0;s)\right)^{q}}{q!}ds \\ &+ (n+m)\bar{\sigma}\int_{0}^{v_{ij}^{F}(x,\xi)}\bar{\phi}\frac{M^{q}\left(\chi_{ij}(x,\xi;\nu)-(1-\epsilon)\zeta_{ij}(x,\xi;\nu)\right)^{q}}{q!}d\nu \end{aligned}$$
(162)

Then, using (132) at $(x,\xi) = (\chi_{ij}^F(x,\xi), 0)$ and (133) yields

$$\left|\Psi_{ij}[\Delta \mathbf{H}](x,\xi)\right| \leq \bar{\lambda}\underline{\lambda}\bar{q}(n+m)\bar{\sigma}n\bar{\phi}M_{\lambda}M^{q}\frac{\left(\chi_{ij}^{F}(x,\xi)-(1-\epsilon)\zeta_{ij}^{F}(x,\xi)\right)^{q+1}}{(q+1)!} + (n+m)\bar{\sigma}\bar{\phi}\frac{M^{q}M_{\lambda}(x-(1-\epsilon)\xi)^{q+1}}{(q+1)!} \quad (163)$$

Inequality (152) yields

$$\left|\Psi_{ij}[\Delta \mathbf{H}](x,\xi)\right| \le \left(n\bar{\lambda}\underline{\lambda}\bar{q}+1\right)(n+m)\bar{\sigma}\bar{\phi}M_{\lambda}\frac{M^{q}(x-(1-\epsilon)\xi)^{q+1}}{(q+1)!}$$
(164)

$$\leq \bar{\phi} \frac{M^{q+1}(x - (1 - \epsilon)\xi)^{q+1}}{(q+1)!} \tag{165}$$

which concludes the proof.

Proposition 6.1 directly leads to Theorem 3.2, since by the same procedures presented in [7] and [12], one has that (127) converges and

$$|\mathbf{H}(x,\xi)| = \left|\sum_{q=0}^{+\infty} \Delta \mathbf{H}^q(x,\xi)\right| \le \bar{\phi} \mathrm{e}^{M(x-(1-\epsilon)\xi)}.$$
(166)

VII. CONCLUDING REMARKS

We have presented boundary control designs for a general class of linear first-order hyperbolic systems: an output-feedback law for stabilization of heterodirectional systems and a tracking controller for motion planning for homodirectional systems.

These results bridge the gap with the results of, e.g. [22], where the null (or weak) controllability of (n + m)-state heterodirectional states is proved but no explicit design is given.

Our results open the door for a large number of related problems to be solved, e.g. collocated observer design, disturbance rejection, similarly to [1], parameter identification as in [11], output-feedback adaptive control as in [3], and stabilization of quasilinear systems as in [7].

Another important question concerns the degree of freedom given by Equation (41) in the control design. The effect of the boundary value of the kernels on the transient performances of the closed-loop system is non-trivial, yet crucical for applications.

ACKNOWLEDGEMENTS

The authors would like to thank Jean-Michel Coron for his encouragement and fruitful discussions.

References

- O.M. Aamo. Disturbance rejection in 2x2 linear hyperbolic systems. *Automatic Control, IEEE Transactions on*, PP(99):1, 2012.
- [2] S. Amin, F. Hante, and A. Bayen. *Hybrid Systems: Comp*, chapter On stability of switched linear hyperbolic conservation laws with reflecting boundaries, pages 602–605. Springer-Verlag, 2008.
- [3] P. Bernard and M. Krstic. Adaptive output-feedback stabilization of non-local hyperbolic PDEs. Automatica, vol. 50, pp. 2692–2699, 2014.
- [4] J.-M. Coron. Control and Nonlinearity. American Mathematical Society, 2007.
- [5] J.-M. Coron, G. Bastin, and B. d'Andréa-Novel. Dissipative boundary conditions for one-dimensional nonlinear hyperbolic systems. SIAM Journal on Control and Optimization, 47(3):1460–1498, 2008.
- [6] J.-M. Coron, B. d'Andréa-Novel, and G. Bastin. A lyapunov approach to control irrigation canals modeled by saint-venant equations. *Proceedings of the 1999 European Control Conference, Karlsruhe, Germany*, 1999.
- [7] J.-M. Coron, R. Vazquez, M. Krstic, and G. Bastin. Local exponential h^2 stabilization of a 2 × 2 quasilinear hyperbolic system using backstepping. *SIAM Journal on Control and Optimization*, 51(3):2005–2035, 2013.
- [8] Jean-Michel Coron and Georges Bastin. Dissipative boundary conditions for one-dimensional quasi-linear hyperbolic systems: Lyapunov stability for the C¹-norm. Preprint, 2014.
- [9] J. de Halleux, C. Prieur, J.-M. Coron, B. d'Andréa-Novel, and G. Bastin. Boundary feedback control in networks of open channels. *Automatica*, 39(8):1365 – 1376, 2003.
- [10] F. Di Meglio. Dynamics and control of slugging in oil production. PhD thesis, MINES ParisTech, 2011.
- [11] F. Di Meglio, D. Bresch-Pietri, and U. J. F. Aarsnes. An adaptive observer for hyperbolic systems with application to underbalanced drilling. In *Proceeding of the 2014 IFAC World Congress*, pages 11391–11397, 2014.
- [12] F. Di Meglio, R. Vazquez, and M. Krstic. Stabilization of a system of n + 1 coupled first-order hyperbolic linear pdes with a single boundary input. *Automatic Control, IEEE Transactions on*, 58(12):3097–3111, 2013.
- [13] A. Diagne, G. Bastin, and J.-M. Coron. Lyapunov exponential stability of 1-d linear hyperbolic systems of balance laws. *Automatica*, 48(1):109 – 114, 2012.
- [14] S. Djordjevic, O.H. Bosgra, P.M.J. Van den Hof, and D. Jeltsema. Boundary actuation structure of linearized two-phase flow. In American Control Conference (ACC), 2010, pages 3759 –3764, 30 2010-july 2 2010.
- [15] S. Dudret, K. Beauchard, F. Ammouri, and Rouchon P. Stability and asymptotic observers of binary distillation processes described by nonlinear convection/diffusion models. *Proceedings of the 2012 American Control Conference, Montréal, Canada*, pages 3352–3358, 2012.
- [16] J. M. Greenberg and Ta Tsien Li. The effect of boundary damping for the quasilinear wave equation. J. Differential Equations, 52(1):66–75, 1984.
- [17] Martin Gugat, Markus Dick, and Günter Leugering. Gas flow in fan-shaped networks: classical solutions and feedback stabilization. SIAM J. Control Optim., 49(5):2101–2117, 2011.
- [18] M. Gugat and M. Herty. Existence of classical solutions and feedback stabilization for the flow in gas networks. ESAIM Control Optim. Calc. Var., 17(1):28–51, 2011.
- [19] H. Hochstadt. Integral Equations. Wiley-Interscience, New York, 1973
- [20] L. Hu and F. Di Meglio. Finite-time backstepping stabilization of 3 × 3 hyperbolic systems. *IEEE European Control Conference*, under review, 2015.

- [21] Ta Tsien Li. Global classical solutions for quasilinear hyperbolic systems, volume 32 of RAM: Research in Applied Mathematics. Masson, Paris; John Wiley & Sons, Ltd., Chichester, 1994.
- [22] Tatsien Li and Bopeng Rao. Strong (weak) exact controllability and strong (weak) exact observability for quasilinear hyperbolic systems. *Chinese Annals of Mathematics, Series B*, 31(5):723–742, 2010.
- [23] Tie Hu Qin. Global smooth solutions of dissipative boundary value problems for first order quasilinear hyperbolic systems. *Chinese Ann. Math. Ser. B*, 6(3):289–298, 1985. A Chinese summary appears in Chinese Ann. Math. Ser. A 6 (1985), no. 4, 514.
- [24] R. Vazquez and M. Krstic. Motion planning for homodirectional 2×2 hyperbolic linear PDEs. Presented at Symposium on Analysis and Control of Infinite-Dimensional Systems in the Engineering Sciences, Max Planck Institute for Dynamics of Complex Technical Systems, Magdeburg, Germany, 2010.
- [25] R. Vazquez and M. Krstic. Marcum Q-functions and explicit kernels for stabilization of linear hyperbolic systems with constant coefficients. Systems & Control Letters, 68:33–42, 2014
- [26] C.-Z. Xu and G. Sallet. Exponential stability and transfer functions of processes governed by symmetric hyperbolic systems. ESAIM: Control, Optimisation and Calculus of Variations, 7:421–442, 2002.