# arXiv:1504.03869v1 [astro-ph.GA] 15 Apr 2015

# The chemistry of planetary nebulae in the outer regions of M31

R.L.M. Corradi<sup>1,2</sup>, K.B. Kwitter<sup>3</sup>, B. Balick<sup>4</sup>, R.B.C. Henry<sup>5</sup>, and K. Hensley <sup>3</sup>

# ABSTRACT

We present spectroscopy of nine planetary nebulae (PNe) in the outskirts of M31, all but one obtained with the 10.4 m GTC telescope. These sources extend our previous study of the oxygen abundance gradient of M31 to galactocentric radii as large as 100 kpc. None of the targets are bona fide members of a classical, metal-poor and ancient halo. Two of the outermost PNe have solar oxygen abundances, as well as radial velocities consistent with the kinematics of the extended disk of M31. The other PNe have a slightly lower oxygen content ( $[O/H] \sim -0.4$ ) and in some cases large deviations from the disk kinematics. These PNe support the current view that the external regions of M31 are the result of a complex interaction and merger process, with evidence for a widespread population of solar-metallicity stars produced in a starburst that occurred ~2 Gyr ago.

Subject headings: galaxies: abundances – galaxies: individual (M31) – ISM: abundances – planetary nebulae: general

## 1. Introduction

Planetary nebulae (PNe) are valuable tracers of stellar populations in all types of galaxies. They are widely used as distance indicators, via the invariant bright cutoff of the PN luminosity function (PNLF; e.g. Ciardullo et al. 2002), and as tracers of the luminosity (Buzzoni, Arnaboldi, & Corradi 2006), dynamics (e.g. Merrett et al. 2006) and chemistry (e.g. Kwitter et al. 2012; Balick et al. 2013, hereafter papers I and II, respectively) of their stellar progenitors.

Recently, PNe have been used to determine the metallicity gradient in the disk of the nearby spiral galaxies M33 (Magrini, Stanghellini & Villaver 2009) and M31 (papers I and II). These gradients provide direct constraints to models of disk

formation and evolution. In particular, measurements in the outer regions of the disks have the power to test novel ideas such as the importance of external disturbances to produce extended young stellar disks (Werk et al. 2011). In the case of M31, it has been proposed that a tidal encounter with M33 that occurred about 3 Gyr ago would have produced a vast extended disk with homogeneous metallicity (Bernard et al. 2012, 2015). Such an extended disk has been reported before (Ibata et al. 2005), and PNe provide the opportunity to test its predicted chemical content. In earlier papers, we have studied PNe out to deprojected galactocentric distances of 60 kpc, finding nearly solar O/H abundances and a flat O/H gradient in these regions. In this work, we extend our study by obtaining high-quality spectra of another nine PNe at larger radii in the outskirts of M31.

# 2. Observations

The target PNe are listed in Table 1. All but one were selected from the list of Merrett et al. (2006) to be at large galactocentric distances and sufficiently bright to obtain high quality spectra with a 10m telescope. The putative halo PN M31-372 observed by Jacoby & Ford (1986) was addi-

 $<sup>^1 {\</sup>rm Instituto}$  de Astrofísica de Canarias, E-38200 La Laguna, Tenerife, Spain

<sup>&</sup>lt;sup>2</sup>Departamento de Astrofísica, Universidad de La Laguna, E-38206 La Laguna, Tenerife, Spain

<sup>&</sup>lt;sup>3</sup>Department of Astronomy, Williams College, Williamstown, MA 01267, USA

 $<sup>^4\</sup>mathrm{Department}$  of Astronomy, University of Washington, Seattle, WA 98195-1581, USA

 $<sup>^5\</sup>mathrm{H.L.}$ Dodge Department of Physics & Astronomy, University of Oklahoma, Norman, OK 73019, USA

Name	R.A. <sup>a</sup> [J2000]	$\mathrm{Dec}^{\mathrm{a}}$ [J2000]	$m(5007)^{a}$ [mag]	$\xi$ [deg]	$\eta$ [deg]	$d_{app}$ [deg]	$d_{app}$ [kpc]	$d_{disk}$ [kpc]	$V_{\odot,sys}^{a}$ [km s <sup>-1</sup> ]	
M2507	$00 \ 48 \ 27.2$	$+39\ 55\ 34.3$	21.23	1.10	-1.33	1.73	23.2	106.3	-147	180
M2538	$00 \ 36 \ 28.8$	$+39 \ 35 \ 26.4$	20.25	-1.21	-1.67	2.06	27.7	28.0	-426	110
M2539	$00 \ 36 \ 12.6$	$+39 \ 35 \ 41.9$	21.16	-1.26	-1.66	2.08	28.0	28.0	-426	110
M2541	$00 \ 35 \ 09.1$	$+39 \ 28 \ 25.2$	21.78	-1.46	-1.78	2.30	31.0	31.3	-456	80
M2543	$00 \ 35 \ 50.7$	$+42 \ 21 \ 04.5$	21.61	-1.27	1.09	1.68	22.6	105.8	-272	40
M2549	$00 \ 36 \ 27.2$	$+42\ 06\ 21.9$	21.35	-1.17	0.85	1.44	19.4	90.9	-17	290
M2566	$00 \ 49 \ 28.3$	+40 59 53.9	21.26	1.27	-0.26	1.30	17.4	73.8	-247	10
M2988	$00 \ 52 \ 00.0$	$+43 \ 03 \ 23.5$	21.98	1.69	1.81	2.48	33.3	36.2	-98	20
M31-372 <sup>b</sup>	$00 \ 46 \ 41.5$	+43 59 03.7	22.6	0.71	2.72	2.81	37.8	77.6	-60	100

TABLE 1 BASIC PROPERTIES OF THE TARGET PNE

<sup>a</sup>From Merrett et al. (2006), except for M31-372.

<sup>b</sup>Coordinates are from Jacoby & Ford (1986).  $V_{sys}$  (uncertainty 40 km s<sup>-1</sup>) and m(5007) (uncertainty 0.3 mag) are estimated from our spectrum.

NOTE.—The following parameters for M31 have been assumed throughout the paper: distance 770 kpc (Freedman & Madore 1990); center at RA(J2000)= 0 42 44.3 and Dec(J2000)=+41 16 09.0 (Merrett et al. 2006); disk inclination  $i=77^{\circ}.7$  (De Vaucouleurs 1958) and position angle PA=37°.7 (Merrett et al. 2006); heliocentric systemic velocity  $V_{sus}=-309$  kms (Merrett et al. 2006).

# tionally included.

Spectroscopy of eight of these PNe was obtained in different nights in October 2013 in service-queue mode at the 10.4m GTC telescope on the island of La Palma, Spain. The OSIRIS instrument was used in its longslit mode. The combination of grism R1000B and a slit width of 0''.8 provides a spectral dispersion of 0.21 nm per (binned  $\times 2$ ) pixel, a resolution of 0.63 nm, and a spectral coverage from 370 to 785 nm. Seeing varied between 0''.6 and 1''.1 (full width at half maximum), and spatial scale along the slit was 0''.254 per binned pixel. Data were generally obtained under photometric weather conditions and grey moon. The slit was oriented along the parallactic angle for all targets and standard stars. Total exposure times per target varied from 120 to 135 min, depending on the brightness of the source, split into three or four sub-exposures. The GTC calibration plan provides, in each observing night, at least one spectrophotometric standard to be used for flux calibration.

Additionally, the PN M2538 was observed with the Dual-Imaging Spectrograph at Apache Point Observatory (New Mexico, USA) in 2011 October. We observed through a 2" slit oriented along the parallactic angle. The B1000 grating provided coverage from 370 to 505 nm at 0.25 nm resolution; the R300 grating covered 520–960 nm at 0.70 nm resolution. Standard bias, flatfield, and emission-lamp exposures were taken and applied to the data. Flux calibration was obtained via observations of the standard star BD+28 4211. We obtained six 20 min integrations of M2538, which were co-added after calibration.

As PNe at the distance of M31 (770 kpc, see Table 1) are spatially unresolved, 1–D spectra were extracted and reduced using *twodspec* in IRAF<sup>1</sup>.

### 3. Physics and chemistry of the nebulae

The spectra of the target PNe are displayed in Figure 1. Emission-line fluxes were measured by multi-Gaussian fit using *splot*. These fluxes are the input for the abundance determinations, carried out with ELSA, our five-level atom code (Johnson et al. 2006). We used the same method as in Papers I and II, in order to produce a homogeneous set of data and abundance estimations.

<sup>&</sup>lt;sup>1</sup>IRAF is distributed by the National Optical Astronomy Observatory, which is operated by the Association of Universities for Research in Astronomy (AURA) under cooperative agreement with the National Science Foundation.

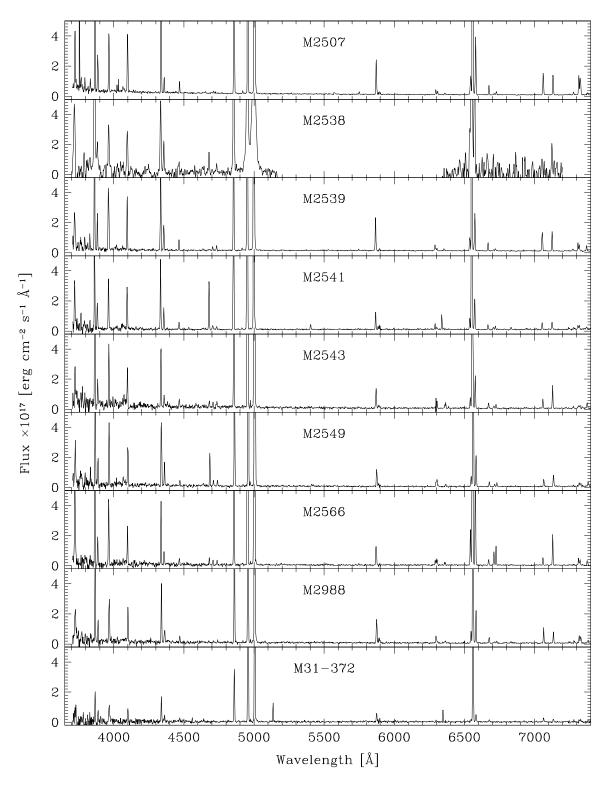


Fig. 1.— The spectra of the target PNe. For the lower S/N spectrum of M2538, regions with high noise have been masked, and the whole spectrum was smoothed with a boxcar of three pixels.

The reader is referred to those articles and to Milingo et al. (2010) for the details of the analvsis. The procedure includes corrections of the observed line fluxes for interstellar reddening, using the law of Savage & Mathis (1979), and for the contamination of the hydrogen Balmer lines by coincident recombination lines of He<sup>++</sup>. Dereddened fluxes were used to determine the electron temperature and density  $N_e$  and  $T_e$  with the appropriate line diagnostics. Note that  $T_e([O \text{ III}])$ was always properly determined, as the auroral line [O III]4363 was accurately detected in all PNe (Figure 1). The same applies for  $N_e([S II])$ , except for M31-372 and M2538 where the [S II]6717,6731 doublet could not be measured and a default  $N_e$  of  $10000 \text{ cm}^{-3}$  was assumed. In PNe where no direct low-ionization temperature diagnostic has been observed, the determination of the temperature to be used for calculating low-ionization abundances  $(T_e([N \text{ II}]))$  depends on whether HeII4686 is observed. If it is, we adopt the carefully derived result from Kaler (1986) that applies under this condition, i.e.  $T_e([N \text{ II}])=10300$  K. If not, then we derive  $T_e([N \text{ II}])$  from  $T_e([O \text{ III}])$  according to the prescription from Pagel et al. (1992).

The detected lines allowed the calculation of the abundances of several O, Ar, N, S, and Ne ions. Total abundances were then determined using ionization correction factors (icf) calculated as described in Kwitter & Henry (2001). The observed emission-line measurements, logarithmic reddening parameter  $c(H\beta)$ ,  $T_e$  and  $N_e$ , ionic and total abundances are listed in the tables in Appendix A. They indicate that none of the PNe presented in this paper fulfill the original definition by Peimbert & Torres-Peimbert (1983) for Galactic Type I PNe of having either  $\log(N/O) > -0.3$ or He/H > 0.125. This also applies to most of PNe studied in papers I and II, indicating at most a very moderate N and He enrichment for these bright PNe of M31. The PNe studied in this article also follow the relationships between O/H and other elemental abundances (such as N/O, Ne/H, and Ar/H) discussed in paper I.

### 4. Location of targets within M31

Figure 2 shows the position in the sky of the target PNe, including those discussed in papers I and II. The geometric transformations

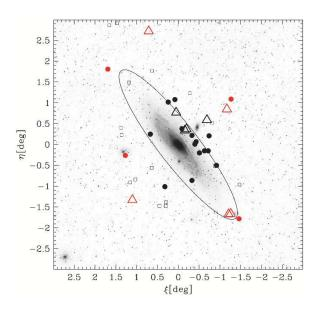


Fig. 2.— Location of the target PNe, overlaid on the DSS optical image. Circles and triangles indicate PNe with deviations from the model disk kinematics smaller and larger than 100 km s<sup>-1</sup>, respectively (see text). Red symbols are the PNe presented in this work, and black symbols those discussed in papers I and II. Squares indicate the HST/ACS fields studied by Bernard et al. (2015). The ellipse indicates the R<sub>25</sub> radius of M31.

of Huchra, Brodie & Kent (1991), with the parameters indicated in the Note of Table 1, were adopted to determine the R.A. and Dec offsets  $\xi$  and  $\eta$  from the center of M31. These offsets, and the total apparent distance  $d_{app}$  in the plane of the sky, are also listed in Table 1. The ellipse in the figure marks the R<sub>25</sub> radius of M31 (~30 kpc, see paper II). It corresponds to ~5 scale-lengths of the exponential bright disk of M31 (Walterbos & Kennicutt 1988), showing that the newly observed PNe are located well outside the familiar bright disk of M31.

These outer regions of M31 are surprisingly complex. A huge halo with a radius  $\geq$ 300 kpc and a smooth star density distribution has been identified (Ibata et al. 2007, 2014). A number of structures, such as streams, loops, and overdensity regions are seen in projection throughout the halo (Lewis et al. 2013; Ibata et al. 2014). They are mostly associated with accretion of satellite dwarf galaxies, as expected in the standard hierarchical halo formation scenario. The most prominent structure is the so-called Giant Stellar Stream (GSS), which is likely the latest, most metal enhanced accretion event associated with the streams. In addition, outside the usual bright disk of M31, a smooth "exodisk" was found to extend out to a galactocentric distance of ~40 kpc, with detections as far as ~70 kpc (Ibata et al. 2005). A set of globular clusters in this zone forms a coherent kinematic system that is similar to an extrapolation of M31's inner disk (Veljanoski et al. 2014).

As far as metallicity is concerned, there is a significant overlap between the stellar [Fe/H] content of the different structures in the outer regions of M31. Overall, the mean halo metallicity decreases with radius from  $[Fe/H] \sim -0.7$ at  $R \leq 30$  kpc to [Fe/H] $\sim -1.5$  at  $R \sim 150$  kpc, but the smooth halo component seems  $0.2 \, \mathrm{dex}$ more metal poor at all radii, and substructures span a wide range in metallicity covering roughly two orders of magnitude (Tanaka et al. 2010; The strongest evidence of Ibata et al. 2014). metal-rich stars in the halo (beyond the bound satellite galaxies) at  $\langle [Fe/H] \rangle \sim -0.5$  is found in the GSS (Ibata et al. 2014). As with the extended exodisk, Bernard et al. (2015) find an average value of  $[Fe/H] \sim -0.3$  for the several disk-like fields considered. Chapman et al. (2006) find several fields in M31's exodisk in which AGB stars have roughly solar metal abundances. Figure 8 in (Ibata et al. 2014) illustrates the complexity of the metallicity distribution in the outer regions of M31 caused by the overlapping halo (with its ancient and more recent components) and the extended disk.

Adopting the inclination and position angle of M31's inner disk, the deprojected distances in the plane of the disk for the target PNe,  $d_{disk}$ , are indicated in Table 1. The radial velocities of PNe provide useful insights into their possible relation to M31's extended disk. They are adopted from Merrett et al. (2006), except for M31–372 for which a rough estimate could be obtained from our spectra (Table 1). We compared them with the average velocity expected at each position according to the kinematic model of the extended disk presented by Ibata et al. (2005). The most significant differences ( $V_{diff} \geq 100 \text{ km s}^{-1}$ , see Table 1) are found in PNe M2507, M2538, M2539, M2549, and M31-372, suggesting that they may

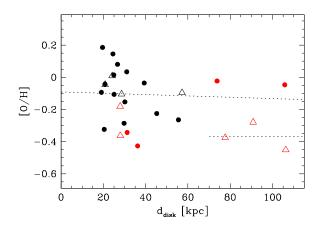


Fig. 3.— The O/H abundance radial gradient. Symbols are like in Figure 2. Dashed lines are described in the text.

instead be associated with the halo or some of its substructures.

Bernard et al. (2015) present colour-magnitude diagrams in fourteen HST/ACS fields sampling galactocentric distances similar to the PNe presented in this work. They cover regions of the extended disk of M31, or some of the substructures in the halo, none representing the metal– poor halo component. The positions in the sky of the HST fields are indicated by squares in Figure 2. While some of these fields are not far from our PNe, no noteworthy association can be identified, except for the case of M2538, M2539, and M2541 which seem related to the so-called Warp and G1 Clump, which are both disk components (but note the abovementioned deviations from the disk kinematics of two of these PNe).

# 5. M31 O/H abundance gradient

The O/H abundance radial gradient, compiled with all PNe studied in papers I and II (black symbols) and this work (red symbols), is presented in Figure 3. It extends the metallicity gradient from this type of object to galactocentric distances larger than 100 kpc, assuming that all PNe are located in the plane of the disk of M31. Sources with radial velocities consistent with the disk kinematics ( $V_{diff} < 100 \text{ km s}^{-1}$ , circles) are separated from those with large deviations from the disk kinematical model of Ibata et al. (2005, triangles). The graph shows that even at large distances PNe with solar metallicity and disk-like kinematics exist. A least-square-fit to sources with  $V_{diff} < 100 \text{ km s}^{-1}$  provides an almost flat metallicity slope ([O/H]= $-0.0909-0.0004 \times d_{disk}$ , with  $\langle [O/H] \rangle = -0.11$ ). It is indicated by the upper dashed line in the figure. As a note of caution, the two PNe with solar oxygen abundance at  $d_{disk} > 60$  kpc are M2543 and M2566. Both are located along the minor axis of M31's disk. Therefore their deprojection factors to the disk plane are large, and radial velocities are close to the systemic velocity of the galaxy. They do not appear to be associated with any major substructure in the halo (see also Merrett et al. 2006), although it should also be noted that that the GSS pervades a large portion of the outer regions of M31 out to 100 kpc, and its debris extend beyond the SE quadrant where it is more prominent (Ibata et al. 2014).

Figure 3 also shows that the three PNe at  $d_{disk} > 60$  kpc which deviate from the disk kinematics have a lower metallicity  $\langle \langle [O/H] \rangle = -0.37$ , lower dashed line). This indicates that they might be related to an older population, but their only slightly subsolar O/H seemingly precludes their association with the stars in the most metal-poor and ancient component of the halo identified by e.g. Ibata et al. (2014).

Before moving to a more general interpretation, two things should be noted. In this paper, we assume that the O/H abundance ratio in the PNe reflects the original oxygen content of the stellar progenitors, i.e. of the ISM from which these stars formed. There are some indication that oxygen may be enhanced in some AGB stars during the third dredge-up episodes, but this possible effect is neglected here as no clear conclusion has been drawn yet (Karakas & Lattanzio 2014; Henry et al. 2012; Delgado-Inglada et al. 2015).

Also, it should be recalled that our target PNe were selected to be bright enough to allow an accurate chemical analysis. Indeed, all lie within 2.4 mag from the bright cutoff of the PNLF. Richer (1993) in the LMC, and Jacoby & Ciardullo (1999) in M31, suggested that there might be a slight dependence of metallicity with the [O III] luminosity, but concluded that the luminosities of the brightest PNe are nearly independent of O/H. On the other hand, Magrini et al. (2004) did not find any trend of chemical abundances

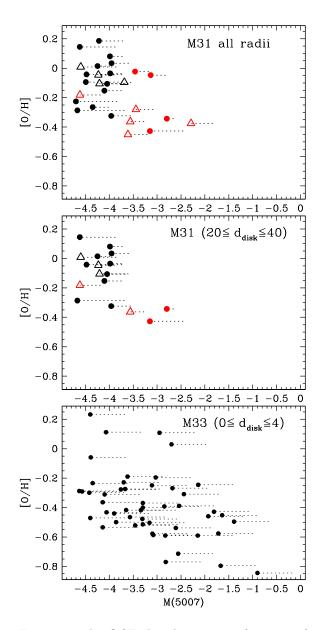


Fig. 4.— The O/H abundances as a function of the absolute [O III] magnitudes of PNe in M31 (top two panels, adopted distance 770 kpc) and in M33 (bottom panel, adopted distance 840 kpc). The dashed lines indicate the adopted extinction values (see text). For M31, symbols are like in Figure 2.

as a function of the [O III] luminosity for PNe in the LMC and our Galaxy, concluding that the chemical abundances derived from the brightest PNe are representative of the total PN population. Figure 4, compiled with our data of M31, shows some tendency of decreasing metallicity with [O III] luminosity. The upper panel displays our measured O/H abundances as a function of the absolute [O III] magnitude corrected for foreground and internal extinction using the  $c(H\beta)$ values determined in our spectra. PNe in the brightest magnitude bin  $(M(5007) \le -3.7)$  have some spread in metallicity, but on average have higher O/H abundances than PNe in the next magnitude bin. To minimize the effects of the – albeit shallow - abundance gradient, the middle panel confirms that the trend persists if sources are selected in a more limited range of galactocentric distances. A similar relation is also seen seen in M33 (lower panel), where we have used the data from Magrini, Stanghellini & Villaver (2009), which were dereddened adopting the M33 foreground and internal extinction from Cepheids (Freedman et al. 2001). The decrease of mean metallicity with the [O III] luminosity may explain why the dispersion in the radial gradient of M31 at  $d_{disk} < 40$  kpc is increased, compared to the corresponding graphs in papers I and II, with the addition of the slightly fainter PNe presented in this work.

In a standard scenario where metallicity of a galaxy increases with time and the PN progenitors do not form or destroy oxygen, the observed correlation between luminosity and O/H content is qualitatively consistent with the hypothesis that the most luminous PNe are produced by younger, i.e. more massive progenitors than fainter PNe. The hydrodynamical simulations by Schönberner et al. (2007, see also Méndez et al. 2008 and Ciardullo 2010) support such a view and provide further constraints to the stellar masses of our target PNe. Schönberner et al. (2007) found that only PNe with central stars masses  $>0.6 M_{\odot}$ can attain the [O III] luminosity of the bright cutoff of the PNLF if accompanied by sufficiently delayed optically thin/thick transition of the nebular gas. Adopting the empirical initial-to-final mass relationships of Catalan et al. (2008), these relatively high core masses imply progenitors with an initial mass larger than  $\sim 2 M_{\odot}$ . Our new targets are between 1 and 2 magnitudes below the PNLF cutoff. These slightly fainter magnitudes can either correspond to the most luminous PNe that have started to fade, or by PNe from slightly

less massive progenitors at the their maximum luminosity. Figure 7 in Schönberner et al. (2007) shows for instance that PNe with core masses of  $0.565 \,\mathrm{M}_{\odot}$  (initial masses  $\sim 1.5 \,\mathrm{M}_{\odot}$ ) are not able to reach the [O III] luminosities of our targets. We adopt this value as the lower limit for the PN progenitors studied in this work. On the other side, it should be considered that with increasing mass the number of progenitors decreases (according to the standard IMF), and the duration of the high [O III] luminosity phase of their nebulae becomes much shorter (Schönberner et al. 2007). Therefore, statistically, it is unlikely to find very massive progenitors among our targets. A rough upper limit of  $\sim 2.5 \, \mathrm{M}_{\odot}$  may be assumed, considering that none of them is a type I PN (Phillips 2001). We conclude that the PNe presented in this work are expected to be produced by stars with masses roughly between  $1.5 M_{\odot}$  and  $2.5 M_{\odot}$ . The lifetime of these stars is  $\leq 3.5$  Gyr. This mass range is also consistent with the modest nitrogen enhancement of the target nebulae, because the solar-metallicity models of Karakas (2010) predict significant N overabundances only for significantly more massive progenitors  $(>4 M_{\odot})$  such as observed in some Galactic bipolar nebulae (Corradi & Schwarz 1995).

It is important to note that our arguments are purely based on single-star evolution considerations. They do not tackle the problem that the PNLF cutoff magnitude is the same in all galaxies, even in older stellar populations where  $\geq 2 M_{\odot}$  stars are not found (Ciardullo et al. 2002; Ciardullo 2010). This may require alternative channels of PN production to populate the bright end of the PNLF, such as mergers or mass accretion in interacting binaries (Ciardullo et al. 2005; Soker 2006). In such case, our mass estimates would not be valid. However, low-mass progenitors would not be expected to have the high metallicity that we measure. In addition, as discussed in the next section, there is independent evidence that in the outer regions of M31 2  $M_{\odot}$  stars with solar metallicity do exist.

# 6. Conclusions

We have identified two PNe at very large galactocentric distances with solar oxygen abundances and radial velocities consistent with that of the extended disk of M31. Their stellar progenitors, according to single-star evolutionary theories, are estimated to be in the range  $1.5-2.5 \text{ M}_{\odot}$ . These two additional objects support our previous conclusion (paper II) that the luminous PNe found outside the disk of M31 trace a burst of star formation that occurred <3 Gyr ago. This interpretation is also fully consistent with the results of Bernard et al. (2015), who detect trace of such a recent starburst in all the HST fields studied, which span a similar galactocentric distance range as our PNe. A similar starburst of solar metallicity stars is also found throughout the disk of M31 by the Panchromatic Hubble Andromeda Treasury (Ben Williams, private communication), as well as in the outer disk of M33 (Bernard et al. 2012). The most likely explanation for the luminous oxygen-rich PNe in M31's exodisk is that the observed, relatively massive stars found in the outer regions of M31 are part of the thin disk that has been kicked out during a recent encounter with M33, and/or following the impact with the unidentified progenitor of the Giant Stellar Stream (e.g. McConnachie et al. 2009; Bernard et al. 2012, 2015).

Three other PNe in the outer regions of M31 have O/H abundances ~0.4 dex lower, and show significant deviations from the kinematics of M31's exodisk. It is possible that they belong to one or another of the halo's substructures discussed in the literature. No bona fide PN belonging to the smooth, mostly metal-poor, ancient halo described by Ibata et al. (2014) has been found vet. Nor would this be expected since the ancient PNe will be far fainter than the younger ones. Assuming a total luminosity of the smooth halo component of  $\sim 10^{-9}$  L<sub> $\odot$ </sub> (Ibata et al. 2014) and a luminosity-specific PN number of  $\sim 10^{-7}$ (Buzzoni, Arnaboldi, & Corradi 2006), some  $10^2$ halo PNe are expected, but only a tenth of them within two magnitudes from the bright cutoff of the PNLF, which is the luminosity range that we have explored so far. The number could be even smaller considering that, in old stellar populations, AGB stars with core masses  $\leq 0.55$  M<sub> $\odot$ </sub> may not produce PNe, either because the post-AGB evolution of the core is too slow to "light up" the nebulae before they disperse, or because stars escape the AGB phase (Buzzoni, Arnaboldi, & Corradi 2006).

Given the complexity of the outer regions of

M31 and the small number of PNe available, our interpretation should be considered as speculative. However, it fits well into the modern view of a rich interaction and merger history for M31, providing independent support to the results obtained using other classes of stars, and adding complementary information about chemical elements that are best studied in ionized nebulae.

The results of this paper are based on observations made with (1) the Gran Telescopio Canarias (GTC), installed at the Spanish Observatorio del Roque de los Muchachos of the Instituto de Astrofísica de Canarias, in the island of La Palma and (2) the 3.5 m telescope at Apache Point Observatory in Sunspot, New Mexico. The Apache Point Observatory 3.5-meter telescope is owned and operated by the Astrophysical Research Consortium. R.L.M.C. acknowledges funding from the Spanish AYA2012-35330 grant. B.B., K.B.K., and R.B.C.H. are grateful to our institutions and to the NSF for support under grants AST-0806490, AST-0808201, AST-0806577, respectively. This research has made use of the USNOFS Image and Catalogue Archive operated by the United States Naval Observatory, Flagstaff Station (http://www.nofs.navy.mil/data/fchpix/).

Facilities: GTC (OSIRIS); APO (DIS); SDSS SkyServer

# REFERENCES

- Balick, B., Kwitter, K. B., Corradi, R. L. M. & Henry, R. B. C. 2013, ApJ, 774, 3 (Paper II)
- Bernard, E. J., Ferguson, A. M. N., Barker, M. K., et al. 2012, MNRAS, 420, 2625
- Bernard, E. J., Ferguson, A. M. N., Richardson, J. C., et al. 2015, MNRAS, 446, 2789
- Buzzoni, A., Arnaboldi, M., & Corradi, R.L.M. 2006, MNRAS, 368, 877
- Catalán, S., Isern, J., García–Berro, E., & Ribas, I. 2008, MNRAS, 387, 1693
- Chapman, S. C., Ibata, R., Lewis, G. F., et al. 2006, ApJ, 653, 255

Ciardullo, R., 2010, PASA, 27, 149

Ciardullo, R., Feldmeier, J. J., Jacoby, G. H., et al. 2002, ApJ, 577, 31

- Ciardullo, R., Sigurdsson, S., Feldmeier, J. J., & Jacoby, G. H. 2005, ApJ, 629, 499
- Corradi, R. L. M., & Schwarz, H. E. 1995, A&A, 293, 871
- Courteau, S., Widrow, L. M., McDonald, M., et al. 2011, ApJ, 739, 20
- De Vaucouleurs, G. 1958, ApJ, 128, 465
- Delgado-Inglada, G., Rodríguez, M., Peimbert, M., Stasińska, G., & Morisset, C. 2015, MN-RAS, in press
- Freedman, W.L., & Madore, B.F. 1990, ApJ, 365, 186
- Freedman, W. L., Madore, B. F., Gibson, B. D., et al. 2001, ApJ, 553, 47
- Henry, R. B. C., Speck, A., Karakas, A. I., Ferland, G. J., & Maguire, M. 2012, ApJ, 749, 61
- Huchra, J. P., Brodie, J. P., & Kent, S. M. 1991, ApJ, 370, 495
- Ibata, R. A., Chapman, S., Ferguson, A. M. N., et al. 2005, ApJ, 634, 287
- Ibata, R. A., Martin, N. F., Irwin, M., et al. 2007, ApJ, 671, 1591
- Ibata, R. A., Lewis, G. F., McConnachie, A. W., et al. 2014, ApJ, 780, 128
- Jacoby, G. H., & Ford, H. C. 1986, ApJ, 304, 490
- Jacoby, G. H., & Ciardullo, R. 1999, ApJ, 515, 169
- Johnson, M. D., Levitt, J. S., Henry, R. B. C., & Kwitter, K. B. 2006, in IAU Symp. 234, Planetary Nebulae in our Galaxy and Beyond, eds. M.J. Barlow & R. Mendez (Cambridge: Cambridge Univ. Press), 439
- Kaler, J. B. 1986, ApJ, 308, 322
- Karakas, A. I. 2010, MNRAS, 403, 1413
- Karakas, A. I., Lattanzio, J. C. 2014, PASA, 31, 30
- Kwitter, B., & Henry, R. B. C. 2001, ApJ, 562, 804

- Kwitter, B., Lehman, E. M. M., Balick, B., & Henry, R. B. C. 2012, ApJ, 753, 12 (Paper I)
- Lewis, G. F., Braun, R., McConnachie, A. W., et al. 2013, ApJ, 763, 4
- Magrini, L., Corradi, R. L. M., Leisy, P, et al. 2004, in Asymmetrical Planetary Nebulae III: Winds, Structure and the Thunderbird, M. Meixner, J.H. Kastner, B. Balick & N. Soker eds, ASP Conf.Proc. Vol. 313, p.42
- Magrini, L., Stanghellini, L. & Villaver, E. 2009, ApJ, 696, 729
- McConnachie, A.W., Irwin, M.J., Ibata, R. A., et al. 2009, Nature, 461, 66
- Méndez, R. H., Teodorescu, A. M., Schönberner, D., Jacob, R., & Steffen, M. 2008, ApJ, 681, 325
- Merrett, H. R., Merrifield, M. R., Douglas, N. G., et al. 2006, MNRAS, 369, 120
- Milingo, J. B., Kwitter, K. B., Henry, R. B. C., & Souza, S. P. 2010, ApJ, 711, 619
- Pagel, B. E. J., Simonson, E. A., Terlevich, R. J., & Edmunds, M. G. 1992, MNRAS, 255, 325
- Peimbert, M., & Torres-Peimbert, S. 1983, in Planetary Nebulae, IAU Symp. N. 103, Flower ed., p. 233
- Phillips, J.P. 2001, MNRAS, 326, 1041
- Richer, M. G. 1993, ApJ, 415, 240
- Savage, B. D., & Mathis, J. S. 1979, ARA&A, 17, 73
- Schönberner, D., Jacob, R., Steffen, M., & Sandin, C. 2007, A&A, 473, 467

Soker, N. 2006, ApJ, 640, 966

- Tanaka, M., Masashi, C., Komiyama, Y., et al. 2010 ApJ, 708, 1168
- Veljanoski, J., Mackey, A. D., Ferguson, A. M. N., et al. 2014, MNRAS, 442, 2929
- Walterbos, R., & Kennicutt, R. 1988, A&A, 198, 61

Werk, J. K. et al. 2011, ApJ, 735, 71

This 2-column preprint was prepared with the AAS  ${\rm IAT}_{\rm E}\!{\rm X}$  macros v5.2.

### A. Flux measurements and computed properties

Table 2 lists the emission-line measurements of all observed PNe. Column entries are as follows: the first column lists the ion and wavelength designation of each line:  $f(\lambda)$  gives the value of the reddening function, normalized to  $H\beta = 0$ ; and the following lines show the measured flux relative to  $H\beta = 100$ . At the bottom of each column, for each nebula we list the log of the total observed H $\beta$  flux through the spectrograph slit. Note that the latter may differ from the magnitude in Merrett et al. (2006), as not all observations were obtained in photometric nights and no attempt was done to account for slit slosses. Table 3 contains the logarithmic reddening parameter,  $c(H\beta)$ , and the derived  $N_e$  and  $T_e$  of each nebula and the corresponding diagnostics. Tables 4-6 display their ionic abundances. They also show the temperatures adopted from Table 3 that were used to calculate them. Asterisks denote values that were used in the brightness-weighted mean values (wm) in lines below them. Also included for each elements is the derived ionization correction factor (*icf*), calculated as described in Kwitter & Henry (2001). Table 7 lists the total abundances. Note that the ELSA code determines uncertainties in the dereddened line intensities including the uncertainty in  $c(H\beta)$ . Uncertainties in temperature and density diagnostics incorporate the errors in their constituent lines, and ionic abundance uncertainties include errors in the relevant line intensities, temperature, and density. Final abundances incorporate errors in the ionic abundances, but not on the *icf*. For more details, see for example Milingo et al. (2010). Note also that the calculation of a reliable sulfur abundance with the adopted *icf* scheme requires the measurement of  $S^{2+}$ , that is estimated to be significantly more abundant than  $S^+$  in all targets. Therefore, in the cases where no  $S^{2+}$  lines could be measured we do not quote the S/H and S/O total abundances.

TABLE 2								
LINE IDENTIFICATION AND OBSERVED FLUXES								

Ident.	$\mathrm{f}(\lambda)$	M2507	M2538	M2539	M2541	M2543	M2549	M2566	M2988	M31-372
[O II] λ 3727	0.292	24.8	61.5	20.9	33.1	26.8	27.4	84.9	27.1	
HeII+H9 $\lambda$ 3835	0.262	4.55		6.03						
[Ne III] $\lambda$ 3869	0.252	44.2	107	84.9	61.9	93.1	94.9	108	68.2	48.3
$He_1 + H8 \lambda 3889$	0.247	13.8	8.83:	16.7	15.1	16.0	17.6	19.5	13.2	18.8
[Ne III]+H $\epsilon \lambda$ 396		28.9	33.0:	36.4	36.8	42.3	46.5	51.5	34.2	34.1
$He_1 + He_{II} \lambda 4026$	0.209			2.22						
$[S II] \lambda 4071$	0.196			1.24			4.76	3.56		
HeII $\lambda$ 4100	0.188		$0.116^{a}$		$0.435^{a}$		$0.308^{\rm a}$	$6.26(-2)^{a}$		
H $\delta$ $\lambda$ 4101	0.188	24.3	$29.3^{\mathrm{a}}$		$25.2^{a}$		$25.0^{\mathrm{a}}$	$25.8^{a}$		22.6
He II $\lambda$ 4339	0.124		$0.215^{\rm a}$	$2.27(-2)^{\rm a}$	$0.775^{a}$	$0.105^{a}$	$0.557^{\rm a}$	$0.113^{a}$		
$H\gamma \lambda 4340$	0.124	44.5	$46.4^{\rm a}$	$46.0^{\mathrm{a}}$	$43.2^{a}$	$45.0^{a}$	$44.2^{a}$	$43.5^{a}$	48.6	42.2
$[O'III] \lambda 4363$	0.118	6.39	18.6	12.9	13.5	8.33	16.0	8.90	9.96	10.3
HeI $\lambda$ 4472	0.090	4.30	7.63::	4.91	4.21	5.66	3.79	5.32	5.35	6.05
He II $\lambda$ 4542	0.072				1.62					
N III+O II $\lambda$ 4640	0.048				1.14		2.70			
C III+O II $\lambda$ 4650	0.045				0.901					
HeII $\lambda$ 4686	0.036		12.1:	0.971	32.5	4.62	23.8	4.95		
Hei+[Ar IV] $\lambda$ 471					2.44		4.39	3.69		
$[Ar IV] \lambda 4740$	0.023		4.41	2.46	1.69	5.48	4.53	3.43		
He II $\lambda$ 4859	0.000		$0.488^{a}$	$4.85(-2)^{a}$	1.62 <sup>a</sup>	0.226 <sup>a</sup>	1.20 <sup>a</sup>	$0.242^{a}$		
$H\beta \lambda 4861$	0.000	100	100 <sup>a</sup>	100 <sup>a</sup>	100 <sup>a</sup>	100 <sup>a</sup>	100 <sup>a</sup>	100 <sup>a</sup>	100	100
HeI $\lambda$ 4922	-0.021	1.10		1.38	1.18					
$[O III] \lambda 4959$	-0.030	232	479	378	324	418	415	427	311	324
$[O III] \lambda 5007$	-0.042	697	1498	1140	978	1270	1243	1302	948	985
[Fe VI] $\lambda$ 5147	-0.074			0.421						
He II $\lambda$ 5412	-0.134				2.88		1.79			
[Cl III] $\lambda$ 5538	-0.161			0.466	2.00					
[N II] $\lambda$ 5755	-0.207	1.24		0.755				1.30		
HeI $\lambda$ 5876	-0.231	16.8	18.8::	17.8	12.3	17.9	13.7	17.2	19.4	17.0
$[O I] \lambda 6300$	-0.313	2.41		2.95	3.41				5.26	
He II $\lambda$ 6311	-0.315	2.41		2.00	$0.123^{a}$					
[S III] $\lambda$ 6312	-0.315	1.67		$1.08^{a}$	1.07 <sup>a</sup>					
$[O I] \lambda 6364$	-0.325	0.753		1.17	0.854				2.15	
[N II] $\lambda$ 6548	-0.358	9.52	33.6::	7.35	8.42	9.48	8.48	27.6	9.89	5.22
He II $\lambda$ 6560	-0.360		1.79 <sup>a</sup>	$0.146^{a}$	$4.65^{a}$	$0.702^{\rm a}$	$3.68^{\rm a}$	$0.742^{\rm a}$		
H $\alpha$ $\lambda$ 6563	-0.360	326	331 <sup>a</sup>	311 <sup>a</sup>	295 <sup>a</sup>	319 <sup>a</sup>	318 <sup>a</sup>	314 <sup>a</sup>	357	334
[N II] $\lambda$ 6584	-0.364	27.9	80.0	21.4	250	26.6	26.5	85.4	27.8	15.5
HeI $\lambda$ 6678	-0.380	4.34		4.60	3.32	4.77	3.92	4.85	5.07	4.79
[S II] $\lambda$ 6716	-0.387	0.758		0.717	1.69	2.22	1.99	10.6	1.03	4.15
$[S II] \lambda 6731$	-0.389	1.56		1.12	2.66	3.00	2.90	10.0 14.9	$1.00 \\ 1.50$	
HeI $\lambda$ 7065	-0.333	1.50		11.12	5.29	7.27	6.25	6.13	11.6	8.22
[Ar III] $\lambda$ 7136	-0.443 -0.453	10.3 10.4	17.7::	10.8	5.29 5.37	16.6	10.20	22.1	9.09	6.38
HeI $\lambda$ 7281	-0.435 -0.475	10.4 1.24							5.05	
$[O II] \lambda 7324$	-0.475 -0.481	$1.24 \\ 18.9$		7.91	5.58	4.42	5.27	8.61	11.8	6.95
[O II] $\lambda$ 7324 [Ar III] $\lambda$ 7751	-0.481 -0.539	2.77		2.34		$\frac{4.42}{3.97}$	3.27 3.66	4.89	2.04	0.95
[S III] $\lambda$ 9532	-0.539 -0.632	2.11	148::	2.34		5.97	5.00	4.09	2.04	
	-0.052									
$\log F(H\beta)^{b}$		-15.05	-15.05	-15.12	-15.23	-15.26	-15.26	-15.26	-15.31	-15.64

<sup>a</sup>Deblended

 $^{\rm b}\mathrm{In~erg~cm^{-2}~s^{-1}}$  as measured in our extracted spectra

	Maran	Marao	16500	3.605.41	105.40
	M2507	M2538	M2539	M2541	M2543
$c(H\beta)$	0.17	0.18	0.12	0.06	0.13
$T_e([O III])$	$11300{\pm}650$	$12700{\pm}750$	$12250 \pm 700$	$13150{\pm}800$	$10250{\pm}500$
$T_e([N II])$	$16000 \pm 4450$	$10300^{\rm b}$	$15950 {\pm} 1750$	$10300^{\rm b}$	$10300^{\mathrm{b}}$
$T_e([O II])$				$21950 {\pm} 18100$	
$T_e([S II])$					
$N_e([S II])$	$12200^{+14750}_{-12200}$	$10000^{b}$	$3000 \pm 1600$	$3050 {\pm} 1650$	$1650{\pm}800$
	M2549	M2566	M2988	M31-372	
$c(H\beta)$	0.15	0.12	0.29	0.19	
$T_e([O III])$	$12950 {\pm} 800$	$10350{\pm}500$	$12250 \pm 700$	$11950 {\pm} 650$	
$T_e([N II])$	$10300^{\rm b}$	$10400{\pm}700$	$12350 \pm 350^{\rm a}$	$12200 \pm 350^{\rm a}$	
$T_e([O II])$		$14350 {\pm} 5850$			
$T_e([S II])$		$10250 {\pm} 3500$			
$N_e([S II])$	$2300{\pm}1150$	$1900{\pm}950$	$2250{\pm}1100$	$10000^{\mathrm{b}}$	

TABLE 3 EXTINCTION, ELECTRON TEMPERATURES AND DENSITIES

<sup>a</sup>Estimated from  $T_e([O \text{ III}])$  according to the prescription from Pagel et al. (1992)

<sup>b</sup>Default value

Ion	$\mathrm{T}_{\mathrm{used}}$	Abundance					
		M2507	M2538	M2539			
$He^+$ $He^{+2}$ icf(He)	[O III]	$9.85 \pm 1.32(-2)$ 1.00	$0.103 \pm 0.052$ $1.13 \pm 0.36(-2)$ 1.00	$0.112 \pm 0.015$ $9.04 \pm 1.34(-4)$ 1.00			
$\begin{array}{c} O^{0}(6300)\\ O^{0}(6363)\\ O^{0}\\ O^{+}(3727)\\ O^{+}(7325)\\ O^{+}\\ O^{+2}(5007)\\ O^{+2}(4959)\\ O^{+2}(4363)\\ O^{+2}\\ \operatorname{icf}(O) \end{array}$	[N II] [N II] wm [N II] [N II] wm [O III] [O III] [O III] wm	$\begin{array}{c} * 1.26 \pm 0.75(-6) \\ * 1.23 \pm 0.73(-6) \\ 1.25 \pm 0.74(-6) \\ * 7.56 \pm 9.57(-6) \\ * 1.29 \pm 0.78(-5) \\ 9.88 \pm 8.30(-6) \\ * 1.65 \pm 0.43(-4) \\ * 1.59 \pm 0.34(-4) \\ * 1.65 \pm 0.43(-4) \\ 1.63 \pm 0.40(-4) \\ 1.00 \end{array}$	* $4.79\pm1.01(-5)$ * $2.47\pm0.64(-4)$ * $2.29\pm0.48(-4)$ * $2.47\pm0.64(-4)$ $2.43\pm0.59(-4)$ $1.11\pm0.07$				
$Ar^{+2}(7135)$ $Ar^{+2}(7751)$ $Ar^{+2}$ $Ar^{+3}(4740)$ icf(Ar)	[O III] [O III] wm	$^{*6.20\pm1.44(-7)}$ $^{*6.58\pm1.69(-7)}$ $^{6.28\pm1.44(-7)}$ $^{1.06\pm0.05}$	*8.14±4.42(-7) *3.91±0.72(-7) 1.29±0.09	$*5.67 \pm 1.34(-7)$ $*4.98 \pm 1.30(-7)$ $5.55 \pm 1.30(-7)$ $*2.72 \pm 0.52(-7)$ $1.03 \pm 0.01$			
$Cl^{+2}(5537)$ icf(Cl)				*3.29±0.67(-8) 1.01±0.00			
$N^{+}(6584)$ $N^{+}(6548)$ $N^{+}(5755)$ $N^{+}$ icf(N)	[N II] [N II] [N II] wm	$^{*2.60\pm1.23(-6)}$ $^{*2.61\pm1.20(-6)}$ $^{*2.60\pm1.23(-6)}$ $^{2.61\pm1.21(-6)}$ $^{17.5\pm12.83}$	$^{*1.16\pm0.20(-5)}$ $^{*1.44\pm0.74(-5)}$ $^{1.24\pm0.30(-5)}$ $^{6.72\pm1.48}$	$^{*1.76\pm0.44(-6)}$ $^{*1.78\pm0.39(-6)}$ $^{*1.76\pm0.44(-6)}$ $^{1.76\pm0.41(-6)}$ $^{48.2\pm14.76}$			
$Ne^{+2}(3869)$ $Ne^{+2}(3967)$ icf(Ne)	[O III] [O III]	$^{*3.11\pm0.77(-5)}_{6.68\pm1.62(-5)}_{1.05\pm0.06}$	*5.01±1.22(-5) 5.05±1.88(-5) 1.33±0.11	$^{*4.33\pm1.04(-5)}_{6.12\pm1.45(-5)}_{1.02\pm0.01}$			
$S^+$ $S^+(6716)$ $S^+(6731)$ $S^+$	[N II] [N II] [N II] [S II]	*7.32±7.97(-8) 7.31±8.04(-8) 7.33±7.93(-8)		*2.73±0.84(-8) 2.70±0.84(-8) 2.75±0.84(-8)			
$S^{+2}(6312)$ $S^{+2}(9532)$ icf(S)	[O III] [O III]	$^{*2.17\pm0.59(-6)}$ 1.57±0.48	$^{*3.97\pm2.23(-6)}_{1.24\pm0.04}$	*1.11±0.31(-6) 2.37±0.42			

TABLE 4 IONIC ABUNDANCES

Ion	$\mathrm{T}_{\mathrm{used}}$	Abundance					
		M2541	M2543	M2549			
$ \begin{array}{l} \mathrm{He^{+}} \\ \mathrm{He^{+2}} \\ \mathrm{icf(He)} \end{array} $	[O III]	7.63±1.09(-2) 2.98±0.45(-2) 1.00	$0.120 \pm 0.015$ $4.27 \pm 0.65(-3)$ 1.00	8.42±1.18(-2) 2.21±0.33(-2) 1.00			
$\begin{array}{c} O^{0}(6300)\\ O^{0}(6363)\\ O^{0}\\ O^{+}(3727)\\ O^{+}(7325)\\ O^{+}\\ O^{+2}(5007)\\ O^{+2}(4959)\\ O^{+2}(4363)\\ O^{+2}\\ \mathrm{icf}(O) \end{array}$	[N II] [N II] wm [N II] [N II] wm [O III] [O III] [O III] wm	$\begin{tabular}{lllllllllllllllllllllllllllllllllll$	$*1.29\pm0.30(-5)$ $*3.37\pm0.83(-5)$ $1.58\pm0.21(-5)$ $*4.13\pm0.99(-4)$ $*3.94\pm0.76(-4)$ $*4.13\pm0.99(-4)$ $4.09\pm0.91(-4)$ $1.03\pm0.01$	$^{*}1.13 \pm 0.28(-5)$ $^{*}2.81 \pm 0.75(-5)$ $1.40 \pm 0.19(-5)$ $^{*}1.91 \pm 0.50(-4)$ $^{*}1.85 \pm 0.39(-4)$ $^{*}1.91 \pm 0.50(-4)$ $1.89 \pm 0.46(-4)$ $1.26 \pm 0.05$			
$\begin{array}{l} {\rm Ar}^{+2}(7135) \\ {\rm Ar}^{+2}(7751) \\ {\rm Ar}^{+2} \\ {\rm Ar}^{+3}(4740) \\ {\rm icf}({\rm Ar}) \\ {\rm Cl}^{+2}(5537) \\ {\rm icf}({\rm Cl}) \end{array}$	[O III] [O III] wm	*2.59±0.62(-7) *1.56±0.31(-7) 1.50±0.09	$^{*}1.29\pm0.29(-6)$ $^{*}1.24\pm0.31(-6)$ $^{1.28\pm0.28(-6)}$ $^{*}1.03\pm0.19(-6)$ $^{1.07\pm0.01}$	$^{*}4.55\pm1.09(-7)$ $^{*}6.68\pm1.77(-7)$ $5.12\pm1.22(-7)$ $^{*}4.47\pm0.86(-7)$ $1.34\pm0.06$			
$N^{+}(6584)$ $N^{+}(6548)$ $N^{+}(5755)$ $N^{+}$ icf(N)	[N II] [N II] [N II] wm	$^{*3.45\pm0.60(-6)}$ $^{*3.52\pm0.61(-6)}$ $^{3.47\pm0.57(-6)}$ $^{13.9\pm2.53}$	$^{*4.49\pm0.71(-6)}$ $^{*4.72\pm0.73(-6)}$ $^{4.55\pm0.65(-6)}$ $^{27.8\pm5.59}$	*3.53±0.61(-6) *3.33±0.57(-6) 3.48±0.57(-6) 18.3±3.28			
$Ne^{+2}(3869)$ $Ne^{+2}(3967)$ icf(Ne)	[O III] [O III]	$^{*2.39\pm0.59(-5)}_{4.70\pm1.14(-5)}_{1.52\pm0.11}$	$^{*9.43\pm2.18(-5)}_{1.41\pm0.32(-4)}_{1.07\pm0.01}$	$^{*4.04\pm0.99(-5)}_{6.51\pm1.57(-5)}_{1.34\pm0.07}$			
$S^{+}$ $S^{+}(6716)$ $S^{+}(6731)$ $S^{+}$ $S^{+2}(6312)$ $G^{+2}(6532)$	[N II] [N II] [N II] [S II] [O III]	*1.09±0.28(-7) 1.10±0.28(-7) 1.08±0.28(-7) *8.88±2.65(-7)	*1.32±0.25(-7) 1.32±0.25(-7) 1.32±0.25(-7)	*1.05±0.24(-7) 1.06±0.24(-7) 1.04±0.24(-7)			
$S^{+2}(9532)$ icf(S)	[O III]	$1.44{\pm}0.08$	$1.77 {\pm} 0.17$	$1.57 {\pm} 0.11$			

TABLE 5 IONIC ABUNDANCES

Ion	$\mathrm{T}_{\mathrm{used}}$	Abundance					
		M2566	M2988	M31-372			
$\begin{array}{l} \mathrm{He^{+}} \\ \mathrm{He^{+2}} \end{array}$	[O III]	$0.116 \pm 0.015$ $4.57 \pm 0.69(-3)$	$0.115 {\pm} 0.015$	9.73±1.28(-2)			
icf(He)		1.00	1.00	1.00			
$O^{0}(6300)$ $O^{0}(6363)$ $O^{0}$ $O^{+}(3727)$	[N II] [N II] wm [N II]	*3.98±1.20(-5)	$^{*4.05\pm0.82(-6)}$ $^{*5.13\pm1.06(-6)}$ $^{4.36\pm0.84(-6)}$ $^{*7.50\pm1.89(-6)}$				
$O^{+}(7325)$ $O^{+}$	[N II] wm	$^{*6.03\pm2.59(-5)}_{4.17\pm1.16(-5)}$	$^{*2.58\pm0.85(-5)}_{1.30\pm0.27(-5)}$	*1.16±0.32(-5)			
$O^{+2}(5007)$	[O III]	$^{*}4.10{\pm}0.99(-4)$	$*1.72 \pm 0.44(-4)$	$*1.96 \pm 0.50(-4)$			
$O^{+2}(4959)$	[O III]	*3.90±0.75(-4)	*1.64±0.34(-4)	*1.88±0.38(-4)			
$O^{+2}(4363)$ $O^{+2}$	[O III]	$^{*}4.10\pm0.99(-4)$	$*1.72 \pm 0.44(-4)$	*1.96±0.50(-4)			
$O^{+2}$ icf(O)	wm	$4.05 \pm 0.90(-4)$ $1.04 \pm 0.01$	$1.70 \pm 0.41(-4)$ 1.00	$1.94 \pm 0.46(-4)$ 1.00			
$ \begin{array}{l} Ar^{+2}(7135) \\ Ar^{+2}(7751) \\ Ar^{+2} \\ Ar^{+3}(4740) \\ icf(Ar) \end{array} $	[O III] [O III] wm	$^{*1.70\pm0.38(-6)}$ $^{*1.52\pm0.38(-6)}$ $^{1.67\pm0.37(-6)}$ $^{*6.22\pm1.13(-7)}$ $^{1.14\pm0.04}$	$^{*4.05\pm0.96(-7)}$ $^{*3.56\pm0.93(-7)}$ $^{3.96\pm0.93(-7)}$ $^{1.08\pm0.01}$	*3.34±0.77(-7)			
$Cl^{+2}(5537)$ icf(Cl)							
$N^{+}(6584)$ $N^{+}(6548)$ $N^{+}(5755)$	[N II] [N II] [N II]	$^{*}1.43 \pm 0.35(-5)$ $^{*}1.36 \pm 0.29(-5)$ $^{*}1.43 \pm 0.35(-5)$	*2.65±0.52(-6) *2.79±0.54(-6)	*1.84±0.35(-6) *1.82±0.34(-6)			
N <sup>+</sup> icf(N)	wm	$1.41\pm0.33(-5)$ $11.1\pm3.23$	$2.69 \pm 0.49(-6)$ 14.0 \pm 1.87	$1.83 \pm 0.33(-6)$ $17.8 \pm 3.62$			
$Ne^{+2}(3869)$ $Ne^{+2}(3967)$ icf(Ne)	[O III] [O III]	$^{*1.04\pm0.24(-4)}_{1.64\pm0.37(-4)}_{1.14\pm0.04}$	$^{*3.86\pm0.93(-5)}_{6.33\pm1.50(-5)}_{1.04\pm0.01}$	$^{*2.82\pm0.68(-5)}_{6.55\pm1.54(-5)}$			
$S^{+}$ $S^{+}(6716)$ $S^{+}(6731)$ $S^{+}$ $S^{+2}(6312)$ $G^{+2}(6532)$	[N II] [N II] [N II] [S II] [O III]	$6.58\pm1.71(-7)$ $6.58\pm1.72(-7)$ $6.58\pm1.70(-7)$ $6.77\pm5.06(-7)$	*3.91±0.94(-8) 3.91±0.94(-8) 3.91±0.95(-8)				
$S^{+2}(9532)$ icf(S)	[O III]	$1.35{\pm}0.08$	$1.60 {\pm} 0.11$				

TABLE 6 IONIC ABUNDANCES

Element	M2507	M2538	M2539	M2541	M2	2543
$\mathrm{He/H}$	$9.85 \pm 1.32(-2)$	$0.115 {\pm} 0.053$	$0.113 {\pm} 0.015$	$0.106 {\pm} 0.012$	0.125	$\pm 0.015$
N/H	$4.56 \pm 1.67(-5)$	$8.36 \pm 3.26(-5)$	$8.50 \pm 2.34(-5)$	$4.81 \pm 1.43(-5)$	1.26	$\pm 0.37(-4)$
N/O	$0.264{\pm}0.107$	$0.259{\pm}0.089$	$0.400 {\pm} 0.056$	$0.216 {\pm} 0.047$	0.288	$\pm 0.057$
O/H	$1.73 \pm 0.44(-4)$	$3.22 \pm 0.71(-4)$	$2.12 \pm 0.50(-4)$	$2.22 \pm 0.51(-4)$	4.39	$\pm 0.95(-4)$
Ne/H	$3.26 \pm 0.85(-5)$	$6.64 \pm 1.63(-5)$	$4.43 \pm 1.06(-5)$	$3.64 \pm 0.93(-5)$	1.01	$\pm 0.23(-4)$
Ne/O	$0.188 {\pm} 0.031$	$0.206 {\pm} 0.033$	$0.209 {\pm} 0.034$	$0.164 {\pm} 0.027$	0.229	$\pm 0.036$
S/H	$3.52 \pm 1.37(-6)$	$4.93 \pm 2.83(-6)$	$2.69 \pm 1.05 (-6)$	$1.44 \pm 0.46(-6)$	•••	• • •
S/O	$2.04 \pm 0.81(-2)$	$1.53 \pm 0.88(-2)$	$1.27 \pm 0.33(-2)$	$6.46 \pm 1.58(-3)$		
$\rm Cl/H$		••••	$3.32 \pm 0.67(-8)$	••••		
Cl/O		••••	$1.56 \pm 0.23(-4)$	••••		
$\rm Ar/H$	$6.66 \pm 1.60(-7)$	$1.55 \pm 0.58 (-6)$	$8.51 \pm 1.61(-7)$	$6.22 \pm 1.05(-7)$	2.49	$\pm 0.40(-6)$
Ar/O	$3.85 \pm 0.81(-3)$	$4.81 \pm 1.78(-3)$	$4.01 \pm 0.63(-3)$	$2.80 \pm 0.43(-3)$	5.66	$\pm 0.80(-3)$
	M2549	M2566	M2988	M31-372	Solar ref.	Orion ref.
$\mathrm{He/H}$	$0.106 {\pm} 0.013$	$0.121 {\pm} 0.015$	$0.115 {\pm} 0.015$	$9.73 \pm 1.28(-2)$	8.50(-2)	9.70(-2)
N/H	$6.36 \pm 1.89(-5)$	$1.57 \pm 0.47(-4)$	$3.77 \pm 0.88(-5)$	$3.26 \pm 0.70(-5)$	6.76(-5)	5.37(-5)
N/O	$0.248 {\pm} 0.048$	$0.339 {\pm} 0.077$	$0.206 {\pm} 0.032$	$0.158 {\pm} 0.026$	0.138	0.100
O/H	$2.57 \pm 0.59(-4)$	$4.64 \pm 0.97(-4)$	$1.83 \pm 0.43(-4)$	$2.06 \pm 0.48(-4)$	4.89(-4)	5.37(-4)
Ne/H	$5.40 \pm 1.35(-5)$	$1.19 \pm 0.27(-4)$	$4.03 \pm 0.97(-5)$	$2.82 \pm 0.68(-5)$	8.51(-5)	1.12(-4)
Ne/O	$0.210{\pm}0.034$	$0.255 {\pm} 0.041$	$0.220{\pm}0.036$	$0.137 {\pm} 0.022$	0.174	0.209
S/H	••••	••••	••••	••••	1.32(-5)	1.66(-5)
S/O					2.70(-2)	3.09(-2)
$\rm Cl/H$					3.16(-7)	2.88(-7)
Cl/O					6.46(-4)	5.36(-4)
Ar/H	$1.28 \pm 0.21(-6)$	$2.62 \pm 0.45(-6)$	$4.26 \pm 1.00(-7)$	$3.54 \pm 0.83(-7)$	2.51(-6)	4.17(-6)
Ar/O	$4.99 \pm 0.70(-3)$	$5.64 \pm 0.92(-3)$	$2.33 \pm 0.48(-3)$	$1.72 \pm 0.36(-3)$	5.13(-3)	7.77(-3)

TABLE 7 Total Elemental Abundances