Autonomous quantum thermal machine for generating steady-state entanglement

Jonatan Bohr Brask¹‡, Géraldine Haack^{2,3}‡, Nicolas Brunner¹, Marcus Huber^{4,5}

- ¹ Département de Physique Théorique, Université de Genève, 1211 Genève, Switzerland
- ² Univ. Grenoble Alpes, INAC-SPSMS, F-38000 Grenoble, France
- ³ CEA, INAC-SPSMS, F-38000 Grenoble, France
- 4 Departament de Física, Universitat Autònoma de Barcelona, E-08193 Bellaterra, Spain
- ⁵ ICFO-Institut de Ciencies Fotoniques, Mediterranean Technology Park, 08860 Castelldefels (Barcelona), Spain

E-mail: jonatan.brask@unige.ch

Abstract. We discuss a simple quantum thermal machine for the generation of steady-state entanglement between two interacting qubits. The machine is autonomous in the sense that it uses only incoherent interactions with thermal baths, but no source of coherence or external control. By weakly coupling the qubits to thermal baths at different temperatures, inducing a heat current through the system, steady-state entanglement is generated far from thermal equilibrium. Finally, we discuss two possible implementations, using superconducting flux qubits or a semiconductor double quantum dot. Experimental prospects for steady-state entanglement are promising in both systems.

1. Introduction

The generation of entangled states in quantum systems represents a central challenge for quantum information processing and fundamental tests of quantum theory. Tremendous progress has been achieved in particular with the development of methods to efficiently counter various (and essentially unavoidable) sources of noise, such as coupling to the environment. Recently, it was realized that noise and coupling to the environment are not always detrimental, and can be used advantageously in certain situations [1, 2, 3, 4, 5, 6, 7]. While these schemes allow only for transient entanglement, it was shown that steady-state entanglement can be obtained from dissipative processes [8, 9, 10, 11]. The creation of steady-state entanglement was investigated for trapped ions [12], atoms in cavities [13, 14], superconducting [15] and spin qubits [16, 17], and nanomechanical systems [18], with experimental implementations reported [19, 20, 21, 22]. The main ingredients are engineered decay processes and quantum bath engineering [23, 24, 25]. These approaches drive the system into a single fixed point corresponding to an entangled state, but require an external coherent driving field, which can be considered a source of work.

It is thus natural to ask if steady-state entanglement can be generated via incoherent interactions with thermal environments alone. Indeed, this can be achieved in a situation of thermal equilibrium, by placing a system featuring entanglement in the ground state in thermal contact with a cold bath. More interestingly it was shown that steady-state entanglement can be generated far from equilibrium, without using any source of coherence or external control. The first example considered an atom coupled to two cavities and driven by incoherent light [26]. Subsequent work discussed this problem in the context of many-body systems [27, 28], interacting spins [29, 30], and atoms placed in a thermal environment [31, 32]. Steady-state entanglement was also shown to be beneficial for transport [33] and cooling [34]. More generally, the potential of thermal entanglement generation is still not well understood. In particular, coupling to a thermal environment is arguably the most common and natural source of dissipation, hence using it advantageously may lead to novel experimental possibilities in the context of quantum information, and might also give insight into possible generation of entanglement in biological systems [35].

Here we discuss this problem in what is arguably the simplest possible setting: two resonant qubits, each in weak thermal contact with a heat bath. Placing the two heat baths at different temperatures results in a net heat current passing through the system, which can generate steady-state entanglement far from thermal equilibrium. Our setup makes use of a source of free energy (i.e. two heat baths at different temperatures) and can thus be considered a thermal machine for generating steady-state entanglement. The machine is autonomous in the sense that it uses only incoherent interactions with thermal baths, but no source of coherence or external control. We investigate the amount of entanglement that can be generated with respect to the coupling parameters and temperatures of the baths. Then we illustrate the practical relevance of our

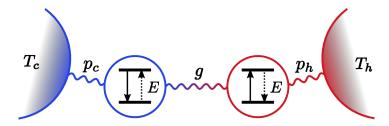


Figure 1. Sketch of the quantum thermal machine.

model by discussing two implementations in superconducting flux qubits [36], and in a semiconductor double quantum dot [37]. Thanks to their coherence properties and high tunability in the quantum regime, these systems are natural candidates to test the limits of dissipation processes as a resource for steady-state entanglement.

2. Model

We consider two qubits with identical energy gaps E weakly coupled to each other and to separate thermal reservoirs (Figure 1). We denote the ground and excited states $|0\rangle$, $|1\rangle$, and the free Hamiltonian for the qubits in this basis is

$$\hat{H}_0 = E(|1\rangle\langle 1| \otimes \mathbb{1} + \mathbb{1} \otimes |1\rangle\langle 1|), \tag{1}$$

The interaction Hamiltonian, which is energy conserving, is given by

$$\hat{H}_{int} = g(|10\rangle\langle 01| + |01\rangle\langle 10|),\tag{2}$$

where g is the strength of the coupling between the qubits. The coupling to the thermal baths is modelled using a simple collision model where thermalisation happens through rare but strong events. At every time step, each qubit k is either reset to a thermal state τ_k at the temperature of its bath with a small probability or left unchanged. The state of the qubits evolves according to the master equation

$$\frac{\partial \rho}{\partial t} = i[\rho, \hat{H}_0 + \hat{H}_{int}] + \sum_{k \in \{c, h\}} p_k(\Phi_k(\rho) - \rho)$$
(3)

where p_k is the thermalisation rate for qubit k and $\Phi_c(\rho) = \tau_c \otimes \text{Tr}_c(\rho)$ and $\Phi_h(\rho) = \text{Tr}_h(\rho) \otimes \tau_h$. We take the first qubit to have the colder and the second to have the warmer bath temperature. We refer to them as the 'cold' and 'hot' qubit respectively and use subscripts c and h. The thermal states are given by $\tau_k = r_k |0\rangle\langle 0| + (1-r_k) |1\rangle\langle 1|$ with occupation probabilities determined by the Boltzmann factor according to $r_k = 1/(1 + e^{-E/T_k})$ where T_k is the reservoir temperature for qubit k (throughout the paper we set $k_B = 1$ and $\hbar = 1$). Note that the master equation applies in the perturbative regime $p_c, p_h, g \ll E$ and $p_c, p_h \ll 1$ [38].

Next we look for the steady-state solution of (3). Since (3) is linear in ρ , it can be recast as a matrix differential equation $\frac{\partial \mathbf{v}}{\partial t} = A\mathbf{v} + \mathbf{u}$, where \mathbf{v} is a rewrapping of the density matrix ρ to a vector, and the matrix A and vector \mathbf{u} depend on E, g, p_k , T_k , and

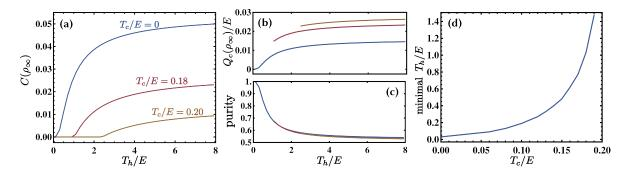


Figure 2. (Color online) Characterization of steady-state entanglement (a) Concurrence vs. hot bath temperature T_h , for different cold bath temperatures T_c . (b) Heat current $Q_c(\rho_{\infty})$ from the cold qubit to its bath, and (c) purity corresponding to the parameter settings in (a). (d) Threshold hot bath temperature required to generate entanglement in the steady state as a function of the cold bath temperature T_c .

encode the right-hand side of (3). The steady-state solution is given by $\mathbf{v}_{\infty} = -A^{-1}\mathbf{u}$. Wrapping back to matrix form, we obtain the steady-state density matrix

$$\rho_{\infty} = \gamma \left[p_c p_h \tau_c \otimes \tau_h + \frac{2g^2}{(p_c + p_h)^2} (p_c \tau_c + p_h \tau_h)^{\otimes 2} + \frac{g p_c p_h (r_c - r_h)}{p_c + p_h} \mathcal{Y} \right]$$
(4)

with $\mathcal{Y} = i |01\rangle\langle 10| - i |10\rangle\langle 01|$ and $\gamma = 1/(2g^2 + p_c p_h)$, and where $\rho^{\otimes 2} = \rho \otimes \rho$. Note that for resonant qubits, the steady state depends on the energy E only through r_c , r_h . We also determine the heat currents in the system. The energy flowing from qubit k to its bath is given by the product of the thermalisation rate and the change in energy of the qubit at each thermalisation event

$$Q_k(\rho) = p_k E \langle 1 | (\rho_k - \tau_k) | 1 \rangle, \qquad (5)$$

where ρ_k is the reduced state for qubit k corresponding to the joint state ρ .

We are now in position to discuss the entanglement of the steady state. As a measure of entanglement, we use the concurrence [39], which for the steady state (4) can be written

$$C(\rho_{\infty}) = \max \left\{ 0, f(r_c, r_h) - \sqrt{h(r_c, r_h)h(1 - r_c, 1 - r_h)} \right\}$$
 (6)

with

$$f(r_c, r_h) = \gamma \frac{gp_c p_h}{p_c + p_h} |r_c - r_h|, \tag{7}$$

$$h(r_c, r_h) = \gamma \left(p_c p_h r_c r_h + 2g^2 \left(\frac{p_c r_c + p_h r_h}{p_c + p_h} \right)^2 \right). \tag{8}$$

Notice that when the two temperatures coincide, i.e. $T_c = T_h$, we have $C(\rho_{\infty}) = 0$ since $f(r_c, r_h) = 0$ in this case. That is, at equilibrium the steady state of the two qubits is always separable. However, when moving away from equilibrium by choosing different temperatures for the two baths, hence establishing a heat current from the hot to the cold bath, steady-state entanglement can be generated as we will now see.

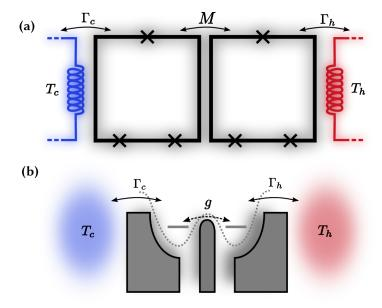


Figure 3. Implementations of our model in (a) superconducting flux qubits, and (b) a double quantum dot.

We first discuss the case $T_c = 0$. For any $T_h > 0$, a heat current is created and steady state entanglement appears. The top curve in Figure 2(a) shows the maximal amount of entanglement that can be achieved as a function of T_h by optimising the coupling parameters (with the constraint that $g, p_c, p_h < 10^{-2}$ to ensure the validity of our master equation). The corresponding heat current $Q_c(\rho_\infty)$ is plotted in Figure 2(b). It is clearly seen that increasing T_h , hence increasing the heat current, creates more entanglement. The largest amount of entanglement, $C(\rho_\infty) \approx 0.054$, is obtained when $T_h \to \infty$ and $g \approx 1.6 \times 10^{-3}$, $p_c \approx 10^{-2}$, $p_h \approx 1.1 \times 10^{-3}$. Next we consider the case $T_c > 0$. In this case a minimal temperature difference (and thus a minimal heat current) is required to get entanglement, as is apparent from Figure 2(a). The threshold hot bath temperature depends on T_c (see Figure 2(d)), and above $T_c/E \approx 0.21$ no entanglement can be generated. We also computed the purity of the steady state, given by $\text{tr}(\rho_\infty^2)$, which depends on T_h but is essentially independent of T_c (see Figure 2(c)).

The simplicity of the above model makes it rather versatile, we believe. Notably, we considered fully incoherent coupling to the heat baths, and made no assumption about the structure of these baths. This will be illustrated in the next sections where we discuss two possible implementations.

3. Implementation 1

The high-tunability of superconducting flux qubits has motivated lots of experiments, demonstrating for instance the control of the inductive coupling between two flux qubits [40], the preparation of entangled states [41], and the observation of the ultrastrong

coupling regime between a flux qubit and its environment [42]. Here, we consider a circuit made of two flux qubits which interact via a shared inductance M as shown in Figure 3(a)). When appropriately tuned [43, 44], this system is described by the Hamiltonian $\hat{H}_{flux} = \hat{H}_0 + \hat{H}_{int}$, c.f. Eqs. (1) and (2), where g is the interaction strength now set by M (see Appendix A). Moreover, each qubit is subject to dissipation processes which simply arises from the finite impedance of external coils required to operate the two superconducting loops as effective two-level systems. These external circuits are characterized by noise spectra $S_k(\omega)$ which depend on the Bose-Einstein distribution $n_B(\omega,T)=1/(e^{\omega/T}-1)$. Tuning the noise of the external circuit enables therefore the control of the temperature of the environments coupled to each qubit independently. We describe the interaction between each flux qubit and its dissipative environment via an Hamiltonian of the form [45]

$$\hat{H}_{\text{q-e}} = \sum_{k \in \{c,h\}} \sqrt{\Gamma_k} \,\hat{i}_k \left(|1\rangle_k \langle 0| + |0\rangle_k \langle 1| \right), \tag{9}$$

where \hat{i}_k is the fluctuating current in external circuit k. Standard quantum optics calculations [46, 47] allows us to derive the Lindblad equation governing the dynamics of the interacting flux qubits in presence of their thermal environments

$$\frac{\partial \rho}{\partial t} = i[\rho, \hat{H}_{flux}] + \sum_{k \in \{c,h\}} \Gamma_k^+ \left(\hat{J}_k \rho \hat{J}_k^\dagger - \frac{1}{2} \left\{ \hat{J}_k^\dagger \hat{J}_k, \rho \right\} \right)
+ \sum_{k \in \{c,h\}} \Gamma_k^- \left(\hat{J}_k^\dagger \rho \hat{J}_k - \frac{1}{2} \left\{ \hat{J}_k \hat{J}_k^\dagger, \rho \right\} \right).$$
(10)

We note that this equation is similar to (3). The jump operators \hat{J}_k^{\dagger} and \hat{J}_k correspond to the raising and lowering operators for each qubit, $\hat{J}_c = |1\rangle\langle 0| \otimes 1$ and $\hat{J}_h = 1 \otimes |1\rangle\langle 0|$. The process corresponding to qubit k absorbing (emitting) an excitation is characterized by the rate Γ_k^+ (Γ_k^-), which is proportional to n_B (1 + n_B). We refer the reader to the Appendix for more details on the derivation of Eq. (10) and the form of the rates Γ_k^{\pm} .

Applying the same techniques as for our simple model, we characterize the steady state of the system and study the entanglement between the flux qubits. Figure 4(a) shows the concurrence for different temperatures; again an optimization over the coupling parameters g, Γ_c , Γ_h is performed (in the weak coupling regime) and the results are qualitatively very similar to those of our simple model, see Figure 2(a)). We find a maximal amount of entanglement of $C(\rho_{\infty}) \simeq 0.1$ and the threshold cold bath temperature below which steady-state entanglement is possible is $T_c/E \simeq 0.283$. Considering that transition frequencies of flux qubits are in the GHz range, this threshold cold bath temperature corresponds to few mK. Note that this temperature range actually corresponds to the typical temperatures at which those experiments are performed. This characteristic, as well as enhanced coherence times of the order of $10 \,\mu s$ recently reported in Refs. [48, 49], makes flux qubits promising candidates to realize the autonomous thermal machine we propose.

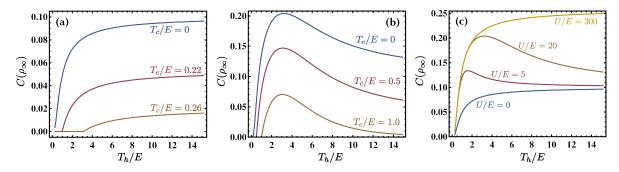


Figure 4. (Color online) Steady-state entanglement for both proposed implementations. (a) Concurrence vs. the temperature of the warmer bath T_h for the flux-qubit system, for different cold bath temperatures T_c as indicated. (b) Concurrence vs. T_h for the double-quantum-dot system, for different T_c as indicated and Coulomb energy U/E = 20. (c) Concurrence vs. T_h for the double-quantum-dot system, for the different Coulomb energies as indicated, and $T_c = 0$ (note that the second curve from the top corresponds to the top curve in (b)).

4. Implementation 2

Next we consider a double quantum dot tunnel-coupled to fermionic reservoirs characterised by temperatures T_c , T_h and chemical potentials μ_c , μ_h as shown in Figure 3(b)). As shown in the Appendix, the Hamiltonian of this system takes the form $\hat{H}_{dot} + \hat{H}_{q-E}$ with $\hat{H}_{dot} = \hat{H}_0 + \hat{H}_{int} + U |11\rangle\langle 11|$. Compared to the flux qubits Hamiltonian, \hat{H}_{dot} is characterized by an additional inter-dot interaction set by the Coulomb energy U. When the interaction between the dots and the reservoirs is weak, only single-charge tunnelling events occur and the dynamics of the system is captured by a master equation of the form (10). However, the rates $\tilde{\Gamma}_k^{\pm}$ now reflect the fermionic nature of the system, $\tilde{\Gamma}_k^+ = \Gamma_k n_F(E, T_k)$ and $\tilde{\Gamma}_k^- = \Gamma_k (1 - n_F(E, T_k))$ (see Appendix B). Here $n_F(E,T) = 1/(e^{E/T} + 1)$ is the Fermi-Dirac distribution.

Figure 4(b) shows the concurrence in the steady state for varying temperatures and a fixed, non-zero, Coulomb energy. Again we observe a behaviour similar to the simple model (see Figure 2(a)). Interestingly, for $U \neq 0$, the temperature T_h for which entanglement is maximised turns out to be finite. Indeed, the inter-dot Coulomb interaction prevents a second electron from one of the reservoirs from jumping into the system for a given range of T_h . This tends to increase the amount of entanglement generated.

Another key feature of this model is the dependance of the amount of entanglement that can be generated and of the threshold temperature on U, see Figure 4(c). For U=0 we find $C(\rho_{\infty}) \simeq 0.10$ (similarly to the flux qubit case) §, while the largest amount of entanglement, $C(\rho_{\infty}) \simeq 0.2587$, is found for large $U \approx 25 \times 10^3 E$. For U=0, the

§ Due to the fermionic nature of the systems, the value of the concurrence represents only a lower bound, as taking into account super-selection rules one expects to find more entanglement, see e.g. [50].

threshold cold bath temperature above which no entanglement can be found is the same as for the flux qubit system, $T_c/E \approx 0.283$, but the threshold can be made arbitrarily large by increasing U. E.g. for U=300, the threshold is $T_c/E \approx 21.4$. Experimentally, semiconductor quantum dots are highly controllable thanks to external gate voltages that can be used to tune the different parameters in the desired range. This tunability, as well as coherence times on the order of ns [51] with energy splitting ~ 1 meV, makes experimental perspectives also promising for this system.

5. Conclusion

We discussed a model for an autonomous quantum thermal machine, able to generate steady-state entanglement between two interacting qubits. Remarkably, our scheme only relies on incoherent interactions with thermal baths. We proposed two implementations with widely investigated mesoscopic systems, one with two superconducting flux qubits and one with a double quantum dot. We considered relevant experimental values for the various parameters and obtained promising results for both platforms. Perspectives to this work concern the possibility to enhance the significant, but non-maximal, amount of entanglement generated by the model we propose. A first option could be to use entanglement distillation, a process which can be achieved dissipatively [52]. Another possibility is to look for schemes using higher dimensional quantum systems. The present model may also be relevant in the context of quantum biology, where the role of quantum coherence and entanglement is currently investigated. Going beyond the scope of generating steady-state entanglement, i.e. entanglement available on demand, a promising direction concerns the transient regime. Just like in refrigeration schemes [53, 54], the finite time behaviour may lead to enhanced entanglement that can, together with precise timing, be extracted at regular intervals.

Acknowledgments

We thank Jukka Pekola for discussions on the physical implementations. We acknowledge financial support from the Swiss National Science Foundation (grant PP00P2_138917 and Starting Grant DIAQ), SEFRI (COST action MP1006), and the EU SIQS. GH also acknowledges support from the ERC grant MesoQMC. MH acknowledges funding from the Juan de la Cierva fellowship (JCI 2012-14155), the European Commission (STREP "RAQUEL") and the Spanish MINECO Project No. FIS2013-40627-P, the Generalitat de Catalunya CIRIT Project No. 2014 SGR 966.

Appendix A. Implementation with flux qubits

As in recent experiments, each flux qubit of our model consists of a superconducting loop with several Josephson junctions, see Figure 3. The increased number of Josephson

junctions makes the circuit less sensitive to magnetic flux noise [55]. The magnetic flux threading the loop induces clockwise and anti-clockwise supercurrents, $\pm I$, which define two classical states. When the magnetic flux is close to half a flux quantum, the eigenstates of the system are a superposition of the clockwise and anticlockwise super current states $|+I\rangle$ and $|-I\rangle$ and are well separated from higher energy levels. Hence, each circuit behaves as an effective two-level system characterized by an eigenenergy ω [56, 55, 49] (We set $\hbar = k_B = 1$ as in the main text). If the two qubits are close to each other, they interact via a shared inductance M. In the two-level basis and using the rotating wave approximation, the Hamiltonian of the two coupled flux qubits (labelled c and h as in the main text) reads [41, 40, 57, 43]

$$\hat{H}_{flux} = \omega_c(|1\rangle\langle 1| \otimes 1) + \omega_h(1 \otimes |1\rangle\langle 1|)$$

$$+ \lambda_1(|01\rangle\langle 10| + h.c.) + \lambda_2(|00\rangle\langle 11| + h.c.),$$
(A.1)

with

$$\lambda_1 = M\langle 10|\hat{I}_c \otimes \hat{I}_h|01\rangle, \tag{A.2}$$

$$\lambda_2 = M\langle 00|\hat{I}_c \otimes \hat{I}_h|11\rangle. \tag{A.3}$$

In the following, we will assume to be working at the symmetric point, *i.e.* when the magnetic flux is exactly equal to half a flux quantum. At this point, it has been shown that the supercurrent operator \hat{I}_k (with k = c, h) takes the simple form $b_k \hat{\sigma}_x^{(k)}$ with b_k a real number [43]. Here the Pauli matrix operator $\hat{\sigma}_x^k$ is defined as

$$\hat{\sigma}_x^k = |0\rangle_k \langle 1| + |1\rangle_k \langle 0|. \tag{A.4}$$

When the two qubits are on resonance, $\omega_c = \omega_h \equiv E$, simple energy-scale arguments allows us to reduce the Hamiltonian (A.1) to

$$\hat{H}_{flux} = E(|1\rangle\langle 1| \otimes \mathbb{1} + \mathbb{1} \otimes |1\rangle\langle 1|) + \lambda_1(|01\rangle\langle 10| + h.c.).$$
(A.5)

Equation (A.5) is the exact analogue to Eqs. (1) and (2) in the main text, where the interaction strength is given by $g \equiv \lambda_1 = M \langle 01 | \hat{\sigma}_x^{(c)} \hat{\sigma}_x^{(h)} | 10 \rangle$.

Moreover, each qubit is coupled to a 'bath', represented by an external coil used for instance to generate the magnetic field enclosed by the superconducting loop. Each external circuit has a fluctuating current i_k flowing through it, it is characterized by a finite impedance which is at the origin of dissipation processes. These dissipation processes are at the origin of the finite coherence time of the flux qubits for instance. More precisely, the fluctuating current satisfies $\langle \hat{i}_k(t) \rangle = 0$ and is characterized by a spectral density $S_k(E,T)$ which depends on the admittance Y(E) [45]

$$S_k(E,T) = E \operatorname{Re}[Y(E)] (n_B(E,T) + 1).$$
 (A.6)

Here n_B denotes the Bose-Einstein distribution with a chemical potentials E and temperature T, $n_B(E,T) = 1/(e^{E/T} - 1)$. The interaction Hamiltonian between the flux qubits and their own dissipative environment takes the form [45, 58]

$$\hat{H}_{q-e}(t) = \sqrt{\Gamma_c} \,\hat{i}_c(t) (\hat{\sigma}_x^{(c)} \otimes \mathbb{1}) + \sqrt{\Gamma_h} \,\hat{i}_h(t) (\mathbb{1} \otimes \hat{\sigma}_x^{(h)}). \tag{A.7}$$

By tuning the noise of the external circuit coupled to the flux qubit, one can therefore control the temperature of the environment.

The derivation of the master equation follows standard quantum optics calculations [46, 47]. The Hamiltonian of the total open quantum system reads

$$\hat{H}_{tot} = \hat{H}_{flux} + \hat{H}_{q-e} + \hat{H}_E, \qquad (A.8)$$

where \hat{H}_E is the Hamiltonian of the environment which we do not need to specify here. Assuming a weak coupling between the qubits and their respective environment allows us to perform perturbation theory. The evolution of the total open quantum system is described by the von Neumann equation in the interaction picture (labelled by (I))

$$\dot{\rho}^{(I)}(t) = i \left[\rho^{(I)}(t), \hat{H}_{q-e}^{(I)}(t) \right], \tag{A.9}$$

with

$$\rho^{(I)}(t) = e^{i\hat{H}_{flux}t}\rho(t)e^{-i\hat{H}_{flux}t} \tag{A.10}$$

$$\hat{H}_{q-e}^{(I)}(t) = e^{i\hat{H}_{flux}t} \hat{H}_{q-e}(t) e^{-i\hat{H}_{flux}t}.$$
(A.11)

Here $\rho(t)$ is the density operator of the total open quantum system. To derive a master equation in the Lindblad form, the dynamics of the open quantum system needs to satisfy several properties. First, one has to assume that the two external environments (external circuits with the magnetic coils) are large enough such that they remain unaffected by the presence of the qubits. This corresponds to the so-called Born approximation. In our model, the fluctuating currents through the external circuits do not depend on the qubits' states which ensure this condition. Second, the bath correlation functions must decay rapidly compared to the dynamics of the qubits (the Markov assumption). The noise spectrum of each external circuit satisfies this condition. Neglecting fast oscillatory terms (secular approximation), we finally arrive at a master equation of the Lindblad type

$$\frac{\partial \rho}{\partial t} = i[\rho, \hat{H}_{flux}] + \sum_{i=1}^{4} \Gamma_i^+ \left(\hat{J}_i \rho \hat{J}_i^{\dagger} - \frac{1}{2} \left\{ \hat{J}_i^{\dagger} \hat{J}_i, \rho \right\} \right)
+ \sum_{i=1}^{4} \Gamma_i^- \left(\hat{J}_i^{\dagger} \rho \hat{J}_i - \frac{1}{2} \left\{ \hat{J}_i \hat{J}_i^{\dagger}, \rho \right\} \right).$$
(A.12)

The Lindblad operators \hat{J}_i correspond to the four different processes by which the pair of qubits can receive one excitation from the baths. They are $\hat{J}_1 = |0\rangle\langle 0| \otimes \hat{\sigma}_+$, $\hat{J}_2 = \hat{\sigma}_+ \otimes |0\rangle\langle 0|$, $\hat{J}_3 = |1\rangle\langle 1| \otimes \hat{\sigma}_+$, $\hat{J}_4 = \hat{\sigma}_+ \otimes |1\rangle\langle 1|$. Their conjugates correspond to the inverse processes by which the qubit system looses one excitation. For instance, \hat{J}_1 corresponds to the hot qubit going from ground to excited state with the cold qubit in the ground state, and $\hat{J}_1^{\dagger} = |0\rangle\langle 0| \otimes \hat{\sigma}_-$ corresponds to the hot qubit going from excited to ground state with the cold qubit in the ground state. The rates for these processes to occur are determined by the coupling probabilities, by the capacitance of

the superconducting circuit and by the noise spectrum of each environment which is itself proportional to the Bose-Einstein distribution $n_B[45]$.

$$\Gamma_{1}^{+} = \Gamma_{3}^{+} = \Gamma_{h} n_{B}(E, T_{h}),$$

$$\Gamma_{2}^{+} = \Gamma_{4}^{+} = \Gamma_{c} n_{B}(E, T_{c}),$$

$$\Gamma_{1}^{-} = \Gamma_{3}^{-} = \Gamma_{h} (1 + n_{B}(E, T_{h})),$$

$$\Gamma_{2}^{-} = \Gamma_{4}^{-} = \Gamma_{c} (1 + n_{B}(E, T_{c})),$$
(A.13)

with E being set to 1. The coefficients Γ_c , Γ_h take into account all parameters of the total circuit – qubit and external coil. Figure 4(a) in the main text was obtained with Γ_c ranging from $\sim 10^{-6}$ to $\sim 2 \cdot 10^{-3}$, and Γ_h in the range from $\sim 4 \cdot 10^{-4}$ to $\sim 10^{-2}$. The rates satisfy the detailed balance equation $\Gamma_i^+/\Gamma_i^- = e^{-E/T_k}$.

Appendix B. Implementation with a double quantum dot

The second system we propose consists of two quantum dots weakly coupled through a tunnel barrier. This system is well known as a double quantum dot and has been widely investigated in the context of quantum transport experiments for its coherence properties [51, 59, 60, 61, 62]. Although the double quantum dot traditionally plays the role of a single qubit, we consider here a different situation. Each dot can only by occupied by a single electron (we consider here spin-less electrons) and corresponds to a single qubit whose states correspond to the empty and occupied states, $\{|0\rangle, |1\rangle\}$. This system is highly tuneable with the help of external control gate voltages, which allows us to operate this system as an efficient autonomous thermal machine. We consider for instance a large intra-dot Coulomb interaction to ensure single-occupancy of each dot and we assume a finite inter-dot Coulomb energy. When the two dots are on resonance (their eigenenergies are set to E), the Hamiltonian of this system is similar to (A.5) with the energy g setting the tunnel coupling between the two dots and an additional term characterised by the inter-dot Coulomb energy U

$$\hat{H}_{dot} = E\left(|1\rangle\langle 1| \otimes \mathbb{1} + \mathbb{1} \otimes |1\rangle\langle 1|\right) + g(|01\rangle\langle 10| + h.c.) + U|11\rangle\langle 11|.(B.1)$$

Each dot k = c, h is furthermore tunnel-coupled with an amplitude $\sqrt{\Gamma_k}$ to an independent fermionic reservoir characterised by a temperature T_k and a chemical potential μ_k . The energy E of the two dots serves a reference for both reservoirs, i.e $\mu_c = \mu_h \equiv E$. When the interaction between the dots and the reservoirs is weak, only single-charge tunnelling events occur with a probability proportional to $\Gamma_{c,h}$. The qubit-environement Hamiltonian takes the form

$$\hat{H}_{q-e} = \sqrt{\Gamma_c} \left(\hat{d}_c \left(|1\rangle_c \langle 0| \otimes \mathbb{1} \right) + h.c. \right) + \sqrt{\Gamma_h} \left(\hat{d}_h \left(\mathbb{1} \otimes |1\rangle_h \langle 0| \right) + h.c. \right). (B.2)$$

Here the operator \hat{d}_k (\hat{d}_k^{\dagger}) is the fermionic annihilation (creation) operator for the reservoir k. The dynamics of this system is captured by a master equation identical to (A.12), with the replacements $\hat{H}_{flux} \to \hat{H}_{dot}$ and $\Gamma_i^{\pm} \to \tilde{\Gamma}_i^{\pm}$. In contrast to the previous implementation where bosonic excitations were considered, the transition rates $\tilde{\Gamma}_i^{\pm}$ are

now set by the Fermi-Dirac distribution n_F to take into account the fermionic nature of the electrons transiting from one reservoir to the other through the two dots [47]

$$\tilde{\Gamma}_{1}^{+} = \tilde{\Gamma}_{3}^{+} = \Gamma_{h} \, n_{F}(E, T_{h}),
\tilde{\Gamma}_{2}^{+} = \tilde{\Gamma}_{4}^{+} = \Gamma_{c} \, n_{F}(E, T_{c}),
\tilde{\Gamma}_{1}^{-} = \tilde{\Gamma}_{3}^{-} = \Gamma_{h} \, (1 - n_{F}(E, T_{h})),
\tilde{\Gamma}_{2}^{+} = \tilde{\Gamma}_{4}^{-} = \Gamma_{c} \, (1 - n_{F}(E, T_{c})).$$
(B.3)

Here $n_F(E,T)=1/(e^{E/T}+1)$ is the Fermi-Dirac distribution. In this case, Figure 4(b,c) of the main text corresponds to Γ_c ranging from $\sim 6\cdot 10^{-5}$ to $\sim 10^{-2}$ and Γ_h ranging from $\sim 7\cdot 10^{-5}$ to $\sim 10^{-2}$. Again, these rates are obtained following standard quantum optics calculations as presented for the flux-qubit case but can also be derived by applying the Fermi-golden rule to this system. We have also verified that they obey the detailed balance equation.

- [1] Plenio M B, Huelga S F, Beige A and Knight P L 1999 *Phys. Rev. A* **59**(3) 2468-2475 URL http://link.aps.org/doi/10.1103/PhysRevA.59.2468
- [2] Kim M S, Lee J, Ahn D and Knight P L 2002 Phys. Rev. A 65(4) 040101 URL http://link.aps.org/doi/10.1103/PhysRevA.65.040101
- [3] Jakóbczyk L 2002 Journal of Physics A: Mathematical and General 35 6383 URL http://stacks.iop.org/0305-4470/35/i=30/a=313
- [4] Braun D 2002 Phys. Rev. Lett. 89(27) 277901 URL http://link.aps.org/doi/10.1103/ PhysRevLett.89.277901
- [5] Benatti F, Floreanini R and Piani M 2003 Phys. Rev. Lett. 91(7) 070402 URL http://link.aps.org/doi/10.1103/PhysRevLett.91.070402
- [6] Burgarth D and Giovannetti V 2007 Phys. Rev. A 76(6) 062307 URL http://link.aps.org/doi/10.1103/PhysRevA.76.062307
- [7] Bellomo B, Lo Franco R, Maniscalco S and Compagno G 2008 Phys. Rev. A 78(6) 060302 URL http://link.aps.org/doi/10.1103/PhysRevA.78.060302
- [8] Diehl S, Micheli A, Kantian A, Kraus B, Buchler H P and Zoller P 2008 Nat Phys 4 878-883 ISSN 1745-2473 URL http://dx.doi.org/10.1038/nphys1073
- [9] Verstraete F, Wolf M M and Ignacio Cirac J 2009 Nat Phys 5 633-636 ISSN 1745-2473 URL http://dx.doi.org/10.1038/nphys1342
- [10] Kraus B, Büchler H P, Diehl S, Kantian A, Micheli A and Zoller P 2008 Phys. Rev. A 78(4) 042307 URL http://link.aps.org/doi/10.1103/PhysRevA.78.042307
- [11] Ticozzi F and Viola L 2014 Quant. Inf. and Comp. 14 0265
- [12] Schneider S and Milburn G J 2002 Phys. Rev. A 65(4) 042107 URL http://link.aps.org/doi/ 10.1103/PhysRevA.65.042107
- [13] Kastoryano M J, Reiter F and Sørensen A S 2011 *Phys. Rev. Lett.* **106**(9) 090502 URL http://link.aps.org/doi/10.1103/PhysRevLett.106.090502
- [14] Wang X and Schirmer S G 2010 arXiv e-print 1005.2114 URL http://arxiv.org/abs/1005.2114
- [15] Reiter F, Tornberg L, Johansson G and Sørensen A S 2013 Phys. Rev. A 88(3) 032317 URL http://link.aps.org/doi/10.1103/PhysRevA.88.032317
- [16] Schuetz M J A, Kessler E M, Vandersypen L M K, Cirac J I and Giedke G 2013 Phys. Rev. Lett. 111(24) 246802 URL http://link.aps.org/doi/10.1103/PhysRevLett.111.246802
- [17] Cai J, Popescu S and Briegel H J 2010 Phys. Rev. E 82(2) 021921 URL http://link.aps.org/doi/10.1103/PhysRevE.82.021921
- [18] Walter S, Budich J C, Eisert J and Trauzettel B 2013 Phys. Rev. B 88(3) 035441 URL http://link.aps.org/doi/10.1103/PhysRevB.88.035441
- [19] Krauter H et al. 2011 Phys. Rev. Lett. 107(8) 080503 URL http://link.aps.org/doi/10.1103/ PhysRevLett.107.080503

- [20] Barreiro J T et al. 2011 Nature 470 486-491 ISSN 0028-0836 URL http://dx.doi.org/10.1038/ nature09801
- [21] Lin Y et al. 2013 Nature **504** 415-418 ISSN 0028-0836 URL http://dx.doi.org/10.1038/nature12801
- [22] Shankar S et al. 2013 Nature **504** 419-422 ISSN 0028-0836 URL http://dx.doi.org/10.1038/nature12802
- [23] Vacanti G and Beige A 2009 New Journal of Physics 11 083008 URL http://stacks.iop.org/ 1367-2630/11/i=8/a=083008
- [24] Reiter F, Kastoryano M J and Sørensen A S 2012 New Journal of Physics 14 053022 URL http://stacks.iop.org/1367-2630/14/i=5/a=053022
- [25] Aron C, Kulkarni M and Türeci H E 2014 Phys. Rev. A 90(6) 062305 URL http://link.aps. org/doi/10.1103/PhysRevA.90.062305
- [26] Plenio M B and Huelga S F 2002 Phys. Rev. Lett. 88(19) 197901 URL http://link.aps.org/doi/10.1103/PhysRevLett.88.197901
- [27] Hartmann L, Dür W and Briegel H J 2006 Phys. Rev. A 74(5) 052304 URL http://link.aps. org/doi/10.1103/PhysRevA.74.052304
- [28] Hartmann L, Dür W and Briegel H J 2007 New Journal of Physics 9 230 URL http://stacks.iop.org/1367-2630/9/i=7/a=230
- [29] Žnidarič M 2012 Phys. Rev. A 85(1) 012324 URL http://link.aps.org/doi/10.1103/ PhysRevA.85.012324
- [30] Quiroga L, Rodríguez F J, Ramírez M E and París R 2007 Phys. Rev. A 75(3) 032308 URL http://link.aps.org/doi/10.1103/PhysRevA.75.032308
- [31] Bellomo B and Antezza M 2013 EPL (Europhysics Letters) 104 10006 URL http://stacks.iop.org/0295-5075/104/i=1/a=10006
- [32] Bellomo B and Antezza M 2013 New Journal of Physics 15 113052 URL http://stacks.iop.org/1367-2630/15/i=11/a=113052
- [33] Manzano D, Tiersch M, Asadian A and Briegel H J 2012 Phys. Rev. E 86(6) 061118 URL http://link.aps.org/doi/10.1103/PhysRevE.86.061118
- [34] Brunner N, Huber M, Linden N, Popescu S, Silva R and Skrzypczyk P 2014 Phys. Rev. E 89(3) 032115 URL http://link.aps.org/doi/10.1103/PhysRevE.89.032115
- [35] Lambert N, Chen Y N, Cheng Y C, Li C M, Chen G Y and Nori F 2013 Nat Phys 9 10–18 ISSN 1745-2473 URL http://dx.doi.org/10.1038/nphys2474
- [36] Mooij J E et al. 1999 Science 285 1036-1039 URL http://www.sciencemag.org/content/285/5430/1036.abstract
- [37] van der Wiel W G, De Franceschi S, Elzerman J M, Fujisawa T, Tarucha S and Kouwenhoven L P 2002 Rev. Mod. Phys. **75**(1) 1–22 URL http://link.aps.org/doi/10.1103/RevModPhys.75.1
- [38] Skrzypczyk P, Brunner N, Linden N and Popescu S 2011 Journal of Physics A: Mathematical and Theoretical 44 492002 URL http://stacks.iop.org/1751-8121/44/i=49/a=492002
- [39] Wootters W K 1998 Phys. Rev. Lett. **80**(10) 2245-2248 URL http://link.aps.org/doi/10. 1103/PhysRevLett.80.2245
- [40] Majer J B, Paauw F G, ter Haar A C J, Harmans C J P M and Mooij J E 2005 Phys. Rev. Lett. 94(9) 090501 URL http://link.aps.org/doi/10.1103/PhysRevLett.94.090501
- [41] Izmalkov A et al. 2004 Phys. Rev. Lett. 93(3) 037003 URL http://link.aps.org/doi/10.1103/ PhysRevLett.93.037003
- [42] Forn-Díaz P et al. 2010 Phys. Rev. Lett. 105(23) 237001 URL http://link.aps.org/doi/10. 1103/PhysRevLett.105.237001
- [43] Liu Y x, Wei L F, Tsai J S and Nori F 2006 Phys. Rev. Lett. **96**(6) 067003 URL http://link.aps.org/doi/10.1103/PhysRevLett.96.067003
- [44] Xia K, Macovei M, Evers J and Keitel C H 2009 Phys. Rev. B **79**(2) 024519 URL http://link.aps.org/doi/10.1103/PhysRevB.79.024519
- [45] Martinis J M, Nam S, Aumentado J, Lang K M and Urbina C 2003 Phys. Rev. B 67(9) 094510

- URL http://link.aps.org/doi/10.1103/PhysRevB.67.094510
- [46] Breuer H P and Petruccione F 2002 The Theory of Open Quantum Systems (Oxford: Oxford University Press)
- [47] Schaller G 2014 Open Quantum Systems Far from Equilibrium (Springer Verlag)
- [48] Bylander J et al. 2011 Nat Phys 7 565-570 ISSN 1745-2473 URL http://dx.doi.org/10.1038/nphys1994
- [49] Stern M et al. 2014 Phys. Rev. Lett. 113(12) 123601 URL http://link.aps.org/doi/10.1103/ PhysRevLett.113.123601
- [50] Caban P, Podlaski K, Rembielinski J, Smolinski K A and Walczak Z 2005 Journal of Physics A:

 Mathematical and General 38 L79 URL http://stacks.iop.org/0305-4470/38/i=6/a=L02
- [51] Petersson K D, Petta J R, Lu H and Gossard A C 2010 Phys. Rev. Lett. 105(24) 246804 URL http://link.aps.org/doi/10.1103/PhysRevLett.105.246804
- [52] Vollbrecht K G H, Muschik C A and Cirac J I 2011 Phys. Rev. Lett. 107(12) 120502 URL http://link.aps.org/doi/10.1103/PhysRevLett.107.120502
- [53] Mitchison M T, Woods M P, Prior J and Huber M 2015 arXiv e-print 1504.01593 URL http://arxiv.org/abs/1504.01593
- [54] Brask J B and Brunner N In preparation
- [55] You J Q and Nori F 2005 Physics Today 58 11
- [56] van der Wal C H et al. 2000 Science 290 773-777 URL http://www.sciencemag.org/content/290/5492/773.abstract
- [57] You J Q, Nakamura Y and Nori F 2005 Phys. Rev. B 71(2) 024532 URL http://link.aps.org/doi/10.1103/PhysRevB.71.024532
- [58] Chen Y X and Li S W 2012 EPL (Europhysics Letters) 97 40003 URL http://stacks.iop.org/ 0295-5075/97/i=4/a=40003
- [59] Hanson R, Kouwenhoven L P, Petta J R, Tarucha S and Vandersypen L M K 2007 Rev. Mod. Phys. 79(4) 1217–1265 URL http://link.aps.org/doi/10.1103/RevModPhys.79.1217
- [60] Ihn T 2009 Semiconductor Nanostructures (Oxford University Press)
- [61] Delbecq M R et al. 2011 Phys. Rev. Lett. 107(25) 256804 URL http://link.aps.org/doi/10. 1103/PhysRevLett.107.256804
- [62] Frey T, Leek P J, Beck M, Blais A, Ihn T, Ensslin K and Wallraff A 2012 Phys. Rev. Lett. 108(4) 046807 URL http://link.aps.org/doi/10.1103/PhysRevLett.108.046807