Rapidity dependence of elliptic and triangular flow in proton-nucleus collisions from collective dynamics

Piotr Bożek^a, Adam Bzdak^a, Guo-Liang Ma^b

^aAGH University of Science and Technology, Faculty of Physics and Applied Computer Science, PL-30-059 Kraków, Poland ^bShanghai Institute of Applied Physics, Chinese Academy of Sciences, Shanghai 201800, China

Abstract

The rapidity dependence of elliptic, v_2 , and triangular, v_3 , flow coefficients in proton-nucleus (p+A) collisions is predicted in hydrodynamics and in a multi-phase transport model (AMPT). We find that v_n (n = 2, 3) on a nucleus side is significantly larger than on a proton side and the ratio between the two, $v_n^{\text{Pb}}/v_n^{\text{p}}$, weekly depends on the transverse

The rapidity dependence of elliptic, v_2 , and triangular, v_3 , dicted in hydrodynamics and in a multi-phase transport m is significantly larger than on a proton side and the ratio momentum of produced particles. **1. Introduction** Significant second and third harmonics have been ob-served in the long-range azimuthal correlations of par-ticles emitted in ultra-relativistic p+Pb collisions at the LHC [1–3] and d+Au collisions at RHIC [4]. The results can be interpreted as due to collective flow of particles in the framework of hydrodynamic models [5–11] or in the cascade AMPT model¹ [13–15]. A different approach connects the observed particle correlations with saturation effects in the initial state of the collision [16–19]. Observ-ables related to rapidity dependence of the bulk quanti-ties can be used to disentangle between the two mech-anisms. An example of such observable is the average transverse momentum of produced particles as a function of (pseudo)rapidity. The average transverse momentum is predicted to be larger on the Pb-going than on the p-going side in the hydrodynamic model [20], while the reverse is expected in the color glass condensate [21] (CGC) ap-proach. The transverse size of the fireball is larger (and it lives longer) on the Pb-side which results in a stronger collective flow during the evolution, leading to not only a larger transverse flow (and larger $\langle p_{\perp} \rangle$), but also a stronger elliptic and triangular flow. Such an asymmetry of inteelliptic and triangular flow. Such an asymmetry of integrated elliptic flow in p- and Pb-going sides has been observed by the CMS collaboration [22]. In this letter we

Preprint submitted to Elsevier

present a calculation of the relative strength of the elliptic and the triangular flow in the Pb-going and p-going sides as a function of the transverse momentum in the 3+1 dimensional (3+1D) viscous hydrodynamic model and in the AMPT model. In both cases we observe a significant increase of the elliptic and the triangular flow coefficients for rapidities corresponding to the Pb-nucleus direction. Our predictions extend to larger rapidities than measured by the CMS collaboration, and correspond to acceptance of the ALICE muon spectrometer.

In the next section we present our main results. In section 3 we offer some comments and we conclude the paper in section 4.

2. Results

In this Section we present the elliptic and triangular flow coefficients in the proton- and the nucleus-going directions calculated in the 3+1D hydrodynamics and the AMPT model.

2.1. Hydrodynamics

The initial density for the hydrodynamic evolution is calculated in the Glauber Monte Carlo model. The entropy is deposited at the nucleon-nucleon collision points with a Gaussian profile in the transverse plane [6]. The 3+1D hydrodynamic calculations are performed eventby-event, with shear viscosity $\eta/s = 0.08$ and bulk viscosity $\eta/s = 0.04$ for T < 170 MeV. At the freeze-out temperature of 150 MeV, particles are emitted statistically [23], including corrections due to bulk and shear viscosity

Email addresses: bozek@fis.agh.edu.pl (Piotr Bożek), bzdak@fis.agh.edu.pl (Adam Bzdak), glma@sinap.ac.cn (Guo-Liang Ma)

¹As shown in Ref. [12], the AMPT model generates the signal mostly due to the escape mechanism which presumably differs from hydrodynamics.

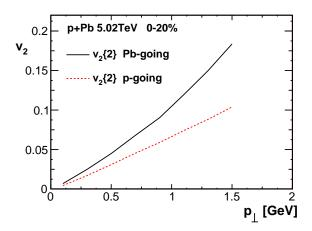


Figure 1: The elliptic flow coefficient on the proton- $(-4 < \eta < -2.5)$ (dashed line) and the nucleus-going $(2.5 < \eta < 4)$ (solid line) sides in 0 - 20% p+Pb collisions at $\sqrt{s} = 5.02$ TeV, as a function of the transverse momentum, p_{\perp} , from 3+1D hydrodynamics.

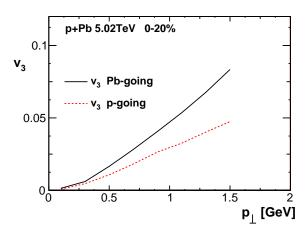


Figure 2: Same as figure 1 but for the triangular flow.

in the Cooper-Frye formula [24]. The hydrodynamic simulations reproduce fairly well the measured elliptic and triangular flow [6], the mass hierarchy of the elliptic flow coefficient and of the average transverse momentum of identified particles [25], and the interferometry radii [26].

The centrality 0-20% is defined as events with the number of wounded nucleons $N_w \ge 13$. Charged particles are analysed in three bins, the forward (Pb-going side) $2.5 < \eta < 4$ and backward (p-going side) $-4 < \eta < -2.5$, and the central bin $|\eta| < 1$. The central bin defines the reference event-plane for charged particles with $0.25 < p_{\perp} < 5$ GeV. The flow coefficients $v_n\{2\}(p_{\perp})$ for charged particles in the forward and backward bins are calculated with respect to the reference particles from the central bin.

The elliptic and triangular flow as a function of the transverse momentum is larger on the nucleus-going side

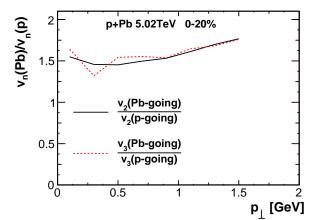


Figure 3: The ratio of the Pb-going to p-going values of the elliptic (solid line) and triangular (dashed line) flow coefficients, from the 3+1D hydrodynamic calculation.

(Figs. 1 and 2). Since the average transverse momentum is expected to be larger on the nucleus-going side [20], the difference for integrated flow coefficients is predicted to be even larger. The origin of the effect in the hydrodynamic model can be linked to the longer lifetime of the fireball on the nucleus going side, which results in a stronger built up of the collective flow. Moreover, for rapidities where the freeze-out happens earlier we expect much stronger viscosity correction at freeze-out, reducing the flow coefficients [27]. As shown in Fig. 3, the ratio of the flow coefficients calculated in the forward and backward rapidity bins weakly depends on p_{\perp} , in the range where the hydrodynamic model applies.

2.2. A multi-phase transport model

The AMPT model with the string melting mechanism proved to be very effective in describing various features of p+Pb, d+Au and the high-multiplicity p+p interactions data [13–15].² The model is initialized with soft strings (soft particles) and minijets (hard particles) from HIJING [28]. In the string melting scenario both strings and minijets are converted into quarks and anti-quarks that subsequently undergo elastic scatterings with a given crosssection, σ , which is a free parameter.³ It was found that a cross-section of 1.5 – 3 mb is sufficient to reproduce the data in p+p and p+Pb collisions at the LHC [13, 14], and d+Au interactions at RHIC [15]. In this paper we choose $\sigma = 3$ mb.

²We note that approximately 1 - 2 elastic collisions per partons suffice to describe the p+Pb data [13, 14].

³The AMPT model with $\sigma = 0$ is equivalent to HIJING (plus hadronic transport [29]).

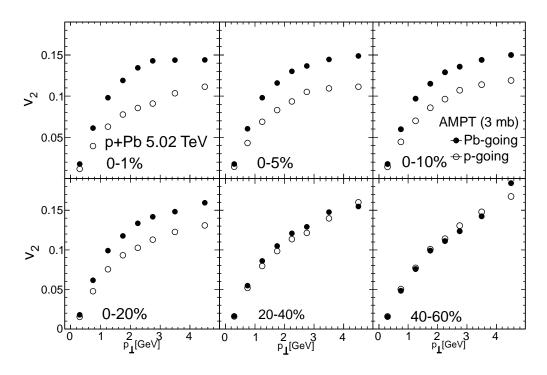


Figure 4: The AMPT model (with string melting) results for the elliptic flow coefficients on a proton ($-4 < \eta < -2.5$) and a nucleus ($2.5 < \eta < 4$) sides, v_2^p and v_2^{pb} , for various centrality classes in p+Pb interactions at $\sqrt{s} = 5.02$ TeV, as a function of the transverse momentum, p_{\perp} . In this plot jets contribute to v_2 for higher values of p_{\perp} .

In Fig. 4 we present v_2 in the proton- $(-4 < \eta < -2.5)$ and the nucleus-going $(2.5 < \eta < 4)$ directions as a function of the transverse momentum, p_{\perp} . We performed our calculations in two different ways. In the first method we calculated three two-particle correlation functions between two bins (i) $-4 < \eta < -2.5$ and $|\eta| < 1$, (ii) $2.5 < \eta < 4$ and $|\eta| < 1$, and (iii) $-4 < \eta < -2.5$ and $2.5 < \eta < 4$. In this way we can extract $v_2^P v_2^{\text{mid}}$, $v_2^{\text{Pb}} v_2^{\text{mid}}$ and $v_2^P v_2^{\text{Pb}}$ what allows to calculate v_2^P and v_2^{Pb} separately.

In the second method we extract $v_2^p v_2^{\text{mid}}$ and $v_2^{\text{Pb}} v_2^{\text{mid}}$ as above however, in this case we extract v_2^{mid} calculating v_2 in $|\eta| < 1.2$ with the rapidity gap between particles being two units of rapidity. This allows to extract v_2^{mid} with a good approximation and in fact we checked that both methods lead to practically indistinguishable results. In the following we show the results obtained using the latter method.

As seen in Fig. 4, v_2^{Pb} is larger that v_2^{p} (except peripheral collisions) for all calculated values of p_{\perp} . In peripheral collisions the single particle η distribution, $dN/d\eta$ becomes almost symmetric in η leading to $v_2^{\text{p}} \approx v_2^{\text{Pb}}$. It is important to see how jets influence both v_2^{p} and v_2^{Pb} .

It is important to see how jets influence both v_2^p and v_2^{PD} . We subtracted jets by randomizing the azimuthal angles between produced jets. In this case jets do not contribute to the two-particle correlation function at $\Delta \phi = \pi$ and consequently do not contribute to the extracted values of v_2 (provided we have large enough rapidity gap between bins). As seen in Fig. 5 this procedure modifies v_2 at large transverse momenta however, all qualitative features remain unchanged.⁵

In Fig. 6 we show the ratio between v_2^{Pb} and v_2^{p} as a function of transverse momentum calculated in the AMPT and AMPT JS (jets subtracted) models.

Finally we performed our calculations for v_3 . In Fig. 7 we show v_3^{Pb} and v_3^{P} as a function of transverse momentum in 0 – 20% p+Pb collisions at $\sqrt{s} = 5.02$ TeV calculated in the AMPT model. In Fig. 8 we present the ratios of v_2^{Pb}/v_2^{P} and v_3^{Pb}/v_3^{P} for 0–20% centrality class in the AMPT model, where a larger ratio for v_3 than v_2 is seen.⁶

3. Comments

Several comments are in order.

⁴In all cases we have large enough rapidity separation between bins allowing to neglect correlations from jet cones, etc.

⁵We also checked our results using a different method of jet subtraction. We calculated the two-particles correlation functions for $\sigma = 3$ and $\sigma = 0$ mb. The latter has no contribution from collective physics. Finally we calculated $\sqrt{v_2(3\text{mb})^2 - v_2(0\text{mb})^2}$ that is sensitive to collective physics only. We found that both methods lead to practically the same results.

⁶We checked that as expected the AMPT JS model (jets subtracted) gives almost identical results.

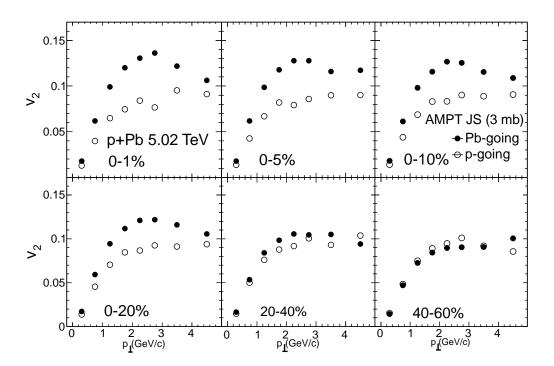


Figure 5: Same as Fig. 4 except jets are subtracted (JS) from the two-particle azimuthal correlation function reducing both v_2^p and v_2^{Pb} for higher values of p_{\perp} .

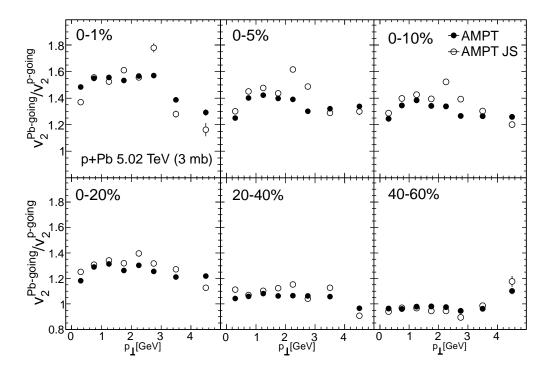
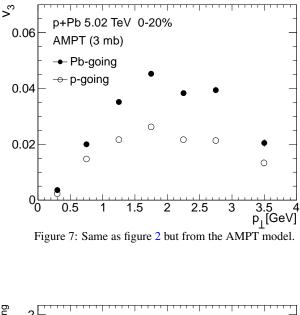
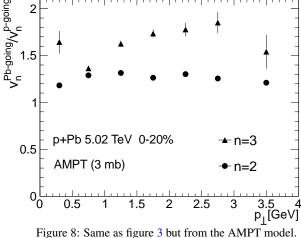


Figure 6: The AMPT and AMPT JS (jets subtracted) results for the ratio $v_2^{Pb}(p_{\perp})/v_2^{p}(p_{\perp})$ as a function of the transverse momentum p_{\perp} .





We repeated our calculations using different definitions of centrality classes. We checked several possibilities including: cuts of the multiplicity distributions in $|\eta| < 1$, $2.8 < \eta < 5.1$ and $5 < \eta < 6$, and cuts in the number of wounded nucleons, N_{part} . As expected, we found some quantitative differences (on the level of 20% for 0 - 20%centrality class) however, all qualitative features remained unchanged.

It would be interesting to perform analogous calculations in the color glass condensate framework. v_2 on a nucleus side is driven by large x partons in a nucleus and small x partons in a proton with the opposite situation for v_2 on a proton side. Consequently in CGC we expect a nontrivial dependence of v_2 on rapidity in p+Pb collisions and it is plausible that $v_2(\eta)$ could serve as the decisive test of the initial vs. the final state effects.

4. Conclusions

In conclusion, we predicted the rapidity dependence of elliptic and triangular flow coefficients in p+Pb collisions at the LHC energy using the AMPT and 3+1D hydrodynamics models. We found that both v_2 and v_3 in central collisions are significantly larger on a nucleus side $(2.5 < \eta < 4)$ than on a proton side $(-4 < \eta < -2.5)$ and the ratio between the two, $v_n^{\text{Pb}}(p_{\perp})/v_n^{\text{p}}(p_{\perp})$, weakly depends on the transverse momentum of produced particles. The signal is somehow larger in hydrodynamics than in the AMPT model. We also predicted the centrality dependence of the effect and found that already for 40 - 60%centrality class the ratio is consistent with unity. It was further observed that the ratio weakly depends on various methods of centrality definition in p+Pb (for 0-20% centrality class). Finally, we performed our calculations with and without jet contribution (by randomizing azimuthal angle between produced jets in AMPT) and found very little effect on the ratio whereas the individual v_2 coefficients are obviously strongly modified at larger p_{\perp} . It would be interesting to perform analogous calculations in the initial state models of p+A interactions, where a nontrivial v_2 dependence on (pseudo)rapidity is expected. We hope our results will provide a stronger test of the collective dynamics in p+A collisions.

Acknowledgments

Supported by the Ministry of Science and Higher Education (MNiSW), by PL-Grid Infrastructure, by founding from the Foundation for Polish Science, and by the National Science Centre, Grant No. DEC-2012/06/A/ST2/00390 and UMO-2013/09/B/ST2/00497. G.-L. M. is supported by the Major State Basic Research Development Program in China under Grant No. 2014CB845404, the National Natural Science Foundation of China under Grants No. 11175232, No. 11375251, and No. 11421505.

References

- S. Chatrchyan, et al. (CMS Collaboration), Phys. Lett. B718 (2013) 795.
- [2] B. Abelev, et al. (ALICE Collaboration), Phys. Lett. B719 (2013) 29.
- [3] G. Aad, et al. (ATLAS Collaboration), Phys. Lett. B725 (2013) 60.
- [4] A. Adare, et al. (PHENIX Collaboration), Phys. Rev. Lett. 111 (2013) 212301.

- [5] P. Bożek, Phys. Rev. C85 (2012) 014911.
- [6] P. Bożek, W. Broniowski, Phys. Rev. C88 (2013) 014903.
- [7] A. Bzdak, B. Schenke, P. Tribedy, R. Venugopalan, Phys. Rev. C87 (2013) 064906.
- [8] G.-Y. Qin, B. Müller, Phys. Rev. C89 (2014) 044902.
- [9] I. Kozlov, M. Luzum, G. Denicol, S. Jeon, C. Gale (2014). arXiv:1405.3976.
- [10] K. Werner, M. Bleicher, B. Guiot, I. Karpenko, T. Pierog, Phys. Rev. Lett. 112 (2014) 232301.
- [11] J. Nagle, A. Adare, S. Beckman, T. Koblesky, J. O. Koop, et al., Phys.Rev.Lett. 113 (2014) 112301.
- [12] L. He, T. Edmonds, Z.-W. Lin, F. Liu, D. Molnar, et al. (2015). arXiv:1502.05572.
- [13] G.-L. Ma, A. Bzdak, Phys.Lett. B739 (2014) 209–213.
- [14] A. Bzdak, G.-L. Ma, Phys.Rev.Lett. 113 (2014) 252301.
- [15] J. D. O. Koop, A. Adare, D. McGlinchey, J. Nagle (2015). arXiv:1501.06880.
- [16] A. Dumitru, A. V. Giannini, Nucl. Phys. A933 (2014) 212–228.
- [17] A. Dumitru, L. McLerran, V. Skokov (2014). arXiv:1410.4844.
- [18] Y. V. Kovchegov, D. E. Wertepny, Nucl.Phys. A906 (2013) 50– 83.
- [19] K. Dusling, R. Venugopalan, Phys. Rev. D87 (2013) 094034.
- [20] P. Bożek, A. Bzdak, V. Skokov, Phys.Lett. B728 (2014) 662.
- [21] F. Gelis, E. Iancu, J. Jalilian-Marian, R. Venugopalan, Ann.Rev.Nucl.Part.Sci. 60 (2010) 463–489.
- [22] R. Granier de Cassagnac (CMS Collaboration), Nucl.Phys. A931 (2014) 13–21.
- [23] M. Chojnacki, A. Kisiel, W. Florkowski, W. Broniowski, Comput. Phys. Commun. 183 (2012) 746.
- [24] P. Bożek, Phys. Rev. C81 (2010) 034909.
- [25] P. Bożek, W. Broniowski, G. Torrieri, Phys. Rev. Lett. 111 (2013) 172303.
- [26] J. Adam, et al. (ALICE Collaboration) (2015). arXiv:1502.00559.
- [27] D. Teaney, Phys. Rev. C68 (2003) 034913.
- [28] X.-N. Wang, M. Gyulassy, Phys.Rev. D44 (1991) 3501–3516.
- [29] B.-A. Li, C. M. Ko, Phys.Rev. C52 (1995) 2037–2063.