

6⁺ isomers in neutron-rich Sn-isotopes beyond N= 82 and effective interaction

Bhoomika Maheshwari,* Ashok Kumar Jain, and P. C. Srivastava
Department of Physics, Indian Institute of Technology, Roorkee 247667, India.
 (Dated: June 3, 2021)

Recent observation of the 6⁺ seniority isomers and measurements of the B(E2) values in the ^{134–138}Sn isotopes lying close to the neutron drip line have raised some questions about the validity of the currently used effective interactions in the neutron-rich region. Simpson *et al.* [Phys. Rev. Lett. **113**, 132502 (2014)] had to modify the diagonal and non-diagonal $\nu f_{7/2}^2$ two body matrix elements of the “Vlk” interaction by ~ 150 keV in their shell model calculations in order to explain the data of ¹³⁶Sn. In contrast, we are able to explain the observed energy levels and the B(E2) values after marginal reduction of the same set of matrix elements by 25 keV in the “RCDB” (Renormalized CD-Bonn) interaction. The observed mismatch in reproducing the data of ¹³⁶Sn is due to the seniority mixing. Further, we do not find it necessary to consider the core excitations, and the “RCDB” interaction seems better suited to explain the data beyond N= 82 magic number.

PACS numbers: 21.10.Ky, 21.60.Cs, 27.60.+j

I. INTRODUCTION

The seniority isomers [1] in the semi-magic nuclei present a crucial testing ground for the large scale shell model calculations as well as the effective interactions. The Z= 50 Sn-isotopes, known from ¹⁰⁰Sn to ¹³⁴Sn, have been the focus of a large number of recent studies. In this paper, we focus upon the neutron-rich Sn-isotopes beyond the N= 82 closed shell, where new data have recently become available in ^{136,138}Sn [2]. More specifically, the 6⁺ isomers in ^{134–138}Sn-isotopes present an interesting set of data to test the validity of the effective interactions in neutron-rich systems close to the drip line. Some of the earlier works in the Sn-isotopes beyond A= 132 are due to Hoff *et al.* [3] in ¹³³Sn, Zhang *et al.* [4], Korgul *et al.* [5] and Beene *et al.* [6] in ¹³⁴Sn. Theoretical works on the effective interactions and the shell model calculations beyond N= 82 have also been reported by Kartamyshev *et al.* [7], Sarkar and Sarkar [8], and Covello *et al.* [9].

In a recent experiment, Simpson *et al.* [2] have populated the ^{136,138}Sn-isotopes by using the RIBF facility at RIKEN. They have reported measurements of the low-lying energy levels as well as the life-times of the 6⁺ isomers. They have combined the earlier studies on ¹³⁴Sn, carried out by Zhang *et al.* [4], Korgul *et al.* [5] and Covello *et al.* [9], with their studies, and discuss the properties of the 6⁺ isomers in the Sn-isotopes beyond the doubly magic ¹³²Sn. They have also reported the results of large scale shell model calculations by using the “OSLO” code [10] along with the “Vlk” interaction [11]. The calculations were able to reproduce the measured B(E2) values reasonably well, except for ¹³⁶Sn, where the calculated B(E2; 6⁺ → 4₁⁺) value between the yrast 6⁺ and 4⁺ levels differs from the experimental value by a factor of more than 10. Their calculated B(E2) value for ¹³⁶Sn is very small and close to the value obtained

from the pure $v=2$ seniority scheme. They also found a mismatch between the calculated and the measured level energies of the yrast 2⁺, 4⁺ and 6⁺ states for the ^{134–138}Sn-isotopes. Further, they could not reproduce the measured B(E2; 6⁺ → 4₁⁺) value of ¹³⁶Sn, even when the core excitations were included.

Simpson *et al.* [2] were, however, able to explain the measured B(E2) value of ¹³⁶Sn after reducing the diagonal and non-diagonal $\nu f_{7/2}^2$ matrix elements by ~ 150 keV. This has the effect of lowering the second 4⁺ state (seniority $v=4$) by 250 keV, bringing it much closer to the yrast 4⁺ state (seniority $v=2$). As a result, the two 4⁺ states acquire almost 50% mixing in seniority. This modified interaction also improves the level energies for all the three Sn-isotopes. The authors [2] conclude that further theoretical work is needed for constructing the effective interactions in the neutron-rich region. This has motivated us to test the new experimental data with other effective interactions in this region.

We have, therefore, carried out large scale shell model calculations by using the Nushell code of Brown and Rae [12] along with the “RCDB” interaction [13], sometimes also referred as the “CWG” interaction. We find that we are able to explain the observed energy levels and the B(E2) values quite well after reducing the $\nu f_{7/2}^2$ matrix elements by 25 keV only in the “RCDB” interaction. Our results with the modified interaction may be helpful in further works in this direction. We present the details of the calculations in section II and the results in section III. The last section concludes the present work.

II. CALCULATIONS

We have used the Nushell code [12] along with the “RCDB” interaction [13], which has been modified for the latest neutron single particle energies [14], for calculating the spectroscopic properties of ^{134–138}Sn. This interaction assumes the doubly-closed Z= 50, N= 82, ¹³²Sn as an inert core and has been optimized for Z= 50 – 82 and

*Electronic address: bhoomika.physics@gmail.com




FIG. 1: (Color online) Energy level schemes for $^{134-138}\text{Sn}$. The experimental data shown on the left, are taken from [2, 4–6] and results of the shell model calculations with “RCDB” interaction and a modified “RCDB” (“RCDBMO”) interaction (see text for details) are shown on the right. The second 4_2^+ state has been shown only for $^{136,138}\text{Sn}$ and lies above the yrast 4_1^+ state. All the energies are in keV. The $B(E2)$ values in units of $e^2\text{fm}^4$, shown in *italics*, have been rounded off.

$N = 82 - 126$ particle numbers. The harmonic oscillator potential was chosen with an oscillator parameter $\hbar\omega = 45A^{-1/3} - 25A^{-2/3}$. The valence space consists of the six neutron $[2f_{7/2}, 3p_{3/2}, 1h_{9/2}, 3p_{1/2}, 2f_{5/2}, 1i_{13/2}]$ orbitals. The single particle energies for these neutron orbitals are $-2.4550, -1.6010, -0.8940, -0.7990, -0.4500, 0.2500$ MeV, respectively. These Sn-isotopes have 2 – 6 valence neutrons so that only the neutron-neutron part of the interaction plays the major role. We have used the effective neutron charge to be $0.65e$ similar to the value used by Simpson *et al.* [2].

Our calculations are able to reproduce the experimental $B(E2; 6^+ \rightarrow 4_1^+)$ values for ^{134}Sn and ^{138}Sn reasonably well, but fail for ^{136}Sn . Our calculated $B(E2)$ value for ^{136}Sn differs from the experimental value by a factor of less than 2. This, however, confirms the claim of ref. [2] that there is indeed a problem in explaining the results of ^{136}Sn .

Following the prescription of Simpson *et al.* [2], we also decided to reduce the $\nu f_{7/2}^2$ diagonal and non-diagonal matrix elements. We find that it is possible to obtain very good results for both the level energies as well as the $B(E2)$ values of $^{134-138}\text{Sn}$ after reducing the $\nu f_{7/2}^2$

matrix elements by a small amount of 25 keV only. The calculated $B(E2)$ values now match extremely well with the experimental data. We denote these calculations with the modified interaction as “RCDBMO”. The agreement of the calculated level schemes with the experimental levels also improves with “RCDBMO” as compared to the unmodified “RCDB” interaction.

III. RESULTS AND DISCUSSION

We have plotted in Fig. 1, the calculated and the experimental level energies for the yrast $0^+, 2^+, 4_1^+$ and 6^+ states in $^{134-138}\text{Sn}$ -isotopes. The second 4_2^+ state has also been shown only for $^{136,138}\text{Sn}$ -isotopes. The figure also lists the measured $B(E2)$ values in units of $e^2\text{fm}^4$ for all the transitions where experimental data exist. The experimental data for ^{134}Sn have been taken from Zhang *et al.* [4], Korgul *et al.* [5] and Beene *et al.* [6], while those for $^{136,138}\text{Sn}$ have been taken from Simpson *et al.* [2]. We find that the calculated energies from the “RCDB” interaction, plotted in the middle for each isotope, generally lie higher than the measured ones.

We have also plotted in the last columns of Fig. 1, the calculated level energies obtained by using the modified interaction “RCDBMO”, wherein the diagonal and non diagonal $\nu f_{7/2}^2$ matrix elements have been reduced by 25 keV. We find that the modified interaction “RCDBMO” significantly improves the agreement between the calculated and the experimental level energies for $^{136,138}\text{Sn}$, while it leaves the levels of ^{134}Sn almost unchanged. The second 4_2^+ state in ^{136}Sn comes down in energy by 41 keV and lies below the yrast 6^+ state. On the other hand, the second 4_2^+ state in ^{138}Sn goes up in energy and lies above the yrast 6^+ state.

We have plotted in Fig. 2, the effective single particle energies ($ESPE$) of the valence neutron orbitals from valence neutron number 0 to 8 for the “RCDB” interaction. The $f_{7/2}$ orbital is also plotted for the “RCDBMO” interaction. The calculations have been done by using the relation [15],

$$ESPE = E_{j_n} + \sum_{j_n} \bar{E}(j_n, j_n) \hat{n}_{j_n} \quad (1)$$

where E_{j_n} and \hat{n}_{j_n} denote the single-particle energies and number of neutrons occupying the orbital j_n . The term $\bar{E}(j_n, j_n)$ represents the monopole corrected interaction energy which has been averaged over the total angular momentum J , and is given by:

$$\bar{E}(j_n, j_n) = \frac{\sum_J (2J+1) \langle j_n j_n; J | V | j_n j_n; J \rangle}{\sum_J (2J+1)} \quad (2)$$

where $\langle j_n j_n; J | V | j_n j_n; J \rangle$ stands for a two-body matrix element of the effective interaction. On using the modified interaction “RCDBMO”, the $ESPE$ of the $f_{7/2}$ orbital get reduced by an amount which varies linearly with the particle number, while the $ESPE$ of rest of the orbitals remain the same. The small change in the energy of $f_{7/2}$ orbital plays a key role in deciding the calculated level energies of the yrast states in these nuclei. Even with this small change, our calculated energies come closer to the experimental ones.

We have also calculated the $B(E2)$ values for the transition between the yrast ($6^+ \rightarrow 4_1^+$) states for $^{134-138}\text{Sn}$ -isotopes and the same are plotted in Fig. 3. The $B(E2)$ ’s for all the transitions between the yrast states have also been calculated and the rounded off values are shown in italics in Fig. 1. As already pointed out, our calculated $B(E2)$ values with the “RCDB” interaction reproduce the measured ones except for ^{136}Sn isotope, where a deviation by a factor < 2 is noticed. We have also calculated the $B(E2; 6^+ \rightarrow 4_2^+)$ value in ^{136}Sn -isotope with both the “RCDB” and “RCDBMO” interactions, and the rounded off values have been included in Fig. 1.

Semi-magic nuclei have been shown to be good candidates for the seniority isomerism because the $E2$ transition probability between the same seniority states become very small or vanish when the valence shell is close to half-filled. This is due to the fact that the matrix elements of even tensor operators between states with the

same seniority vanish at the mid-shell [1, 16]. Therefore, the $B(E2; 6^+ \rightarrow 4_1^+)$ between the yrast 6^+ and 4_1^+ states, and $B(E2; 4_1^+ \rightarrow 2^+)$ between the yrast 4_1^+ and 2^+ states should diminish for ^{136}Sn , a mid-shell nucleus, if these states have pure seniority $v=2$. Our calculated nonzero $B(E2)$ values for both the decays confirm that a mixing of $v=2$ and $v=4$ seniority is already present in ^{136}Sn even with the unmodified “RCDB” interaction. In comparison, these states appear to have a pure $v=2$ seniority in the work of Simpson *et al.* [2]. As a result, our calculated $B(E2)$ value in ^{136}Sn is off by a factor < 2 , while Simpson *et al.* [2] find it off by a factor > 10 .

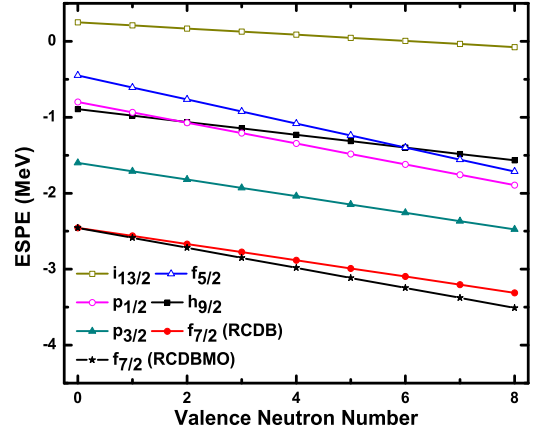


FIG. 2: (Color online) Evolution of effective single particle energies of different orbitals with increasing neutron number for the “RCDB” interaction. The $f_{7/2}$ orbital is also plotted for the “RCDBMO” interaction. ^{132}Sn is taken as the core.

We find that the agreement for ^{136}Sn in particular and all the three Sn-isotopes in general, significantly improves after reducing the $\nu f_{7/2}^2$ matrix elements by 25 keV, a value much smaller than ~ 150 keV used by Simpson *et al.* [2]. Our calculated $B(E2; 6^+ \rightarrow 4_1^+)$ value in ^{136}Sn increases from $14.5 e^2 fm^4$ to $22.0 e^2 fm^4$, which comes quite close to the experimental value of $24(4) e^2 fm^4$. The calculated $B(E2)$ value between the yrast 4_1^+ and 2^+ states also increases from $28.0 e^2 fm^4$ to $95.3 e^2 fm^4$. This suggests that the seniority mixing for the yrast 4_1^+ state has increased. The yrast 2^+ and 6^+ states remain dominantly seniority $v=2$ states as the second 2^+ and 6^+ states with $v=4$ are situated far in energy. The calculated $B(E2; 2^+ \rightarrow 0^+)$ value also remains almost unchanged after the modification in the interaction. Since a reduction in the $f_{7/2}$ matrix elements can be related to a reduction in neutron pairing, we may infer that the n-n pairing appears to be only marginally reduced for these neutron-rich nuclei.

Our calculated $B(E2; 6^+ \rightarrow 4_1^+)$ value in ^{138}Sn also increases from $12.3 e^2 fm^4$ to $16.8 e^2 fm^4$ on modifying the interaction, and comes close to the experimental value of

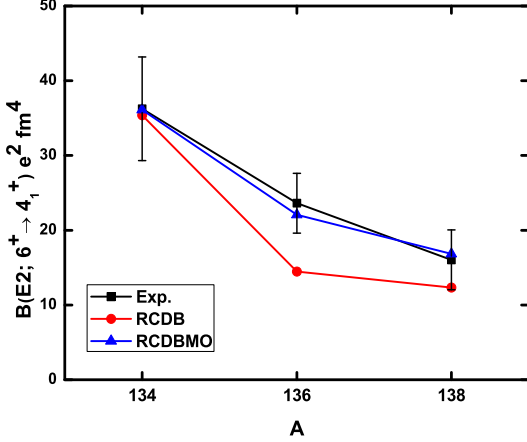


FIG. 3: (Color online) Reduced transition rates for the yrast $6^+ \rightarrow 4_1^+$ transitions in $^{134-138}\text{Sn}$. Experimental data and error bars are taken from [2, 4]. Calculated values for both “RCDB” and “RCDBMO” interactions are also shown.

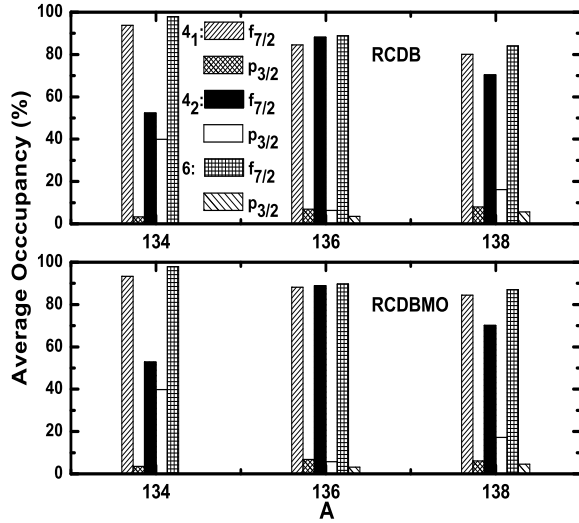


FIG. 4: Average occupancy (in percentage) of the $f_{7/2}$ and $p_{3/2}$ orbitals for the 4_1^+ , 4_2^+ and 6^+ states in $^{134-138}\text{Sn}$ isotopes.

$16(4) e^2 fm^4$. The 4_2^+ state, which was 7 keV below the yrast 6^+ state, now lies 94 keV above it, making the mixing of two 4^+ states less likely. This suggests that the 6^+ isomer is following almost pure seniority $v=2$ scheme in ^{138}Sn . The other $B(E2; 4_1^+ \rightarrow 2^+)$ and $B(E2; 2^+ \rightarrow 0^+)$ values also change from 0.5 to $17.9 e^2 fm^4$ and 188.7 to $163.3 e^2 fm^4$, respectively. No experimental data for these $B(E2)$ values are available for comparison.

The structure of yrast states in ^{134}Sn turns out to be

much simpler. Only two valence neutrons are available which occupy the $f_{7/2}$ orbital. We note that a pure $v=2$ seniority scheme is applicable for the yrast 2^+ , 4_1^+ and 6^+ states in ^{134}Sn . The level energies and the $B(E2)$ values can be explained reasonably well by the “RCDB” interaction, which remain nearly unchanged even after using the modified “RCDBMO” interaction. The calculated $B(E2; 6^+ \rightarrow 4_1^+)$ and $B(E2; 2^+ \rightarrow 0^+)$ values agree with the experimental data as shown in Fig. 1. This implies that no core excitations are required to explain the structure of ^{134}Sn . This also supports the earlier claims that $N=82$ is a robust shell closure [17].

Fig. 4 shows the average occupancy of the $f_{7/2}$ and $p_{3/2}$ orbitals for the yrast 4_1^+ and 6^+ states along with the 4_2^+ state in $^{134-138}\text{Sn}$ isotopes. The yrast 4_1^+ and 6^+ states dominantly consist of the $f_{7/2}$ orbital in all the isotopes. However, the 4_2^+ state dominantly consists of the $f_{7/2}$ orbital in the ^{136}Sn isotope, while it has a significant mixing of the $p_{3/2}$ orbital with the $f_{7/2}$ orbital in the $^{134,138}\text{Sn}$ isotopes.

Also, the 4_2^+ state lies below to the 6^+ isomeric state in the ^{136}Sn isotope with both the “RCDB” as well as the “RCDBMO” interactions. The occurrence of the 4_2^+ state, therefore, can strongly affect the $B(E2; 6^+ \rightarrow 4_1^+)$ value in the case of ^{136}Sn . We note that the two 4^+ states coming from $f_{7/2}$ orbital can not have the same seniority. The yrast 4_1^+ state is most likely to be a $v=2$ seniority state while the second 4_2^+ state is most likely to be a $v=4$ seniority state and the two can mix with each other. The seniority mixing seems to be responsible for a nonzero $B(E2; 6^+ \rightarrow 4_1^+)$ value in the ^{136}Sn isotope, as already discussed. The $B(E2; 6^+ \rightarrow 4_1^+)$ value increases from $14.5 e^2 fm^4$ to $22.0 e^2 fm^4$, while the $B(E2; 6^+ \rightarrow 4_2^+)$ value decreases from $53.1 e^2 fm^4$ to $46.4 e^2 fm^4$, on modifying the interaction (See Fig. 1). The relative energy gap between the two 4^+ states also slightly decreases after modification of the interaction. It seems that the seniority mixing in both the 4^+ states increases by reducing the $f_{7/2}$ matrix elements, as they come closer in energy with almost similar average occupancies.

On the other hand, the relative gap of the two 4^+ states increases in the ^{138}Sn isotope so that the 4_2^+ state lies above the yrast 6^+ isomeric state on using the “RCDBMO” interaction. There is a slight decrement in the average occupancy of the $f_{7/2}$ orbital, and increment in the average occupancy of the $p_{3/2}$ orbital for the 4_2^+ state with the modified interaction, while the opposite happens in the yrast 4_1^+ and 6^+ states (See Fig. 4). The $B(E2; 6^+ \rightarrow 4_1^+)$ value, therefore, increases and comes close to the experimental value, because of the less mixing of the two 4^+ states. The 4_2^+ state lies far from the yrast 4_1^+ state in ^{134}Sn , making the mixing of two 4^+ states very unlikely, as already discussed above with the applicable $v=2$ pure-seniority scheme for the yrast 4_1^+ and 6^+ states.

IV. CONCLUSIONS

We conclude that the “RCDB” interaction appears to work reasonably well for the highly neutron-rich $^{134-138}\text{Sn}$ -isotopes lying beyond the doubly closed ^{132}Sn with a small reduction of 25 keV in the $\nu f_{7/2}^2$ matrix elements. This is in contrast to the large reduction of 150 keV required in the calculations by Simpson *et al.* [2]. Further, we do not find any need to include the contribution from the core excitations even in ^{134}Sn . We also conclude that a pure $v=2$ seniority scheme is more applicable in ^{134}Sn and ^{138}Sn while a seniority mixing is seen in ^{136}Sn ; this leads to the observed mismatch in the $B(E2; 6^+ \rightarrow 4_1^+)$ value in ^{136}Sn . A modification in the interaction leads to a larger $B(E2; 6^+ \rightarrow 4_1^+)$ value because of increased seniority mixing in the 4_1^+ and 4_2^+ states of ^{136}Sn .

We also note that further refinement in our calculated

results may be possible if we decide to reduce the diagonal and off-diagonal matrix elements differently. We, however, confirm that a small modification in the interaction beyond the $N=82$ magic number is indeed required. We may also conclude that the “RCDB” interaction seems better suited to explain the data of the neutron rich systems in the $N=82-126$ region. It would be very useful to measure the remaining $B(E2)$ values for the transitions in $^{134-138}\text{Sn}$ -isotopes in order to gain further understanding of the effective interactions in the neutron-rich region.

Acknowledgments

Financial support from Department of Science and Technology, Department of Atomic Energy, and Ministry of Human Resource Development (Govt. of India) is gratefully acknowledged.

-
- [1] A. De Shalit and I. Talmi, Nuclear Shell Theory (Dover Publications, New York, 1963).
 - [2] G. S. Simpson *et al.*, Phys. Rev. Lett. **113**, 132502 (2014).
 - [3] P. Hoff *et al.*, Phys. Rev. Lett. **77**, 1020 (1996).
 - [4] C. T. Zhang *et al.*, Z. Phys. A **358**, 9 (1997).
 - [5] A. Korgul *et al.*, Eur. Phys. J. A **7**, 167 (2000).
 - [6] J. R. Beene *et al.*, Nucl. Phys. A **746**, 471c (2004).
 - [7] M. P. Kartamyshev, T. Engeland, M. Hjorth-Jensen, and E. Osnes, Phys. Rev. C **76**, 024313 (2007).
 - [8] S. Sarkar and M. Saha Sarkar, Phys. Rev. C **81**, 064328 (2010) and references therein.
 - [9] A. Covello, L. Coraggio, A. Gargano, and N. Itaco, J. Phys. Conf. Ser. **267**, 012019 (2011) and references therein.
 - [10] T. Engeland, the Oslo shell model code, 1991-2006, unpublished.
 - [11] S. Bogner, T. T. S. Kuo, L. Coraggio, A. Covello and N. Itaco Phys. Rev. C **65**, 051301 (2002).
 - [12] B. A. Brown and W. D. M. Rae, Nushell @MSU, MSU-NSCL report (2007).
 - [13] B. A. Brown, N. J. Stone, J. R. Stone, I. S. Towner, and M. Hjorth-Jensen, Phys. Rev. C **71**, 044317 (2005).
 - [14] K. L. Jones *et al.*, Nature **465**, 454 (2010).
 - [15] T. Otsuka, R. Fujimoto, Y. Utsuno, B. A. Brown, M. Honma, and T. Mizusaki, Phys. Rev. Lett. **87**, 082502 (2001).
 - [16] P. Van Isacker, J. Phys.: Conf. Series **322**, 012003 (2011).
 - [17] M. Dworschak *et al.*, Phys. Rev. Lett. **100**, 072501 (2008).