LETTER TO THE EDITOR

# The GAPS Programme with HARPS-N@TNG VI: The Curious Case of TrES-4b \*

A. Sozzetti<sup>1</sup>, A.S. Bonomo<sup>1</sup>, K. Biazzo<sup>2</sup>, L. Mancini<sup>3</sup>, M. Damasso<sup>1</sup>, S. Desidera<sup>4</sup>, R. Gratton<sup>4</sup>, A.F. Lanza<sup>2</sup>, E. Poretti<sup>5</sup>, M. Rainer<sup>5</sup>, L. Malavolta<sup>4</sup>, L. Affer<sup>6</sup>, M. Barbieri<sup>4</sup>, L.R. Bedin<sup>4</sup>, C. Boccato<sup>4</sup>, M. Bonavita<sup>4</sup>, F. Borsa<sup>5</sup>, S. Ciceri<sup>3</sup>, R.U. Claudi<sup>4</sup>, D. Gandolfi<sup>2,7</sup>, P. Giacobbe<sup>1</sup>, T. Henning<sup>3</sup>, C. Knapic<sup>8</sup>, D.W. Latham<sup>9</sup>, G. Lodato<sup>10</sup>, A. Maggio<sup>6</sup>, J. Maldonado<sup>6</sup>, F. Marzari<sup>11,4</sup>, A.F. Martinez Fiorenzano<sup>12</sup>, G. Micela<sup>6</sup>, E. Molinari<sup>12,13</sup>, C. Mordasini<sup>3</sup>, V. Nascimbeni<sup>4</sup>, I. Pagano<sup>2</sup>, M. Pedani<sup>12</sup>, F. Pepe<sup>14</sup>, G. Piotto<sup>11,4</sup>, N. Santos<sup>15,16</sup>, G. Scandariato<sup>2</sup>, E. Shkolnik<sup>17</sup>, and J.

Southworth<sup>18</sup>

(Affiliations can be found after the references)

Received ??; Accepted ??

#### ABSTRACT

We revisit the TrES-4 system parameters based on high-precision HARPS-N radial-velocity measurements and new photometric light curves. A combined spectroscopic and photometric analysis allows us to determine a spectroscopic orbit with an amplitude  $K = 51 \pm 3$  m s<sup>-1</sup>. The derived mass of TrES-4b is found to be  $M_p = 0.49 \pm 0.04 M_{Jup}$ , significantly lower than previously reported. Combined with the large radius  $(R_{\rm p} = 1.84^{+0.08}_{-0.09} R_{\rm Jup})$  inferred from our analysis, TrES-4b becomes the second-lowest density transiting hot Jupiter known. We discuss several scenarios to explain the puzzling discrepancy in the mass of TrES-4b in the context of the exotic class of highly inflated transiting giant planets.

Key words. stars: individual: TrES-4 — planetary systems — techniques: radial velocities — techniques: spectroscopic — techniques: photometric

## 1. Introduction

The class of transiting extrasolar planets (to-date, over 1000 are either confirmed or validated) allows for many a study to further our understanding of their interiors, atmospheres, and ultimately formation and evolution history (see, e.g. Madhusudhan et al. 2014 and Baraffe et al. 2014). The subset of close-in giant planetary companions (hot Jupiters) with very large radii, and corresponding very low mean densities, posed for a time a conundrum to theoreticians (the so-called radius anomaly problem; see e.g. Bodenheimer et al. 2003). There is now a growing consensus that the radius of a hot Jupiter can be inflated due to several factors, including variable stellar irradiation, the planet's mass and heavy element content, tidal and kinetic heating, and Ohmic dissipation (for a review see, e.g., Spiegel et al. 2014, and references therein).

The distribution of planetary radii of transiting hot Jupiters in systems with well-determined stellar and planetary parameters has been described in the recent past in terms of some of the relevant factors (such as equilibrium temperature, stellar metallicity, and orbital semi-major axis) using empirical formulae based on the assumption of independent variables (Béky et al. 2011; Enoch et al. 2011) or a multivariate regression approach (Enoch et al. 2012; Weiss et al. 2013). These latest models are quite successful in statistically reproducing the observed radius distribution of this class of exoplanets. Still, some of the most extreme planets with the largest radii remain challenging for current models of planetary formation and bulk structure. For example, the extremely low densities of objects such as WASP-17b (Anderson et al. 2010), HAT-P-32b (Hartman et al. 2011), WASP-79b (Smalley et al. 2012), WASP-88b (Delrez et al. 2014) or Kepler-12b (Fortney et al. 2011) cannot be reproduced by simple models of core-less planets (e.g., Baraffe et al. 2014), nor can the atmospheric inflation mechanisms mentioned above explain the observed radii.

TrES-4b (Mandushev et al. 2007, M07 thereafter) is another highly bloated transiting hot Jupiter. It belongs to the restricted lot of some dozen objects with a measured radius larger than 1.7  $R_{Jup}$  (Sozzetti et al. 2009, S09 thereafter; Chan et al. 2011; Sada et al. 2012; Southworth 2012). Measurements of the Rossiter-McLaughlin effect (Narita et al. 2010, N10 hereafter) revealed close spin-orbit alignment of the TrES-4 system. Atmospheric characterization measurements have been obtained by Knutson et al. (2009), who detected a temperature inversion in the TrES-4b's broadband infrared emission spectrum with Spitzer/IRAC during secondary eclipse, and by Ranjan et al. (2014), who presented a featureless transmission spectrum of TrES-4b using HST/WFC3 during primary transit. Constraints from the secondary eclipse measurements and expanded radial-velocity (RV) datasets (Knutson et al. 2014, K14 thereafter) indicate a probable circular orbit for TrES-4b. Using a time baseline in excess of five years K14 did not detect any significant acceleration in the RV data that might point to the presence of a massive outer companion in the system. Finally, TrES-4 has a faint common proper motion companion at ~ 1.5'', discovered by Daemgen et al. (2009) and confirmed by Bergfors et al. (2013).

Based on observations made with the Italian Telescopio Nazionale Galileo (TNG) operated on the island of La Palma by the Fundacion Galileo Galilei of the INAF at the Spanish Observatorio del Roque de los Muchachos of the IAC in the frame of the program Global Architecture of Planetary Systems (GAPS), and with the Zeiss 1.23m telescope at the German-Spanish Astronomical Center at Calar Alto, Spain

**Table 1.** HARPS-N radial velocities, formal errors, bisectorspans, and chromospheric activity index of TrES-4.

		-		
BJD <sub>TDB</sub>	RV	$\pm 1 \sigma$	Bis. span	$\log R'_{HK}$
-2450000	$({\rm km}{\rm s}^{-1})$	$({\rm km}{\rm s}^{-1})$	$({\rm km}{\rm s}^{-1})$	
6362.736988	-16.069	0.007	-0.005	-5.046
6484.535732	-16.139	0.008	0.034	-5.290
6485.620551	-16.112	0.011	-0.011	-5.303
6506.435512	-16.143	0.007	0.018	-5.154
6507.544966	-16.078	0.018	0.050	-5.181
6508.534111	-16.071	0.010	-0.045	-5.259
6509.530003	-16.139	0.009	-0.022	-5.257
6543.363868	-16.052	0.007	-0.010	-5.068
6583.321741	-16.036	0.010	-0.041	-5.189
6586.336543	-16.039	0.009	-0.024	-5.109
6696.775058	-16.078	0.020	-0.033	-5.058
6699.728820	-16.049	0.009	-0.012	-5.117
6701.762988	-16.145	0.009	0.007	-5.099
6786.659718	-16.135	0.012	-0.010	-5.160
6787.693684	-16.130	0.010	0.010	-5.111
6857.483512	-16.109	0.007	0.030	-5.089
6858.451440	-16.151	0.008	0.027	-5.169

In this Letter we present RV measurements of TrES-4 gathered with the HARPS-N spectrograph (Cosentino et al. 2012) on the Telescopio Nazionale Galileo (TNG) within the context of the programme Global Architecture of Planetary Systems (GAPS, Covino et al. 2013; Desidera et al. 2013), along with additional photometric light-curves during transit obtained with the Zeiss 1.23-m telescope at the German-Spanish Calar Alto Observatory (CAHA). A combined analysis allows us to derive a much lower mass for TrES-4b than previously reported, making it the second-lowest density transiting hot Jupiter known to-date.

### 2. Spectroscopic and Photometric Observations

The TrES-4 system was observed with HARPS-N on 17 individual epochs between March 2013 and July 2014. The Th-Ar simultaneous calibration was not used to avoid contamination of the stellar spectrum by the lamp lines (which would affect a proper spectral analysis). In addition, the magnitude of the instrumental drift during a night ( $\leq 1 \text{ m s}^{-1}$ ) is considerably lower than the typical photon-noise RV errors ( $\simeq 9 \text{ m s}^{-1}$ ), thus of no impact for faint stars such as TrES-4 (see, e.g., Bonomo et al. 2014; Damasso et al. 2015). The reduction of the spectra and the RV measurements were obtained using the latest version (Nov. 2013) of the HARPS-N instrument data reduction software (DRS) pipeline and the G2 mask. We measured the RVs using the weighted cross-correlation function (CCF) method (Baranne et al. 1996; Pepe et al. 2002). The individual measurements are reported in Table 1, together with the values of bisector span and chromospheric activity index  $\log R'_{HK}$ .

The spectra of TrES-4 were condded to produce a merged spectrum with a peak signal-to-noise ratio of ~ 110 pixel<sup>-1</sup> at 550 nm. We determined the atmospheric stellar parameters using the code MOOG (Sneden 1973; version 2013) and implemented both the methods based on equivalent widths and on spectral synthesis, as described in Biazzo et al. (2012), D'Orazi et al. (2011), and Gandolfi et al. (2013). The final adopted parameters are listed in Table 2.

We carried out  $I_c$ -band precision photometric observations of two complete transit events of TrES-4 b with the CAHA 1.23m on UT 2013 July 6 and UT 2014 June 30. The telescope was

**Table 2.** System parameters of TrES-4. Errors and upper limits refer to 1  $\sigma$  uncertainties.

Effective temperature $T_{eff}[K]$ $6295 \pm 65$ Metallicity [Fe/H] [dex] $0.28 \pm 0.09$ Microturbulence velocity $\xi_t$ [km s <sup>-1</sup> ] $1.73 \pm 0.02$ Rotational velocity $V \sin i_*$ [km s <sup>-1</sup> ] $8.5 \pm 0.5$ Systemic velocity $\gamma$ [m s <sup>-1</sup> ] $-16097.0 \pm 2.6$ RV jitter [m s <sup>-1</sup> ] $< 6$ Density $\rho_*$ [g cm <sup>-3</sup> ] $0.347^{+0.042}_{-0.031}$ Mass [M $_{\odot}$ ] $1.45 \pm 0.05$ Radius [R $_{\odot}$ ] $1.45 \pm 0.05$ Radius [R $_{\odot}$ ] $1.81 \pm 0.08$ Derived surface gravity log g [cgs] $4.09 \pm 0.03$ Age t [Gyr] $2.2 \pm 0.4$ Transit and orbital parameters       Orbital period P [days]         Orbital period P [days] $3.55392771$ (47)         Transit epoch $T_0$ [BJD <sub>TDB</sub> - 2450000]       4230.90560 (30)         e cos $\omega$ $0.0010^{+0.0022}_{-0.0017}$ orbital eccentricity e $< 0.016$ Argument of periastron $\omega$ [deg]       unconstrained         RV semi-amplitude K [m s <sup>-1</sup> ] $51.1 \pm 3.3$ Transit duration $T_{14}$ [h] $3.658^{+0.036}_{-0.030}$ Radius ratio $R_p/R_*$ $0.10452^{+0.0006}_{-0.00072}$ Inclination i [deg] $83.07^{+0.51}_{-0.044}$		
$\begin{array}{llllllllllllllllllllllllllllllllllll$	Stellar parameters	
Microturbulence velocity $\xi_t$ [km s <sup>-1</sup> ]       1.73 ± 0.02         Rotational velocity $V \sin i_*$ [km s <sup>-1</sup> ]       8.5 ± 0.5         Systemic velocity $\gamma$ [m s <sup>-1</sup> ]       -16097.0 ± 2.6         RV jitter [m s <sup>-1</sup> ]       < 6	· · · · ·	
Rotational velocity $V \sin i t_* [ \mathrm{km}  \mathrm{s}^{-1}]$ $8.5 \pm 0.5$ Systemic velocity $\gamma [ \mathrm{m}  \mathrm{s}^{-1}]$ $-16097.0 \pm 2.6$ RV jitter [ \mathrm{m}  \mathrm{s}^{-1}] $< 6$ Density $\rho_* [ \mathrm{g}  \mathrm{cm}^{-3}]$ $0.347^{+0.042}_{-0.031}$ Mass $[M_{\odot}]$ $1.45 \pm 0.05$ Radius $[R_{\odot}]$ $1.45 \pm 0.05$ Radius $[R_{\odot}]$ $1.45 \pm 0.05$ Density $\rho_* [ \mathrm{g}  \mathrm{gravity} \log g  \mathrm{g}  \mathrm{[cgs]}$ $4.09 \pm 0.03$ Derived surface gravity $\log g  \mathrm{[cgs]}$ $4.09 \pm 0.03$ Derived surface gravity $\log g  \mathrm{[cgs]}$ $4.09 \pm 0.03$ Derived surface gravity $\log g  \mathrm{[cgs]}$ $2.2 \pm 0.4$ Transit and orbital parameters         Orbital period $P  [\mathrm{days}]$ $3.55392771  (47)$ Transit epoch $T_0 [\mathrm{BJD}_{\mathrm{TDB}} - 2450000]$ $4230.90560  (30)$ e cos $\omega$ $0.0010^{+0.0022}_{-0.0017}$ Orbital eccentricity $e$ $< 0.016$ Argument of periastron $\omega  [\mathrm{deg}]$ unconstrained         RV semi-amplitude $K  [ \mathrm{m}  \mathrm{s}^{-1}]$ $51.1 \pm 3.3$ Transit duration $T_{14}  [\mathrm{h}]$		$0.28 \pm 0.09$
Systemic velocity $\gamma$ [m s <sup>-1</sup> ]       -16097.0 ± 2.6         RV jitter [m s <sup>-1</sup> ]       < 6	Microturbulence velocity $\xi_t$ [ km s <sup>-1</sup> ]	$1.73 \pm 0.02$
RV jitter [m s <sup>-1</sup> ]       < 6		$8.5 \pm 0.5$
$\begin{array}{llllllllllllllllllllllllllllllllllll$		$-16097.0 \pm 2.6$
Mass $[M_{\odot}]$ 1.45 ± 0.05         Radius $[R_{\odot}]$ 1.81 ± 0.08         Derived surface gravity log g [cgs]       4.09 ± 0.03         Age t [Gyr]       2.2 ± 0.4         Transit and orbital parameters       0rbital period P [days]         Orbital period P [days]       3.55392771 (47)         Transit epoch $T_0[BJD_{TDB} - 2450000]$ 4230.90560 (30)         e cos $\omega$ 0.0010^{+0.0022}         orbital eccentricity e       < 0.016	RV jitter [ m s <sup><math>-1</math></sup> ]	
Mass $[M_{\odot}]$ 1.45 ± 0.05         Radius $[R_{\odot}]$ 1.81 ± 0.08         Derived surface gravity log g [cgs]       4.09 ± 0.03         Age t [Gyr]       2.2 ± 0.4         Transit and orbital parameters       0rbital period P [days]         Orbital period P [days]       3.55392771 (47)         Transit epoch $T_0[BJD_{TDB} - 2450000]$ 4230.90560 (30)         e cos $\omega$ 0.0010^{+0.0022}         orbital eccentricity e       < 0.016	Density $\rho_*$ [g cm <sup>-3</sup> ]	$0.347^{+0.042}_{-0.031}$
$\begin{array}{llllllllllllllllllllllllllllllllllll$		$1.45 \pm 0.05$
$\begin{array}{c c c c c c c c c c c c c c c c c c c $	Radius $[R_{\odot}]$	$1.81 \pm 0.08$
$\begin{array}{c c} \hline Transit and orbital parameters \\ \hline Orbital period P [days] & 3.55392771 (47) \\ \hline Transit epoch T_0[BJD_{TDB} - 2450000] & 4230.90560 (30) \\ e \cos \omega & 0.0010^{+0.0022}_{-0.0021} \\ e \sin \omega & 0^{+0.012}_{-0.0022} \\ \hline Orbital eccentricity e & < 0.016 \\ \hline Argument of periastron \omega [deg] & unconstrained \\ RV semi-amplitude K [m s^{-1}] & 51.1 \pm 3.3 \\ \hline Transit duration T_{14} [h] & 3.658^{+0.036}_{-0.030} \\ Radius ratio R_p/R_* & 0.10452^{+0.00065}_{-0.00072} \\ Inclination i [deg] & 83.07^{+0.51}_{-0.044} \\ \hline Linear limb-darkening coefficient u & 0.524^{+0.066}_{-0.019} \\ \hline Mass M_p [M_{Jup}] & 0.494 \pm 0.035 \\ Radius R_p [R_{Jup}] & 1.838^{+0.081}_{-0.0022} \\ \hline Planetary parameters \\ \hline Mass M_p [R_{Jup}] & 1.838^{+0.081}_{-0.002} \\ \hline Density \rho_p [g cm^{-3}] & 0.099^{+0.016}_{-0.013} \\ Surface gravity log g_p [cgs] & 2.45 \pm 0.05 \\ \hline Orbital semi-major axis a [au] & 0.0516 \pm 0.0005 \\ \hline \end{array}$	Derived surface gravity log g [cgs]	$4.09\pm0.03$
$\begin{array}{llllllllllllllllllllllllllllllllllll$	Age t [Gyr]	$2.2 \pm 0.4$
$\begin{array}{llllllllllllllllllllllllllllllllllll$		
$\begin{array}{llllllllllllllllllllllllllllllllllll$	Orbital period P [days]	3.55392771 (47)
$\begin{array}{lll} e \sin \omega & 0^{+0.012}_{-0.022} \\ \text{Orbital eccentricity } e & < 0.016 \\ \text{Argument of periastron } \omega  [\text{deg}] & \text{unconstrained} \\ \text{RV semi-amplitude } K  [\text{m s}^{-1}] & 51.1 \pm 3.3 \\ \text{Transit duration } T_{14}  [\text{h}] & 3.658^{+0.036}_{-0.030} \\ \text{Radius ratio } R_p/R_* & 0.10452^{+0.00065}_{-0.00072} \\ \text{Inclination } i  [\text{deg}] & 83.07^{+0.51}_{-0.44} \\ \text{Linear limb-darkening coefficient } u & 0.524^{+0.066}_{-0.046} \\ a/R_* & 6.14^{+0.24}_{-0.19} \\ \hline mpact parameter b & 0.744^{+0.016}_{-0.022} \\ \hline Planetary parameters \\ \text{Mass } M_p  [\text{M}_{\text{Jup}}] & 0.494 \pm 0.035 \\ \text{Radius } R_p  [\text{R}_{\text{Jup}}] & 1.838^{+0.081}_{-0.060} \\ \text{Density } \rho_p  [\text{g cm}^{-3}] & 0.099^{+0.016}_{-0.013} \\ \text{Surface gravity } \log g_p  [\text{cgs}] & 2.45 \pm 0.05 \\ \text{Orbital semi-major axis } a  [\text{au}] & 0.516 \pm 0.0005 \\ \end{array}$	Transit epoch $T_0$ [BJD <sub>TDB</sub> – 2450000]	
$\begin{array}{llllllllllllllllllllllllllllllllllll$	$e \cos \omega$	
$\begin{array}{llllllllllllllllllllllllllllllllllll$	$e \sin \omega$	$0^{+0.012}$
$\begin{array}{llllllllllllllllllllllllllllllllllll$	Orbital eccentricity e	
$\begin{array}{llllllllllllllllllllllllllllllllllll$	Argument of periastron $\omega$ [deg]	unconstrained
$\begin{array}{llllllllllllllllllllllllllllllllllll$	RV semi-amplitude K [ $m s^{-1}$ ]	$51.1 \pm 3.3$
$\begin{array}{llllllllllllllllllllllllllllllllllll$	Transit duration $T_{14}$ [h]	$3.658^{+0.036}_{-0.030}$
$\begin{array}{cccc} \text{Inclination $i$ [deg]} & 83.07^{+0.51}_{-0.44} \\ \text{Linear limb-darkening coefficient $u$} & 0.524^{+0.060}_{-0.04} \\ a/R_* & 0.524^{+0.060}_{-0.19} \\ \hline \\ \text{Impact parameter $b$} & 0.744^{+0.016}_{-0.022} \\ \hline \\ \hline \\ Planetary parameters \\ \text{Mass $M_{\rm p}$ [M_{\rm Jup}]} & 0.494 \pm 0.035 \\ \text{Radius $R_{\rm p}$ [R_{\rm Jup}]} & 1.838^{+0.081}_{-0.090} \\ \hline \\ \text{Density $\rho_{\rm p}$ [g cm^{-3}]} & 0.099^{+0.016}_{-0.013} \\ \text{Surface gravity log $g_{\rm p}$ [cgs]} & 2.45 \pm 0.05 \\ \hline \\ \text{Orbital semi-major axis $a$ [au]} & 0.0516 \pm 0.0005 \\ \hline \end{array}$	Radius ratio $R_{\rm p}/R_{*}$	$0.10452^{+0.00066}$
$\begin{array}{ccc} a/R_{*} & 6.14^{+0.24}_{-0.19} \\ \hline \text{Impact parameter }b & 0.744^{+0.016}_{-0.022} \\ \hline Planetary parameters \\ \hline \text{Mass } M_{\text{p}} \left[ \text{M}_{\text{Jup}} \right] & 0.494 \pm 0.035 \\ \hline \text{Radius } R_{\text{p}} \left[ \text{R}_{\text{Jup}} \right] & 1.838^{+0.081}_{-0.090} \\ \hline \text{Density } \rho_{\text{p}} \left[ \text{g cm}^{-3} \right] & 0.099^{+0.016}_{-0.013} \\ \hline \text{Surface gravity } \log g_{\text{p}} \left[ \text{cgs} \right] & 2.45 \pm 0.05 \\ \hline \text{Orbital semi-major axis } a \left[ \text{au} \right] & 0.0516 \pm 0.0005 \\ \hline \end{array}$	Inclination <i>i</i> [deg]	83 07+0.51
$\begin{array}{ccc} a/R_{*} & 6.14^{+0.24}_{-0.19} \\ \hline \text{Impact parameter }b & 0.744^{+0.016}_{-0.022} \\ \hline Planetary parameters \\ \hline \text{Mass } M_{\text{p}} \left[ \text{M}_{\text{Jup}} \right] & 0.494 \pm 0.035 \\ \hline \text{Radius } R_{\text{p}} \left[ \text{R}_{\text{Jup}} \right] & 1.838^{+0.081}_{-0.090} \\ \hline \text{Density } \rho_{\text{p}} \left[ \text{g cm}^{-3} \right] & 0.099^{+0.016}_{-0.013} \\ \hline \text{Surface gravity } \log g_{\text{p}} \left[ \text{cgs} \right] & 2.45 \pm 0.05 \\ \hline \text{Orbital semi-major axis } a \left[ \text{au} \right] & 0.0516 \pm 0.0005 \\ \hline \end{array}$	Linear limb-darkening coefficient <i>u</i>	$0.524_{-0.065}^{+0.060}$
$\begin{array}{c c} \hline Planetary parameters \\ \hline Mass M_p [M_{Jup}] & 0.494 \pm 0.035 \\ \hline Radius R_p [R_{Jup}] & 1.838^{+0.081}_{-0.090} \\ \hline Density \rho_p [g \ cm^{-3}] & 0.099^{+0.016}_{-0.013} \\ \hline Surface gravity log g_p [cgs] & 2.45 \pm 0.05 \\ \hline Orbital semi-major axis a [au] & 0.0516 \pm 0.0005 \end{array}$	$a/R_*$	
$\begin{array}{ll} \text{Mass } M_{\rm p}  [\mathrm{M}_{\rm Jup}] & 0.494 \pm 0.035 \\ \text{Radius } R_{\rm p}  [\mathrm{R}_{\rm Jup}] & 1.838^{+0.081}_{-0.090} \\ \text{Density } \rho_{\rm p}  [\mathrm{g \ cm^{-3}}] & 0.099^{+0.016}_{-0.013} \\ \text{Surface gravity } \log g_{\rm p}  [\mathrm{cgs}] & 2.45 \pm 0.05 \\ \text{Orbital semi-major axis } a  [\mathrm{au}] & 0.0516 \pm 0.0005 \end{array}$	Impact parameter <i>b</i>	$0.744_{-0.022}^{+0.016}$
Radius $\hat{R}_{p}$ [ $R_{Jup}$ ]       1.838 $^{+0.081}_{-0.090}$ Density $\rho_{p}$ [g cm <sup>-3</sup> ]       0.099 $^{+0.016}_{-0.013}$ Surface gravity log $g_{p}$ [cgs]       2.45 ± 0.05         Orbital semi-major axis $a$ [au]       0.0516 ± 0.0005	Planetary parameters	0.022
Radius $\hat{R}_{p}$ [ $R_{Jup}$ ]       1.838 $^{+0.081}_{-0.090}$ Density $\rho_{p}$ [g cm <sup>-3</sup> ]       0.099 $^{+0.016}_{-0.013}$ Surface gravity log $g_{p}$ [cgs]       2.45 ± 0.05         Orbital semi-major axis $a$ [au]       0.0516 ± 0.0005	Mass $M_p$ [M <sub>Jup</sub> ]	$0.494 \pm 0.035$
Density $\rho_p$ [g cm <sup>-3</sup> ] $0.099^{+0.016}_{-0.013}$ Surface gravity log $g_p$ [cgs] $2.45 \pm 0.05$ Orbital semi-major axis a [au] $0.0516 \pm 0.0005$		$1.838^{+0.081}_{-0.000}$
Surface gravity log $g_p$ [cgs] $2.45 \pm 0.05$ Orbital semi-major axis $a$ [au] $0.0516 \pm 0.0005$		$0.099_{-0.013}^{+0.016}$
Orbital semi-major axis $a$ [au] $0.0516 \pm 0.0005$	Surface gravity $\log g_p$ [cgs]	$2.45 \pm 0.05$
Equilibrium temperature $T$ [V] $b$ 1705+35		$0.0516 \pm 0.0005$
Equinorium temperature $I_{eq}$ [K] = 1/95 <sup>+55</sup> <sub>-30</sub>	Equilibrium temperature $T_{eq}$ [K] <sup>b</sup>	$1795^{+35}_{-39}$

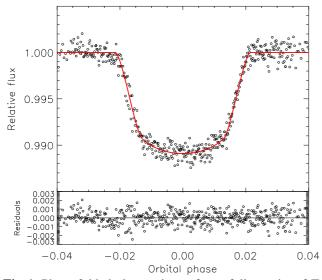
<sup>*a*</sup> from Mandushev et al. (2007)

 $^{b}\,$  Black-body equilibrium temperature assuming a null Bond albedo and uniform heat redistribution to the night side.

defocussed and autoguided during all the observations and the CCD was windowed to reduce the readout time. The datasets were reduced using standard calibration techniques (overscan correction, trimming, bias subtraction, flat fielding). We then derived differential fluxes relative to an ensemble of local comparison stars (using the methodology described in Southworth et al. 2014). The final set of photometric time series of TrES-4 is available in a machine-readable form in the electronic version of Table 3. Uncertainties on individual photometric measurements were estimated separately for the two light curves as the standard deviation of the residuals of the transit fitting: these uncertainties are larger than the formal error bars in both cases. Correlated noise was then estimated following Pont et al. (2006) and Bonomo et al. (2012) and added in quadrature with the individual measurement uncertainties. Final uncertainties are equal to  $8.42 \times 10^{-4}$  and  $7.71 \times 10^{-4}$  (in units of relative flux) for the former and latter light curve, respectively.

### 3. Revised TrES-4 System Parameters

New parameters of the TrES-4 system were derived through a Bayesian combined analysis of our photometry in  $I_c$  band and HARPS-N RV measurements by simultaneously fitting a transit model (Giménez, 2006, 2009) and a Keplerian orbit. For



**Fig. 1.** Phase-folded observations of two full transits of TrES-4b in  $I_c$  band along with the best-fit model (red solid line). See Section 3 for details.

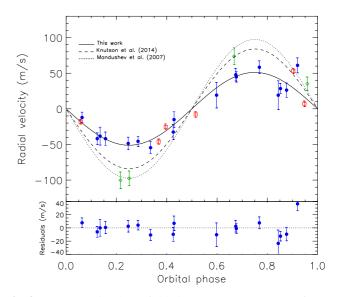
**Table 3.** Differential photometry of TrES-4. The full dataset willbe made available at the CDS.

 $I_c$  band (CAHA 1.23-m)

BJD <sub>TDB</sub> - 2450000	Relative flux	Uncertainty
6480.353148	1.000482	0.000842
6480.355590	1.000129	0.000842
6480.357108	0.999889	0.000842
6480.358670	0.999212	0.000842
6480.360246	1.000970	0.000842
6480.361822	1.000361	0.000842

this purpose, we used a Differential Evolution Markov Chain Monte Carlo method (Ter Braak 2006; Eastman et al. 2013) with a Gaussian likelihood function (see, e.g., Gregory 2005). Our global model has eleven free parameters: the transit epoch  $T_0$ ; the orbital period P; the systemic radial velocity  $\gamma$ ; the radialvelocity semi-amplitude K;  $e \cos \omega$  and  $e \sin \omega$ , where e is the eccentricity and  $\omega$  the argument of periastron; an error term added in quadrature to the formal uncertainties to account for possible jitter in the RV measurements regardless of its origin, such as instrumental effects, stellar activity, etc.; the transit duration from first to fourth contact  $T_{14}$ ; the ratio of the planet to stellar radii  $R_{\rm p}/R_{*}$ ; the inclination *i* between the orbital plane and the plane of the sky; and the coefficient u of a linear limb-darkening law. We first tried to use a quadratic limb-darkening law but the two coefficients, especially the quadratic one, were highly unconstrained. This means that the precision of our transit light curves does not allow to fit both coefficients.

Gaussian priors were imposed on  $T_0$  and P, after improving the transit ephemeris by combining the transit epochs available in the literature (M07; Chan et al. 2011) with the two epochs we derived from our  $I_c$  photometry by analyzing each individual transit with a circular transit model and a DE-MCMC technique. Gaussian priors were also set on the center times of the secondary eclipses observed by Knutson et al. (2009) with the Spitzer space telescope because these provide strong constraints on  $e \cos \omega$  (e.g., Jordán & Bakos 2008). Non-informative priors



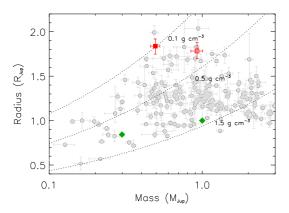
**Fig. 2.** *Top panel*: Phase-folded RV measurements of TrES-4 obtained with HARPS-N (blue circles) and, superimposed, the best-fit Keplerian orbit model (black solid line). The Keck/HIRES RVs from M07 (green diamonds) and K14 (red squares) and the two best-fit orbital solutions obtained in those papers are also shown. *Bottom panel*: Residuals from the best-fit model to the HARPS-N radial velocities.

were used for the other orbital and transit parameters while a modified Jeffrey's prior was adopted for the RV jitter term.

The DE-MCMC analysis was stopped after reaching convergence and good mixing of the chains (Ford, 2006). The final best-fit transit model and RV curve are overplotted on the phase-folded data in Figures 1 and 2, respectively. We do not determine a significant RV jitter, listed as an upper limit in Table 2 (only internal errors are reported in Table 1 and Figure 2). The density of the host star from the transit fitting, and the effective temperature and stellar metallicity as derived in Sect. 2 were later compared with the theoretical Yonsei-Yale evolutionary tracks (Demarque et al., 2004) to determine the stellar mass, radius, surface gravity, age, and their associated uncertainties (Sozzetti et al., 2007; Torres et al., 2012). These are listed in Table 2 and agree within  $1\sigma$  with the literature values (cf., e.g., Torres et al. 2008; Chan et al. 2011). The related planetary parameters are  $M_{\rm p} = 0.494 \pm 0.035$  M<sub>Jup</sub>,  $R_{\rm p} = 1.838^{+0.081}_{-0.090}$  R<sub>Jup</sub>, and  $\rho_{\rm p} = 0.099^{+0.016}_{-0.013}$  g cm<sup>-3</sup>.

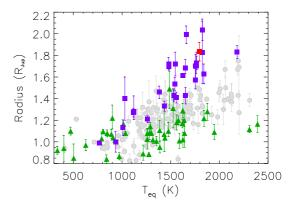
#### 4. Discussion and Conclusions

Our new, combined spectroscopic and photometric analysis of the TrES-4 system allows us to determine stellar properties in good agreement (within the errors) with those measured by M07 and S09. The planetary radius agrees also well with the most recent determinations by S09 and Chan et al. (2011), although we formally derive its largest value to-date. However, one striking element emerges from our study. The best-fit Keplerian orbit for TrES-4 based on HARPS-N RV measurements ( $K = 51 \pm 3$ m s<sup>-1</sup>) has an amplitude almost a factor 2 smaller than the one ( $K = 97 \pm 7$  m s<sup>-1</sup>) reported by M07. As a consequence, the revised mass of the planet is ~ 1.7 times lower. Such a discrepancy clearly deserves a thorough investigation, and we describe here the steps we have taken in this direction. In the most recent update of the TrES-4 system parameters, K14 report  $K = 84 \pm 10 \text{ m s}^{-1}$  and  $M_p = 0.843^{+0.098}_{-0.089} \text{ M}_{Jup}$ . These numbers are compatible within the error-bars with the initial estimates of M07 and S09. The K14 orbital solution is based on the combination of three datasets, from M07, N10, and obtained by the authors themselves. We show in Figure 2 a phase plot of the published Keck velocities and our HARPS-N dataset, superposed on the three orbital solutions derived by M07, K14, and in this work (the N10 RV set obtained with Subaru/HDS is of significantly lower internal precision and is not shown). The RVs published by M07 are clearly incompatible with the *K*-value derived based on HARPS-N RV data. The data obtained by K14 did not sample the critical orbital phases, and they appear consistent with both solutions. The larger *K*-value in the Keck data is thus driven by the observations of the discovery paper.



**Fig. 3.** Mass-radius diagram of the known transiting planets with  $R_p \ge 0.4 R_{Jup}$  and  $M_p \ge 0.1 M_{Jup}$ . Only systems with masses determined to better than 30% precision are included. Green diamonds indicate the Solar System giant planets Jupiter and Saturn (from right to left). The three dotted lines display isodensity curves of 0.1, 0.5, and 1.5 g cm<sup>-3</sup>. The position of TrES-4b as determined in this work is shown with a filled red square, to be compared with that (empty red square) derived by S09.

There are several scenarios that can be proposed to explain the observed discrepancy in the RV amplitudes. One possible culprit might be the faint companion at  $\sim 1.5''$  (almost due north of TrES-4). Cunha et al. (2013) have analyzed in detail the impact on precision RVs of faint stellar companions from spectra gathered with fiber-fed spectrographs. The companion of TrES-4 is of late-K or early-M spectral type and  $\approx$  4.5 mag fainter at *i*-band. From Table 8 of Cunha et al. (2013) one then infers that contamination levels between 1 and 10 m  $s^{-1}$  could apply in case the companion were to fall within the fiber of HARPS-N. A systematic effect of similar magnitude might be induced on the Keck RVs if the companion had been on the HIRES slit during the period of the M07 observations. Either way, this scenario does not seem to provide a convincing explanation for the observed difference in the K-value, as the higher RV dispersion inferred does not have the required magnitude and, most importantly, such effect would have had to occur in such a way as to exactly double (or halve) the signal amplitude. The hypothesis of large starspots on the stellar photosphere (causing an apparent RV shift on a timescale of the stellar rotation period) is unlikely for a late F-star such as TrES-4 (see Knutson et al. 2009). Large, intrinsic stellar jitter also does not appear to be supported by the observational evidence. No emission is seen in the Cau H&K lines related to magnetic activity in the HARPS-N spectra, from



**Fig. 4.** The dependence on equilibrium temperature of the observed radii of giant planets with  $M_p \ge 0.1 \text{ M}_{Jup}$  and  $R_p \ge 0.8 \text{ R}_{Jup}$  (data from http://exoplanet.eu/). Purple squares, grey circles, and green triangles indicate objects with  $\rho_p \le 0.25 \text{ g} \text{ cm}^{-3}$ ,  $0.25 < \rho_p < 1.5 \text{ g} \text{ cm}^{-3}$ , and  $\rho_p \ge 1.5 \text{ g} \text{ cm}^{-3}$ , respectively. The location of TrES-4b is shown with a red square.

which we derive  $\langle \log R'_{HK} \rangle = -5.15 \pm 0.08$ , essentially indistinguishable from the value reported by S09. The empirical relation by Wright (2005) predicts a typical stellar jitter of  $\sim 4 \text{ m s}^{-1}$  for such a star as TrES-4. We note however that the very low value of the chromospheric emission is in line with the correlation found by Hartman (2010) and could be explained as the effect of absorption in the Ca II H&K line cores by material evaporated from the low-gravity planet (Lanza 2014; Figueira et al. 2014). Based on the absence of bump progression in the mean line profiles of HARPS-N and archival Keck data (determined with the Donati et al. 1997 technique), we also ruled out the possibility that the amplitude of the RV curve of TrES-4 would be modified by non-radial stellar pulsations typical of  $\gamma$  Dor variables (Kaye et al. 1999), which have been detected in a few cases in stars with similar stellar parameters to those of TrES-4 (Uvtterhoeven et al. 2014). A homogeneous, comprehensive re-analysis of all available Keck data on the system might help to resolve the conundrum, particularly to understand if unrecognized systematics in the few Keck RVs in the discovery paper could be to blame.

The much smaller mass of TrES-4b as determined by HARPS-N implies a significantly lower density than previously thought for this hot Jupiter. The new location of TrES-4b in the mass-radius diagram of known transiting giant planets (Figure 3) makes it the second-lowest density object, WASP-17b (Southworth et al. 2012; Bento et al. 2013) being the recordholder at present. With a mass closer to Saturn's, TrES-4b's predicted radius is significantly underestimated by all empirical relations recently proposed in the literature (Béky et al. 2011; Enoch et al. 2011, 2012; Weiss et al. 2013), with radius differences ranging between 0.74 R<sub>Jup</sub> and 0.45 R<sub>Jup</sub>. In a  $R_p - T_{eq}$  diagram (see Figure 4 for details) TrES-4b nicely fits in the upper envelope of lowest-density objects, which exhibit a strong positive correlation between the two parameters (Spearman's rank correlation coefficient  $r_s = 0.82 \pm 0.03$ ). We note how the trend of increasing  $R_p$  with  $T_{eq}$  becomes significantly milder if we consider the sample of the densest giants ( $r_s = 0.54 \pm 0.06$ ), and the relationship becomes completely flat if a cut-off around 1.0 RJup is adopted (rather than the one used in Figure 4).

We confirm a very low eccentricity (e < 0.016 at the  $1\sigma$  level) for TrES-4b's orbit, improving upon the recent determination by K14. An estimate of the typical tidal timescales based

on the model by Leconte et al. (2010) adapted as to allow constant modified tidal quality factors for the star ( $Q'_* = 10^6$ ) and the planet ( $Q'_p = 10^5$ ) gives a circularization timescale of 40 Myr supporting the  $e \simeq 0$  hypothesis. On the other hand, the timescale for the evolution of the obliquity obtained with the same tidal model is  $\sim 24$  Gyr, while that for the orbital decay is  $\sim 6$  Gyr. This suggests that the alignment of the system is primordial and that no remarkable tidal evolution of the orbit has occurred during the main-sequence lifetime of the system. With the presently derived upper limit for the eccentricity, the maximum power dissipated by equilibrium tides inside the planet is  $\sim 4.5 \times 10^{18}$  W, insufficient to explain its large radius anomaly. Given its peculiarity, further photometric and spectroscopic monitoring of the TrES-4 planetary system is clearly encouraged.

Acknowledgements. The GAPS project in Italy acknowledges support from INAF through the "Progetti Premiali" funding scheme of the Italian Ministry of Education, University, and Research. We thank the TNG staff for help with the observations. This research has made use of the results produced by the PI2S2 Project managed by the Consorzio COMETA, a co-funded project by the Italian Ministero dell'Istruzione, Università e Ricerca (MIUR) within the Piano Operativo Nazionale Ricerca Scientifica, Sviluppo Tecnologico, Alta Formazione (PON 2000-2006). NCS acknowledges the support from the ERC/EC under the FP7 through Starting Grant agreement n. 239953, from Fundação para a Ciência e a Tecnologia (FCT, Portugal), and POPH/FSE (EC) through FEDER funds in program COMPETE, as well as through and national funds, in the form of grants references RECI/FIS-AST/0176/2012 (FCOMP-01-0124-FEDER-027493), RECI/FIS-AST/0163/2012 (FCOMP-01-0124-FEDER-027492), and IF/00169/2012. Operations at the Calar Alto telescope are jointly performed by the Max-Planck Institut für Astronomie (MPIA) and the Instituto de Astrofísica de Andalucía (CSIC).

#### References

- Anderson, D. R., Hellier, C., Gillon, M., et al. 2010, ApJ, 709, 159
- Anderson, D. R., Smith, A. M. S., Lanotte, A. A., et al. 2011, MNRAS, 416, 2108
- Baraffe, I., Chabrier, G., Fortney, J., & Sotin, C. 2014, to appear in Protostars and Planets VI, University of Arizona Press (2014), eds. H. Beuther, R. Klessen, C. Dullemond, Th. Henning (arXiv:1401.4738)
- Baranne, A., Queloz, D., Mayor, M., et al. 1996, A&AS, 119, 373
- Béky, B.; Bakos, G. A., Hartman, J., et al. 2011, ApJ, 734, 109
- Bento, J., Wheatley, P. J., Copperwheat, C. M., et al. 2013, MNRAS, 437, 1511
- Bergfors, C., Brandner, W., Daemgen, S., et al. 2013, MNRAS, 428, 182
- Biazzo, K., D'Orazi, V., Desidera, S., et al. 2012, MNRAS, 427, 2905
- Bodenheimer, P., Laughlin, G., & Lin, D. N. C. 2003, ApJ, 592, 555
- Bonomo, A. S., Chabaud, P. Y., Deleuil, M., et al. 2012, A&A, 547, A110
- Bonomo, A. S., Sozzetti, A., Lovis, C., et al. 2013, A&A, 572, A2
- Chan, T., Ingemyr, M., Winn, J. N. et al. 201, AJ, 141, 179
- Cosentino, R., Lovis, C., Pepe, F., et al. 2012, Proc. SPIE, 8446, 84461V
- Covino, E., Esposito, M., Barbieri, M., et al. 2013, A&A, 554, A28
- Cunha, D., Figueira, P., Santos, N. C., et al. 2013, A&A, 550, A75
- Daemgen, S., Hormuth, F., Brandner, W., et al. 2009, A&A, 498, 567
- Damasso, M., Biazzo, K., Bonomo, A. S., et al. 2015, A&A, in press (arXiv:1501.01424) Delrez, L., Van Grootel, V., Anderson, D. R., et al. 2014, A&A, 563, A143
- Demarque, Woo, Kim, & Yi 2004, ApJS, 155, 667
- Desidera, S., Sozzetti, A., Bonomo, A. S., et al. 2013, A&A, 554, A29 D'Orazi, V., Biazzo, K., Randich S. 2011, A&A, 526, 103
- Donati. J.F., Semel, M., Carter, B.D., Rees, D.E., & Collier Cameron, A. 1997, MNRAS, 291, 658
- Eastman, J., Gaudi, B. S. & Agol, E. 2013, PASP, 125, 923
- Enoch, B., Collier Cameron, A., Anderson, D. R., et al. 2011, MNRAS, 410, 1631
- Enoch, B., Collier Cameron, A., & Horne, K. 2012, A&A, 540, A99
- Figueira, P., Oshagh, M., Adibekyan, V. Zh., & Santos, N. C. 2014, A&A, 572, A51
- Ford, E. B. 2006, ApJ, 642, 505
- Fortney, J. J., Demory, B.-O., Désert, J.-M., et al. 2011, ApJS, 197, 9
- Gandolfi, D., Parviainen, H., Fridlund, M., et al. 2013, A&A, 557, A74
- Giménez, A. 2006, A&A, 450, 1231
- Giménez, A. 2009, ASPC, 404, 291
- Gregory, P. C. 2005, ApJ, 631, 1198
- Hartman, J. D. 2010, ApJ, 717, L138

- Hartman, J. D., Bakos, G. Á., Torres, G., et al. 2011, ApJ, 742, 59
- Jordán, A., & Bakos, G. Á. 2008, ApJ, 685, 543
- Kaye, A., Handler, G., Krisciunas, K., Poretti, E., & Zerbi, F.M. 1999, PASP, 111.840
- Knutson, H. A., Charbonneau, D., Burrows, A., O'Donovan, F.T., & Mandushev, G. 2009, ApJ, 691, 866
- Knutson, H. A., Fulton, B. J., Montet, B. T., et al. 2014, ApJ, 785, 126 (K14) Lanza, A.F. 2014, A&A, 572, L6
- Leconte, J., Chabrier, G., Baraffe, I., & Levrard, B. 2010, A&A, 516, A64
- Madhusudhan, N., Knutson, H., Fortney, J., & Barman, T. 2014, to appear in Protostars and Planets VI, University of Arizona Press (2014), eds. H. Beuther, R. Klessen, C. Dullemond, Th. Henning (arXiv:1402.1169)
- Mandushev, G., O'Donovan, F. T., Charbonneau, D., et al. 2007, ApJL, 667, L195 (M07)
- Narita, N., Sato, B., Hirano, T., et al. 2010, PASJ, 62, 653 (N10)
- Pepe, F., Mayor, M., Galland, F., et al. 2002, A&A, 388, 632
- Pont, F., Zucker, S., & Queloz, D. 2006, MNRAS, 373, 231
- Ranjan, S., Charbonneau, D., Désert, J.-M., et al. 2014, ApJ, 785, 148
- Sada, P. V., Deming, D., Jennings, D. E., et al. 2012, PASP, 124, 212
- Smalley, B., Anderson, D. R., Collier Cameron, A., et al. 2012, A&A, 547, A61
- Sneden, C. A. 1973, ApJ, 184, 839
- Southworth, J. 2012, MNRAS, 426, 1291
- Southworth, J., Hinse, T. C., Dominik, M., et al. 2012, MNRAS, 426, 1338
- Southworth, J., Hinse, T. C., Burgdorf, M., et al. 2014, MNRAS, 444, 776
- Sozzetti, A., Torres, G., Charbonneau, D., et al. 2007, ApJ, 664, 1190
- Sozzetti, A., Torres, G., Latham, D. W., et al. 2009, ApJ, 691, 1145 (S09)
- Spiegel, D. S., Fortney, J. J., & Sotin, C. 2014, PNAS, 111, 12622
- Ter Braak, C. J. F. 2006, Statistics and Computing, 16, 239
- Torres, G., Winn, J. N., & Holman, M. J. 2008, ApJ, 677, 1324
- Torres, G., Fischer, D. A., Sozzetti, A. et al. 2012, ApJ, 757, 161
- Uytterhoeven, K., Moya, A., Grigahcène, A., et al. 2011, A&A, 534, A125 Weiss, L. M., Marcy, G. W., Rowe, J. F., et al. 2013, ApJ, 768, 14

Wright, J.T. 2005, PASP, 117, 657

- INAF Osservatorio Astrofisico di Torino, Via Osservatorio 20, I-10025, Pino Torinese, Italy
- INAF Osservatorio Astrofisico di Catania, Via S.Sofia 78, I-95123, Catania, Italy
- 3 Max-Planck-Institut für Astronomie, Königstuhl 17, D-69117, Heidelberg, Germany
- INAF Osservatorio Astronomico di Padova, Vicolo Osservatorio 5, I-35122, Padova, Italy
- INAF Osservatorio Astronomico di Brera, Via E. Bianchi 46, I-23807 Merate (LC), Italy
- INAF Osservatorio Astronomico di Palermo, Piazza del Parlamento, Italy 1, I-90134, Palermo, Italy
- 7 Landessternwarte Königstuhl, Zentrum für Astronomie der Universitat Heidelberg, Königstuhl 12, D-69117 Heidelberg, Germany
- INAF Osservatorio Astronomico di Trieste, via Tiepolo 11, I-34143 Trieste, Italy
- 9 Harvard-Smithsonian Center for Astrophysics, 60 Garden Street, Cambridge, Massachusetts, 02138, USA
- 10 Dipartimento di Fisica, Università di Milano, Via Celoria 16, I-20133 Milano, Italy
- 11 Dip. di Fisica e Astronomia Galileo Galilei - Università di Padova, Vicolo dell'Osservatorio 2, I-35122, Padova, Italy
- <sup>12</sup> Fundación Galileo Galilei INAF, Rambla José Ana Fernandez Pérez 7, E-38712 Breña Baja, TF - Spain
- <sup>13</sup> INAF IASF Milano, via Bassini 15, I-20133 Milano, Italy
- 14 Département d'Astronomie de lUniversité de Geneve, 51 ch. des Maillettes - Observatoire de Sauverny, CH-1290 Versoix, Switzerland
- 15 Instituto de Astrofísica e Ciências do Espaço, Universidade do Porto, Rua das Estrelas, 4150-762 Porto, Portugal
- Departamento de Física e Astronomia, Faculdade de Ciências, Universidade do Porto, Rua do Campo Alegre, 4169-007 Porto, Portugal
- 17 Lowell Observatory, 1400 W. Mars Hill Road, Flagstaff, AZ, 86001, USA
- 18 Astrophysics Group, Keele University, Staffordshire, ST5 5BG, UK