Particle Number Fluctuations for van der Waals Equation of State

V. Vovchenko,^{1, 2, 3} D. V. Anchishkin,^{4, 1} and M. I. Gorenstein^{4, 2}

¹ Taras Shevchenko National University of Kiev, Kiev, Ukraine ² Frankfurt Institute for Advanced Studies,

Johann Wolfgang Goethe University, Frankfurt, Germany

³ GSI Helmholtzzentrum für Schwerionenforschung GmbH, Darmstadt, Germany

⁴ Bogolyubov Institute for Theoretical Physics, Kiev, Ukraine

(Dated: February 5, 2015)

Abstract

The van der Waals (VDW) equation of state describes a thermal equilibrium in system of particles, where both repulsive and attractive interactions between them are included. This equation predicts an existence of the 1st order liquid-gas phase transition and the critical point. The standard form of the VDW equation is given by the pressure function in the canonical ensemble (CE) with a fixed number of particles. In the present paper the VDW equation is transformed to the grand canonical ensemble (GCE). We argue that this procedure can be useful for new physical applications. Particularly, the fluctuations of number of particles, which are absent in the CE, can be studied in the GCE. For the VDW equation of state in the GCE the particle number fluctuations are calculated for the whole phase diagram, both outside and inside the liquid-gas mixed phase region. It is shown that the scaled variance of these fluctuations remains finite within the mixed phase and goes to infinity at the critical point. The GCE formulation of the VDW equation of state can be also an important step for its application to a statistical description of hadronic systems, where numbers of different particle species are usually not conserved.

PACS numbers: 12.40.-y, 12.40.Ee Keywords:

I. INTRODUCTION

Statistical approach appears to be rather successful in a description of hadron multiplicities in high energy collisions. It leads to surprisingly good agreement between the results of the hadron resonance gas and the experimental data (see, e.g., Refs. [1–6]). The excluded volume (EV) model introduces the effects of hadron repulsion at short distances. The EV procedure substitutes a system volume V by the available volume $V_{av} = V - bN$, where b is the particle proper volume parameter and N is the number of particles. This substitution can be easily done in the canonical ensemble (CE) formulation, where the (conserved) particle number N is an independent variable. The ideal gas pressure p_{id} is then transformed to the EV pressure,

$$p_{\rm id}(V,T,N) = \frac{NT}{V} \rightarrow p_{\rm ev}(V,N,T) = \frac{NT}{V - bN},$$
 (1)

which is the function of volume V, temperature T, and number of particles N. It was shown [7, 8] that the substitution of V by V_{av} leads to a shift of the chemical potential μ and to a transcendental equation for the pressure function in the grand canonical ensemble (GCE):

$$p_{\rm ev}(T,\mu) = p_{\rm id}[T,\mu - p_{\rm ev}(V,T,\mu)],$$
 (2)

where $p_{id}(T, \mu)$ is the pressure of the ideal gas calculated in the GCE. The EV model (2) can be equivalently formulated in terms of the mean-field (see Refs. [9–11]). This makes it possible to incorporate other hadron interactions within unified mean-field approach. The EV hadron equation of state is used for fitting the hadron multiplicities (see, e.g., Refs. [12, 13]) and for the hydrodynamic model calculations of nucleus-nucleus collisions (see, e.g., Refs. [14–16]).

In the present paper the equation of state with both repulsive (b > 0) and attractive (a > 0) terms (see, e.g., Refs. [17, 18]),

$$p(V,T,N) = \frac{NT}{V - bN} - a\frac{N^2}{V^2}, \qquad (3)$$

is considered. The equation of state (3) was suggested by van der Waals (VDW) in 1873, and for his work he obtained the Nobel Prize in physics in 1910. In the present paper the VDW equation (3) will be transformed to the GCE. The GCE formulation will be then used to calculate the particle number fluctuations in the VDW gas.

Normally, the GCE is an easiest one from the technical point of view. Thus, it is used more frequently, and a typical problem in statistical mechanics is to transform the GCE results to the CE ones. However, the pressure functions of the EV (1) and VDW (3) have their simplest and transparent forms just in the CE. A comparison of a simple analytical form (1) with a transcendental equation (2) elucidates this point. On the other hand, the CE pressure does not give a complete thermodynamical description of the system. This is because the parameters V, T, and N are not the natural variables for the pressure function.

Does one really need the GCE formulation for the statistical description of hadrons? There are at least three reasons for a positive answer to this question.

First, the CE pressure, e.g., Eq. (1) or Eq. (3), does not give any information concerning the particle mass m and degeneracy factor d. However, the average energy of the system depends on the value of m, e.g., the thermal part of energy per particle equals to m + 3T/2 at $m \gg T$, and to 3T at $m \ll T$.

Second, the number of hadrons of a given type is usually not conserved. For example, the number of pions can not be considered as an independent variable and is a function of volume and temperature. The GCE formulation of the VDW equation can be therefore an important step for inserting the repulsive and attractive VDW interactions into the multi-component hadron gas.

Third, Eqs. (1) and (3) of the CE give no answer about the particle number fluctuations. Formally, the number of particles does not fluctuate in the CE: the total number of particles N_0 is constant in the full volume V_0 . However, the number of particles N starts to fluctuate if one considers a sub-system with $V < V_0$. If $V \ll V_0$ the N-fluctuations should follow the GCE results. For the EV model the particle number fluctuations were calculated in Ref. [19].

The paper is organized as follows. In Sec. II we discuss how to transform the CE pressure to the GCE. This procedure is illustrated by a derivation of the EV model for $p_{ev}(T,\mu)$ in the GCE. In Sec. III the VDW equation of state (3) is transformed to the transcendental equation for particle number density $n(T,\mu)$ in the GCE. The particle number fluctuations and their behavior in a vicinity of the critical point is then analyzed in Sec. IV. A summary in Sec. V closes the article.

II. FROM CANONICAL ENSEMBLE TO THE GRAND CANONICAL ENSEMBLE

In the GCE the macroscopic states of a thermal system are defined in terms of the grand potential Ω which is a function of 3 physical variables – volume V, temperature T, and chemical potential μ . In a spatially homogeneous system the grand potential Ω is straightforwardly connected to the system pressure [17]

$$\Omega(V, T, \mu) = -p(T, \mu) V .$$
(4)

Therefore, pressure p as a function of its *natural variables*, temperature T and chemical potential μ , gives a complete description of the equation of state. One calculates the entropy density s, (conserved) number density n, and energy density ε as

$$s(T,\mu) = \left(\frac{\partial p}{\partial T}\right)_{\mu}, \qquad n(T,\mu) = \left(\frac{\partial p}{\partial \mu}\right)_{T}, \qquad \varepsilon(T,\mu) = Ts + \mu n - p. \quad (5)$$

The thermodynamical potential in the CE is the free energy F(V, T, N) (or Helmholtz potential). The function F depends on its natural variables, volume V, temperature T, and number of particles N, and it gives a complete thermodynamical description of the system properties. Entropy S, pressure p, chemical potential μ , and total energy E are calculated in the CE as [17]

$$S(V,T,N) = -\left(\frac{\partial F}{\partial T}\right)_{V,N} , \quad p(V,T,N) = -\left(\frac{\partial F}{\partial V}\right)_{T,N} , \quad \mu(V,T,N) = \left(\frac{\partial F}{\partial N}\right)_{T,V} , \quad (6)$$

and

$$E(V,T,N) = F + TS . (7)$$

If one knows p = p(V, T, N) in the CE it is not yet possible to find S(V, T, N), $\mu(V, T, N)$, and E(V, T, N) in unique way. For a complete thermodynamical description in the CE one needs to reconstruct free energy F, thus, the following equation should be solved:

$$\left(\frac{\partial F}{\partial V}\right)_{T,N} = -p(V,T,N) .$$
(8)

The solution of Eq. (8) can be presented as

$$F(V,T,N) = F(V_0,T,N) - \int_{V_0}^{V} dV' p(V',T,N) .$$
(9)

To find F(V, T, N) one needs to know not only p(V, T, N) but, additionally, the free energy $F(V_0, T, N)$ as the function of T and N at some fixed value of $V = V_0$. We assume that for fixed T the role of particle interactions becomes negligible at very small density $N/V_0 \to 0$. Thus, the ideal gas expression, $F(V_0, T, N) \cong F_{id}(V_0, T, N)$, becomes valid at $V_0 \to \infty$. For relativistic ideal Boltzmann gas the free energy reads [17]

$$F_{\rm id}(V,T,N) = -NT \left[1 + \ln \frac{V \phi(T;d,m)}{N} \right] ,$$
 (10)

where

$$\phi(T;d,m) = \frac{d}{2\pi^2} \int_0^\infty k^2 dk \, \exp(-\sqrt{k^2 + m^2}/T) = \frac{d \, m^2 \, T}{2\pi^2} \, K_2\left(\frac{m}{T}\right) \,. \tag{11}$$

In Eqs. (10) and (11), d is the degeneracy factor, m is the particle mass, and quantity ϕ has a physical meaning of the GCE particle number density at zero chemical potential.

Let us start with an example of the EV volume equation (1) in the CE. The particle proper volume parameter in Eq. (1) equals to $b = 4 \cdot (4\pi r^3/3)$ with r being the corresponding hard sphere radius of particle. This equation describes the repulsion between particles and can be rigorously obtained (in particular, a factor of 4 in the expression for b) for a gas of the hard balls at low density (see, e.g., Ref. [18]).

From Eq. (9) it follows

$$F(V,T,N) = -NT \left[1 + \ln \frac{V_0 \phi(T;d,m)}{N} \right] + \int_V^{V_0} dV' \frac{NT}{V'-bN} \\ = -NT \left[1 + \ln \frac{V_0 \phi(T;d,m)}{N} \right] + NT \ln \frac{V_0 - bN}{V - bN} = F_{\rm id}(V - bN,T,N) , \qquad (12)$$

where we have used that $(V_0 - bN)/V_0 \rightarrow 1$ at $V_0 \rightarrow \infty$. For the free energy (12) the chemical potential can be calculated as

$$\mu = \left(\frac{\partial F}{\partial N}\right)_{V,T} = -T \ln \frac{(V - bN)\phi(T; d, m)}{N} + b \frac{NT}{V - bN}, \qquad (13)$$

For particle number density n = N/V one finds from Eq. (13) for the ideal gas, i.e., at b = 0:

$$\frac{N}{V} = n_{\rm id}(T,\mu) = \exp\left(\frac{\mu}{T}\right) \phi(T;d,m) .$$
(14)

At b > 0 one can easily find from Eq. (13):

$$\frac{N}{V} \equiv n_{\rm ev}(T,\mu) = \frac{n_{\rm id}(T,\mu^*)}{1 + b n_{\rm id}(T,\mu^*)}, \quad \mu^* = \mu - b \frac{n_{\rm ev}(T,\mu) T}{1 - b n_{\rm ev}(T,\mu)}, \quad (15)$$

or equivalently,

$$p_{\rm ev}(T,\mu) = p_{\rm id}(T,\mu^*), \quad \mu^* = \mu - b \frac{n_{\rm ev}(T,\mu)T}{1 - b n_{\rm ev}(T,\mu)} = \mu - b p_{\rm ev}(T,\mu).$$
 (16)

Therefore, to solve the excluded-volume problem in case of the Boltzmann statistics one has to obtain solution of transcendental equation (15) with respect to particle density $n_{\rm ev}(T,\mu)$ or of transcendental equation (16) with respect to pressure $p_{\rm ev}(T,\mu)$ for every point in (μ, T) plane, i.e., in the GCE. These equations coincide with those suggested in Refs. [9–11] and in Refs. [7, 8], respectively.

III. VAN DER WAALS EQUATION OF STATE IN THE GCE

A. GCE formulation

The VDW equation for the system pressure is defined in the CE in the form of Eq. (3). Using Eq. (9) one obtains

$$F(V,T,N) = F_{id}(V_0,T,N) + \int_V^{V_0} dV' \left[\frac{NT}{V'-bN} - a \frac{N^2}{V'^2} \right]$$

$$\cong F_{id}(V-bN,T,N) - a \frac{N^2}{V}.$$
(17)

Chemical potential then reads

$$\mu = \left(\frac{\partial F}{\partial N}\right)_{V,T} = -T \ln \frac{(V-bN)\phi(T;d,m)}{N} + b \frac{NT}{V-bN} - 2a \frac{N}{V}, \qquad (18)$$

and from Eq. (18) one obtains

$$\frac{N}{V} \equiv n(T,\mu) = \frac{n_{\rm id}(T,\mu^*)}{1 + b n_{\rm id}(T,\mu^*)}, \qquad \mu^* = \mu - b \frac{nT}{1 - bn} + 2an.$$
(19)

The function $n(T, \mu)$ which is the solution of transcendental equation (19) is reduced to $n_{ev}(T, \mu)$ (15), if a = 0, and to $n_{id}(T, \mu)$ (14), if a = b = 0. At fixed T and μ , a presence of parameter b > 0, which describes the repulsion between particles, leads to a suppression of particle number density $n(T, \mu)$, while attractive interactions described by a > 0 lead to its enhancement. The energy density of the VDW gas can be calculated within the GCE from the pressure function, $p(T, \mu)$,

$$\varepsilon(T,\mu) = T \left(\frac{\partial p}{\partial T}\right)_T + n \left(\frac{\partial p}{\partial \mu}\right)_\mu - p = \frac{\varepsilon_{\rm id}(T,\mu^*)}{1 + b n_{\rm id}(T,\mu^*)} - a n^2$$
$$= \left[\overline{\epsilon}_{\rm id}(T;m) - a n\right] n , \qquad (20)$$

where $\tilde{\mu}$ is defined in Eq. (19) and

$$\overline{\epsilon}_{\rm id}(T;m) = \frac{\int_0^\infty k^2 dk \sqrt{m^2 + k^2} \exp\left(-\sqrt{m^2 + k^2}/T\right)}{\int_0^\infty k^2 dk \exp\left(-\sqrt{m^2 + k^2}/T\right)} = 3T + m \frac{K_1(m/T)}{K_2(m/T)}$$
(21)

is the average energy per particle in the ideal gas. A comparison of the right hand side of Eq. (20) with the corresponding ideal gas expression, $\varepsilon_{id} = \overline{\epsilon}_{id}(T;m) n_{id}$, demonstrates the role of the *a* and *b* parameters for the system energy density. Both *a* and *b* parameters influence the particle number density and transform n_{id} into n: a > 0 leads to an enhancement of particle number density and b > 0 to its suppression. Parameter *b* does not contribute however to the average energy per particle, whereas the mean field -a n created due to parameter *a* is added to the average energy per particle and changes it from $\overline{\epsilon}_{id}$ to $\overline{\epsilon} = \overline{\epsilon}_{id} - a n$.

It is also instructive to consider another derivation of Eq. (19) which based on the procedure used in Ref. [20]. Introducing particle number density, n = N/V, the VDW pressure function (3) can be written as

$$p(T,n) = \frac{nT}{1-bn} - an^2.$$
(22)

For the particle number density in the GCE the following differential equation can be obtained

$$n(T,\mu) \equiv \left(\frac{\partial p(T,\mu)}{\partial \mu}\right)_T = \left(\frac{\partial p(T,n)}{\partial n}\right)_T \left(\frac{\partial n(T,\mu)}{\partial \mu}\right)_T$$
$$= \left[\frac{T}{(1-bn)^2} - 2an\right] \left(\frac{\partial n(T,\mu)}{\partial \mu}\right)_T.$$
(23)

A general solution of Eq. (23) can be rewritten as

$$\mu = \int dn \left[\frac{T}{n (1 - bn)^2} - 2a \right] = T \ln \left[\frac{n}{\phi(T; d, m) (1 - bn)} \right] + \frac{bT n}{1 - bn} - 2an .$$
(24)

The temperature dependent integration constant in the solution (24) is defined in the form which guarantees the ideal gas solution (14) at b = a = 0. One can easily check that functions $n(T, \mu)$ defined by Eq. (24) and Eq. (19) are identical.

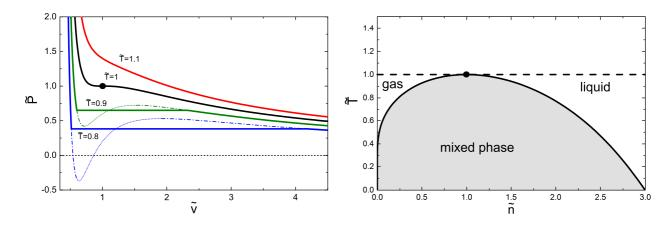


Figure 1: (Color online) (a): The dimensionless form of the VDW isotherms for pressure, \tilde{p} , versus the volume per particle $\tilde{v} = \tilde{n}^{-1}$. The dashed-dotted lines present the metastable parts of the VDW isotherms at $\tilde{T} < 1$, whereas the dotted lines correspond to unstable parts. The full circle on the $\tilde{T} = 1$ isotherm corresponds to the critical point. (b): The phase diagram for the VDW equation of state on the (\tilde{n}, \tilde{T}) plane. The phase coexistence region resulting from the Maxwell construction is depicted by grey shaded area.

B. Phase Diagram for the VdW Gas

The VDW equation of state contains a 1st order liquid-gas phase transition and has a critical point. The thermodynamical quantities at the critical point are equal to [18]:

$$T_c = \frac{8a}{27b}$$
, $n_c = \frac{1}{3b}$, $p_c = \frac{a}{27b^2}$. (25)

The VDW equation (3) can be then rewritten in the following dimensionless (reduced) form:

$$\widetilde{p} = \frac{8\widetilde{T}\widetilde{n}}{3-\widetilde{n}} - 3\widetilde{n}^2, \qquad (26)$$

where $\tilde{n} = n/n_c$, $\tilde{p} = p/p_c$, and $\tilde{T} = T/T_c$. In the dimensionless presentation (26) the VDW equation has a universal form independent of the values of a and b, and the critical point (25) is transformed to $\tilde{T}_c = \tilde{p}_c = \tilde{n}_c = 1$.

The dimensionless VDW isotherms are presented in Fig. 1 (a) as functions of $\tilde{v} \equiv \tilde{n}^{-1}$. To describe the phase coexistence region below the critical temperature the VDW isotherms should be corrected by the well-known Maxwell construction of *equal areas*. These corrected parts of

the VDW isotherms are shown by the solid horizontal lines. Figure 1 (b) depicts the liquid-gas coexistence region on the (\tilde{n}, \tilde{T}) plane. The pure gaseous phase exists at all $\tilde{T} < 1$. However, it can be hardly seen at $\tilde{T} \ll 1$ in Fig. 1 (b). This is because of very small admittable values of \tilde{n} inside the pure gaseous phase at $\tilde{T} \rightarrow 0$, e.g., the largest value of the particle number density in the gaseous phase at $\tilde{T} = 0.25$ is $\tilde{n} \cong 5 \cdot 10^{-5}$. At any value of $\tilde{T} < 1$, the particle number density in the mixed phase is given by

$$n = \xi n_g + (1 - \xi) n_l , \qquad (27)$$

where ξ and $1-\xi$ are the volume fractions of the gaseous and liquid components, respectively. The values of n_g and n_l in Eq. (27) are the particle densities of, respectively, the gaseous and liquid phases at the corresponding boundaries with the mixed phase. For example, at $\tilde{T} = 0.25$ one finds $\tilde{n}_g \cong 5 \cdot 10^{-5}$ and $\tilde{n}_l \cong 2.75$. For $\xi = 0.95$ Eq. (27) then gives $\tilde{n} \cong$ $0.95 \cdot 5 \cdot 10^{-5} + 0.05 \cdot 2.75 \cong 0.14$. Therefore, at $\tilde{n} = 0.14$ and $\tilde{T} = 0.25$ the gaseous component occupies 95% of the total volume of the mixed state but gives a negligible contribution to the total number of particles. Note also that $\tilde{n} = 3$ is an upper bound for the dimensionless particle density.

Let us consider the Maxwell rule in more details. At each $\tilde{T} < 1$ the VDW loops appear in the isotherm $\tilde{p}(\tilde{v})$. They are shown by the dashed lines in Fig. 1 (a). Each loop consists from *metastable* part, where $\partial \tilde{p}/\partial \tilde{v} < 0$, and *unstable* part, where $\partial \tilde{p}/\partial \tilde{v} > 0$. They are shown in Fig. 1 (a) by the dashed-dotted and dotted lines, respectively. According to the Maxwell rule, the loop between values of \tilde{v}_l and \tilde{v}_g is substituted by the constant value \tilde{p}_0 (solid horizontal line in Fig. 1 (a)), and the following condition should be fulfilled:

$$\int_{\widetilde{v}_l}^{\widetilde{v}_g} d\widetilde{v} \, \widetilde{p} = \widetilde{p}_0 \, \left(\widetilde{v}_g - \widetilde{v}_l \right) \,. \tag{28}$$

It can be proven that the GCE formulation forbids the Maxwell loops and it leads automatically to the Maxwell construction. Let us assume that the system can be divided into two parts -gas and liquid – with

$$N_g + N_l = N$$
, $V_g + V_l = V$, and $\frac{N_g}{V_g} \neq \frac{N_l}{V_l}$. (29)

The free energy of the system can be then presented as

$$F(V,T,N) = F(V_g,T,N_g) + F(V_l,T,N_l) , \qquad (30)$$

where the surface free energy is neglected in the thermodynamic limit $V \to \infty$. An equilibrium state corresponds to a minimum of the free energy. This leads to

$$\left(\frac{\partial F}{\partial V_g}\right)_{T,N_g} = 0 , \qquad \left(\frac{\partial F}{\partial N_g}\right)_{T,V_g} = 0 .$$
(31)

Relations in Eq. (31) are equivalent, respectively, to

$$p(T, V_g, N_g) = p(T, V_l, N_l), \quad \mu(T, V_g, N_g) = \mu(T, V_l, N_l).$$
 (32)

The first condition in Eq. (32) means that the Maxwell loop is transformed to the mixed phase region with equal pressures. And the second condition in Eq. (32) leads in a unique way to the Maxwell rule of equal areas. The equilibrium conditions of phase coexistence are then fulfilled: both phases have the same temperature, pressure and chemical potential in the coexistence region. These conditions are known as the Gibbs rules for a 1st order phase transition [18].

IV. PARTICLE NUMBER FLUCTUATIONS IN THE VDW GAS

A. Particle Number Fluctuations in the Pure Phases

The variance of the total particle number in the GCE can be calculated as

$$Var[N] \equiv \langle N^2 \rangle - \langle N \rangle^2 = T \left(\frac{\partial \langle N \rangle}{\partial \mu} \right)_{T,V} = T V \left(\frac{\partial n}{\partial \mu} \right)_T,$$
(33)

where symbol $\langle ... \rangle$ denotes the GCE averaging, and $n(T, \mu)$ is the particle number density in the GCE. The scaled variance for the particle number fluctuations is then

$$\omega[N] \equiv \frac{Var[N]}{\langle N \rangle} = \frac{T}{n} \left(\frac{\partial n}{\partial \mu}\right)_T . \tag{34}$$

It will be convenient to rewrite Eq. (19) as

$$n = (1 - bn) n_{\rm id}(T, \mu) \exp\left(-\frac{bn}{1 - bn}\right) \exp\left(\frac{2an}{T}\right) .$$
(35)

Taking the derivative of Eq. (35) with respect to μ one obtains

$$\frac{\partial n}{\partial \mu} = \frac{n}{T} \left[\frac{1}{(1-bn)^2} - \frac{2an}{T} \right]^{-1}.$$
(36)

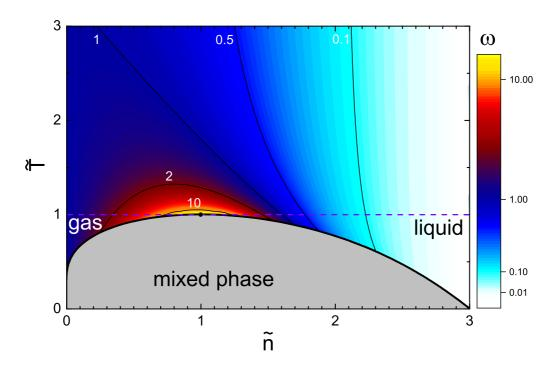


Figure 2: (Color online) The lines of constant values of the scaled variance $\omega[N]$ are shown on the (\tilde{n}, \tilde{T}) phase diagram, outside of the mixed phase region.

Therefore, the scaled variance (34) equals to

$$\omega[N] = \left[\frac{1}{(1-bn)^2} - \frac{2an}{T}\right]^{-1} .$$
(37)

It is clearly seen from Eq. (37) that in the VDW gas the repulsive interactions suppress the particle number fluctuations, whereas the attractive interactions lead to their enhancement. Note that for a = 0 the value of $\omega[N]$ (37) coincide with the result for the EV model obtained in Ref. [19].

The scaled variance (37) expressed in terms \tilde{n} and \tilde{T} equals to

$$\omega[N] = \frac{1}{9} \left[\frac{1}{(3-\tilde{n})^2} - \frac{\tilde{n}}{4\tilde{T}} \right]^{-1} .$$
(38)

In Fig. 2 the lines of constant values of $\omega[N]$ are shown on the (\tilde{n}, \tilde{T}) phase diagram outside of the mixed phase region. At any fixed value of \tilde{T} , the particle number fluctuations (38) approach to those of the ideal gas, i.e. $\omega[N] \cong 1$, at $\tilde{n} \to 0$, and become small, $\omega[N] \ll 1$, at $\tilde{n} \to 3$. As it should be, the scaled variance (38) is always positive for all possible values of \tilde{n} and \tilde{T} outside of the mixed phase region. At $\widetilde{T} \to 0$ this is insured by simultaneous limiting behavior of $\widetilde{n} \to 0$ in the pure gaseous phase and $\widetilde{n} \to 3$ in the pure liquid phase.

At the critical point $(\tilde{T} = \tilde{n} = 1)$ the scaled variance of the particle number fluctuations diverges in the GCE. To study the behavior of $\omega[N]$ in a vicinity of the critical point we introduce the quantities $\tau = \tilde{T} - 1 \ll 1$ and $\rho = \tilde{n} - 1 \ll 1$. Expanding (38) at small τ and ρ and keeping only the lowest orders of them one finds

$$\omega[N] \cong \frac{4}{9} \left[\tau + \frac{3}{4} \rho^2 + \tau \rho \right]^{-1} .$$
(39)

In particular,

$$\omega[N] \cong \frac{4}{9}\tau^{-1}$$
 at $\rho = 0$, and $\omega[N] \cong \frac{16}{27}\rho^{-2}$ at $\tau = 0$. (40)

Note that thermodynamical parameters \widetilde{T} and \widetilde{n} correspond to points outside the mixed phase region. Thus, in Eq. (40), parameter τ is positive, while ρ can be both positive and negative.

As was mentioned above, the VDW equation of state permits the existence of metastable phases of super-heated liquid and super-cooled gas. These states are depicted by the dashdotted lines on the VDW isotherms in Fig. 1 (a). In metastable phases the system is assumed to be uniform and, therefore, one can use Eq. (38) to calculate particle number fluctuations in these phases. In Fig. 3 the lines of constant values of $\omega[N]$ are shown on the (\tilde{n}, \tilde{T}) phase diagram for both stable and metastable pure phases, while the unstable region is depicted by the gray area. It is seen that the scaled variance remains finite, and diverges only at the boundary between the metastable and unstable regions. We recall that at this boundary $\partial \tilde{p}/\partial \tilde{n} = 0$, where \tilde{p} is the dimensionless CE pressure (26). One can easily show using Eqs. (26) and (38) that $\omega[N] \to \infty$ when $\partial \tilde{p}/\partial \tilde{n} = 0$. Note that metastable regions of the equation of state can be reached within fast non-equilibrium processes, whereas the unstable region is physically forbidden. Note that the thermodynamical relations are not fulfilled in the unstable region, e.g., nonphysical behavior with $\omega[N] < 0$ is found in this region.

B. Particle Number Fluctuations in the Mixed Phase

Let us consider a point (n, T) inside the mixed phase. The volume V is then divided into the two parts, $V_g = \xi V$ occupied by the gaseous phase with particle number density n_g and

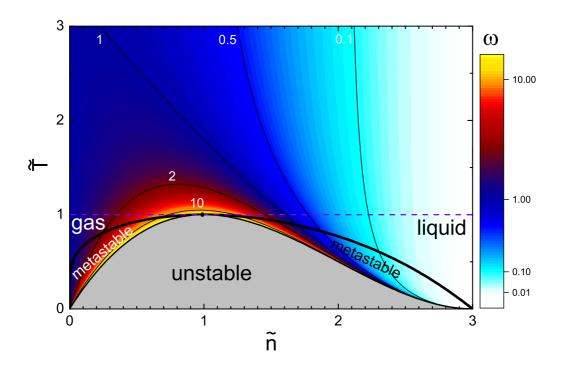


Figure 3: (Color online) The lines of constant values of the scaled variance $\omega[N]$ are shown on the (\tilde{n}, \tilde{T}) phase diagram for both stable and metastable pure phases. The boundary between stable and metastable phases is depicted by the thick black line, and the unstable region is depicted by the gray area.

 $V_l = (1 - \xi)V$ occupied by the liquid phase with particle number density n_l . The total number of particles N equals to $N_g + N_l$. The average value and scaled variance for the N-distribution are

$$\langle N \rangle = \langle N_g \rangle + \langle N_l \rangle = V [\xi n_g + (1 - \xi) n_l], \qquad (41)$$

$$\omega[N] = \frac{\langle N^2 \rangle - \langle N \rangle^2}{\langle N \rangle} = \frac{\langle N_g^2 \rangle - \langle N_g \rangle^2}{\langle N \rangle} + \frac{\langle N_l^2 \rangle - \langle N_l \rangle^2}{\langle N \rangle} + 2\frac{[\langle N_g N_l \rangle - \langle N_g \rangle \langle N_l \rangle]}{\langle N \rangle} .$$
(42)

In calculating the variations of N_g and N_l distributions inside the mixed phase, one should take into account the fluctuations of the corresponding volumes $V_g = \xi V$ and $V_l = (1 - \xi)V$. In fact, this is the fluctuations of the parameter ξ . In the thermodynamic limit $V \to \infty$, one finds:

$$\frac{\langle N_g^2 \rangle - \langle N_g \rangle^2}{\langle N \rangle} = \frac{\langle N_g \rangle}{\langle N \rangle} \omega_{\xi} [N_g] + \frac{n_g^2}{n} V \left[\langle \xi^2 \rangle - \langle \xi \rangle^2 \right] , \qquad (43)$$

$$\frac{\langle N_l^2 \rangle - \langle N_l \rangle^2}{\langle N \rangle} = \frac{\langle N_g \rangle}{\langle N \rangle} \omega_{\xi} [N_l] + \frac{n_l^2}{n} V \left[\langle \xi^2 \rangle - \langle \xi \rangle^2 \right] , \qquad (44)$$

$$\frac{\langle N_g N_l \rangle - \langle N_g \rangle \langle N_l \rangle}{\langle N \rangle} = -2 \frac{n_g n_l}{n} V \left[\langle \xi^2 \rangle - \langle \xi \rangle^2 \right] , \qquad (45)$$

where $\omega_{\xi}[N_g]$ and $\omega_{\xi}[N_l]$ in Eqs. (43) and (44) correspond to the fixed value of ξ , and can be calculated using Eqs. (33) and (34). One finds

$$\omega[N] = \frac{\xi_0 n_g}{n} \left[\frac{1}{(1 - bn_g)^2} - \frac{2an_g}{T} \right]^{-1} + \frac{(1 - \xi_0)n_l}{n} \left[\frac{1}{(1 - bn_l)^2} - \frac{2an_l}{T} \right]^{-1} \\
+ \frac{(n_g - n_l)^2 V}{n} \left[\langle \xi^2 \rangle - \langle \xi \rangle^2 \right] ,$$
(46)

where the equilibrium value $\langle \xi \rangle \equiv \xi_0$ is defined as

$$\xi_0 = \frac{n_l - n}{n_l - n_g} \,. \tag{47}$$

To calculate the variance $\langle \xi^2 \rangle - \langle \xi \rangle^2$ in Eq. (46) we can return to the CE formulation and use Eq. (30) rewriting it as the following

$$F(V,T,N;\xi) = F(\xi V,T,N_g) + F[(1-\xi)V,T,N_l] .$$
(48)

Note that in the limit $V \to \infty$ assumed in our study the particle number densities n_g and n_l in the GCE are identical to their CE values as a consequence of thermodynamical equivalence. The probability distribution $W(\xi)$ is proportional to $\exp[-F(V,T,N;\xi)/T]$. The function F is given by Eq. (48) and s a function of ξ it can be presented as a power series expansion over $\xi - \xi_0$ in a vicinity of the equilibrium value ξ_0 . This gives the ξ normalized probability distribution (C is a normalization factor) in the form

$$W(\xi) = C \exp\left[-\frac{1}{2T} \left(\frac{\partial^2 F}{\partial^2 \xi}\right)_{\xi=\xi_0} (\xi-\xi_0)^2\right] \equiv C \exp\left[-\frac{(\xi-\xi_0)^2}{2\sigma^2}\right], \quad (49)$$

where

$$\sigma^{2} = T \left(\frac{\partial^{2} F}{\partial^{2} \xi}\right)_{\xi=\xi_{0}}^{-1} = -\frac{T}{V^{2}} \left[\left(\frac{\partial p_{g}}{\partial V_{g}}\right) + \left(\frac{\partial p_{l}}{\partial V_{l}}\right) \right]^{-1} \\ = \frac{T}{V} \left[\frac{n_{g} T}{\xi_{0} \left(1 - bn_{g}\right)^{2}} - \frac{2an_{g}^{2}}{\xi_{0}} + \frac{n_{l} T}{(1 - \xi_{0})(1 - bn_{l})^{2}} - \frac{2an_{l}^{2}}{1 - \xi_{0}} \right]^{-1}$$
(50)

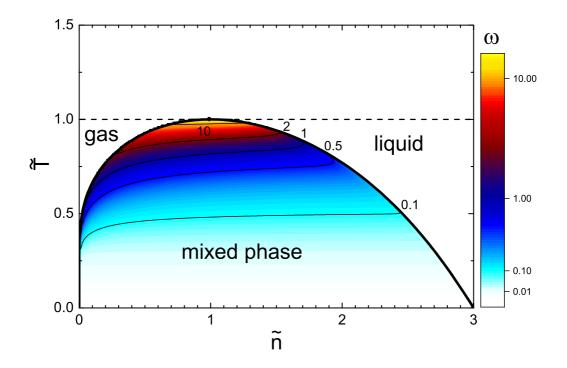


Figure 4: (Color online) The lines of constant values of $\omega[N]$ are shown on the (\tilde{n}, \tilde{T}) phase diagram inside the mixed phase region.

Using the ξ -distribution (49) one finds

$$\langle \xi^2 \rangle - \langle \xi \rangle^2 = \sigma^2 \tag{51}$$

and, finally,

$$\omega[N] = \frac{\xi_0 n_g}{n} \left[\frac{1}{(1 - bn_g)^2} - \frac{2an_g}{T} \right]^{-1} + \frac{(1 - \xi_0)n_l}{n} \left[\frac{1}{(1 - bn_l)^2} - \frac{2an_l}{T} \right]^{-1} + \frac{(n_g - n_l)^2}{n} \left[\frac{n_g}{\xi_0 (1 - bn_g)^2} - \frac{2an_g^2}{\xi_0 T} + \frac{n_l}{(1 - \xi_0)(1 - bn_l)^2} - \frac{2an_l^2}{(1 - \xi_0)T} \right]^{-1}.$$
 (52)

Introducing dimensionless variables (26) one can rewrite Eq. (52) as

$$\omega[N] = \frac{\xi_0 \tilde{n}_g}{9\tilde{n}} \left[\frac{1}{(3-\tilde{n}_g)^2} - \frac{\tilde{n}_g}{4\tilde{T}} \right]^{-1} + \frac{(1-\xi_0)\tilde{n}_l}{9\tilde{n}} \left[\frac{1}{(3-\tilde{n}_l)^2} - \frac{\tilde{n}_l}{4\tilde{T}} \right]^{-1} + \frac{(\tilde{n}_g - \tilde{n}_l)^2}{9\tilde{n}} \left[\frac{\tilde{n}_g}{\xi_0 (3-\tilde{n}_g)^2} - \frac{\tilde{n}_g^2}{\xi_0 4\tilde{T}} + \frac{\tilde{n}_l}{(1-\xi_0)(3-\tilde{n}_l)^2} - \frac{\tilde{n}_l^2}{(1-\xi_0)4\tilde{T}} \right]^{-1}.$$
 (53)

In Fig. 4 the lines of constant values of $\omega[N]$ (53) are shown on the (\tilde{n}, \tilde{T}) phase diagram inside the mixed phase. At small \tilde{T} , the particle number fluctuations inside the mixed phase

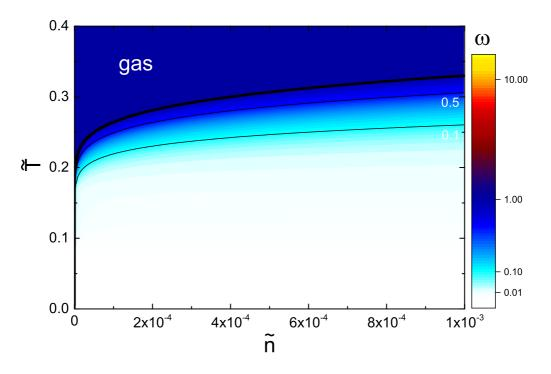


Figure 5: (Color online) The lines of constant values of $\omega[N]$ are shown at small temperatures and densities on the (\tilde{n}, \tilde{T}) phase diagram both inside and outside the mixed phase region.

are small, $\omega[N] \ll 1$, almost everywhere. This in because the main contribution to (53) comes from the liquid component of the mixed state, and the corresponding fluctuations inside the liquid phase are always small at small \tilde{T} . However, even at $\tilde{T} \to 0$, the scaled variance (53) remains close to the ideal gas value, $\omega[N] \cong 1$, in a small region near the boundary with the gaseous phase. This region is not seen in Fig. 4 because of very small \tilde{n} -values. A part of this region with $0.2 < \tilde{T} < 0.4$ (both inside and outside of the mixed phase) is shown in Fig. 5.

To study the behavior of (53) in a vicinity of the critical point we introduce $0 < \rho_g = 1 - \tilde{n_g} \ll 1$, $0 < \rho_l = \tilde{n_l} - 1 \ll 1$, and $0 < t = 1 - \tilde{T} \ll 1$. At $t \to 0$ one finds $\rho_g = \rho_l = 2\sqrt{t}$ and

$$\omega[N] \cong \frac{16}{9} t^{-1} .$$
(54)

Finally, the scaled variance $\omega[N]$ is shown in Fig. 6 for all possible values of \tilde{n} and \tilde{T} , both inside and outside of the mixed phase. It is interesting to compare Eq. (53) for the scaled variance calculated inside the mixed phase and Eq. (38) outside the mixed phase. These two

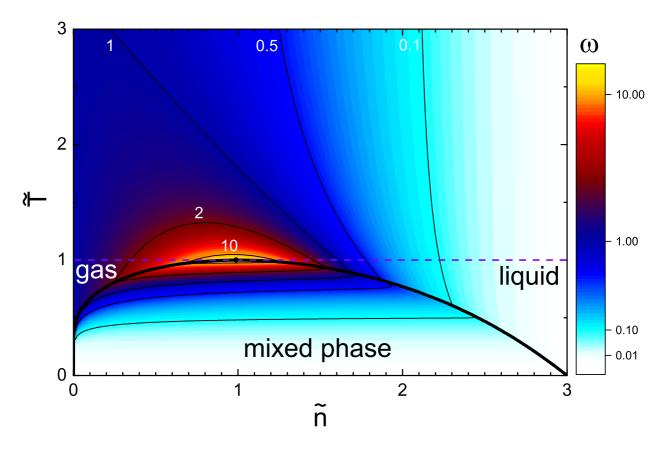


Figure 6: (Color online) The lines of constant values of $\omega[N]$ are shown on the phase diagram for $0 < \tilde{T} < 3$ and for all possible \tilde{n} values, both inside and outside the mixed phase region.

equations give the same results at the phase boundary. At the boundary between the gaseous and mixed phase (i.e., $\xi_0 = 1$) both the second and third terms in the right hand side of Eq. (53) become equal to zero, and the first term in (53) coincides with Eq. (38). Similarly, at the boundary between the liquid and mixed phase (i.e., $\xi_0 = 0$) both the first and third terms in the right hand side of Eq. (53) become equal to zero, and the second term in (53) coincides with Eq. (38). It might seem from Fig. 6 that at small temperatures fluctuations have a discontinuity at the boundary between the liquid and mixed phase. It is, however, not the case: as mentioned above, when approaching the boundary from inside the mixed phase $(\xi_0 \rightarrow 0)$, the third term in the r.h.s. of Eq. (53) vanishes, but at small temperatures it vanishes rapidly and only in the very vicinity of the phase boundary. Consequently, this behavior is seen poorly on the scale used in Fig. 6.

V. SUMMARY

The VDW pressure function (3) has the simple and familiar form in the CE. However, there are some reasons for its reformulation in the GCE. First of all, the CE pressure does not give a complete thermodynamical description of the system. Besides, the GCE has clear advantages if one will try to extend the VDW model to multi-component hadron gas. The GCE formulation is also necessary to find the particle number fluctuations in the VDW gas.

In the present paper we consider the procedure of a transformation of the CE pressure function to the GCE equation of state. This procedure has a form of the first order differential equation for the free energy F as a function of V. A general solution of this equation includes the boundary condition at $V = V_0$ which is taken in the form of the ideal gas free energy in the limit of $N/V_0 \rightarrow 0$. This adds to the GCE formulation an information of the particle masses and degeneracy factors which was absent in the CE pressure function. Following this procedure we transform the CE VDW pressure (3) to the transcendental equation (19) for the particle number density in the GCE. Other thermodynamical functions of the VDW gas in the GCE can be then obtained in a unique way.

The particle number fluctuations are calculated for the VDW gas in the GCE formulation. An analytical expression for the scaled variance of particle number fluctuations is derived in terms of dimensionless particle number density $\tilde{n} = n/n_c$ and temperature $\tilde{T} = T/T_c$. It clearly demonstrates that in the VDW gas the repulsive interactions suppress the particle number fluctuations, whereas the attractive interactions lead to their enhancement. In the pure phases far away from the critical point the particle number fluctuations approach to those of the ideal gas, i.e., $\omega[N] \cong 1$, at $\tilde{n} \ll 1$, and becomes small, $\omega[N] \ll 1$, at $\tilde{n} \to 3$. The scaled variance $\omega[N]$ increases in a vicinity of the critical point and diverges at the the critical point $\tilde{n} = \tilde{T} = 1$. Admitting a presence of metastable states, one observes that the scaled variance $\omega[N]$ diverges also at the boundary between the metastable and unstable regions, where $\partial \tilde{p}/\partial \tilde{n} = 0$.

The fluctuations of partial volumes V_g and V_l occupied by the gaseous and liquid components have influence on the particle number fluctuations in the mixed phase. However, the particle number fluctuations remain finite in the mixed phase. They start to increase in a vicinity of the critical point and diverge at the critical point reached from inside the mixed phase. We hope that the present study of the VDW equation of state within the GCE formulation can be useful for several applications in hadron physics. In particular, it looks promising to consider the nuclear matter with the VDW equation of state corrected by the Fermi statistics effects. It is also interesting to study the particle number fluctuations for hadronic systems in a vicinity of the critical point.

Acknowledgments

We would like to thank M. Gaździcki, S. Mrówczyński, and K. Redlich for fruitful comments and discussions. The work was partially supported by HIC for FAIR within the LOEWE program of the State of Hesse and by the Program of Fundamental Research of the Department of Physics and Astronomy of NAS of Ukraine.

- [1] J. Cleymans and H. Satz, Z. Phys. C 57, 135 (1993).
- [2] F. Becattini, J. Cleymans, A. Keranen, E. Suhonen, and K. Redlich, Phys. Rev. C 64, 024901 (2001).
- [3] P. Braun-Munzinger, D. Magestro, K. Redlich, and J. Stachel, Phys. Lett. B 518, 41 (2001).
- [4] J. Rafelski and J. Letessier, Nucl. Phys. A 715, 98c (2003).
- [5] A. Andronic, P. Braun-Munzinger, and J. Stachel, Nucl. Phys. A 772, 167 (2006).
- [6] F. Becattini, J. Manninen, and M. Gazdzicki, Phys. Rev. C 73, 044905 (2006).
- [7] M. I. Gorenstein, V. K. Petrov, and G. M. Zinovjev, Phys. Lett. B 106, 327 (1981).
- [8] D. H. Rischke, M. I. Gorenstein, H. Stoecker, and W. Greiner, Z. Phys. C 51, 485 (1991).
- [9] D.V. Anchishkin, Sov. Phys. JETP 75, 195 (1992) [Zh. Eksp. Teor. Fiz. 102, 369 (1992)].
- [10] D. Anchishkin and E. Suhonen, Nucl. Phys. A 586, 734-754 (1995).
- [11] D. Anchishkin and V. Vovchenko, arXiv:1411.1444 [nucl-th].
- [12] G. D. Yen, M. I. Gorenstein, W. Greiner, and S. N. Yang, Phys. Rev. C 56, 2210 (1997); G. D. Yen and M. I. Gorenstein, Phys. Rev. C 59, 2788 (1999).
- [13] P. Braun-Munzinger, I. Heppe, and J. Stachel, Phys. Lett. B 465, 15 (1999).

- [14] Y. Hama, T. Kodama, and O. Socolowski, Jr., Braz. J. Phys. 35, 24 (2005).
- [15] K. Werner, Iu. Karpenko, T. Pierog, M. Bleicher, and K. Mikhailov, Phys. Rev. C 82, 044904 (2010).
- [16] L. M. Satarov, M. N. Dmitriev, and I. N. Mishustin, Phys. Atom. Nucl. 72, 1390 (2009);
 A. V. Merdeev, L. M. Satarov, and I. N. Mishustin, Phys. Rev. C 84, 014907 (2011).
- [17] W. Greiner, L. Neise, and H. Stöcker Thermodynamics and Statistical Mechanics, 1995 Springer-Verlag New York, Inc.
- [18] L. D. Landau and E. M. Lifshitz, *Statistical Physics* (Oxford: Pergamon) 1975.
- [19] M. I. Gorenstein, M. Hauer, and D. O. Nikolajenko, Phys. Rev. C 76, 024901 (2007).
- [20] A. Kostyuk, M. Gorenstein, H. Stöcker, and W. Greiner, Phys. Lett. B 500, 273 (2001).