Interference of short optical pulses from independent gain-switched laser diodes for quantum secure communications

Z. L. Yuan,* M. Lucamarini, J. F. Dynes, B. Fröhlich, M. B. Ward, and A. J. Shields Toshiba Research Europe Limited, Cambridge Research Laboratory, 208 Cambridge Science Park, Milton Road, Cambridge, CB4 0GZ, United Kingdom (Dated: August 20, 2018)

Since the introduction of the decoy-state technique, phase-randomised weak coherent light pulses have been the key to increase the practicality of quantum-based communications. Their ultra-fast generation was accomplished via compact gain-switched (GS) lasers, leading to high key rates in quantum key distribution (QKD). Recently, the question arose of whether the same laser could be employed to achieve high-speed measurement-device-independent-QKD, a scheme that promises long-haul quantum communications immune to all detector attacks. For that, a challenging high-visibility interference between independent picosecond optical pulses is required. Here, we answer the above question in the affirmative by demonstrating high-visibility interference from two independent GS lasers triggered at 1GHz. The result is obtained through a careful characterization of the laser frequency chirp and time jitter. By relating these quantities to the interference visibility, we obtain a parameter-free verification of the experimental data and a numerical simulation of the achievable key rates. These findings are beneficial to other applications making use of GS lasers, including random number generation and standard QKD.

Interference lies at the heart of quantum information technologies. Novel protocols and schemes, such as quantum cryptography [1], quantum teleportation [2], quantum repeaters [3], or linear optics quantum computing [4] rely upon high visibility interference of light pulses. To achieve high visibility, the interfering pulses need to be indistinguishable in all possible degrees of freedom [5–9].

Weak coherent states of light have been long used to approximate single photon sources in quantum key distribution (QKD). This approximation guarantees high key rates if the decoy-state technique [10, 11] is adopted. However, in order to apply it, the electromagnetic phase of coherent states is required to be random. Thankfully, semiconductor gain-switched (GS) laser diodes naturally generate optical pulses with random phases [12, 13]. With a sufficient off period between subsequent events, each laser pulse is triggered by quantum-mechanical spontaneous emission and thus has random electromagnetic phase [12]. At the same time, GS short pulses (around 30 ps, see Fig. 1(a)) are perfectly suited to high bit rate [14, 15] and noise-tolerant QKD [16]. This is remarkable given that time-jitter in GS lasers is about 10 ps, i.e., comparable to the pulse width. Furthermore, other potential sources of impairment like the pulses spectral distinguishability or a time-varying polarization, play only a minor role in standard QKD, where each generated pulse only interferes with itself to deliver a bit of the final key.

The situation is dramatically changed in measurement-device-independent-QKD (MDI-QKD), a recent quantum protocol promising immunity against all detector attacks [17–21]. Similarly to conventional QKD, decoy states and phase randomization are also required in MDI-QKD. However, in this case, the successful distillation of the final key requires high visibility two pulse interfer-

ence [17]. This poses stringent requirements on the system, as the interfering pulses have to be indistinguishable and perfectly overlapped to guarantee high visibility. Time jitter and frequency profile of the pulses play a very important role and it is unclear whether GS lasers represent a viable solution.

Until now it has not been possible to use GS pulses shorter than 2 ns and trigger rates higher than 1 MHz in an MDI-QKD experiment [20]. This is still orders of magnitude away from high bit-rate QKD[15, 22], working at 1 GHz with pulse widths of tens of ps. The tolerance to time and frequency fluctuations could be improved by using the steady-state emission of GS laser diodes [12]. However, this would limit the prospect for high bit rate applications. Other MDI-QKD demonstrations [18, 19, 21] have improved the spectral stability of the pulses approximating the required source with continuous-wave (CW) lasers pulse-carved by an intensity modulator. Light pulses generated this way exhibit a negligible time-jitter, but also a constant, or slowly variable, phase, therefore violating the phase randomness requirement. Phase randomisation via separate modulation is possible [21, 23], but at the expense of additional complexity of the setup [24].

Here, we investigate the relation between GS laser diodes and interference visibility and implement a solution to mitigate the detrimental effect of pulse distinguishability. By introducing a novel theoretical model, we identify frequency chirp of GS pulses as the main cause of poor interference visibility. Frequency chirp is common in fast-driven semiconductor laser diodes [25]. The rapid change in carrier density in the active region dynamically alters the refractive index thus chirping the laser frequency [26] and making the pulses far from transform limited [27] (see, e.g., Fig. 1(b)). The concomitant

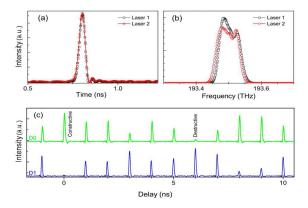


FIG. 1. (a) Temporal and (b) spectral profiles of the two GS lasers used in this work's experimental apparatus. (c) Interference output traces recorded by an oscilloscope and two fast photodiodes (D0 and D1).

time jitter then prevents two chirped pulses from preserving a constant phase relation, which is a prerequisite for high-visibility interference. We verify this analysis by experimentally interfering short optical pulses emitted by two independent semiconductor GS laser diodes driven at 1 GHz and comparing the results with the theoretical prediction. When frequency chirp is taken into account, the theory provides a parameter-free fit of the experimental data, thus confirming the soundness of our analysis. This fact was then exploited to calibrate our system and achieve two-pulse interference visibility as high as 0.46, close to the theoretical limit 0.50 achievable with weak coherent states [6]. Combined with the intrinsic phase randomness of the pulses and the high trigger rate of the laser, this result demonstrates the usefulness of GS laser diodes in achieving high speed decoy-state MDI-QKD. Furthermore, it has implications for other types of high-speed quantum information applications, as discussed later on.

We start our analysis by describing the schematics of the experimental setup, depicted in Fig. 2, based on which we develop our theoretical model. The setup consists of a Hong-Ou-Mandel interferometer [5], with two attenuated GS distributed feedback laser diodes injecting light into a beam splitter through a pair of optical circulators and a tunable filter. After the beam splitter, light is detected by two single photon detectors, thus emulating a real MDI-QKD setup. Ideally, a tunable bandpass filter should appear in each arm of the setup to limit the bandwidth and hence the frequency chirp of each laser. For experimental convenience, we use a single tunable bandpass filter and two optical circulators to filter emissions of both lasers simultaneously [28]. Each laser is attenuated by more than 70 dB up to the single photon level before interference. Including the built-in isolation (30) dB) in each laser diode and the circulator extinction ratio of 50 dB, the total isolation between the light sources

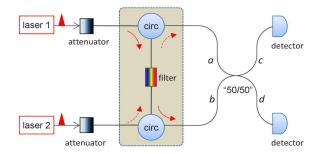


FIG. 2. Schematics of the experimental setup. The shade illustrate the spectral filtering using a single filter with the help of two optical circulators. The same diagram is used for modelling the effect of time jitter and frequency chirp on the two-pulse interference visibility.

is greater than 150 dB. Considering each laser emitting an optical power of ${\sim}200~\mu\mathrm{W}$ at 1 GHz, this level of isolation ensures that the optical cross talk between the lasers is less than 10^{-8} photons/pulse. We therefore conclude the laser diodes are optically independent.

Gain-switching in the laser diodes is achieved electrically by a superposition of a DC bias and a voltage square wave clocked at 1 GHz. Temporal alignment of the pulses, shown in Fig. 1(a), is achieved by tuning the delay of Laser 2, which is electronically adjustable in steps of 1 ps. Laser 1 is kept at room temperature, while laser 2 is cooled to -9° C to tune its central frequency (193.47 THz) to approximately match Laser 1, as shown in Fig. 1(b). The second order correlation functions at 0-delay are measured for lasers 1 and 2 and amount to $99.3 \pm 1.0\%$ and $99.6 \pm 1.3\%$, respectively, suggesting the Poisson statistics as expected for coherent state emission [29]. Optical pulses from both lasers exhibit temporal and spectral full widths at half maximum (FWHM's) of 30 ps and 70 GHz, respectively. Excluding the influence from the time itter, which was measured to be 9.3 ps (FWHM), the laser pulses are far from Fouriertransform limited. Gaussian transform limited pulses of such duration correspond to a spectral broadening of about 15 GHz [27]. The excessive spectral broadening is attributed to laser frequency chirp, which requires a proper theoretical description to understand the results of the interference experiment in the presence of time jitter.

We focus on the beam splitter and evaluate the coincidence counts registered by the two detectors. The two optical pulses generated by the independent GS laser diodes enter the beam splitter through inputs a and b. The electric field at $k = \{a, b\}$ and time t is:

$$E_k(t) = \sqrt{I(t - t_k)} \exp\{2\pi i [\nu(t - t_k) + \beta(t - t_k)^2 + \varphi_k]\},$$
(1)

where $I(t) = \exp\{-t^2/2\tau_p^2\}/(\tau_p\sqrt{2\pi})$ is the temporal profile of the laser pulse, assumed to be Gaussian, and τ_p its temporal width; ν is the central frequency of the

wavepackets; t_k is the temporal distance of wavepacket k from the beam splitter at time t; β is a parameter accounting for frequency chirp, which is about $0.01~\mathrm{ps^{-2}}$ in semiconductor lasers [25]; φ_k is the (random) electromagnetic phase of the pulses. We also define for later convenience the time delay between the two pulses $\Delta t = t_b - t_a$ and the phase difference $\Delta \varphi = \varphi_b - \varphi_a$. The time delay can be due to either systematic temporal misalignment or emission time uncertainty.

At the beam splitter, the pulses are aligned to same polarisation and interfere. The output intensities can be calculated from Eq. (1) and the beam splitter relations [30]. After integrating over the finite response time of the detectors, much longer than the pulse width, and assuming a 50/50 beam splitter, we obtain for the intensity at the output ports of the beam splitter, c and d.

$$I_{c,d} = 1 \pm \cos(\Delta \varphi) \exp\left[-\frac{(\Delta t)^2}{8\tau_p^2} (1 + 16\beta^2 \tau_p^4)\right],$$
 (2)

where the +(-) sign is associated with the c (d) mode. Figure 1(c) shows example traces of I_c and I_d recorded at the beam splitter output ports using a pair of fast photodiodes as detectors, after having set optical attenuation to 0 dB and spectral filtering to pass all frequency components (see setup in Fig. 2). Photodiodes record complementary outputs, as a result of energy conservation. Peak intensities fluctuate because of the random phase difference $\Delta \varphi$ in Eq. (2). Nearly complete constructive and destructive interference is observable because of the occasional perfect temporal alignment ($\Delta t \approx 0$) of the two wavepackets. Since we do not limit the frequency chirp here, the observation of nearly complete interference suggests that the two lasers have a similar chirped profile. However, as we shall see, this is not sufficient to guarantee a high visibility in two-pulse interference.

Most often $\Delta t \neq 0$ because of the emission time jitter. In this case, frequency chirp will prevent complete interference and hence deteriorate the interference visibility. The differential phase between two pulses is no longer constant, but evolves as $\Delta \varphi(t) = \Delta \varphi_0 + 2\pi\beta\Delta t \cdot t$. Crudely speaking, whenever the differential phase evolves by more than 2π , half of the optical wave interferes constructively and the other half destructively, resulting an overall interference visibility approaching zero.

The average two-pulse interference visibility can be obtained as $V^{(2)} = 1 - P_{cd}$, where $P_{cd} \propto I_c \cdot I_d$ is the (normalized) coincidence rate seen by the two detectors under the assumption of attenuated intensities [6]. After averaging over the random phase difference $\Delta \varphi$ and under the experimentally fulfilled condition of pulses attenuated at the single photon level, we obtain the visibility as:

$$V^{(2)} = \frac{1}{2} \exp\left[-\frac{(\Delta t)^2}{4\tau_p^2} (1 + 16\beta^2 \tau_p^4)\right]. \tag{3}$$

It is worth remarking that the theoretical limit for the interference visibility is 50% in this case, not 100%, because attenuated coherent states, not single photons, are interfering at the beam splitter.

In Fig. 3, we plot the interference visibility as a function of temporal misalignment and frequency chirp. We use $\tau_p = 12.7$ ps, corresponding to an FWHM of 30 ps for a Gaussian wavepacket. When both lasers are perfectly aligned and jitter free ($\Delta t = 0$), a visibility of $V^{(2)} = 0.5$ is obtained irrespective of the amount of frequency chirp, as expected for perfectly indistinguishable, phase-randomized weak laser pulses. Similarly, in the absence of frequency chirp $(\beta = 0)$, the two-pulse interference also exhibits high visibility as long as the temporal misalignment is insignificant as compared with the pulse duration. However, the visibility deteriorates rapidly when both temporal misalignment and frequency chirp are present. With a realistic temporal misalignment ($\Delta t = 10 \text{ ps}$) and frequency chirp ($\beta \sigma_t = 70 \text{ GHz}$), the interference visibility drops to ~ 0.10 , a value too low for any practical applications.

As an example, low visibility reduces the secure key rate of MDI-QKD. This is because visibility directly affects the phase error rate in the protocol, thereby increasing the privacy amplification cost. Using realistic parameters for channel transmission of 0.2 dB/km and measurement efficiency of 30%, a maximum secure key rate (R_{max}) of the order of 10 kbps can be attained with a GHz-clocked MDI-QKD system over 100 km fiber [31, 32]. Incidentally, this secure key rate is more than two orders of magnitude greater than what has previously been reported in the literature [18–21]. However, it will decrease rapidly with deterioration of the visibility. In Fig. 3, we plot contour lines illustrating the achievable secure key rates at corresponding interference visibilities. With a slight drop of the visibility from 0.50 to 0.45, the secure key rate is reduced to less than the half of R_{max} . It will reduce to around 10% of R_{max} if the visibility is less than 0.40. When the visibility is lower than 0.37, the generation of a secure key is no longer possible. Hence, high visibility interference is vital to maintain efficient secure key generation in MDI-QKD.

Having described our theoretical model for two-pulse interference visibility in relation to laser frequency chirp and time jitter, and its effect on the MDI-QKD key rate, we can now proceed and measure the real visibility obtained from an MDI-QKD-like setup like the one in Fig. 2, set in single photon counting mode. Specifically, both lasers are equally attenuated to <0.05 photons per pulse and superconducting nanowire single-photon detectors with ${\sim}5\%$ quantum efficiency are employed [33]

By setting the filter bandwidth to 2 THz, we record a coincidence histogram as shown in Fig. 4(a). The suppression at the zero delay corresponds to a visibility of $V^{(2)}=0.25$. The visibility is vastly improved to 0.46 by narrowing the filter bandwidth to 13.8 GHz, as shown in

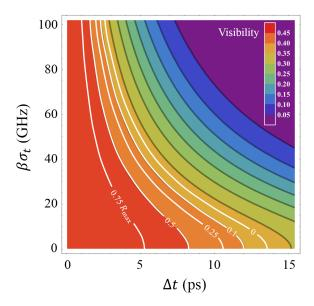


FIG. 3. Calculated second order interference visibility $V^{(2)}$ as a function of frequency chirp $(\beta \sigma_t)$ and temporal misalignment (Δt) of interfering pulses. We assume a temporal width of 30 ps (FWHM) for laser pulses. White lines indicate the achievable secure bit rates of MDI-QKD, compared to the rate R_{max} achievable with perfect interference.

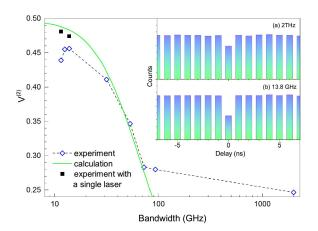


FIG. 4. The second-order interference visibility $V^{(2)}$ as a function of filter bandwidth. Measurements using a single laser and theoretical calculation are also shown. Insets: Coincidence traces for the Hong-Ou-Mandel interference measurements are shown for two different bandwidths of (a) 2 THz and (b) 13.8 GHz.

Fig. 4(b). We plot the interference visibility as a function of the filter bandwidth in Fig. 4. Three different regions can be distinguished in the data. In the first region with the filter bandwidth greater than 70 GHz, the visibility improves slowly when the filter narrows. In this region, the filter rejects only the spontaneous background and side-mode emissions, which are typically three orders of magnitude weaker than the lasing mode. The visibility improves from $V^{(2)} = 0.25$ at 2 THz to 0.28 at 72.5 GHz.

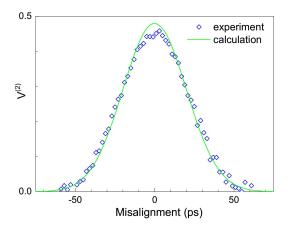


FIG. 5. Measured (symbols) and simulated (solid line) interference visibility $V^{(2)}$ as a function of temporal misalignment Δt .

Then the visibility improves rapidly when the filter starts to limit the laser bandwidth until reaching a peak visibility of $V^{(2)} = 0.46$ at 13.8 GHz. Note that this bandwidth value is readily obtainable by using appropriately chosen off-the-shelf telecom filters [34]. In the third region, the visibility starts to deteriorate for filter bandwidths less than 13.8 GHz.

We calculate the visibility as a function of the laser bandwidth using the measured time jitter values and the measured bandwidth-dependent pulse durations. The resulting theoretical curves fit the experimental data without any free parameters. As shown in Fig. 4, the model has reproduced the visibility improvement in the intermediate bandwidth region whereas for small bandwidth it shows a considerably higher visibility than actually measured. The discrepancy in the narrow bandwidth region is attributed to imperfection in the measurement setup. We use a single bandpass filter which has a finite backreflection ratio. The back-reflected light does not affect the lasers, protected by attenuators and optical isolators, but it can enter the 50/50 beam splitter and reach the detectors, thus causing accidental coincidences that spoil the interference visibility. To unveil the truly achievable visibility, we have interfered laser pulses emitted by a single laser diode. An asymmetric Mach-Zehnder interferometer is aligned to interfere optical pulses of adjacent clocks [12]. In this arrangement, the bandpass filter is placed before the interferometer and the back-reflection problem is thus avoided. The results are also plotted in Fig. 4. This time, a visibility of 0.48 is recorded at 11.5 GHz, which agrees well with the predicted visibility of 0.488. The small discrepancy is due to the imperfect splitting ratio in the 50/50 beam-splitter, which has been measured to be close to 53/47.

Figure 5 shows the interference visibility as a function of systematic temporal misalignment (Δt) between two lasers. Here, the bandpass filter is fixed to give a band-

width of 13.8 GHz. On top of laser timing jitter, the systematic misalignment further deteriorates the interference visibility. In the extreme case of large misalignment ($|\Delta t| > 45$ ps), the optical pulses have little overlap and the corresponding visibility approaches zero. Around the optimal delay $\Delta t = 0$, the visibility varies slowly with the temporal misalignment. At a misalignment of 10 ps, the visibility remains as high as 0.41, a value that is still sufficient for positive key distillation in MDI-QKD. This temporal tolerance is readily achievable through remote optical synchronisation [16].

Our results are not limited to MDI-QKD and are useful to other quantum information applications. For instance, a fast random number generator could be envisaged if numbers are assigned to the complementary outcomes shown in Fig. 1(c), improving the flexibility of existing solutions based on first-order interference [12, 35]. Optical interference could also be used to quantify sidechannel information in QKD implementations with multiple light sources. Currently information leakage is estimated trough a series of ad hoc measurements based on a few known degrees of freedom [36]. However information leakage from unknown degrees of freedom, sometimes referred to as side channels, cannot be ignored. This security risk could be unveiled by a decrease in the visibility of a multi-source interference experiment. Finally, our demonstration that Fourier-transform limited pulses are not necessary for high-visibility interference may allow weak coherent pulses to be tailored to interfere with quantum light sources, providing a plethora of opportunities, for example, a hybrid quantum relay [37] that bridges weak-pulse QKD and entangled photon pairs [38].

To summarise, we have demonstrated high-speed phase-randomised coherent state sources that can exhibit high visibility in two-pulse interference. The solution is based on semiconductor gain-switched laser diodes and characterized in their temporal and spectral properties. This result is highly beneficial to the recent application of MDI-QKD and to others exploiting similar principles. The achieved visibility of 0.46 (Fig. 4), limited by back-reflection in the filter, can already guarantee more than 50% of the maximum key rate in MDI-QKD. Despite high speed and narrow pulse width, the interference visibility obtained from frequency-filtered gain-switched laser diodes is comparable to, or better than, those achieved with optical pulses carved from continuous-wave lasers [18, 19, 21]. This suggests that this cheap and effective solution will play a major role in future quantumbased applications.

- [2] D. Bouwmeester, J.-W. Pan, K. Mattle, M. Eibl, H. Weinfurter, and A. Zeilinger, Experimental quantum teleportation, Nature 390, 575 (1997).
- [3] H.-J. Briegel, W. Dur, J. I. Cirac, and P. Zoller, Quantum repeaters: The role of imperfect local operations in quantum communication, Phys. Rev. Lett. 81, 5932 (1998).
- [4] E. Knill, R. Laamme, and G. J. Milburn, A scheme for efficient quantum computation with linear optics, Nature 409, 46 (2001).
- [5] C. Hong, Z. Ou, and L. Mandel, Measurement of subpicosecond time intervals between two photons by interference, Phys. Rev. Lett. 59, 2044 (1987).
- [6] J. Rarity, P. Tapster, and R. Loudon, Non-classical interference between independent sources, J. Opt. B 7, S171 (2005).
- [7] R. Kaltenbaek, B. Blauensteiner, M. Zukowski, M. Aspelmeyer, and A. Zeilinger, Experimental interference of independent photons, Phy. Rev. Lett. 96, 240502 (2006).
- [8] J. Beugnon, M. P. Jones, J. Dingjan, B. Darquie, G. Messin, A. Browaeys, and P. Grangier, Quantum interference between two single photons emitted by independently trapped atoms, Nature 440, 779 (2006).
- [9] A. J. Bennett, R. B. Patel, C. A. Nicoll, D. A. Ritchie, and A. J. Shields, *Interference of dissimilar photon sources*, Nature Phys. 5, 715 (2009).
- [10] H. K. Lo, X. F. Ma, and K. Chen, Decoy state quantum key distribution, Phys. Rev. Lett. 94, 230504 (2005).
- [11] X. B. Wang, Beating the photon-number-splitting attack in practical quantum cryptography, Phys. Rev. Lett. 94, 230503 (2005).
- [12] Z. L. Yuan, M. Lucamarini, J. F. Dynes, B. Fröhlich, A. Plews, and A. J. Shields, Robust random number generation using steady-state emission of gain-switched laser diodes, Appl. Phys. Lett. 104, 261112 (2014).
- [13] T. Kobayashi, A. Tomita, and A. Okamoto, Evaluation of the phase randomness of a light source in quantumkey-distribution systems with an attenuated laser, Phys. Rev. A 90, 032320 (2014).
- [14] N. Lütkenhaus and A. Shields, Focus on quantum cryptography: theory and practice, New J. Phys. 11, 045005 (2009).
- [15] M. Sasaki, M. Fujiwara, H. Ishizuka, W. Klaus, K. Wakui, M. Takeoka, S. Miki, T. Yamashita, Z. Wang, A. Tanaka, K. Yoshino, Y. Nambu, S. Takahashi, A. Tajima, A. Tomita, T. Domeki, T. Hasegawa, Y. Sakai, H. Kobayashi, T. Asai, K. Shimizu, T. Tokura, T. Tsurumaru, M. Matsui, T. Honjo, K. Tamaki, H. Takesue, Y. Tokura, J. F. Dynes, A. R. Dixon, A. W. Sharpe, Z. L. Yuan, A. J. Shields, S. Uchikoga, M. Legre, S. Robyr, P. Trinkler, L. Monat, J.-B. Page, G. Ribordy, A. Poppe, A. Allacher, O. Maurhart, T. Langer, M. Peev, and A. Zeilinger, Field test of quantum key distribution in the Tokyo QKD Network, Opt. Express 19, 10387 (2011).
- [16] K. A. Patel, J. F. Dynes, I. Choi, A. W. Sharpe, A. R. Dixon, Z. L. Yuan, R. V. Penty, and A. J. Shields, Coexistence of high-bit-rate quantum key distribution and data on optical fiber, Phys. Rev. X 2, 041010 (2012).
- [17] H.-K. Lo, M. Curty, and B. Qi, Measurement-deviceindependent quantum key distribution, Phys. Rev. Lett. 108, 130503 (2012).
- [18] T. F. da Silva, D. Vitoreti, G. Xavier, G. do Amaral, G. Temporao, and J. von der Weid, Proof-of-principle demonstration of measurement-device-independent quantum key distribution using polarization qubits, Phys. Rev.

^{*} zhiliang.yuan@crl.toshiba.co.uk

N. Gisin, G. Ribordy, W. Tittel, and H. Zbinden, Quantum cryptography, Rev. Mod. Phys. 74, 00145 (2002).

- A 88, 052303 (2013).
- [19] A. Rubenok, J. A. Slater, P. Chan, I. Lucio-Martinez, and W. Tittel, Real-world two-photon interference and proof-of-principle quantum key distribution immune to detector attacks, Phys. Rev. Lett. 111, 130501 (2013).
- [20] Y. Liu, T.-Y. Chen, L.-J. Wang, H. Liang, G.-L. Shentu, J. Wang, K. Cui, H.-L. Yin, N.-L. Liu, L. Li, X. Ma, J. S. Pelc, M. M. Fejer, C.-Z. Peng, Q. Zhang, and J.-W. Pan, Experimental measurement-device-independent quantum key distribution, Phys. Rev. Lett. 111, 130502 (2013).
- [21] Z. Tang, Z. Liao, F. Xu, B. Qi, L. Qian, and H.-K. Lo, Experimental demonstration of polarization encoding measurement-device-independent quantum key distribution, Phys. Rev. Lett. 112, 190503 (2014).
- [22] A. R. Dixon, Z. L. Yuan, J. F. Dynes, A. W. Sharpe, and A. J. Shields, Gigahertz decoy quantum key distribution with 1 Mbit/s secure key rate, Opt. Express 16, 18790 (2008).
- [23] Y. Zhao, B. Qi, and H.-K. Lo, Experimental quantum key distribution with active phase randomization, Appl. Phys. Lett. 90, 044106 (2007).
- [24] At least one extra intensity modulator is required to carve the CW light, plus extra random number generator and phase modulator to randomize the phases of the pulses.
- [25] G. P. Agrawal, Fiber-optic communication systems (John Wiley & Sons, 2002).
- [26] D. M. Pataca, P. Gunning, M. L. Rocha, J. K. Lucek, R. Kashyap, K. Smith, D. G. Moodie, R. P. Davey, R. F. Souza, and A. S. Siddiqui, *Gain-switched DFB lasers*, J. Microwav. Optoelectron. 1, 46 (1997).
- [27] A. Yariv and P. Yeh, Photonics: Optical Electronics in Modern Communications (Oxford University Press, 2006).
- [28] This does not represent a loss of generality as experimentally it was found that crossing the filter from different directions is tantamount to having different filtering ef-

- fects on the two beams.
- [29] A. R. Dixon, J. F. Dynes, Z. L. Yuan, A. W. Sharpe, A. J. Bennett, and A. J. Shields, *Ultrashort dead time* of photon-counting InGaAs avalanche photodiodes, Appl. Phys. Lett. **94**, 231113 (2009).
- [30] R. Loudon, The quantum theory of Light (Oxford University Press, 2000).
- [31] We calculate the secure bit rate using the decoy method illustrated in [32] and assuming 4° polarization misalignment in each channel.
- [32] F. Xu, M. Curty, and H. K. Lo, Practical aspects of measurement-device-independent quantum key distribution, New J. Phys. 15, 113007 (2013).
- [33] Notice that our model holds so long as the detectors are in linear regime, which is the case if the injected average photon number is as small as 0.05.
- [34] K. A. Patel, J. F. Dynes, M. Lucamarini, I. Choi, A. W. Sharpe, Z. L. Yuan, R. V. Penty, and A. J. Shields, Quantum key distribution for 10 Gb/s dense wavelength division multiplexing networks, Appl. Phys. Lett. 104, 051123 (2014).
- [35] M. Jofre, M. Curty, F. Steinlechner, G. Anzolin, J. P. Torres, M. W. Mitchell, and V. Pruneri, *True random numbers from amplified quantum vacuum*, Opt. Express 19, 20665 (2011).
- [36] S. Nauerth, M. Fürst, T. Schmitt-Manderbach, H. Weier, and H. Weinfurter, *Information leakage via side channels* in freespace BB84 quantum cryptography, New J. Phys. 11, 065001 (2009).
- [37] H.-K. Lo, M. Curty, K. Tamaki, Secure quantum key distribution, Nat. Photon. 8, 595 (2014).
- [38] R. M. Stevenson, J. Nilsson, A. J. Bennett, J. Skiba-Szymanska, I. Farrer, D. A. Ritchie, and A. J. Shields, Quantum teleportation using a light-emitting diode, Nat. Comm. 4, 2859 (2013).