

# Crystal Structure of Superconducting 1/1 Cubic Au-Ge-Yb Approximant with Tsai-type Cluster

Kazuhiko Deguchi<sup>1\*</sup>, Mika Nakayama<sup>1</sup>, Shuya Matsukawa<sup>1</sup>, Keiichiro Imura<sup>1</sup>,  
Katsumasa Tanaka<sup>2</sup>, Tsutomu Ishimasa<sup>2</sup>, and Noriaki K. Sato<sup>1</sup>

<sup>1</sup>*Department of Physics, Graduate School of Science, Nagoya University, Nagoya 464-8602, Japan*

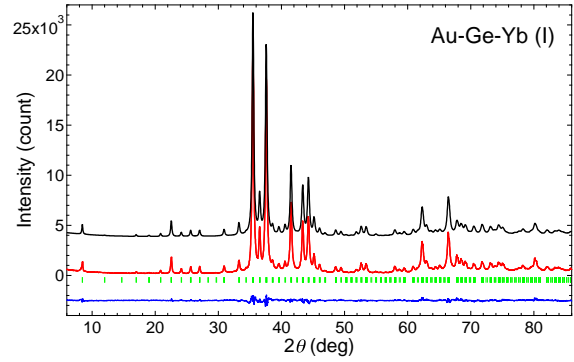
<sup>2</sup>*Division of Applied Physics, Graduate School of Engineering, Hokkaido University, Sapporo 060-8628, Japan*

We report the synthesis of a single-phase sample of the superconducting crystalline approximant  $\text{Au}_{64.0}\text{Ge}_{22.0}\text{Yb}_{14.0}$  and present a structure model refined by Rietveld analysis for X-ray diffraction data.

Quasicrystals (QCs) are metallic alloys that possess long-range, quasi-periodic structures with diffraction symmetries forbidden to conventional crystals, while approximant crystals (ACs) are alloys whose composition is close to that of QCs and whose unit cell has atomic decorations similar to those of the QCs. Recently, new types of QC and AC have been discovered:<sup>1</sup> The Au-Al-Yb (AAY) QC exhibits unconventional quantum critical behavior as  $T \rightarrow 0$  and the AAY AC shows heavy Fermi liquid,<sup>2</sup> and the Au-Ge-Yb (AGY) ACs show superconductivity below 1 K.<sup>3</sup> For the latter system, there are two types of alloys with different concentrations,  $\text{Au}_{64.0}\text{Ge}_{22.0}\text{Yb}_{14.0}$  [AGY(I)] and  $\text{Au}_{63.5}\text{Ge}_{20.5}\text{Yb}_{16.0}$  [AGY(II)], with superconducting transition temperatures of 0.68 and 0.36 K, respectively. In this Short Note, we report a detailed structure analysis of the AGY(I) AC. For AGY(II), we are unable to provide a structure model owing to the lack of a single-phase sample.

Polycrystalline samples of the optimally composition-controlled compound  $\text{Au}_{64.0}\text{Ge}_{22.0}\text{Yb}_{14.0}$  were synthesized, and their structures were characterized by powder X-ray diffraction using Cu  $K\alpha$ -radiation. Details of the sample preparation and X-ray diffraction analysis experiments were described in Refs. 3 and 1, respectively.

Figure 1 shows a powder X-ray diffraction pattern of AGY(I), indicating the body-centered cubic structure (space group  $Im\bar{3}$ ) with a lattice parameter  $a = 1.4724(2)$  nm. The Rietveld analysis successfully converged with  $R$ -factors,  $R_{\text{wp}} = 5.41\%$ ,  $R_{\text{I}} = 0.95\%$ , and  $R_{\text{F}} = 0.59\%$  (for the structure parameters, see Table I), assuming that the cluster center is occupied by an orientationally disordered tetrahedron.<sup>4</sup> This suggests that the alloy has a similar structure to the Tsai-type 1/1 AAY AC. This structure model contains 9 crystallographic sites and includes 174.1 atoms in total in a unit cell, which corresponds to the chemical



**Fig. 1.** (Color online) Powder X-ray diffraction pattern of  $\text{Au}_{64.0}\text{Ge}_{22.0}\text{Yb}_{14.0}$  [AGY(I)]. From top to bottom: calculated intensity, measured intensity, peak position, and difference between calculation and measurement.

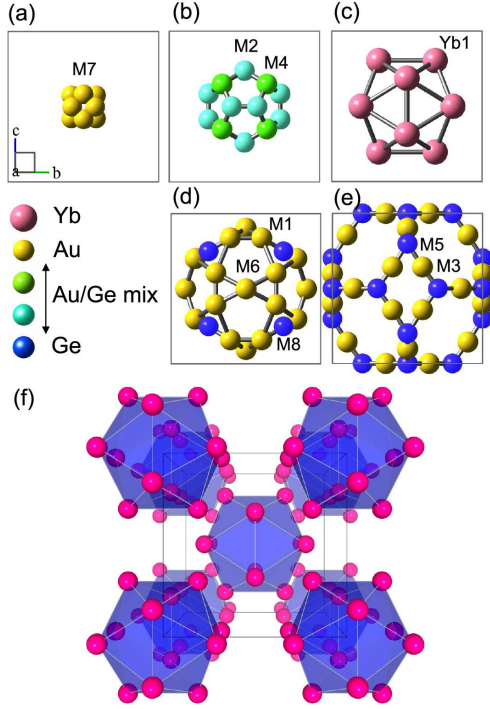
composition  $\text{Au}_{65.3}\text{Ge}_{20.9}\text{Yb}_{13.8}$ . Note that this composition is compatible with the nominal composition  $\text{Au}_{64.0}\text{Ge}_{22.0}\text{Yb}_{14.0}$ .

Figure 2 shows the structure model for the AGY(I) AC. As shown in Fig. 2(a), the cluster center (M7 site) is occupied by Au atoms with an occupancy of 26.9%. The complicated shape of the cluster center, in which 4 atoms in total are ideally included, indicates an average of variously oriented tetrahedrons. The second shell [Fig. 2(b)] is a dodecahedron, in which there are Au/Ge mixed sites named M2 and M4 sites. The third shell [Fig. 2(c)] is an icosahedron, in which Yb ions exclusively occupy the Yb1 site. The icosahedron is surrounded by an icosidodecahedron [Fig. 2(d)] in which the M1 and M6 sites are almost occupied by Au atoms and the M8 site is occupied by Ge with an occupancy of 95%. These shells, i.e., the dodecahedron, icosahedron, and icosidodecahedron compose the so-called Tsai-type cluster. Finally, Tsai-type clusters are embedded in the cage composed of M3 and M5 [Fig. 2(e)]. The periodic arrangement of this cage

\*E-mail: deguchi@edu3.phys.nagoya-u.ac.jp

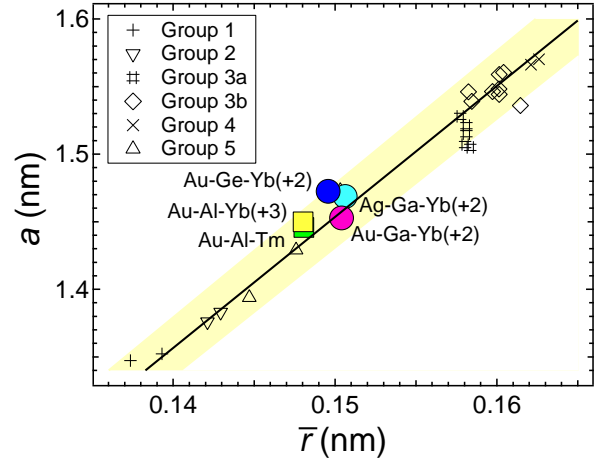
**Table I.** Parameters in the structure model of AGY(I) 1/1 cubic AC. Occupancies of sites M7 and M8 are 26.9% and 95%, respectively. Note that the  $B$ -factor is proportional to the atomic displacement parameter  $U_{\text{eq}} = B/(8\pi^2)$ .

Site	Set	Atom	$x$	$y$	$z$	$B$ ( $\text{\AA}^2$ )
M1	48h	Au	0.33941(8)	0.2014(1)	0.10469(8)	0.39(3)
M2	24g	0.414Au + 0.586Ge	0	0.2381(3)	0.0850(2)	0.71(9)
M3	24g	Au	0	0.5986(2)	0.6431(1)	0.20(4)
M4	16f	0.78Au + 0.22Ge	0.1489(2)	—	—	1.4(1)
M5	12e	0.070Au + 0.930Ge	0.2012(4)	0	1/2	0.4(1)
M6	12d	Au	0.4042(2)	0	0	0.49(7)
M7	24g	0.269Au	0	0.082(1)	0.076(1)	5.9(5)
M8	8c	0.95Ge	1/4	1/4	1/4	3.0(4)
Yb1	24g	Yb	0	0.1867(2)	0.3046(2)	0.10(4)

**Fig. 2.** (Color online) Concentric shell structure of Tsai-type cluster in the AGY(I) AC. A square frame denotes a unit cell. (a) Orientationally disordered tetrahedron composed of Au atoms at M7 site. (b) Second shell of dodecahedron composed of mixed Au/Ge atoms at M2 and M4 sites. (c) Third shell of icosahedron composed of Yb atom (Yb1 site). (d) Fourth shell of icosidodecahedron composed of Au atoms (M1 and M6 sites) and Ge atoms (M8 site). (e) Fifth shell of triacontahedron composed of Au atoms (M3 site) and mainly of Ge atoms (M5 site). (f) Body-centered cubic arrangement of Yb icosahedron in the projection along the [001] direction.

forms a body-centered cubic (bcc) structure, as shown in Fig. 2(f). A characteristic feature of this model is a chemical ordering of Au and Ge. These structural properties of AGY(I) AC are very similar to those of Au-Al-Yb AC.

The valence electron concentration  $e/a$  and the Fermi wave vector  $k_F$  are calculated to be 1.80 and  $1.17 \text{ nm}^{-1}$ ,

**Fig. 3.** (Color online) Linear relationship between lattice parameter  $a$  and average atomic radius  $\bar{r}$  of Tsai-type ACs. Group 1: Cu-Al-Sc and Cu-Ga-Sc. Group 2: Zn-Sc and Zn-Cu-Sc. Group 3a: Ag-In- $R$  ( $R$  = rare earth) and Au-In-Ca, Group 3b: Ag-In- $R$ , Cd-Y, and Cd- $R$ . Group 4: Cd-Ca and Cd-Yb. Group 5: Pd-Al-Sc, Zn-Yb, and Au-Ga-Ca. See Ref. 1 and references therein.

respectively, by assuming valences of Au: 1, Ge: 4, and Yb: 2, where the divalent Yb was deduced from the non-magnetic properties of the AGY(I) AC.<sup>3</sup> From a residual resistivity  $\rho(0) = 150 \mu\Omega\text{cm}$ , the mean free path is evaluated to be 0.59 nm. Note that this value is close to the intercluster distance.<sup>3</sup> This suggests that the large residual resistivity, a common feature of Tsai-type QCs and ACs, would mainly originate from an orientationally disordered tetrahedron because the M7 site has a large  $B$ -factor that is proportional to the atomic displacement parameter,  $U_{\text{eq}} = B/(8\pi^2)$ .

The  $e/a$  values of the isostructural materials are summarized in Table II.<sup>1,3,5</sup> Typical  $e/a$  values for the Tsai-type QCs and ACs are between 1.95 to 2.15. The AGY(I) AC may also be interpreted as belonging to the Hume-Rothery phase, although the  $e/a$  value ( $\simeq 1.80$ ) of the present system is slightly smaller than those of the other

**Table II.** Summary of Yb-based Tsai-type 1/1 cubic ACs. Yb valence, valence electron concentration  $e/a$ , lattice parameter  $a$ , and average atomic radius  $\bar{r}$ .

Alloys	Yb	$e/a$	$a$ (nm)	$\bar{r}$ (nm)
Au <sub>64</sub> Ge <sub>22</sub> Yb <sub>14</sub>	+2	1.80	1.4724(2)	0.1496
Ag <sub>47</sub> Ga <sub>38</sub> Yb <sub>15</sub>	+2	1.91	1.4687(1)	0.1506
Au <sub>44</sub> Ga <sub>41</sub> Yb <sub>15</sub>	+2	1.97	1.4527(1)	0.1504
Au <sub>51</sub> Al <sub>35</sub> Yb <sub>14</sub>	+3	1.98	1.4500(2)	0.1480

ACs.

The values of the lattice parameter  $a$  and average atomic radius  $\bar{r}$  are also listed in Table II. Here,  $\bar{r}$  was calculated from the radii of divalent Yb (0.194 nm) and trivalent Yb (0.174 nm).<sup>6</sup> In Fig. 3,  $\bar{r}$  is plotted as a function of  $a$  for isostructural Tsai-type ACs. We observe a linear relationship between them. This implies that the Yb valence (therefore, magnetism) is determined by the relationship between  $\bar{r}$  and  $a$ .

## Acknowledgments

This work was partially supported by Grants-in-Aid for Scientific Research from JSPS, KAKENHI (Nos. 24654102, 25610094, and 26610100). K.D. also thanks the Yamada Science Foundation for financial support.

- 1) T. Ishimasa, Y. Tanaka, and S. Kashimoto: *Philos. Mag.* **91** (2011) 4218.
- 2) K. Deguchi, S. Matsukawa, N. K. Sato, T. Hattori, K. Ishida, H. Takakura, and T. Ishimasa: *Nat. Mater.* **11** (2012) 1013.
- 3) K. Deguchi, M. Nakayama, S. Matsukawa, K. Imura, K. Tanaka, T. Ishimasa, and N. K. Sato: *J. Phys. Soc. Jpn.* **84** (2015) 023705.
- 4) Q. Lin and J. D. Corbett: *Inorg. Chem.* **49** (2010) 4570.
- 5) S. Matsukawa, K. Tanaka, M. Nakayama, K. Deguchi, K. Imura, H. Takakura, S. Kashimoto, T. Ishimasa, and N. K. Sato: *J. Phys. Soc. Jpn.* **83** (2014) 034705.
- 6) W. B. Pearson: *The Crystal Chemistry and Physics of Metals and Alloys* (Wiley, New York, 1972).