Charge compressibility and quantum magnetic phase transition in MoS_2

Habib Rostami and Reza Asgari*

School of Physics, Institute for Research in Fundamental Sciences (IPM), Tehran 19395-5531, Iran

(Dated: March 24, 2022)

We investigate the ground-state properties of monolayer MoS_2 incorporating the Coulomb interaction together with a short-range intervalley interaction between charged particles between two valleys within the Hartree-Fock approximation. We consider four variables as independent parameters, namely homogeneous charge (electron or hole) density, averaged dielectric constant, spin degree of freedom and finally the Hubbard repulsion coefficient which originates mostly from 4d orbits of Mo atoms. We find the electronic charge compressibility within the mean-field approximation and show that non-monotonic behavior of the compressibility as a function of carrier density which is rather different from those of the two-dimensional electron gas. We also explore a paramagnetic-toferromagnetic quantum phase transition for the wide range of the electron density in the parameter space.

PACS numbers: 73.63.-b, 73.22.-f, 64.70.Tg

I. INTRODUCTION

Developments in the techniques of molecular beam epitaxy and chemical vapor deposition have allowed the fabrication of semiconductor structures in which the carriers can form a low-density fluid moving in low dimensionality [1]. Many of the electron-electron interaction effects become increasingly important as carrier density or dimensionality is reduced and the homogeneous electron gas where an assembly of fermions interacting via the Coulomb interaction and moving in a uniform neutralizing background provides a primitive model for their study [2].

Observation of elegant physical phenomena in lowdimensional systems has enticed scientists to actively explore possibilities of other two dimensional (2D) materials with outstanding characteristics. In this regard, monolayer MoS_2 , belonging to the family of layered transition metal dichalcogenides, has been synthesized recently through mechanically cleaving bulk MoS_2 , a layered material studied since the 1960s and which is held together by weak van der Waals interaction. Just like graphene, MoS_2 atoms are arranged hexagonally and it exhibits novel correlated electronic phenomena ranging from insulator to superconductor and is still flat enough to confine electrons so that charge flows quickly leading to a relatively high mobility that is promised by electronic and optical properties [3].

Monolayer MoS₂ has recently attracted great interest because of its potential applications in 2D nanodevices [4, 5], owing to structural stability and the lack of dangling bonds [6]. Monolayer MoS₂ is a direct gap semiconductor with an optical bandgap of 1.8 eV [4], and can be easily synthesized by using Scotch tape or lithiumbased intercalation [4–7]. The mobility of monolayer MoS₂ can be at least 217 cm²V⁻¹s⁻¹ at room temperature using hafnium oxide as a high- κ gate dielectric, and the monolayer MoS_2 transistor shows room temperature current on/off ratios of 10^8 and ultralow standby power dissipation [4]. Recently, the MoS_2 nanoribbons have been obtained by using the electrochemical method [8]. The experimental achievements triggered the theoretical interest in the physical and chemical properties of monolayer MoS_2 nanostructures which revealed the origins of the observed electrical, optical, mechanical, and magnetic properties, and guided the design of novel MoS_2 based devices.

Thermodynamic quantities such as the electronic compressibility, the physical observable quantity most directly related to the energy that measures the stiffness of the system against changes in the density of electrons, are a very powerful probe of exchange and correlation effects in interacting many electron systems since they are intimately linked with the equation of state [9]. In an ordinary 2D electron gas, corrections to the compressibility due to the correlation effects omitted in Hartree-Fock (HF) approximations are relatively small. Ilani et al. [10] performed a thermodynamic investigation of the 2D electron system measuring the compressibility. They found that the compressibility of the metallic phase largely follows Hartree-Fock theory and it is spatially homogeneous. Similar results were also reported by Dultz and Jiang [11] for the thermodynamic signature of the metal-insulator transition. Moreover, compressibility measurements of 2D electron gas systems have been carried out [12] and it is found qualitatively that Coulomb interactions affect the compressibility at sufficiently low electron density or in the strong coupling constant region. Recently, the local compressibility of graphene has also been measured [13] by using a scannable single-electron transistor, and theoretically the compressibility was calculated [14].

In recent years, because of the important and novel physical properties found in both theoretical and technological applications, there has been a large number of theoretical and experimental studies on the transport properties of 2D electron systems. Although the basic

^{*} asgari@ipm.ir

mechanism and the existence of a quantum phase transition are still a matter of on-going debate, experiments have amassed a wealth of data on the transport properties of the 2D electron systems in the metallic state. As a function of the interaction strength, which is characterized by the ratio $r_s = (\pi n a_B^2)^{-1/2}$ in which a_B is the Bohr radius of the Coulomb energy to Fermi energy, many novels correlated ground states have been predicted such as a paramagnetic liquid $(r_s < 26)$, a ferromagnetic liquid $(26 < r_s < 35)$ and Wigner crystal $(r_s > 35)$ [15, 16]. A ferromagnetic [17] behavior has also been reported in MoS_2 and it has been related to edges or to the existence of defects [18]. The magnetic properties of MoS₂ nanoribbons indicate that the electron-electron interactions are not negligible. Furthermore, the effect of Coulomb interactions on the low-energy band structure of MoS_2 using an effective two-band model Hamiltonian has been recently studied [19] and the study showed that a large conduction band spin splitting and a spin dependent Fermi velocity are generated due to the Coulomb interaction.

The purpose of this paper is to study the transport properties such as band gap renormalization and charge compressibility of monolayer MoS_2 systems in medium and large charged densities where many-body effects are not strong. In this work, we present calculations of the zero temperature electronic compressibility and the quantum magnetic phase transition of disorder-free monolayer MoS_2 based on a two-band continuum model. We show that the compressibility of monolayer MoS_2 is remarkably different from the two dimensional electron gas and from monolayer graphene. The physical behavior of the compressibility of monolayer MoS_2 is not a monotonic function of the charge (electron or hole) density. To investigate the magnetic phase of the ground-state in the Hartree-Fock approximation, we use the Stoner exchange model in which it is assumed that the system is partially spin polarized. Our numerical results predict that the system with hole charge carriers can easily go to the ferromagnetic phase in contrast to the situation in which the charge carriers are electrons.

The rest of this paper is organized as follows. In the next section we outline our theoretical approach to calculate the ground-state energy of MoS_2 systems within the Hartree-Fock approximation from which the quasiparticle excitations are obtained. The essential ingredients of our theoretical framework are the effective inter- and intra-valley electron-electron interactions which are discussed in Sec. II. Our numerical results for the bandgap renormalization and charge compressibility of both the electron and hole-doped systems are presented in Sec. III. We conclude in Sec. IV with a brief summary of our main results.

 $\mathbf{2}$

coupling of the conduction band, is given by [20]

$$\mathcal{H}_{0} = \sum_{k,\tau s,\gamma\delta} \psi^{\dagger\gamma}_{\mathbf{k},\tau s} \mathcal{H}_{\gamma\delta}(\mathbf{k},\tau s) \psi^{\delta}_{\mathbf{k},\tau s}$$
$$\mathcal{H}(\mathbf{k},\tau s) = \frac{\Delta}{2} \sigma_{z} + \lambda_{soc} \tau s \frac{1-\sigma_{z}}{2} + t_{0} a_{0} \mathbf{k} \cdot \boldsymbol{\sigma}_{\tau}$$
$$+ \frac{\hbar^{2} |\mathbf{k}|^{2}}{4m_{0}} (\alpha + \beta \sigma_{z}) \tag{1}$$

where $a_0 = 0.184$ nm, $\lambda_{soc} = 0.08$ eV, $\Delta = 1.9 eV$, $t_0 = 1.68 eV$, $\alpha = 0.43$, and $\beta = 2.21$. Here γ and δ refer to the conduction and valence bands. The field operators in the Hamiltonian are defined as $\psi^{\dagger}_{\mathbf{k},\tau s} = (a^{\dagger}_{\mathbf{k},\tau s}, b^{\dagger}_{\mathbf{k},\tau s})$ where $a^{\dagger}_{\mathbf{k},\tau s}$ and $b^{\dagger}_{\mathbf{k},\tau s}$ are creation operators in the pseudospin space. To study the effect of electron-electron interactions, we use a model which includes both long range and short range interactions as introduced by Roldan et al [21]. We consider the interaction of quasiparticles by using the leading diagram approximation, which is the exchange interaction. In this sense, the interacting Hamiltonian reads

$$\hat{V}_{long} = \frac{1}{2S} \sum_{\mathbf{q}\neq0,\mathbf{k},\mathbf{k}',\tau s s',\gamma\delta} v_{q} \psi_{\mathbf{k}-\mathbf{q},\tau s}^{\dagger\gamma} \psi_{\mathbf{k}'+\mathbf{q},\tau s'}^{\delta\delta} \psi_{\mathbf{k}',\tau s'}^{\delta} \psi_{\mathbf{k},\tau s'}^{\gamma} \psi_{\mathbf{k},\tau s}^{\gamma} + v_{q} \psi_{\mathbf{k}-\mathbf{q},\tau s}^{\dagger\gamma} \psi_{\mathbf{k}'+\mathbf{q},\bar{\tau} s'}^{\delta\delta} \psi_{\mathbf{k}',\bar{\tau} s'}^{\delta\gamma} \psi_{\mathbf{k},\tau s}^{\delta\gamma}$$

$$\hat{V}_{short} = \frac{1}{2S} \sum_{\mathbf{k}\mathbf{k}'\mathbf{q},\tau s,\gamma\delta} U \psi_{\mathbf{k}-\mathbf{q},\tau s}^{\dagger\gamma} \psi_{\mathbf{k}'+\mathbf{q},\bar{\tau} \bar{s}}^{\dagger\delta} \psi_{\mathbf{k}',\bar{\tau} \bar{s}}^{\delta\gamma} \psi_{\mathbf{k},\tau s}^{\gamma} \qquad (2)$$

where $\bar{s} = -s$ and $\bar{\tau} = -\tau$ indicating the spin and valley indices, respectively.

In order to account for screening and to avoid any divergence within Hartree-Fock theory in systems with long-range interactions, we use a screened Hartree-Fock approach [22] by generalizing an interaction potential including Thomas-Fermi screening

$$v_{\mathbf{q}} = \frac{2\pi e^2}{\epsilon_0(|\mathbf{q}| + \lambda q_{\mathrm{TF}})} \tag{3}$$

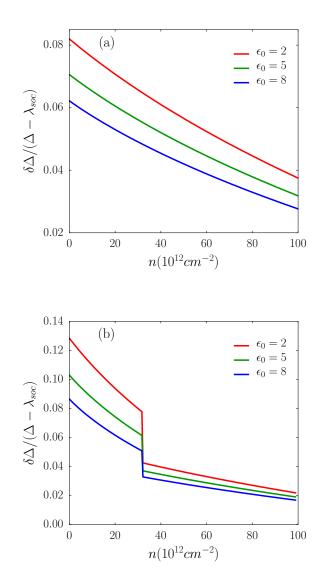
where ϵ_0 is the effective dielectric constant and $q_{\rm TF} = 2\pi e^2 \mathcal{D}(\epsilon_{\rm F})/\epsilon_0$ is Thomas Fermi screening wave vector in which $\mathcal{D}(\epsilon_{\rm F}) = (g/2\pi)(kdk/d\varepsilon)$ is the density of states at the Fermi energy, i.e. $k = k_{\rm F}$. The parameter λ indicates the contribution of the Thomas Fermi screening and changes between zero and unity. Notice that the Thomas Fermi wave vector is much larger than a typical Fermi wave vector due to the large band-energy effective mass that occurs in MoS₂. Here g indicates the degeneracy of each energy level and $U = U_{4d} \times S$ where U_{4d} is the Hubbard repulsion coefficient which originates mostly from 4d orbitals of Mo atoms [21] and $S = 3\sqrt{3}/2a_0^2$ is the unit cell area.

II. THEORY AND METHOD

The two-band single particle Hamiltonian of monolayer MoS₂, neglecting the trigonal warping and the spin-orbit

A. Mean field Hamiltonian

The simplest approach to study an interacting electron gas in jellium model is the mean field Hartree-Fock



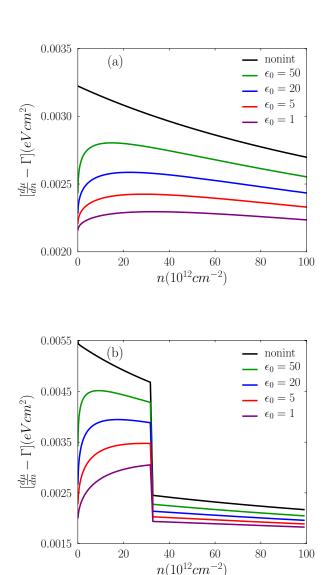


FIG. 1. (color online) Bandgap renormalization as a function of charge carrier density for the electron and hole doped cases for the various dielectric constants. Note that the band gap does not depend on U_{4d} . The band gap renormalization decreases with increasing charge density and becomes smaller for a higher screening case. (b) in the hole doped case, The band gap renormalization shows a discontinuous function of the density associated an energy value equal to $2\lambda_{soc}$.

method, with the Slater determinant wave function minimizing the ground-state energy. In this approach, we approximate the normal-order interaction and it can be described as a neglect of the second variation of quantum fluctuations. The mean field approach provides the correct ground-state energy when the uniform electronic liquid system is pure in the absence of an external field. In this approximation, the second term of the \hat{V}_{long} vanishes. Therefore, the intravalley (long-range) and intervalley (short-range) interacting mean field Hamiltonian

FIG. 2. (color online) Inverse thermodynamic density of states, $\partial \mu / \partial n$ with respect to $\Gamma = 3\sqrt{3}a_0^2 U_{4d}/80000 \mathring{A}^2$ where μ is the chemical potential for (a) the electron and (b) hole doped cases as a function of the charge density for the different values of the dielectric constant. The decrease in $\partial \mu / \partial n$ with density is a consequence of the difference between hyperbolic and parabolic dispersion relation. We see that $\partial \mu / \partial n$ is positive and enhanced by exchange interactions and behaves non-symmetric with respect to the particle-hole exchange. Notice that the charge compressibility behaves non-monotonically at very low electron or hole density.

read

$$\hat{V}_{intra} = \frac{1}{2S} \sum_{\mathbf{q}\neq 0, \mathbf{k}, \mathbf{k}', \tau s s', \gamma \delta} v_q \psi_{\mathbf{k}-\mathbf{q}, \tau s}^{\dagger \gamma} \psi_{\mathbf{k}'+\mathbf{q}, \tau s'}^{\dagger \delta} \psi_{\mathbf{k}', \tau s'}^{\delta} \psi_{\mathbf{k}, \tau s'}^{\gamma} \psi_{\mathbf{k}, \tau s'}^{\gamma}$$
$$\hat{V}_{inter} = \frac{1}{2S} \sum_{\mathbf{k}\mathbf{k}'\mathbf{q}, \tau s, \gamma \delta} U \psi_{\mathbf{k}-\mathbf{q}, \tau s}^{\dagger \gamma} \psi_{\mathbf{k}'+\mathbf{q}, \bar{\tau}\bar{s}}^{\dagger \delta} \psi_{\mathbf{k}', \bar{\tau}\bar{s}}^{\delta} \psi_{\mathbf{k}, \tau s}^{\gamma}$$
(4)

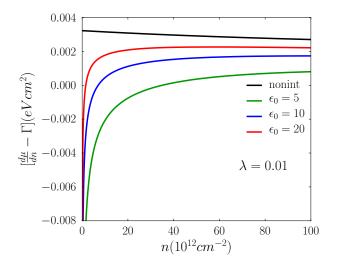


FIG. 3. (color online) Inverse thermodynamic density of states with respect to $\Gamma = 3\sqrt{3}a_0^2 U_{4d}/80000 \text{\AA}^2$ as a function of the electron density where $\lambda = 0.01$. The results are qualitatively the same as the results depicted in Fig. 2.

In unpolarized jellium, on the other hand, the common solution is a paramagnetic state with spin symmetry. In 1962, Overhauser [23] proved that the Hartree-Fock solution of electron gas systems is unstable with respect to spin and charge fluctuations at any density. The global minimum energy state within the Hartree-Fock is a spontaneously broken symmetry state [24].

The band eigenstates on the positive and negative energy bands have their pseudospins either aligned with or opposite to the direction of the momentum [25-27]. Therefore, the mean field Hamiltonian can be simplified as

$$\mathcal{H}_{MF} = \mathcal{H}_{0} - \frac{1}{S} \sum_{\mathbf{k}\mathbf{k}',\tau s,\gamma\delta} \psi^{\dagger\gamma}_{\mathbf{k},\tau s} v_{\mathbf{k}-\mathbf{k}'} \rho_{\gamma\delta}(\mathbf{k}',\tau s) \psi^{\delta}_{\mathbf{k},\tau s} + \frac{U}{S} \sum_{\mathbf{k}\mathbf{k}',\tau s,\gamma} \operatorname{tr}[\rho(\mathbf{k}',\bar{\tau}\bar{s})] \psi^{\dagger\gamma}_{\mathbf{k},\tau s} \psi^{\gamma}_{\mathbf{k},\tau s}$$
(5)

where a density matrix is defined as

$$\rho_{\gamma\delta}(\mathbf{k},\tau s) = \langle \psi_0 | \psi_{\mathbf{k},\tau s}^{\dagger\delta} \psi_{\mathbf{k},\tau s}^{\gamma} | \psi_0 \rangle \tag{6}$$

Therefore, the Hartree-Fock Hamiltonian can be written

 as

$$\{\mathcal{H}_{HF}\}_{\gamma\delta} = \{\mathcal{H}(\mathbf{k},\tau s)\}_{\gamma\delta} - \frac{1}{S}\sum_{\mathbf{k}'} v_{\mathbf{k}-\mathbf{k}'}\{\rho(\mathbf{k}',\tau s)\}_{\gamma\delta} + \frac{U}{S}\sum_{\mathbf{k}'} \operatorname{tr}[\rho(\mathbf{k}',\bar{\tau}\bar{\mathbf{s}})]\delta_{\gamma\delta}$$
(7)

In order to find the density matrix, ρ , we calculate the eigenvalue problem of the single particle Hamiltonian i.e. $\mathcal{H}|\psi\rangle = E|\psi\rangle$. As a result, we have

$$\begin{aligned} |\psi_{\pm}\rangle &= \frac{1}{\sqrt{(t_0 a_0)^2 k^2 + D_{\pm}^2}} \begin{pmatrix} -(t_0 a_0) \tau k e^{-i\tau\phi} \text{sign}(D_{\pm}) \\ |D\pm| \end{pmatrix} \\ D_{\pm} &= \frac{\Delta}{2} + \frac{\hbar^2 k^2}{4m_0} (\alpha + \beta) - E_{\pm} \\ E_{\pm} &= \pm \sqrt{(\frac{\Delta - \lambda_{soc} \tau s}{2} + \frac{\hbar^2 k^2}{4m_0} \beta)^2 + (t_0 a_0)^2 k^2} \\ &+ \frac{1}{2} \lambda_{soc} \tau s + \frac{\hbar^2 k^2}{4m_0} \alpha \end{aligned}$$
(8)

The space in which the Hamiltonian is diagonalized is based on electron (c_k) and hole (v_k) operators and $(c_{k,\tau s}^{\dagger}, v_{k,\tau s}^{\dagger}) = (a_{k,\tau s}^{\dagger}, b_{k,\tau s}^{\dagger})\mathcal{U}$ where \mathcal{U} is a unitary matrix which diagonalize the single particle Hamiltonian given by $\mathcal{U} = (|\psi_+\rangle, |\psi_-\rangle)$. We thus have

$$a_{k,\tau s} = \frac{-(t_0 a_0)\tau k e^{-i\tau\phi}}{\sqrt{(t_0 a_0)^2 k^2 + D_{\pm}^2}} (\operatorname{sign}(D_+)c_{k,\tau s} + \operatorname{sign}(D_-)v_{k,\tau s})$$
$$b_{k,\tau s} = \frac{1}{\sqrt{(t_0 a_0)^2 k^2 + D_{\pm}^2}} (|D_+|c_{k,\tau s} + |D_-|v_{k,\tau s}) \tag{9}$$

Using the above relations together with $\langle \psi_0 | c_{k,\tau s}^{\dagger} c_{k,\tau s} | \psi_0 \rangle = n_{k,\tau s}^c$, $\langle \psi_0 | v_{k,\tau s}^{\dagger} v_{k,\tau s} | \psi_0 \rangle = n_{k,\tau s}^v$ and $\langle \psi_0 | c_{k,\tau s}^{\dagger} v_{k,\tau s} | \psi_0 \rangle = \langle \psi_0 | v_{k,\tau s}^{\dagger} c_{k,\tau s} | \psi_0 \rangle = 0$, it would be easy to find the density matrix as

$$\rho_{aa}(k,\tau s) = (t_0 a_0)^2 k^2 \left[\frac{n_{k,\tau s}^c}{(t_0 a_0)^2 k^2 + D_+^2} + \frac{n_{k,\tau s}^o}{(t_0 a_0)^2 k^2 + D_-^2} \right]
\rho_{bb}(k,\tau s) = \frac{D_+^2 n_{k,\tau s}^c}{(t_0 a_0)^2 k^2 + D_+^2} + \frac{D_-^2 n_{k,\tau s}^o}{(t_0 a_0)^2 k^2 + D_-^2}
\rho_{ab}(k,\tau s) = \rho_{ba}^*(k,\tau s) = -(t_0 a_0)\tau k e^{-i\tau\phi} \left[\frac{D_+ n_{k,\tau s}^c}{(t_0 a_0)^2 k^2 + D_+^2} + \frac{D_- n_{k,\tau s}^o}{(t_0 a_0)^2 k^2 + D_-^2} \right]$$

$$(10)$$

Consequently, the mean field Hamiltonian can be written as

$$\mathcal{H}_{HF} = B_0^{\tau s}(\mathbf{k})\sigma_0 + \mathbf{B}^{\tau s}(\mathbf{k}) \cdot \boldsymbol{\sigma}_{\tau}$$
(11)

where

$$B_{0}^{\tau s}(\mathbf{k}) = \frac{1}{2}\lambda_{soc}\tau s + \frac{\hbar^{2}k^{2}}{4m_{0}}\alpha - \frac{1}{2}\int \frac{d^{2}k'}{(2\pi)^{2}}v_{\mathbf{k}-\mathbf{k}'}\{n_{k',\tau s}^{c} + n_{k',\tau s}^{v}\} + U\int \frac{d^{2}k'}{(2\pi)^{2}}\{n_{k'\bar{\tau}\bar{s}}^{c} + n_{k'\bar{\tau}\bar{s}}^{v}\}$$

$$B_{z}^{\tau s}(\mathbf{k}) = \frac{\Delta - \lambda_{soc}\tau s}{2} + \frac{\hbar^{2}k^{2}}{4m_{0}}\beta - \frac{1}{2}\int \frac{d^{2}k'}{(2\pi)^{2}}v_{\mathbf{k}-\mathbf{k}'}\{\frac{(t_{0}a_{0})^{2}k'^{2} - D_{+}^{2}}{(t_{0}a_{0})^{2}k'_{-}} + D_{+}^{2}n_{k',\tau s}^{c} + \frac{(t_{0}a_{0})^{2}k'^{2} - D_{-}^{2}}{(t_{0}a_{0})^{2}k'^{2} + D_{-}^{2}}n_{k',\tau s}^{v}\}$$

$$B_{x}^{\tau s}(\mathbf{k}) - iB_{y}^{\tau s}(\mathbf{k}) = (t_{0}a_{0})\tau k e^{-i\tau\phi} + \int_{0}^{k_{\mathrm{F}}}\int_{0}^{2\pi}\frac{k'dk'd\phi'}{(2\pi)^{2}}v_{k-k'}\frac{(t_{0}a_{0})\tau k'D_{+}}{(t_{0}a_{0})^{2}k'^{2} + D_{+}^{2}}e^{-i\tau\phi'}$$

$$+ \int_{0}^{k_{c}}\int_{0}^{2\pi}\frac{k'dk'd\phi'}{(2\pi)^{2}}v_{k-k'}\frac{(t_{0}a_{0})\tau k'D_{-}}{(t_{0}a_{0})^{2}k'^{2} + D_{-}^{2}}e^{-i\tau\phi'}$$

$$(12)$$

here $n_{k,\tau s}^{c,v} = \Theta(\varepsilon_{\rm F} - \varepsilon_{k,\tau s}^{c,v})$ is the Fermi distribution function at zero temperature. The Hamiltonian, which is main equation in the present work, consists of a momentum dependent pseudospin effective magnetic field that acts in the direction of momentum **k**. It must be noted that instead of performing a self-consistent procedure to find the particle distribution function we use its noninteracting expression.

B. Ground-state of the electron doped system

In order to calculate the ground-state energy within the Hartree-Fock approximation, we do need to evaluate $k_{\rm Fs}$ which is the Fermi wave vector of two spin components at each valley where they are the same, $k_{\rm Fs} = k_{\rm F}(1 + s\zeta)^{1/2}$, for the electron doped case however they differ from each other for a hole doped case. The Fermi wave vector given by $k_{\rm F} = \sqrt{4\pi n/g}$ where gstands for the degeneracy of the band structure which is equal to 4 for the electron-doped and highly hole doped cases while in the low hole doping it is equal to 2. At zero temperature and in the electron doped case, the set of Eq. (12) can be simplified as

$$B_{0}^{\tau s}(\mathbf{k}) = \frac{1}{2}\lambda_{soc}\tau s + \frac{\hbar^{2}k^{2}}{4m_{0}}\alpha - \frac{1}{2}\int_{0}^{k_{\mathrm{Fs}}}\int_{0}^{2\pi}\frac{k'dk'd\phi'}{(2\pi)^{2}}v_{\mathbf{k}-\mathbf{k}'} + \frac{U}{4\pi}k_{\mathrm{Fs}}^{2}$$

$$B_{z}^{\tau s}(\mathbf{k}) = \frac{\Delta - \lambda_{soc}\tau s}{2} + \frac{\hbar^{2}k^{2}}{4m_{0}}\beta - \frac{1}{2}\int_{0}^{k_{\mathrm{Fs}}}\int_{0}^{2\pi}\frac{k'dk'd\phi'}{(2\pi)^{2}}v_{\mathbf{k}-\mathbf{k}'}\frac{(t_{0}a_{0})^{2}k'^{2} - D_{+}^{2}}{(t_{0}a_{0})^{2}k'^{2} + D_{+}^{2}} - \frac{1}{2}\int_{0}^{k_{c}}\int_{0}^{2\pi}\frac{k'dk'd\phi'}{(2\pi)^{2}}v_{\mathbf{k}-\mathbf{k}'}\frac{(t_{0}a_{0})^{2}k'^{2} - D_{-}^{2}}{(t_{0}a_{0})^{2}k'^{2} + D_{+}^{2}} - \frac{1}{2}\int_{0}^{k_{c}}\int_{0}^{2\pi}\frac{k'dk'd\phi'}{(2\pi)^{2}}v_{\mathbf{k}-\mathbf{k}'}\frac{(t_{0}a_{0})^{2}k'^{2} - D_{-}^{2}}{(t_{0}a_{0})^{2}k'^{2} + D_{+}^{2}} - \frac{1}{2}\int_{0}^{k_{c}}\int_{0}^{2\pi}\frac{k'dk'd\phi'}{(2\pi)^{2}}v_{\mathbf{k}-\mathbf{k}'}\frac{(t_{0}a_{0})k'D_{+}}{(t_{0}a_{0})^{2}k'^{2} + D_{+}^{2}} - \frac{1}{2}\int_{0}^{k_{c}}\int_{0}^{2\pi}\frac{k'dk'd\phi'}{(2\pi)^{2}}v_{\mathbf{k}-\mathbf{k}'}\frac{(t_{0}a_{0})k'D_{+}}{(t_{0}a_{0})^{2}k'^{2} + D_{+}^{2}} - \frac{1}{2}\int_{0}^{k_{c}}\int_{0}^{2\pi}\frac{k'dk'd\phi'}{(2\pi)^{2}}v_{\mathbf{k}-\mathbf{k}'}\frac{(t_{0}a_{0})k'D_{-}}{(t_{0}a_{0})^{2}k'^{2} + D_{+}^{2}} - \frac{1}{2}\int_{0}^{k_{c}}\int_{0}^{2\pi}\frac{k'dk'd\phi'}{(2\pi)^{2}}v_{\mathbf{k}-\mathbf{k}'}\frac{(t_{0}a_{0})k'D_{-}}{(t_{0}a_{0})^{2}k'^{2} + D_{+}^{2}} - \frac{1}{2}\int_{0}^{k_{c}}\int_{0}^{2\pi}\frac{k'dk'd\phi'}{(2\pi)^{2}}v_{\mathbf{k}-\mathbf{k}'}\frac{(t_{0}a_{0})k'D_{-}}{(t_{0}a_{0})^{2}k'^{2} + D_{+}^{2}} - \frac{1}{2}\int_{0}^{k_{c}}\int_{0}^{2\pi}\frac{k'dk'd\phi'}{(2\pi)^{2}}v_{\mathbf{k}-\mathbf{k}'}\frac{(t_{0}a_{0})k'D_{-}}{(t_{0}a_{0})k'D_{+}} - \frac{1}{2}\int_{0}^{k_{c}}\int_{0}^{2\pi}\frac{k'dk'd\phi'}{(2\pi)^{2}}v_{\mathbf{k}-\mathbf{k}'}\frac{(t_{0}a_{0})k'D_{-}}{(t_{0}a_{0})k'D_{+}} - \frac{1}{2}\int_{0}^{k_{c}}\frac{k'dk'd\phi'}{(2\pi)^{2}}v_{\mathbf{k}-\mathbf{k}'}\frac{(t_{0}a_{0})k'D_{-}}{(t_{0}a_{0})k'D_{-}} - \frac{1}{2}\int_{0}^{k_{c}}\frac{k'dk'd\phi'}{(2\pi)^{2}}v_{\mathbf{k}-\mathbf{k}'}\frac{(t_{0}a_{0})k'D_{-}}{(t_{0}a_{0})k'D_{+}}} - \frac{1}{2}\int_{0}^{k_{c}}\frac{k'dk'd\phi'}{(2\pi)^{2}}v_{\mathbf{k}-\mathbf{k}'}\frac{(t_{0}a_{0})k'D_{-}}{(t_{0}a_{0})k'D_{-}}} - \frac{1}{2}\int_{0}^{k_{c}}\frac{k'dk'd\phi'}{(2\pi)^{2}}v_{\mathbf{k}-\mathbf{k}'}\frac{(t_{0}a_{0})k'D_{-}}{(t_{0}a_{0})k'D_{-}}} - \frac{1}{2}\int_{0}^{k_{c}}\frac{k'dk'd\phi'}{(2\pi)^{2}}v_{\mathbf{k}-\mathbf{k}'}\frac{(t_{0}a_{0})k'D_{-}}\frac{(t_{0}a_{0})k'D_{-}}{(t_{0}a_{0})k'D_{-}}} - \frac{1}{$$

Here k_c indicates the ultraviolet cutoff for values larger than the low-energy Hamiltonian is no longer valid and a typical value of the k_c is $1/a_0$, although we set $k_c =$ $0.5/a_0$ to be more precise based on the comparison between the electron dispersion relation calculated by the Hamiltonian, Eq. (1), and those results obtained by *ab initio* band structure [28]. Notice that we ignore two infinite terms, namely $I_1 = \int_0^{k_c} \{kdk\}$ and $I_2 =$ $\int_0^{k_c} \int_0^{2\pi} \{v_{k-k'}kdkd\phi\}$ in the B_0 term which they actually originate from the integration over the whole valence bands per each spin component. It should be noted that similar simplification has been done in the case of graphene in Ref. [26]. Moreover, the integration over B_0 yields

$$\int_{0}^{k_{\rm Fs}} B_{0}^{\tau s}(k) k dk = \frac{1}{4} \lambda_{soc} \tau s k_{\rm Fs}^{2} + \frac{\hbar^{2} \alpha}{16m_{0}} k_{\rm Fs}^{4} + \frac{U}{8\pi} k_{\rm Fs}^{2} k_{\rm Fs}^{2} - \frac{1}{2} \int_{0}^{k_{\rm Fs}} \int_{0}^{k_{\rm Fs}} \int_{0}^{2\pi} \frac{k dk k' dk' d\phi'}{(2\pi)^{2}} v_{\mathbf{k}-\mathbf{k}'}$$
(14)

Here, we would like to obtain analytical expressions for physical quantities when the bare Coulomb interaction is considered. To do so, we first expand the bare Coulomb interaction as

$$v_{k-k'} = \frac{2\pi e^2}{\epsilon_0 k_{\rm F}} \sum_{m=-\infty}^{\infty} \bar{V}_m(x, x') e^{-im(\phi - \phi')}$$
(15)

where $k = xk_{\rm F}$ and $k' = x'k_{\rm F}$. After straightforward calculations, the set of Eq. (13) for $\tau = +$ simplifies as

$$B_{0}^{+s}(\mathbf{k}) = \frac{1}{2}\lambda s + \frac{\hbar^{2}k^{2}}{4m_{0}}\alpha - \frac{e^{2}k_{\mathrm{F}}}{\pi\epsilon_{0}}I_{0} + \frac{U}{4\pi}k_{\mathrm{F}}^{2}$$
$$B_{z}^{+s}(\mathbf{k}) = \frac{\Delta - \lambda s}{2} + \frac{\hbar^{2}k^{2}}{4m_{0}}\beta + \frac{e^{2}k_{\mathrm{F}}}{\pi\epsilon_{0}}I_{z}$$
$$[B_{x}^{+s}(\mathbf{k}) - iB_{y}^{+s}(\mathbf{k})]e^{i\phi} = (t_{0}a_{0})k + \frac{e^{2}k_{\mathrm{F}}}{2\epsilon_{0}}I$$
(16)

where

$$I_{0} = \frac{1}{x} \int_{0}^{x} x' K(\frac{x'^{2}}{x^{2}}) dx' + \int_{x}^{1} K(\frac{x^{2}}{x'^{2}}) dx'$$

$$I_{z} = \frac{\pi}{2} \int_{1}^{\Lambda} x' \frac{\bar{\beta}k_{\mathrm{F}}x'^{2} + \frac{\bar{\Delta}}{k_{\mathrm{F}}}}{\sqrt{(\bar{\beta}k_{\mathrm{F}}x'^{2} + \frac{\bar{\Delta}}{k_{\mathrm{F}}})^{2} + x'^{2}}} \bar{V}_{0}(x, x') dx'$$

$$I = 2 \int_{1}^{\Lambda} x' \frac{x'}{\sqrt{(\bar{\beta}k_{\mathrm{F}}x'^{2} + \frac{\bar{\Delta}}{k_{\mathrm{F}}})^{2} + x'^{2}}} \bar{V}_{1}(x, x') dx' \quad (17)$$

where K(x) is the elliptic integral of the first kind, $\overline{\Delta} = (\Delta - \lambda_{soc}s)/(t_0a_0)$ and $\overline{\beta} = \hbar^2\beta/(2m_0t_0a_0)$. It is easy to find analytical expressions for I_0 , I_z and I in terms of the high electron density (x < 1) and for the case where

 $\bar{\beta} = 0$. After implementing the expressions in Eq. (16), the renormalized value of t_0 is given by

$$\frac{\tilde{t}_0}{t_0} - 1 = \gamma_0 = \alpha_{ee} \ln[\frac{\Lambda + \sqrt{\Lambda^2 + (\frac{\Delta}{t_0 a_0 k_{\rm F}})^2}}{1 + \sqrt{1 + (\frac{\Delta}{t_0 a_0 k_{\rm F}})^2}}]$$
(18)

where $\alpha_{ee} = \frac{e^2}{2\epsilon_0 t_0 a_0}$, the band gap renormalization is $\frac{\tilde{\Delta}}{\Delta} - 1 = 2\gamma_0$, the spin-orbit renormalization is $\frac{\tilde{\lambda}_{soc}}{\lambda_{soc}} - 1 = 2\gamma_0$, the effective mass asymmetric is renormalized as $\frac{\tilde{\alpha}}{\alpha} - 1 = \gamma_{\alpha} = -\frac{m_0 e^2}{2\epsilon_0 \hbar^2} \frac{1 - \delta_{k_F,0}}{k_F}$ and finally the renormalized β can be calculated as $\frac{\tilde{\beta}}{\beta} - 1 = \gamma_{\beta} = \alpha_{ee} \frac{m_0 a_0^2 t_0^2}{\hbar^2 \Delta} [\sqrt{1 + (\frac{\Delta}{t_0 a_0 k_c})^2} - \sqrt{1 + (\frac{\Delta}{t_0 a_0 k_F})^2}]$ in the Hartree-Fock approximation. The normalization of the t behaves like graphene's Fermi velocity [26] by considering $\Delta = 0$. Notice that the spin-dependence of γ_0 , γ_{α} and γ_{β} are neglected here. It is worth mentioning that the Fermi wavevector dependence of the $\tilde{\alpha}$ is similar to that result of the effective mass in 2D electron gas systems [29] in the Hartree-Fock approximation.

C. Ground-state of the hole doped system

In a similar way, corresponding relations in the holedoped case can be found as

$$B_{0}^{\tau s}(\mathbf{k}) = \frac{1}{2}\lambda_{soc}\tau s + \frac{\hbar^{2}k^{2}}{4m_{0}}\alpha + \frac{1}{2}\int_{0}^{k_{Fs}}\int_{0}^{2\pi}\frac{k'dk'd\phi'}{(2\pi)^{2}}v_{\mathbf{k}-\mathbf{k}'} - \frac{U}{4\pi}k_{Fs}^{2}$$

$$B_{z}^{\tau s}(\mathbf{k}) = \frac{\Delta - \lambda_{soc}\tau s}{2} + \frac{\hbar^{2}k^{2}}{4m_{0}}\beta + \frac{1}{2}\int_{0}^{k_{Fs}}\int_{0}^{2\pi}\frac{k'dk'd\phi'}{(2\pi)^{2}}v_{\mathbf{k}-\mathbf{k}'}\frac{(t_{0}a_{0})^{2}k'^{2} - D_{-}^{2}}{(t_{0}a_{0})^{2}k'^{2} + D_{-}^{2}} - \frac{1}{2}\int_{0}^{k_{c}}\int_{0}^{2\pi}\frac{k'dk'd\phi'}{(2\pi)^{2}}v_{\mathbf{k}-\mathbf{k}'}\frac{(t_{0}a_{0})^{2}k'^{2} - D_{-}^{2}}{(t_{0}a_{0})^{2}k'^{2} + D_{-}^{2}} - \frac{1}{2}\int_{0}^{k_{c}}\int_{0}^{2\pi}\frac{k'dk'd\phi'}{(2\pi)^{2}}v_{\mathbf{k}-\mathbf{k}'}\frac{(t_{0}a_{0})^{2}k'^{2} - D_{-}^{2}}{(t_{0}a_{0})^{2}k'^{2} + D_{-}^{2}} - \frac{1}{2}\int_{0}^{k_{c}}\int_{0}^{2\pi}\frac{k'dk'd\phi'}{(2\pi)^{2}}v_{\mathbf{k}-\mathbf{k}'}\frac{(t_{0}a_{0})k'D_{-}}{(t_{0}a_{0})^{2}k'^{2} + D_{-}^{2}} - \frac{1}{2}\int_{0}^{k_{c}}\int_{0}^{2\pi}\frac{k'dk'd\phi'}{(2\pi)^{2}}v_{\mathbf{k}-\mathbf{k}'}\frac{(t_{0}a_{0})k'D_{-}}{(t_{0}a_{0})k'D_{-}} - \frac{1}{2}\int_{0}^{k_{c}}\frac{k'dk'd\phi'}{(2\pi)^{2}}v_{\mathbf{k}-\mathbf{k}'}\frac{(t_{0}a_{0})k'D_{-}}{(t_{0}a_{0})k'D_{-}} - \frac{1}{2}\int_{0}^{k_{c}}\frac{k'dk'd\phi'}{(2\pi)^{2}}v_{\mathbf{k}-\mathbf{k}'}\frac{(t_{0}a_{0})k'D_{-}}{(t_{0}a_{0})k'D_{-}} - \frac{1}{2}\int_{0}^{k_{c}}\frac{k'dk'd\phi'}{(2\pi)^{2}}v_{\mathbf{k}-\mathbf{k}'}\frac{(t_{0}a_{0})k'D_{-}}{(t_{0}a_{0})k'D_{-}} - \frac{1}{2}\int_{0}^{k_{c}}\frac{k'dk'd\phi'}{(2\pi)^{2}}v_{\mathbf{k}-\mathbf{k}'}\frac{(t_{0}a_{0})k'D_{-}} - \frac{1}{2}\int_{0}^{k_{c}}\frac$$

Notice that here there are two Fermi wave vectors $k_{\rm F1}$ and $k_{\rm F2}$ which can be calculated from $\varepsilon_{k_{\rm F1},++}^v = \varepsilon_{k_{\rm F1},--}^v = \varepsilon_{\rm F}$ and $\varepsilon_{k_{\rm F2},+-}^v = \varepsilon_{k_{\rm F2},-+}^v = \varepsilon_{\rm F}$, respectively, where we have used noninteracting energy dispersion. Note that $k_{\rm F2} = 0$ when the Fermi energy is located in the spin splitting energy range and does not intersect with spin down (up) band around the K(K') point.

D. Ground-state energy and quantum magnetic phase transition

Having calculated $B_0(\mathbf{k})$ and $B_s(\mathbf{k})$, we could evaluate the energy per particle in the conduction and valence bands. The energy dispersion including the effect of electron-electron interaction is $\varepsilon_{k,\tau s}^c = B_0^{\tau s}(\mathbf{k}) + |\mathbf{B}^{\tau s}(\mathbf{k})|$ and $\varepsilon_{k,\tau s}^v = B_0^{\tau s}(\mathbf{k}) - |\mathbf{B}^{\tau s}(\mathbf{k})|$. First of all, we obtain a band gap renormalization (BGR) as a function of the electron density, which is defined as BGR = $(\varepsilon^c - \varepsilon^v)/(\Delta - \lambda_{soc})$ where ε^c and ε^v indicate the conduction and valence band edges, respectively. Notice that $B_0^{\tau s}(\mathbf{k})$ and $\mathbf{B}^{\tau s}(\mathbf{k})$ corresponding to the electron and hole doped cases are calculated using Eqs. (12) and Eq. (14). We calculate the charge compressibility defined by $(n^2 \kappa)^{-1} = \partial \mu / \partial n$ where μ is the chemical potential. The compressibility is a good quantity includes many body effects and can be measured experimentally.

In order to investigate the magnetic phase of the ground state in the Hartree-Fock approximation, we use the Stoner (or Bloch) exchange model in which it is assumed that the system is partially spin polarized. The spin polarization rate and total charge density are $\zeta = (n_{\uparrow} - n_{\downarrow})/n$ and $n = n_{\uparrow} + n_{\downarrow}$, respectively. It should be noted that for the highly doped case, where Fermi energy intersects the spin down (up) band around the K(K') point as well, we have four nondegenerate bands where we should redefine ζ . The total energy per particle, including the kinetic and exchange terms for an electron doped case, reads

$$\varepsilon_{tot}(n,\zeta,\epsilon_0,U) = \frac{E_{\uparrow} + E_{\downarrow}}{N_{\uparrow} + N_{\downarrow}}$$

$$E_s = \sum_{k\tau} \varepsilon_{k\tau s}^c n_{k\tau s}^c = \frac{S}{(2\pi)^2} \sum_{\tau} \int \varepsilon_{k\tau s}^c n_{k\tau s}^c d^2 k$$

$$= \frac{S}{2\pi} \sum_{\tau} \int \varepsilon_{k\tau s}^c n_{k\tau s}^c k dk = \frac{S}{2\pi} \sum_{\tau} \int_0^{k_{\rm Fs}} \varepsilon_{k\tau s}^c k dk$$

$$N_s = \sum_{k\tau} n_{k\tau s}^c = \frac{S}{2\pi} \sum_{\tau} \int n_{k\tau s}^c k dk = \frac{S}{2\pi} k_{\rm Fs}^2 \qquad (20)$$

where the total energy of the occupied state in the valence band is considered as the vacuum energy and we ignore its contribution in the energy per particle. At zero temperature and in the electron-doped case we have

$$\varepsilon_{tot}(n,\zeta,\epsilon_0,U) = \frac{\sum_{\tau s} \int_0^{k_{\rm Fs}} \varepsilon_{k\tau s}^c k dk}{k_{\rm F\uparrow}^2 + k_{\rm F\downarrow}^2}$$
$$= \frac{1}{2k_{\rm F}^2} \sum_{\tau s} \int_0^{k_{\rm Fs}} [|\mathbf{B}^{\tau s}(k)| + B_0^{\tau s}(k)] k dk$$
(21)

Furthermore, for the low hole-doped case one gets

$$\varepsilon_{tot}(n,\zeta,\epsilon_0,U) = -\frac{\sum_{\tau s} \int_0^{k_{\rm Fs}} \varepsilon_{k\tau s}^v k dk}{k_{\rm F\uparrow}^2 + k_{\rm F\downarrow}^2}$$
$$= \frac{1}{2k_{\rm F}^2} \sum_{\tau s} \int_0^{k_{\rm Fs}} \left[|\mathbf{B}^{\tau s}(k)| - B_0^{\tau s}(k) \right] k dk$$
(22)

Finally, since the exchange interaction between itinerant electrons tends to cause a magnetic instability, the critical density [30] in which the paramagnetic-toferromagnetic Bloch phase transition [31] occurs can be obtained by criteria in which $\varepsilon_{tot}(n_{cr}, 1, \epsilon_0, U_{4d}) =$ $\varepsilon_{tot}(n_{cr}, 0, \epsilon_0, U_{4d}).$

Efforts to observe the ferromagnetic phase predicted by Bloch have likewise been frustrated by the difficulty of achieving low values of the charge density. The closest thing to an experimental observation of this transition has come so far from experiments in the 2D electron gas in a high magnetic field. Under appropriate conditions, the magnetic field suppresses not only the kinetic energy, but also the correlation energy. This leaves the exchange energy master of the field leads to a ferromagnetic transition. Here, we show that a magnetic transition occurs much easier in a hole-doped system than in an electrondoped case in the absence of a magnetic field.

III. NUMERICAL RESULTS

We now turn to our main numerical results. The ground-state properties of MoS_2 are completely determined by the total density n, by the intravalley interaction U_{4d} and by the media dielectric constant, ϵ_0 . Here, we set $\lambda = 1$, otherwise we determine its value specifically.

The calculation of μ and of $\partial \mu / \partial n$ is carried out by performing numerically the first and the second derivatives, respectively, of the ground-state energy, which, in turn, are known only numerically from Eqs. (13) and (19).

Fig. 1 shows the BGR for the various dielectric constants as a function of the charge density. The BGR does not depend on U_{4d} . The BGR decreases with increasing charge density and becomes smaller for a higher screening case. It is a smooth and monotonic function in the electron doped system shown in Fig. 1(a). However, in the hole-doped case, Fig. 1(b) we have obtained a discontinuous function of the density associated an energy value equal to the λ_{soc} and the BGR tends to a constant weight increasing the hole density.

In Fig. 2, we report Hartree-Fock theory results in the inverse thermodynamic density of states $\partial \mu / \partial n$ with respect to $3\sqrt{3}a_0^2 U_{4d}/80000 \text{\AA}^2$ as a function of the charge density. The decrease in $\partial \mu / \partial n$ with density is a consequence of the difference between hyperbolic and parabolic dispersion. We see that $\partial \mu / \partial n$ is positive and enhanced by exchange over the density range covered in this plot. Since the compressibility involves only occupied states, its behavior is not symmetric with respect to particlehole exchange. Notice that the charge compressibility behaves non-monotonically at very low electron or hole density. In Refs. [32] and [33] a non-monotonic behavior was also found in a bilayer graphene system within the Hartree-Fock and random-phase-approximation, respectively, and the change in the sign of the inverse thermodynamic density of states predicted in very low density. This non-monotonic behavior of the compressibility as a function of carrier density is rather different from that in conventional 2D electron gas systems in which $\kappa_0/\kappa = 1 - r_s/2.22$ where $\kappa_0 = \pi r_s^4/2$ is the compressibility of the noninteracting system and that in monolayer graphene [14].

We also examine our results by considering a small $\lambda = 0.01$ value in which the Coulomb interaction is much

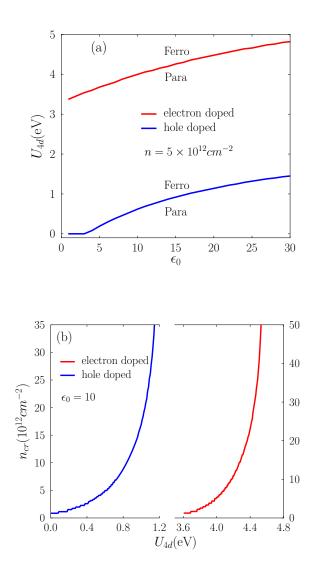


FIG. 4. (color online) Magnetic phase diagram in the parameters space at zero temperature. (a) $n = 5 \times 10^{12} cm^{-2}$ where above (below) each curve the part of the parameter space in which ground state is paramagnetic (ferromagnetic) is indicated. (b) $\epsilon_0 = 10$ where below (above) each curve the part of the parameter space in which the ground state is paramagnetic (ferromagnetic) is indicated.

larger than the screened potential particularly at the long wavelength limit. The inverse thermodynamic density of states with respect to $3\sqrt{3}a_0^2U_{4d}/80000 \text{\AA}^2$ as a function of the electron density is shown in Fig. 3 where $\lambda = 0.01$. The results are qualitatively the same as the results depicted in Fig. 2, however, the value of the physical values are changed quantitatively. We find that the change in the sign of the inverse thermodynamic density of states occurs in a larger density with decreasing λ .

To calculate the magnetic phase transition, we investigate the condition for which $\varepsilon_{tot}(n, 1, \epsilon_0, U_{4d}) = \varepsilon_{tot}(n, 0, \epsilon_0, U_{4d})$ is satisfied by giving the n, U_{4d} and ϵ_0

parameters. It is worth to mention that in a 2D electron gas systems, the Block transition occurs at $r_s \simeq 2.01$ and there is no such transition for a massless graphene system [30]. Figure 3(a) shows the magnetic phase diagram at a given charge density, $n = 5 \times 10^{12} \text{ cm}^{-2}$. From this comparison one arrives at the conclusion that in MoS_2 , the paramagnetic liquid has lower energy for $U_{4d} < 3 \text{eV}$ for the electron doped case, while the ferromagnetic liquid has lower energy for the larger value U_{4d} over a wide range of the dielectric constant. Moreover, the critical value of the charge density in which the phase transition occurs is plotted as a function of the intervallev interaction for both electron and hole cases in Fig. 3(b). The results suggest that the system with the hole charge carrier can easily go to the ferromagnetic phase in contract to a situation in which the charge carrier is the electron. The reason for this discrepancy is that, in the low hole doped case, the density of states is two times smaller than those of the electron doped system, owing to the spin splitting of the valence band. Consequently, the effect of screening is weaker for the holes which leads to a stronger impact of the interaction to induce a ferromagnetic phase for holes. Moreover, the spin-valley coupling of the holes results in a valley ferromagnetism together with a spin polarized magnetic phase. Therefore, the Hartree-Fock calculation predicts a spin valley polarized ground-state for the holes while that of electrons is just spin polarized in monolayer MoS_2 .

It should be mentioned that the Bloch transition, a ferromagnetic ground-state, is not quantitatively accurate in the Hartree-Fock approximation. In order to obtain accurate ground-state energy, and a renormalized Hamiltonian for low-energy excitations theory and to derive the expression for the interaction function in a paramagnetic system, the knowledge of the energy functional appropriate for an infinitesimally polarized electron liquid is needed.

IV. SUMMARY

In conclusion, we have studied the electronic compressibility of monolayer MoS_2 within the Hartree-Fock approximation and have found a behavior that is remarkably different from the two dimensional electron gas and also from the graphene monolayer. We have shown that the inverse compressibility is not a monotonic function of the charge (electron or hole) density and it is due solely to intrinsic electronic interactions. The change in the trend of the inverse compressibility was numerically calculated and the critical value of the charge density depends on the screening procedure that we have used in our model. We have also neglected the trigonal warping term, which might be important at very high densities of holes. In order to investigate the magnetic phase of the ground state in the Hartree-Fock approximation, we use the Stoner exchange model in which it is assumed that the system is partially spin polarized. Our numerical results predict

that the system with hole charge carriers can easily go to the ferromagnetic phase in contrast a situation in which the charge carriers are electrons.

We note that, although the Hartree-Fock method has provided valuable information about the relative stability of the simplest phases of the electronic structure of MoS_2 , we clearly cannot claim to have achieved a com-

- P. Harrison, Quantum Wells, Wires and Dots (Wiley, Chichester, 2002).
- [2] N. H. March, *Electron Correlation in the Solid State* (Imperial College, London, 1999).
- [3] Q. H. Wang, K. Kalantar-Zadeh, A. Kis, J. N. Coleman, and M. S. Strano, Nat. Nanotechnol. 7, 699 (2012).
- [4] K. F. Mak, C. Lee, J. Hone, J. Shan, and T. F. Heinz, Phys. Rev. Lett. **105**, 136805 (2010).
- [5] B. Radisavljevic, A. Radenovic, J. Brivio, V. Giacometti, A. Kis, Nature Nanotechnol. 6, 147 (2011).
- [6] S. Banerjee, W. Richardson, J. Coleman, A. Chatterjee, Electron Dev. Lett. 8, 347 (1987); D. Yang, R. F. Frindt, J. Appl. Phys. 79, 2376 (1996); R. F. Frindt, J. Appl. Phys. 37, 1928 (1966).
- [7] Z. M. Wang, MoS₂, Materials, physics and devices, Springer International Publishing, Switzerland (2014).
- [8] Q. Li, J. T. Newberg, E. Walter, J. Hemminger, R. Penner, Nano Lett. 4, 277 (2004).
- [9] G.F. Giuliani and G. Vignale, *Quantum Theory of the Electron Liquid* (Cambridge University Press, Cambridge, 2005).
- [10] S. Ilani, A. Yacoby, D. Mahalu, and H. Shtrikman, Phys. Rev. Lett. 84, 3133 (2000); S. Ilani, A. Yacoby, D. Mahalu, and H. Shtriktman, Science 292, 1354 (2001).
- [11] S. C. Dultz and H. W. Jiang, Phys. Rev. Lett. 84, 4689 (2000).
- [12] J. P. Eisenstein, L. N. Pfeiffer, and K. W. West, Phys. Rev. B 50, 1760 (1994); I. S. Millard, N. K. Patel, C. L. Foden, E. H. Linfield, M. Y. Simmons, D. A. Ritchie, and M. Pepper, *ibid.* 55, 6715 (1997).
- [13] J. Martin, N. Akerman, G. Ulbricht, T. Lohmann, J. H. Smet, K. von Klitzing, and A. Yacoby, Nat. Phys. 4, 144 (2007).
- [14] R. Asgari, M. M. Vazifeh, M. R. Ramezanali, E. Davoudi, and B. Tanatar, Phys. Rev. B, **77**, 125432 (2008); N. M. R. Peres, F. Guinea, and A. H. Castro Neto, Phys. Rev. B **72**, 174406 (2005); E. H. Hwang, Ben Yu-Kuang Hu, and S. Das Sarma, Phys. Rev. Lett. **99**, 226801 (2007); D. E. Sheehy and J. Schmalian, Phys. Rev. Lett. **99**, 226803 (2007); D.S.L. Abergel, Solid State Communi. **152**, 1383 (2012).
- [15] N. D. Drummond and R. J. Needs, Phys. Rev. B 79, 085414 (2009); Phys. Rev. Lett. 102, 126402 (2009);
 C. Attaccalite, S. Moroni, P. Gori-Giorgi, and G. B. Bachelet, Phys. Rev. Lett. 88, 256601 (2002); B. Tanatar

plete understanding of the magnetic phase diagram of the system. The occurrence of transitions between states of different symmetries indicates that the ground-state energy of the system is a nonanalytic function of parameters, namely homogeneous charge density, the averaged dielectric constant, the spin degree of freedom and finally the Hubbard repulsion coefficient.

and D.M. Ceperley, Phys. Rev. B 39, 5005 (1989).

- [16] R. Asgari, B. Davoudi and M.P. Tosi, Solid State Commun. 131, 301 (2004).
- [17] J. Zhang, J. M. Soon, K. P. Loh, J. Yin, J. Ding, M. B. Sullivian, and P. Wu, Nano Lett. **7**, 2370 (2007); Y. Li, Z. Zhou, S. Zhang, and Z. Chen, J. Am. Chem. Soc. **130**, 16739 (2009); S. Mathew, K. Gopinadhan, T. K. Chan, X. J. Yu, D. Zhan, L. Cao, A. Rusydi, M. B. Breese, S. Dhar, Z. X. Shen et al., Appl. Phys. Lett. **101**, 102103 (2012).
- [18] A. Vojvodic, B. Hinnemann, and J. K. Nrskov, Phys. Rev. B 80, 125416 (2009); C. Ataca, H. Sahin, E. Akturk, and S. Ciraci, J. Phys. Chem. C 115, 3934 (2011).
- [19] Yago Ferreiros, Alberto Cortijo, Phys. Rev. B 90, 195426 (2014).
- [20] H. Rostami, A. G. Moghaddam, and R. Asgari, Phys. Rev. B 88, 085440 (2013).
- [21] R. Roldan, E. Cappelluti, F. Guinea, Phys. Rev. B 88, 054515 (2013).
- [22] J. C. Inkson, J. Phys. C: Solid State Phys., 6, L181 (1973).
- [23] A. W. Overhauser, Phys. Rev. Lett. 3, 414 (1959); Phys. Rev. 128, 1427 (1962).
- [24] Shiwei Zhang, D. M. Ceperley, Phys. Rev. Lett. 100, 236404 (2008); Lucas Baguet, Francis Delyon, Bernard Bernu, Markus Holzmann, Phys. Rev. Lett. 111, 166402 (2013)
- [25] H. Rostami and R. Asgari, Phys. Rev. B 86, 155435 (2012).
- [26] G. Borghi, M. Polini, R. Asgari, and A. H. MacDonaldd, Solid State Commun. 149, 1117 (2009).
- [27] Hongki Min, et al, Phys. Rev. B 77, 041407(R) (2008).
- [28] H. Peelaers and C. G. Van de Walle, Phys. Rev. B 86, 241401(R) (2012).
- [29] R. Asgari, B. Davoudi, M. Polini, G. Giuliany M. P. Tosi and G. Vignale, Phys. Rev. B **71** 045323 (2005).
- [30] A. Qauimzadeh and Reza Asgari, Phys. Rev. B 80, 035429 (2009).
- [31] F. Bloch, Z. Physik 57, 545 (1929).
- [32] S. V. Kusminskiy, J. Nilsson, D. K. Campbell, and A. H. Castro Neto, Phys. Rev. Lett. **100**, 106805 (2008).
- [33] G. Borghi, M. Polini, R. Asgari and A.H. MacDonald, Phys. Rev. B 82, 155403 (2010).