Diverse Chemistry of Stable Hydronitrogens, and Implications for Planetary and Materials Sciences

Guang-Rui Qian^{1,*,#}, Haiyang Niu^{1,*}, Chao-Hao Hu^{2,3}, Artem R. Oganov^{4,5,1,6}, Qingfeng Zeng⁶, Huai-Ying Zhou²

¹Department of Geosciences, Center for Materials by Design, and Institute for Advanced Computational Science, State University of New York, Stony Brook, NY 11794-2100, USA ²Guangxi Key Laboratory of Information Materials, Guilin University of Electronic Technology, Guilin 541004, P. R. China

³School of Materials Science and Engineering, Guilin University of Electronic Technology, Guilin 541004, P. R. China

⁴Skolkovo Institute of Science and Technology, Skolkovo Innovation Center, 3 Nobel St., Moscow 143026, Russia

⁵Moscow Institute of Physics and Technology, 9 Institutskiy lane, Dolgoprudny city, Moscow Region 141700, Russia

⁶International Center for Materials Discovery, School of Materials Science and Engineering, Northwestern Polytechnical University, Xi'an 710072, P.R. China

Abstract

Nitrogen hydrides, e.g., ammonia (NH₃), hydrazine (N₂H₄) and hydrazoic acid (HN₃), are compounds of great fundamental and applied importance. Their high-pressure behavior is important because of their abundance in giant planets and because of the hopes of discovering high-energy-density materials. Here, we have performed a systematic investigation on the structural stability of N-H system in a pressure range up to 800 GPa through evolutionary structure prediction simulations. Surprisingly, we found that high pressure stabilizes a series of previously unreported compounds with peculiar structural and electronic properties, such as the N₄H, N₃H, N₂H and NH phases composed of nitrogen backbones, the N₉H₄ phase containing two dimensional metallic nitrogen planes and novel N₈H, NH₂, N₃H₇, NH₄ and NH₅ molecular phases. Another surprise is that NH₃ becomes thermodynamically unstable above ~460 GPa. We found that high-pressure chemistry is much more diverse than hydrocarbon chemistry at normal conditions, leading to expectations that N-H-O and N-H-O-S systems under pressure are likely to possess richer chemistry than the known organic chemistry. This, in turn, opens a possibility of nitrogen-based life at high pressure. The predicted phase diagram of the N-H system also provides a reference for synthesis of high-energy-density materials.

Introduction

Hydrogen is the most abundant, and nitrogen is the seventh most abundant element in the universe. Giant planets Uranus and Neptune are predominantly made of H, O, C and N. While the behavior of the H-O¹ and C-O² systems under pressure has been investigated in some detail, the N-H system remains largely unexplored. Ammonia (NH₃), as an important compound in many branches of science and technology, was firstly reported to exist by Ramsey³ and Bernal and Mussey⁴ in early 1950s, and further discussed by Stevenson and Bundy⁵.⁶. It is the only stable hydronitrogen at ambient conditions, and exists in a wide range of temperatures and pressures. Recent studies⁵ revealed that ammonia undergoes a series of phase transitions, including ionic disproportionation and return to non-ionic phase at megabar pressures. Ammonia is considered as a major component of the interiors of giant planets such as Uranus and Neptune under extreme pressure (up to 600 GPa) and temperature (2,000~7,000 K)¹¹¹¹¹. What has not been properly explored is the full phase stability in the N-H system, including the possibility of decomposition of ammonia; it may well be that, instead of ammonia, very different molecules with different stoichiometries are actually present in planetary interiors.

All nitrogen hydrides, except ammonia, are metastable at ambient pressure. Due to the substantial energy difference between single and triple nitrogen-nitrogen bonds, nitrogen-rich hydronitrogens are potentially superior high-energy-density materials. However, large-scale synthesis of these materials is still problematic. Having a complete phase diagram for the N-H system is necessary for developing synthetic strategies, but such a phase diagram has not been determined. As a result, there is a fundamental interest in investigating the high-pressure behavior and corresponding structural and stability properties of N-H system in both planetary and condensed-matter physics.

Extensive theoretical^{15–18} and experimental¹⁹ studies revealed exotic compounds appearing under compression, and exhibiting unique structures and properties different from usual compounds -see previous investigations of NaCl¹⁹, MgO¹⁷, BH¹⁶, H-O¹ and Mg-Si-O¹⁸ systems. Considering the dramatically changed nature of nitrogen^{20–22} and the autoionization⁷ found in NH₃, new hydronitrogen compounds are highly expected to be found.

Results

Stoichiometries and structures

Using the evolutionary algorithm USPEX^{15,23-26}, we have carried out structure and stoichiometry

predictions in order to find all stable compounds (and their stability field) in the N-H system (See Methods). Our calculations confirm that ammonia is the only stable hydronitrogen from ambient pressure to 36 GPa. Above 36 GPa, remarkably, a series of previously unknown compounds become stable, as shown in the pressure-composition phase diagram of the N-H system in Figure 1. The detailed convex hulls at 60, 100, 200, 500, and 800 GPa are presented in Figure 2. It needs to be emphasized that by calculating phonon dispersions, all the newly found compounds in this work are dynamically stable in their corresponding thermodynamically stable pressure zone in the phase diagram. Since zero-point energy can be an factor to affect the relative stability of structures, we have done zero-point energy calculations for N₂H, NH, N₃H₇, NH₄ and NH₇, and found out that the phase diagram shown in Fig.1 will not change significantly after considering zero-point energy. Therefore, in this work, the phase diagram of N-H is drawn without considering zero-point energy. We would like to leave more accurate phase diagram investigation of N-H at finite temperatures and with considering zero-point energy for further work. These compounds exhibit unusual compositions, peculiar structures and unique properties.

We can classify these thermodynamically stable hydronitrogens compounds that we found into three types (See Table 1). (i) Infinite-chain polymeric hydronitrogens, including N_4H , N_3H , N_2H and NH, with polymeric chains featuring all-nitrogen backbones. (ii) Two-dimensional (2D) metallic N_9H_4 phase consisting of 2D nitrogen planes and NH_4^+ cations, interestingly, the 2D-nitrogen planes have not been reported in any other nitrogenous compounds before. (iii) Molecular compounds including N_8H , NH_2,N_3H_7 , NH_4 , NH_5 , and of course NH_3 . Here, molecular (or molecular ions) compounds are bonded by hydrogen bonds.

One-dimensional polymeric hydronitrogens

We have found that, except N_9H_4 and N_8H , nitrogen-rich hydronitrogens (N_xH , $x\ge 1$) are more prone to adopt polymeric structures with N-backbones, The N_4H , N_3H and N_2H compounds are predicted to be stable at 51-80 GPa, 42-75 GPa and 60-260 GPa, respectively. The ground state of N_4H has a $Cmc2_1$ structure, containing four zigzag nitrogen chains (N-chains) in the unit cell, with pairs of nearest N-chains linked by hydrogen bonds, see Figure 3(a). Here, we use

[N N N] to represent the monomeric unit in the polymeric chain of N_4H . The delocalized nitrogen-nitrogen bonds run along the zigzag chain, and have the same length of 1.28 Å at 60 GPa. Instead of a zigzag chain, the most stable N_3H structure has space group $P2_1/c$ and is composed of

$$N - N \qquad N = N$$

distorted arm-chair monomers [

], see Figure 3(b). These chains are connected with each other through H-bonds to form a layered structure. The $P2_1/c$ phase of N_2H becomes

thermodynamically stable at ~60 GPa, and its structure consists of two monomers in the unit cell, see Figure 3(c). At 200 GPa, the lengths of single N-N bonds in this polymer are 1.27 and 1.28 Å, and the double N=N bond is slightly shorter (1.24 Å). The small difference hints at a possible bond resonance along the chain. The doubly-bonded nitrogen atoms form weak asymmetric hydrogen bonds with nearby chains. Before the symmetrization of hydrogen bonds occurring at \sim 280 GPa, $P2_1/c$ -N₂H undergoes a spontaneous decomposition at ~260 GPa. All these polymeric structures are metallic as a result of bond resonance and electronic delocalization along the nitrogen backbone.

With the equal ratio of nitrogen and hydrogen, the NH compound is predicted to be stable in a huge pressure range, from 36 GPa to at least 800 GPa. The $P2_1/c$ structure is more stable than the one predicted in the work of Hu & Zhang²⁷. This phase consists of two tetrazene N₄H₄ molecules in the unit cell. At 55 GPa, $P2_1/c$ -NH undergoes a phase transition to an ionic structure with P1 symmetry. As shown in Figure 3(d), the ionic structure is composed of $N_2H_5^+$ cations

arranged in hydrogen bonded layers, alternating with layers of infinite chains [

The unit cell structure contains 6 NH formula units: N₂H₅⁺ group and N4H from the polymeric chain. At \sim 180 GPa, all hydrogen bonds become symmetric and the space group raises to C2. Both P1 and C2 are only nominally ionic, because they are metallic and metals have very efficient screening of ionic interactions by the electron gas. Above ~220 GPa, the ionic NH phases become less stable than an Fdd2 structure which is made of tetragonal spiral chains, as shown in Figure 3(e). Similar square chains have been reported in group VI elements under pressure, e.g. sulfur-II phase 28 and the $I4_1/amd$ phase of oxygen at pressure around 2 TPa 29 . The Fdd2-NH is predicted to be a wide-gap semiconductor (4.8 eV at 400 GPa). In contrast to the strongly localized electrons found in the $I4_1/amd$ -oxygen structure with isolated chains, Fdd2-NH has asymmetric hydrogen bonds between the square chains. Fdd2 transforms to an Fddd structure upon hydrogen bond symmetrization at 460 GPa. For both these orthorhombic phases symmetry

breaking leads to two non-equivalent N-N bond lengths in the chain -e.g. 1.25 and 1.34 Å in *Fddd*-NH at 460 GPa. The different lengths of the N-N bonds come from the distortion of the square spirals, caused by their packing and hydrogen bond pattern. The *Fddd*-NH remains stable up to at least 800 GPa.

Nitrogen hydride with nitrogen planes

Distracting from the polymeric chain structures, we also discovered an exotic stable nitrogen-rich compound N₉H₄. Its structure has *Ccc*² symmetry, and is composed of negatively-charged 2D nitrogen planes and NH₄ cations. *Ccc*²-N₉H₄ was predicted to be thermodynamically stable in a narrow pressure range 50-60 GPa. As shown in Figure 3(f), the 2D nitrogen plane is a loose structure due to the hexagonal star-shaped holes decorated by 18 additional nitrogen atoms. Parallel stacking of the nitrogen planes creates infinite channels in the perpendicular direction, and NH₄ cations are located along these channels. The electrons in the plane are delocalized, as a result this compound is metallic with a flat band crossing the Fermi level. (See more details about properties of N₉H₄ in Supplementary Information)

Molecular hydronitrogens

 N_8H is found to be stable around 50 GPa, and adopts a very unusual molecular structure with four pentazole (N_5H) and six nitrogen (N_2) molecules in the unit cell. (See more details about N_8H structure in Supplementary Information)

Hydrogen-rich hydronitrogens, instead of polymeric structures, have hydrogen-bonded molecular structures. The NH₄ phases, containing a higher hydrogen ratio than NH₃, are found to be thermodynamically stable above \sim 50 GPa, and stable at least up to 800 GPa. At pressures above 50 GPa, NH₄ first adopts a host-guest structure of Pc symmetry with the structural formula (NH₃)₂ H2. Other host-guest structures, adopting $P2_1$, C2/c and I4/m symmetries, have very close enthalpies to this structure below 80 GPa (See more details about these NH₄ structures in Supplementary Information). Accurate fixed composition crystal structure predictions of NH₄ show that above 52 GPa, C2/c structure is located in the global minimum of the energy landscape of NH₄, and other structures with close enthalpies are structural closely with the C2/c structure. In all host-guest structures, H₂ molecules are captured in hydrogen-bonded frameworks formed by NH₃ molecules. In the pressure range 85-142 GPa, the ionic P1-NH₄ phase is more stable than host-guest molecular structures. In the unit cell of this low-symmetry ionic phase, as shown in Figure 4(a), every eighths ammonia molecule reacts with an H₂ molecule to form the NH₄ cation

and H anion. The distance of H anion and the nearest hydrogen of the NH $_4^+$ cation is 1.13 Å at 100 GPa. Above 142 GPa, the ionic phase undergoes a reentrant transition to the same C2/c host-guest structure again, thus returning to structures consisting of neutral NH₃ and H₂ molecules. Hydrogen-bond symmetrization was not observed in all stable NH₄ phases up to 800 GPa.

With the 1:1 ratio of H_2 and NH_3 , several NH_5 phases are also found to be thermodynamically stable or nearly stable around 55-100 GPa. The ionic C2/c phase (See Figure 4(b)) has the lowest enthalpy at pressures below 162 GPa. In the unit cell of C2/c- NH_5 , there are two $[H_3N \cdots H \cdots NH_3]^+$ units and two H^- anions. At pressure above ~162 GPa, C2/c- NH_5 phase transforms into metastable ionic P2 and Ama2 structures, then adopts a $P2_1/c$ structure containing alternating layers of NH_3 and H_2 molecules above ~363 GPa. (See more details about NH_5 high pressure phases in Supplementary Information.)

At about 140 GPa, a previously unreported remarkable compound with the composition N_3H_7 is also found to be thermodynamically stable. For N_3H_7 , we have predicted several thermodynamically stable phases with the structural sequence $P1 \rightarrow C2 \rightarrow P-3m1 \rightarrow P2_1/m-I \rightarrow P2_1/m-II$ upon increasing pressure (See Figure 4(c) for the first three structures). At 140-200 GPa, $P1-N_3H_7$ adopts a stable molecular structure, consisting of one ammonia (NH₃) and one hydrazine (N₂H₄) molecules in the unit cell. At 200 GPa, P1 undergoes a spontaneous molecular-to-ionic transition, resulting in a layered C2 structure. In this process, ammonia and hydrazine molecules react to form the NH₂ (amide) anions and N₂H (hydrazinium) cations, respectively. The N₂H ions are in a parallel arrangement and connected by symmetric H-bonds. At 300-380 GPa, complicated ionic N₃H₇ structure of P-3m1 symmetry becomes stable. As shown in Figure 4(c), in this unique structure, the trigonal unit cell has two neutral ammonia molecules, one N^{3-} anion, one

 $[N_2H_6]^{2+}$ cation and one [[] [] unit (net formula N_4H_9], the red H symbols indicate that such hydrogen atoms are symmetrically hydrogen-bonded and shared with neighbor N_4H_9 units). This is the only structure with bare nitrogen anions observed among the newly

proposed nitrogen hydrides. The nitride anion N³⁻ is surrounded by 12 hydrogen atoms from NH₃ molecules and N₄H₉⁺ cation, with distances of 1.32 and 1.38 Å at 380 GPa. Then, at pressure above 380 GPa, the trigonal N₃H₇ phase will give way to another two $P2_1/m$ type ionic structures, consisting of NH₂⁻ anions and N₂H₅⁻ cations again. They have different packing patterns from the

ionic C2 structure (named $P2_1/m$ -I and $P2_1/m$ -II N_3H_7 by stability sequence upon increasing pressure, respectively (See Supplementary Information for more details).

With pressure increasing, our calculation confirmed that NH₃, above 36 GPa, undergoes phase transformations from hydrogen-bonded molecular $P2_12_12_1$ structure to layered ionic Pma2 and $Pca2_1$ phases, and then returns to Pnma structures consisting of neutral NH₃ molecules at very high pressure^{7,9}. However, NH₃, the only thermodynamically stable hydronitrogen compound at ambient conditions, is surprisingly predicted to decompose into N₃H₇ and NH₄ at ~460 GPa at zero temperature. For NH₂, the dense molecular hydrazine phase was also predicted to be stable and have a C2/c symmetry at ~200-780 GPa, which is consistent with Zhang's work³⁰. The C2/c structure of NH₂ consists of hydrazine molecules, forming both symmetric and asymmetric hydrogen bonds with each other.

Discussion

Our theoretical calculations indicate that the N-H system exhibits rich chemistry under pressure. The infinite long-chain polymeric structures are widely found in nitrogen-rich hydronitrogen compounds, and are thermodynamically stable above 42 GPa. They could potentially serve as good high-energy-density and fuel materials due to the substantial energy difference between the single/double and triple nitrogen-nitrogen bonds. The nitrogen backbone follows different patterns as a different hydrogen ratio in compounds. With the "antiseeds" technique (See Methods), we found that metastable nitrogen phases containing zigzag N-chains have competitive enthalpies (~0.03 eV/atom higher at 60 GPa) to the molecular states and the singly bonded cg-N³¹ structure at 40-70 GPa, and they are more energetically favorable than arm-chair-shaped and other N-chains (See Fig. S5 in Supplementary Information). A low hydrogen content stabilizes these chains and does not change much of the packing pattern of the chains and the electronic properties of the resonant N-N bonds. The ground states of metastable N₉H and high pressure N₈H phases contain infinite zigzag N-backbones. (See more details about these two compounds in Supplementary Information) With higher hydrogen content, the zigzag N-backbone become unstable in N₃H, N₂H and NH phases.

These long-chain polymeric hydronitrogen compounds would be a great alternative to commonly used high-energy-density materials. Compared to pure polymeric nitrogen (cg-N phase), layered P21/c N₃H is stable starting from ~42 GPa, i.e. at pressures lower than the stability pressure of cg-N (> 56 GPa). Hydrazoic acid³² (N₃H) may be an even better precursor for synthesizing long-chain polymers. With hydrazoic acid, the layered P21/c N₃H can be formed at

as low as 6.0 GPa (See Table 2). The VC-NEB³³ calculation indicates that the phase transformation from hydrazoic acid to P21/c N₃H has an energy barrier of ~0.25 eV/atom at 10 GPa, (See Figure 5), and occurs in several stages. In the first stage, some H-bonds between HN₃ molecules break making the molecules free to rotate (as shown in Figure 5 from Image-1 to Image-5). After adjusting directions of HN₃ molecules (Image-5 to Image-18), metastable short N-chain molecules (Image-21 and Image-27) appear during the transition, new nitrogen-nitrogen bonds appear, eventually leading to infinite polymeric chains (Image-30). The energy barrier of first stage with rotation of the HN₃ molecules is around 0.15 eV (from Image-1 to Image-19), and approximately equals to the barrier of the second stage (nitrogen-nitrogen bond formation). The transition should happen easily in liquid hydrazoic acid. Mixture of hydrazine and hydrazoic acid are an alternative precursor, with polymerization estimated to happen at ~13 GPa (See Table 2).

Isoelectronic to oxygen, (NH) units generally serve as analogs of group VI elements in these polymeric chain structures. Besides the square-spiral chain in high pressure phases found in NH, the monoclinic N_2H phase can be considered as an analogue material of sulfur nitride (SN)_n³⁴ or (ON)_n^{35,36} polymers. The proposed nitrogen oxides (ONNO)_n chain oligomer also has comparatively strong N=N bonds. The monoclinic N_2H phase is a metallic polymer as the Fermi level is crossed by anti-bonding π^* bands (See Fig.S4 in Supplementary Information), which is similar to the first known metallic polymer (SN)_n³⁷ as a superconductor with $T_c = 0.26 \text{ K}^{38}$. All our 1D long-chain hydronitrogen compounds containing delocalized nitrogen bonds are metallic. Our calculations reveal that N_4H (at 55 GPa) and N_2H (at 60 GPa) are superconductors with $T_c = 2.6$ and 7.8 K (with the value of $\mu^*=0.13$), respectively. In contrast, N_9H_4 phase is not a superconductor.

Multiple stable stoichiometries also exist in hydrogen-rich hydronitrogens at pressure. These hydronitrogens form molecular crystals at low pressure, and then tend to undergo auto-ionization under moderate compression, except NH₂ (See Table 1). The structures of these compounds show various characteristics and are quite different from each other. N_3H_7 , NH₄ (and NH₅) can be considered as binary NH₃ + N₂H₄ and NH₃ + xH₂ compounds, respectively. Therefore, in general, high-pressure hydrogen-rich hydronitrogens tend to contain molecules and molecular ions.

It is predicted that hydrogen-rich hydronitrogens remains stable to extremely high pressures, NH_3 and NH_2 become unstable and decompose (into NH_4 and N_3H_7 , or into NH and N_3H_7) only at 480 and 780 GPa, respectively; and NH_4 and N_3H_7 are thermodynamically stable at least up to 800 GPa. In contrast, methane (CH_4) was predicted to dissociate into ethane (C_2H_6), butane

(C₄H₁₀), and finally, diamond plus hydrogen at 287 GPa².

NH₄ and NH₅ undergo a molecular⇒ionic⇒molecular phase sequence under pressure, which is very similar to NH₃⁷. The auto-ionization process also occurs in N₃H₇, which remains in the ionic phase at least up to 800 GPa. In contrast, C-H compounds have non-polar non-ionic structures, and the high energy cost of proton transfer in H₂O^{7,39} prevents auto-ionization until extremely high pressure (~1.4 TPa)³⁹. Our calculation revealed that the energy cost of proton transfer from H₂ to NH₃ molecule and from NH₃ to N₂H₄ molecule is ~0.7 eV and ~1.0 eV, respectively, while it costs $\sim 0.9 \text{ eV}^{40}$ to form NH $_2^-$ and NH $_3^+$ ions in NH $_3$. Therefore, NH $_3$ + xH $_2$ compounds would undergo auto-ionization at a lower pressure (NH₄ at ~85 GPa and NH₅ at ~42 GPa) than pure NH₃(at ~90 GPa). Due to high cost of proton transfer, auto-ionization phenomenon was not observed in any stable H₂O-H₂ compounds¹. Calculations show that auto-ionization happens at ~200 GPa in N_3H_7 , higher in NH_3 (90 GPa)⁷, due to the higher proton transfer energy cost, and survives up to at least 800 GPa. The pV term in the free energy plays an important role in deterring the phase transition sequence at high pressure. Under pressure, stable N₃H₇ and NH₃ -xH₂ host-guest phases are more packing efficient than the summary volume of $NH_3 + N_2H_4$ and $NH_3 + H_2$, respectively. The auto-ionization transition in N_3H_7 leads to denser structures and enhances stability of N₃H₇ under compression.

Conclusions

We have extensively explored the nature of hydronitrogen compounds up to ultrahigh pressures. It turns out that unusual compounds, such as N_8HN_4H , N_3H , N_9H_4 , N_2H , NH, NH_2 , N_3H_7 , NH_4 and NH_5 are stable under pressure. These compounds possess intriguing crystal structures and remarkably novel, exotic properties. Three main features can be concluded, 1) the (NH) unit behaves similarly to its isoelectronic analogs, oxygen (also the sulfur) atoms, 2) molecular hydronitrogens are mainly composed of H_2 , NH_3 , N_2H_4 molecules and corresponding ions, 3) auto-ionization is common in N-H molecular phases due to the low energy cost of the proton transfer between the H_2 , NH_3 , N_2H_4 molecules.

Our investigation opens ways for designing synths of novel high-energy-density polymeric hydronitrogens. It is clear that starting with metastable precursors (such as N_2H_4 , N_3H) should lower polymerization pressure (compared to the lowest pressure of thermal dynamic polymeration, 42 GPa). We experimented with different mixtures of N_2H_4 , N_3H and N_2 give bulk N_3H or N_3H or N_3H or N_3H_4 and N_3H_5 , or their mixtures can polymerize already at near-ambient conditions. For

planetary interiors (where H/N > 1), we expect the presence of N-contianing molecular ions at all pressures above ~55 GPa in NH_5 . This means a much thicker layer with ionic conductivity than previously thought, which will affect models of planetary magnetic fields (which are generated by convection of electrically conducting layers). High-pressure chemistry of hydronitrogens uncovered here has greater diversity than hydrocarbons. This invites the question whether nitrogen-based (rather than carbon-based) life is possible in the interiors of gas giant planets. This is not impossible -thought at high temperature of planetary interiors lifetime of metastable molecules (essential for life) will be short.

We remind that at normal conditions, the only thermodynamically stable compound of carbon and hydrogen is methane (CH₄), all the other hydrocarbons being metastable and kinetically protected by high energy barriers. Here we have uncovered unique structural diversity among THERMODYNAMICALLY STABLE hydronitrogens. N-H bonds are directional covalent bonds (just like C-H), which should also lead to high energy barriers and ubiquitous metastability. If one includes metastable hydronitrogens, and adds other elements (such as O, S, smaller amounts of C), the diversity will most likely exceed the diversity of organic chemistry. This invites the question whether nitrogen-based (rather than carbon-based) life is possible in the interiors of gas giant planets. Briefly, we see the following conditions as necessary for emergence of life: (1) great structural and chemical diversity based on a small number of chemical elements (C-H-O or N-H-O), (2) abundance of metastable compounds with long lifetime, (3) a chemical reaction that can provide energy, (4) reversible reaction for storing/releasing energy (similar to the function of ATP in carbon-based life), (5) a molecule that can be used as information matrix (analogous in its function to DNA). For nitrogen-rich compounds, condition (1) is clearly satisfied. Condition (2) is also likely satisfied at not very high temperatures. Energy source and storage can be related to metastable compounds -e.g. oxidation of hydronitrogens for energy production, and polymerization/depolymerization of hydronitrogens for energy storage. As for condition (5), it is too early to say which N-based molecules could be suitable -the main conditions seem to be 1D-or 2D polymeric nature and aperiodicity. Nitrogen-based life could be possible, but the likelihood of this is highly limited due to high temperatures (up to \sim 7000 K) in these planets' interiors, which makes lifetimes of metastable compounds very short. Given the abundance of N, H, O, C in giant planets, and high pressures in their interiors, we expect great chemical diversity there.

Methods

Crystal structure prediction

Crystal structure prediction was performed using the variable-composition evolutionary algorithm USPEX^{15, 23–26}. A number of studies illustrate the power of the USPEX method^{16, 17,19}. Calculations for the N-H system were performed at various pressures in the wide range of 0-800 GPa.

Given the dramatically changed behavior of nitrogen under pressure and a wide pressure range of our investigation, we performed a number of different types of predictions with USPEX. We ran variable-composition predictions for N-H, N-NH and NH-H systems with up to 32 atoms per unit cell. Given molecular nature of all stable and nearly stable compounds in hydrogen-rich hydronitrogens, we also did structure prediction for the packing of well-defined NH₃ and H₂ molecules (rather than N and H atoms), by applying the specially designed constrained global optimization algorithm, considering structures with up to 24 molecules (i.e. up to 96 atoms) per primitive unit cell. These calculations were run together in a global coevolutionary search with exchanging good (stable and some metastable) structures between different runs. This coevolutionary method is very efficient and has been implemented on top of the USPEX code. When performing prediction for metastable nitrogen structures containing zigzag N-chains, we applied the antiseeds technique⁴¹, which was adopted to search for all low-enthalpy structures based on zigzag N-chains.

DFT calculations

The underlying *ab initio* structural relaxations and electronic structure calculations in UPSEX were carried out using the all electron projector augmented wave $(PAW)^{42}$ method as implemented in the VASP code⁴³. The plane-wave cutoff energy of 800 eV and dense Gamma-centered k-point meshes with a resolution better than $2\pi \times 0.05$ Å were adopted, and ensured high-quality results. After identifing the most stable compositions and several candidate structures, we relaxed them at numerous pressures in the range of 0-800 GPa with harder PAW potentials, in which the core radius equals 0.42 and 0.58 Å for hydrogen and nitrogen, respectively. An extremely high cutoff energy of 1400 eV was used for these relaxations and calculations of enthalpies of reactions and phase diagram. In addition, phonon dispersions throughout the Brillouin zone were derived using the finite-displacement approach as implemented in the Phonopy code⁴⁴. Superconducting T_c

was calculated in QUANTUM ESPRESSO⁴⁵, with ultrasoft potentials⁴⁶ using 40 Ry plane-wave cutoff energy.

References

- 1. Qian, G.-R., Lyakhov, A. O., Zhu, Q., Oganov, A. R. & Dong, X. Novel hydrogen hydrate structures under pressure. *Sci. Rep.* **4**, 5606 (2014).
- 2. Gao, G. *et al.* Dissociation of methane under high pressure. *J. Chem. Phys.* **133**, 144508 (2010).
- 3. Ramsey, W. On the constitutions of the major planets. *Monthly Notices of the Royal Astronomical Society* **111**, 427 (1951).
- 4. Bernal, M. & Massey, H. Metallic ammonium. *Monthly Notices of the Royal Astronomical Society* **114**, 172–179 (1954).
- 5. Stevenson, D. Does metallic ammonium exist? *Nature* **258**, 222–223 (1975).
- 6. Stishov, S. M. Does metallic ammonium exist?(from old and new literature). *Physics-Uspekhi* **21**, 719–720 (1978).
- 7. Pickard, C. J. & Needs, R. Highly compressed ammonia forms an ionic crystal. *Nat. Materials* **7**, 775–779 (2008).
- 8. Griffiths, G. I., Needs, R. & Pickard, C. J. High-pressure ionic and molecular phases of ammonia within density functional theory. *Phys. Rev. B* **86**, 144102 (2012).
- 9. Ninet, S. *et al.* Experimental and theoretical evidence for an ionic crystal of ammonia at high pressure. *Physical Review B* **89**, 174103 (2014).
- 10. Hubbard, W. B. Interiors of the giant planets. *Science* **214**, 145–149 (1981).
- 11. Guillot, T. Interiors of giant planets inside and outside the solar system. *Science* **286**, 72–77 (1999).
- 12. Ross, M. The ice layer in uranus and neptune—diamonds in the sky? *Nature* **292**, 435–436 (1981).
- 13. Sasselov, D. D. Astronomy: Extrasolar planets. *Nature* **451**, 29–31 (2008).
- 14. Cavazzoni, C. *et al.* Superionic and metallic states of water and ammonia at giant planet conditions. *Science* **283**, 44–46 (1999).
- 15. Zhu, Q. et al. Stability of xenon oxides at high pressures. Nat. Chem. 5, 61–65 (2012).
- 16. Hu, C.-H. et al. Pressure-induced stabilization and insulator-superconductor transition of BH.

- Phys. Rev. Lett. 110, 165504 (2013).
- 17. Zhu, Q., Oganov, A. R. & Lyakhov, A. O. Novel stable compounds in the Mg-O system under high pressure. *Phys. Chem. Chem. Phys.* **15**, 7696–7700 (2013).
- 18. Niu, H., Oganov, A. R., Chen, X.-Q. & Li, D. Prediction of novel stable compounds in the Mg-Si-O system under exoplanet pressures. *Sci. Rep.* **5**, 18347 (2015).
- 19. Zhang, W. *et al.* Unexpected stable stoichiometries of sodium chlorides. *Science* **342**, 1502–1505 (2013).
- 20. Ma, Y., Oganov, A. R., Li, Z., Xie, Y. & Kotakoski, J. Novel high pressure structures of polymeric nitrogen. *Phys. Rev. Lett.* **102**, 065501 (2009).
- 21. Wang, X. et al. Cagelike diamondoid nitrogen at high pressures. Phys. Rev. Lett. 109, 175502 (2012).
- 22. Sun, J., Martinez-Canales, M., Klug, D. D., Pickard, C. J. & Needs, R. J. Stable all-nitrogen metallic salt at terapascal pressures. *Phys. Rev. Lett.* **111**, 175502 (2013).
- 23. Oganov, A. R. & Glass, C. W. Crystal structure prediction using ab initio evolutionary techniques: Principles and applications. *J. Chem. Phys.* **124**, 244704 (2006).
- 24. Oganov, A. R., Ma, Y., Lyakhov, A. O., Valle, M. & Gatti, C. Evolutionary crystal structure prediction as a method for the discovery of minerals and materials. *Rev. Mineral. Geochem.* **71**, 271–298 (2010).
- 25. Oganov, A. R., Lyakhov, A. O. & Valle, M. How evolutionary crystal structure prediction works—and why. *Acc. Chem. Res.* **44**, 227–237 (2011).
- 26. Zhu, Q., Oganov, A. R., Glass, C. W. & Stokes, H. T. Constrained evolutionary algorithm for structure prediction of molecular crystals: methodology and applications. *Acta Crystallogr., Sect. B: Struct. Sci* **68**, 215–226 (2012).
- 27. Hu, A. & Zhang, F. A hydronitrogen solid: high pressure ab initio evolutionary structure searches. *J. Phys.: Condens. Matter* **23**, 022203 (2011).
- 28. Degtyareva, O. *et al.* Novel chain structures in group vi elements. *Nat. Materials* **4**, 152–155 (2005).
- 29. Sun, J., Martinez-Canales, M., Klug, D. D., Pickard, C. J. & Needs, R. J. Persistence and eventual demise of oxygen molecules at terapascal pressures. *Phys. Rev. Lett.* **108**, 045503 (2012).
- 30. Zhang, H.-D. *et al.* Crystal structure prediction and hydrogen-bond symmetrization of solid hydrazine under high pressure: a first-principles study. *Acta Cryst. C* **70**, 112–117 (2014).
- 31. Eremets, M. I., Gavriliuk, A. G., Trojan, I. A., Dzivenko, D. A. & Boehler, R. Single-bonded

- cubic form of nitrogen. Nat. Materials 3, 558-563 (2004).
- 32. Evers, J. *et al.* Molecular structure of hydrazoic acid with hydrogen-bonded tetramers in nearly planar layers. *J. Am. Chem. Soc.* **133**, 12100–12105 (2011).
- 33. Qian, G.-R. *et al.* Variable cell nudged elastic band method for studying solid–solid structural phase transitions. *Comput. Phys. Commun.* **184**, 2111–2118 (2013).
- 34. Banister, A. J. & Gorrell, I. B. Poly(sulfur nitride): The first polymeric metal. *Adv. Mater.* **10**, 1415–1429 (1998).
- 35. Jones, W. H. Metastable polymers of the nitrogen oxides. 1. Open chain nitric oxide analogs of polythiazyl: a MNDO/AM1 study. *J. Phys. Chem.* **95**, 2588–2595 (1991).
- 36. Jones, W. & Csizmadia, I. Polymeric $(NO)_3(N_2O)_n$, $(NO)_3(N_2O)_n^+$, and $(NO)_3(N_2O)_n^-$: an interpretation of experimental observations. *Z. Phys. D: At., Mol. Clusters* **32**, 145–152 (1994).
- 37. Mikulski, C. *et al.* Synthesis and structure of metallic polymeric sulfur nitride, SN_x , and its precursor, disulfur dinitride, S_2N_2 . *J. Am. Chem. Soc.* **97**, 6358–6363 (1975).
- 38. Greene, R. L., Street, G. B. & Suter, L. J. Superconductivity in polysulfur nitride (SN)_x. *Phys. Rev. Lett.* **34**, 577–579 (1975).
- 39. Wang, Y. et al. High pressure partially ionic phase of water ice. Nat. Commun. 2, 563 (2011).
- 40. Liebman, J. F. Existence and estimated enthalpies of formation of ammonium hydroxide, hydronium amide, and some related species. *Struct. Chem.* **8**, 313–315 (1997).
- 41. Lyakhov, A. O., Oganov, A. R., Stokes, H. T. & Zhu, Q. New developments in evolutionary structure prediction algorithm uspex. *Comput. Phys. Commun.* **184**, 1172–1182 (2013).
- 42. Bl \(\circ\)chl, P. E. Projector augmented-wave method. *Phys. Rev. B* **50**, 17953–17979 (1994).
- 43. Kresse, G. & Furthm"uller, J. Efficient iterative schemes for *ab initio* total-energy calculations using a plane-wave basis set. *Phys. Rev. B* **54**, 11169–11186 (1996).
- 44. Togo, A., Oba, F. & Tanaka, I. First-principles calculations of the ferroelastic transition between rutile-type and CaCl₂-type SiO₂ at high pressures. *Physical Review B* **78**, 134106 (2008).
- 45. Giannozzi, P. *et al.* Quantum ESPRESSO: a modular and open-source software project for quantum simulations of materials. *J. Phys.: Condens. Matter* **21**, 395502 (2009).
- 46. Vanderbilt, D. Soft self-consistent pseudopotentials in a generalized eigenvalue formalism. *Phys. Rev. B* **41**, 7892 (1990).

Acknowledgements

This work was supported by National Science Foundation (EAR-1114313, DMR-1231586), DARPA (Grants No. W31P4Q1210008 and No. W31P4Q1310005) and the Government (No. 14.A12.31.0003) of Russian Federation (Project No. 8512) and Foreign Talents Introduction and Academic Exchange Program (No. B08040). C.-H. Hu thanks the National Basic Research Program of China (973 Program, Grant No. 2014CB643703), National Natural Science Foundation of China under 11164005 and 51372203, Guangxi Natural Science Foundation under 2014GXNSFGA118001 and 2012GXNSFGA060002, and Guangxi Key Laboratory of Information Materials (Grant no. 1210908-215-Z). The authors also acknowledge Purdue University Teragrid and TACC Stampede system (Charge No.: TG-DMR110058) and High Performance Computing Center of NWPU for providing computational resources and technical support for this work.

Author contributions

G.R.Q. and H.Y.N. contributed equally to this work. A.R.O., C.H.H. and G.R.Q. designed research, G.R.Q., H.Y.N., C.H.H., Q.F.Z. and H.Y.Z. performed simulations, G.R.Q. wrote the coevolution code, G.R.Q. and H.Y.N. analyzed data, G.R.Q., H.Y.N., A.R.O. and C.H.H. wrote the manuscript.

Additional information

Competing financial interests: The authors declare no competing financial interests.

Tables

 Table 1 Structure details of stable nitrogen hydrides compounds

Compounds	Pressure(GPa)	Structure Type	Subunits	
N ₈ H	50 ~ 54	molecular	NH ₅ +N ₂	
N ₄ H	51 ~ 80	long-chain		
N ₃ H	42 ~ 75	long-chain	$\begin{bmatrix} N & N & N \end{bmatrix}$	
N ₉ H ₄	50 ~ 60	two dimensional	N_x plane + NH_4 ⁺	
N ₂ H	60 ~ 260	long-chain	- N N - N - N - N - N - N	
		(a) short chain $(P2_1/c)$	N_4H_4	
NH	36~>800	(b) dimer+long-chain (P1, C2)	$N_2H_5^+ + [$ $N {=} N$ $N {=} N$	
		(c) long-chain (Fdd2, Fddd)	tetragonal spiral chain	
NH ₂	200 ~ 780	molecular	N ₂ H ₄ (hydrazine)	
		(a) molecular/ionic	$NH_3 + N_2H_4/NH_2^- + N_2H_5^+$	
N_3H_7	140 ~ >800	(b) ionic (<i>P</i> -3 <i>m</i> 1)	$\begin{array}{c} & & & \\ & & \\ & & \\ & & \\ N_{H3} - \\ N \end{array} \\ N_{3} + N_{2}H_{6}^{2+} + \begin{bmatrix} & & \\ & & \\ & & \\ & & \end{bmatrix}^{+} \end{array}$	
NH ₃	0 ~ 460	molecular/ionic	NH ₃ /NH ₂ ⁻ + NH ₄ ⁺	
NH ₄	50 ~>800	molecular/ionic	$NH_3 + H_2/NH_3 + NH_4^+ + H^-$	
NH ₅	55 ~ 100	ionic	$NH_3 + [H_3N \cdots H \cdots NH_3]^+ + H^-$	

Table 2 Chemical reactions to synthesis high-energy-density hydronitrogen at ΔH =0

	Reaction	Pressure [GPa]	ΔV
N ₃ H (HA*)	→ N ₃ H (long-chain)	6.0	7.58
$N_2H_4+N_3H~(HA)$	→ 5NH (dimer+long-chain)	12.1, 12.8**	10.9, 9.81**
$N_2H_4 + N_2(P4_12_12_1)$	→ 4NH (dimer+long-chain)	32.5	6.26
$N_2H_4 + 5N_2(P4_12_12_1)$	→ 4N ₃ H (long-chain)	37.3	18.5

^{*} HA shorts for Hydrazoic Acid

^{**} With C2 and P2₁-N₂H₄ phases, respectively

Figure captions

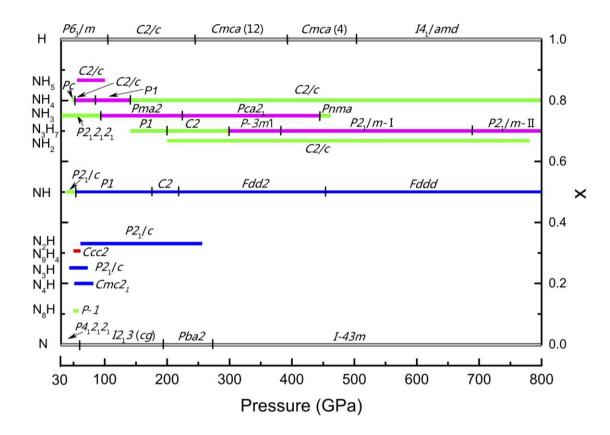


Figure 1 Phase diagram for N-H system from 30-800 GPa. For the hydronitrogen structures, the phases with blue color indicate infinite nitrogen chain structures. The green and pink phases indicates molecule and molecular ionic structures, respectively. The red color indicates the 2D-plane N_9H_4 phase.

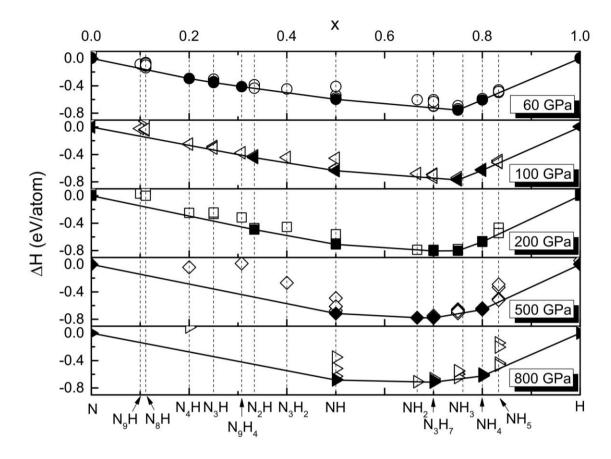


Figure 2 Convex hull for nitrogen hydride system at 60, 100, 200, 500, 800 GPa. The solid and hollow symbols indicate stable and metastable phases, respectively.

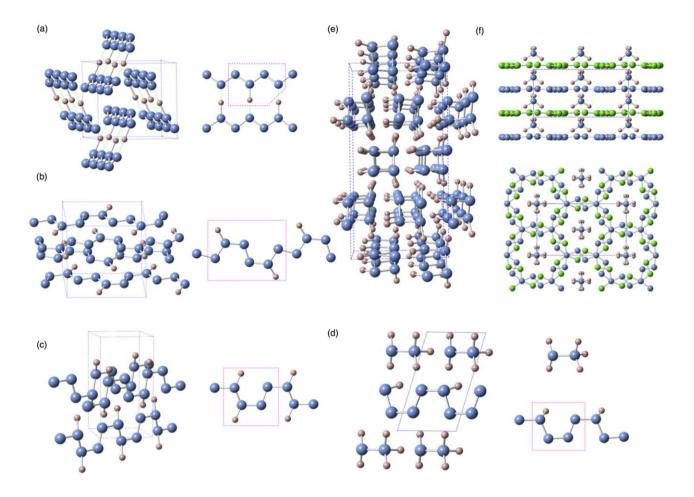


Figure 3 The proposed structures for N_4H , N_3H , and N_2H and NH, N_9H_4 . The small pink spheres indicate hydrogen atoms and the blue large spheres are nitrogen atoms. The structures in the pink box are the corresponding monomeric units. (a) $Cmc2_1$ - N_4H structure. The structure is composed of one dimensional zigzag-shaped N-chains. Every two chains are engaged though asymmetric hydrogen bone, and crosswise packed. (b) Layered $P2_1/c$ - N_3H structure containing distorted arm-chair-shaped chain. (c) $P2_1/c$ - N_2H structure composed of parallel one dimensional arm-chair-shaped N_2H chains. (d) P1-NH structure. Its structure consists of $N_2H_5^+$ ion and negatively charged arm-chair-shaped chain layers. It will transform to C2 phase at 180 GPa, due to the symmetrization of the hydrogen bonds between $N_2H_5^+$ ions and between chains. (e) The Fdd2-NH structure consists of quare-spiral-like chains. The length of nitrogen bond along [0 1 0] and [0 0 1] plane are not the same. (f) Top view and side view of Ccc2- N_9H_4 . The small pink spheres indicate hydrogen atoms and the blue and green large spheres are nitrogen atoms at different layers.

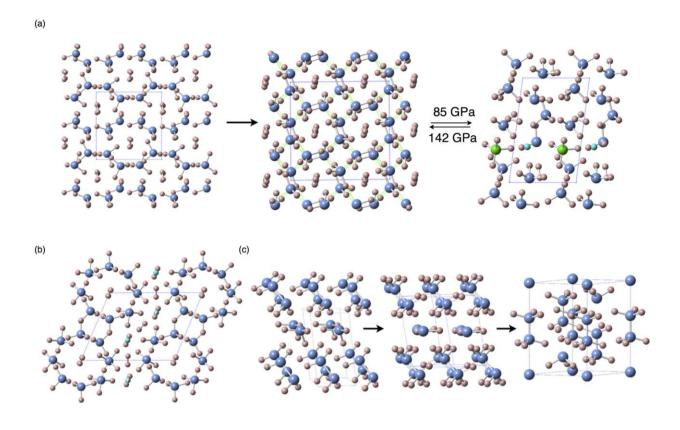


Figure 4 The proposed structures for NH₄, NH₅ and N₃H₇. The small pink spheres indicate hydrogen atoms and the blue large spheres are nitrogen atoms. The nitrogen atom in NH₄ cation and the H⁻ anion are noted with green and aqua spheres, respectively. (a) Phase transition sequence from host-guest Pc→host-guest C2/c↔Partially ionic P1-NH₄ phases. In host-guest structure of C2/c-NH₄, the hydrogen molecules are captured in the channels formed by NH₃ molecules. In the partially ionic P1-NH₄ structure, the NH₄⁺ cation is close to the H⁻ anion. (b) The ionic C2/c NH₅ phase, with symmetric hydrogen bonds in $[H_3N \cdots H \cdots NH_3]^+$ units and H⁻ anions. (c) Phase transition sequence molecular P1→ionic C2→ionic P-3m1 N₃H₃.

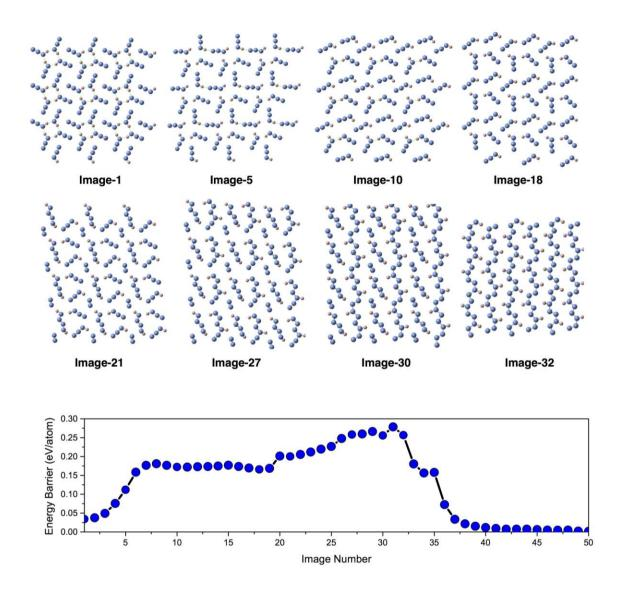


Figure 5 Mechanism and energy barrier of hydrazoic acid to $P2_1/c$ N₃H phase transition revealed by the VC-NEB method. A unit cell with 32 atoms was used during the pathway calculation. Only one layer of N₃H structures during the phase transition are shown at specific images.