Exceptional thermodynamics: The equation of state of G_2 gauge theory

Mattia Bruno,^a Michele Caselle,^b Marco Panero,^{b,c} and Roberto Pellegrini^d

 $^{a}NIC, DESY$

Platanenallee 6, D-15738 Zeuthen, Germany

^bDipartimento di Fisica, Università di Torino & INFN, sezione di Torino

Via Pietro Giuria 1, I-10125 Torino, Italy

 c Instituto de Física Téorica, Universidad Autónoma de Madrid & CSIC

Calle Nicolás Cabrera 13-15, Cantoblanco E-28049 Madrid, Spain

^dPhysics Department, Swansea University

Singleton Park, Swansea SA2 8PP, UK

E-mail: mattia.bruno@desy.de, caselle@to.infn.it, panero@to.infn.it, pyrp@swansea.ac.uk

ABSTRACT: We present a lattice study of the equation of state in Yang-Mills theory based on the exceptional G_2 gauge group. As is well-known, at zero temperature this theory shares many qualitative features with real-world QCD, including the absence of colored states in the spectrum and dynamical string breaking at large distances. In agreement with previous works, we show that at finite temperature this theory features a first-order deconfining phase transition, whose nature can be studied by a semi-classical computation. We also show that the equilibrium thermodynamic observables in the deconfined phase bear striking quantitative similarities with those found in SU(N) gauge theories: in particular, these quantities exhibit nearly perfect proportionality to the number of gluon degrees of freedom, and the trace anomaly reveals a characteristic quadratic dependence on the temperature, also observed in SU(N) Yang-Mills theories (both in four and in three spacetime dimensions). We compare our lattice data with analytical predictions from effective models, and discuss their implications for the deconfinement mechanism and high-temperature properties of strongly interacting, non-supersymmetric gauge theories. Our results give strong evidence for the conjecture that the thermal deconfining transition is governed by a universal mechanism, common to all simple gauge groups.

> DESY-14-146 IFT-UAM/CSIC-14-076

KEYWORDS: Quark-Gluon Plasma, Lattice QCD, Confinement

Contents

1	Introduction	1
2	Setup	4
3	Numerical results	9
4	Discussion	20
5	Conclusions	24
A	General properties of the G_2 group and of its algebra	26

1 Introduction

Due to its highly non-linear, strongly coupled dynamics, analytical understanding of the strong nuclear interaction remains incomplete [1]. Essentially, the fact that the spectrum of physical states is determined by non-perturbative phenomena (confinement and chiral-symmetry breaking) restricts the theoretical toolbox for first-principle investigation of QCD at low energies to numerical simulations on the lattice—while the applicability of weak-coupling expansions is limited to high-energy processes.

At present, one of the major research directions in the study of QCD (both theoretically and experimentally) concerns the behavior of the strong interaction under conditions of finite temperature and/or density. Asymptotic freedom of non-Abelian gauge theories suggests that, at sufficiently high temperatures, ordinary hadrons should turn into a qualitatively different state of matter, characterized by restoration of chiral symmetry and liberation of colored degrees of freedom, which interact with each other through a screened long-range force [2]: the quark-gluon plasma (QGP). After nearly twenty years of dedicated experimental searches through relativistic heavy-nuclei collisions, at the turn of the millennium the QGP was eventually discovered at the SPS [3] and RHIC [4–7] facilities.

The measurements performed at RHIC [4–7] and, more recently, at LHC [8–10] reveal a consistent picture: at temperatures T of a few hundreds MeV, QCD is indeed in a deconfined phase, but the QGP behaves as a quite strongly coupled fluid [11]. These findings are derived from the observation of elliptic flow [12–16], electromagnetic spectra [17, 18], quarkonium melting [19–26], enhanced strangeness production [27–32] and jet quenching [33–44]; for a very recent review, see ref. [45].

These results indicate that the theoretical investigation of the QGP requires nonperturbative tools, such as computations based on the gauge/string correspondence (whose applications in QCD-like theories at finite temperature are reviewed in refs. [46, 47]) or lattice simulations [48]. The lattice determination of the deconfinement crossover and chiral transition temperature, as well as of the QGP bulk thermodynamic properties (at vanishing quark chemical potential μ) is settled [49–51] and accurate results are being obtained also for various parameters describing fluctuations, for the QGP response to strong magnetic fields, et c. [52]. Due to the Euclidean nature of the lattice formulation, the investigation of phenomena involving Minkowski-time dynamics in the QGP is more challenging, but the past few years have nevertheless witnessed a lot of conceptual and algorithmic advances, both for transport properties [53] and for phenomena like the momentum broadening experienced by hard partons in the QGP [54–63]: it is not unrealistic to think that in the near future the results of these non-perturbative calculations could be fully integrated in model computations that provide a phenomenological description of experimentally observed quantities (for a very recent, state-of-the-art example, see ref. [64]).

Notwithstanding this significant progress towards more and more accurate numerical predictions, a full theoretical understanding of QCD dynamics at finite temperature is still missing. From a purely conceptual point of view, the problem of strong interactions in a thermal environment can be somewhat simplified, by looking at pure-glue non-Abelian gauge theories. This allows one to disentangle the dynamics related to chiralsymmetry breaking from the problem of confinement and dynamical generation of a mass gap, retaining—at least at a qualitative or semi-quantitative level—most of the interesting features relevant for real-world QCD. As the system is heated up, these theories will interpolate between two distinct limits: one that can be modeled as a gas of massive, non-interacting hadrons (glueballs) at low temperature, and one that is described by a gas of free massless gluons at (infinitely) high temperature. These limits are separated by a finite-temperature region, in which deconfinement takes place.

In SU(N) gauge theories, the phenomenon of deconfinement at finite temperature can be interpreted in terms of spontaneous breaking of the well-defined global \mathbb{Z}_N center symmetry [65] (see also ref. [66] for a very recent work on the subject), and is an actual phase transition: a second-order one for N = 2 colors, and a discontinuous one for all N > 3(see also refs. [67–69]). While this is consistent with the interpretation of confinement in non-supersymmetric gauge theories as a phenomenon due to condensation of center vortices [70, 71] (see also ref. [72] for a discussion), it begs the question, what happens in a theory based on a non-Abelian gauge group with trivial center? In this respect, it is particularly interesting to consider the G_2 gauge theory: since this exceptional group is the smallest simply connected group with a trivial center, it is an ideal toy model to be studied on the lattice. For the G_2 Yang-Mills theory, even though there is no center symmetry distinguishing the physics at low and at high temperature, one still expects that the physical degrees of freedom at high temperatures be colored ones. Like for SU(N) theories, this expectation is borne out of asymptotic freedom of the theory, which suggests that the description in terms of a gas of weakly interacting gluons should become accurate when the typical momenta exchanged are large, and this is expected to be the case for a thermal system at high temperature, for which the characteristic energy scale of hard thermal excitations is O(T). Thus, one can still expect that the G₂ Yang-Mills theory features a high-temperature regime in which colored states do exist, and define it as the "deconfined phase" of the theory.

Note that, although smaller continuous non-Abelian groups with a trivial center do exist, strictly speaking what actually counts is the fundamental group of the compact adjoint Lie group associated with the Lie algebra of the gauge group. For example, the SO(3) group has a trivial center, but (contrary to some inaccurate, if widespread, claims) this property, by itself, does not make the SO(3) lattice gauge theory a suitable model for studying confinement without a center,¹ nor one to be contrasted with the SU(2) gauge group (which has the same Lie algebra). Indeed, the first homotopy group of SO(3), which is the compact adjoint Lie group associated with the B_1 Lie algebra, is \mathbb{Z}_2 , i.e. the same as the first homotopy group of the projective special unitary group of degree 2 (whose associated Lie algebra is $A_1 = B_1$). This leaves only G_2 , F_4 and E_8 as compact simply-connected Lie groups with a trivial center; of these, G_2 , with rank two and dimension 14, is the smallest and hence the most suitable for a lattice Monte Carlo study. In fact, numerical simulations of this Yang-Mills theory have already been going on for some years [74–85]. Besides numerical studies, these peculiar features of G_2 Yang-Mills theory have also triggered analytical interest [86–97].

Note that the question, whether G_2 Yang-Mills theory is a "confining" theory or not, depends on the definition of confinement. If one defines confinement as the absence of non-color-singlet states in the physical spectrum, then G_2 Yang-Mills theory is, indeed, a confining theory. On the other hand, if one defines confinement as the existence of an asymptotically linear potential between static color sources, then the infrared dynamics of G_2 Yang-Mills theory could rather be described as "screening". Indeed, previous lattice studies indicate that, at zero and low temperatures, the G_2 Yang-Mills theory has a confining phase, in which static color sources in the smallest fundamental irreducible representation 7 are confined by string-like objects, up to intermediate distances. At very large distances, however, the potential associated with a pair of fundamental sources gets screened. This is a straightforward consequence of representation theory (and, ultimately, of the lack of a non-trivial N-ality for this group): as eq. (A.15) in the appendix A shows, the representation 7 appears in the decomposition of the product of three adjoint representations 14, thus a fundamental G_2 quark can be screened by three gluons.

One further reason of interest for a QCD-like lattice theory based on the G₂ group is that it is free from the so-called sign problem [98]: with dynamical fermion fields in the fundamental representation of the gauge group, the introduction of a finite chemical potential μ does not make the determinant of the Dirac matrix complex, thus the theory can be simulated at finite densities [99, 100].² As compared to another well-known QCD-

¹Nevertheless, it is worth remarking that the lattice investigation of SO(3) gauge theory has its own reasons of theoretical interest [73].

²The chiral-symmetry pattern of G₂ QCD described in ref. [100] is the following: for n_f massless Dirac flavors at $\mu = 0$, the axial anomaly implies that the theory has an $SU(2n_f) \otimes \mathbb{Z}_2$ symmetry. In the presence of a quark condensate (or of a finite quark mass m), this symmetry gets spontaneously (respectively, explicitly) broken down to $SO(2n_f) \otimes \mathbb{Z}_2$. Finally, introducing a finite μ reduces the symmetry down to $SU(n_f) \otimes U(1)/\mathbb{Z}_{n_f}$, with the "baryon" number associated to the U(1) factor. Note that, since G₂ contains an SU(3) subgroup, one may wonder if this could open the path to simulating real-world QCD at finite densities without a sign problem, for example by making the six additional G₂ gluons not present in the SU(3) theory arbitrarily heavy, coupling them to a scalar field according to the Brout-Englert-Higgs mechanism [101, 102].

like theory which shares this property, namely two-color QCD [104–108], one advantage is that "baryons" in G_2 QCD are still fermionic states, like in the real world.

Finally, the possibility that gauge theories based on exceptional gauge groups may be relevant in walking technicolor scenarios for spontaneous electro-weak symmetry breaking was studied (via a perturbative analysis) in ref. [109].

In this work, we extend previous lattice studies of G_2 Yang-Mills theory at finite temperature [82–85] by computing the equation of state in the temperature range $T \leq 3T_c$, where T_c denotes the critical deconfinement temperature.³ After introducing some basic definitions and the setup of our simulations in section 2, we present our numerical results in section 3; then in section 4 we compare them with the predictions of some analytical calculations, pointing out qualitative and quantitative analogies with SU(N) gauge theories. Finally, in section 5 we summarize our findings and list possible extensions of the present work. Some general properties of the G_2 group and of its algebra are reported in the appendix A.

2 Setup

Our non-perturbative computation of the equation of state in G₂ Yang-Mills theory is based on the standard Wilson regularization of the theory on a four-dimensional, Euclidean, hypercubic lattice Λ of spacing a [111]. Throughout this article, we denote the Euclidean time direction by the index 0 (or by a subscript $_t$), and the spatial directions by 1, 2 and 3 (or by a subscript $_s$). Periodic boundary conditions are imposed along the four directions. Using natural units $c = \hbar = k_{\rm B} = 1$, the physical temperature is given by the inverse of the length of the shortest side of the system (which we take to be in the direction 0), $T = 1/(aN_t)$, while the other three sides of the hypertorus have equal lengths, denoted by $L_s = aN_s$. In order to avoid systematic uncertainties caused by finite-volume effects, we always take $L_sT \gg 1$; in practice, previous studies of SU(N) Yang-Mills thermodynamics have shown that, at the temperatures of interest for this work, finite-volume effects are negligible for $L_sT \gtrsim 4$ [112–114].

To extract vacuum expectation values at low temperature (in the confining phase), we carry out simulations on lattices of sizes L_s^4 : for the parameters of our simulations, this choice corresponds to temperatures which are sufficiently "deep" in the confining phase meaning temperatures, at which the values of the bulk thermodynamic quantities, that we are interested in, are well below the statistical precision of our data.

This turns out not to be the case: the fundamental representation 7 of G_2 decomposes into the sum of the trivial (1), the fundamental (3) and the antifundamental ($\bar{3}$) irreducible representations of SU(3) [74]. As a consequence, when viewed in terms of the SU(3) field content, the chemical potential associated with the U(1) group described above should be interpreted as an isospin, rather than a baryonic, chemical potential, for which the sign problem is absent [103].

³Note that this is the temperature range probed experimentally at the LHC [110], although in real-world QCD deconfinement is a *crossover*, rather than a sharp, first-order transition.

The partition function of the lattice system is defined by the multiple group integral

$$Z = \int \prod_{x \in \Lambda} \prod_{\alpha=0}^{3} \mathrm{d}U_{\alpha}(x) \, e^{-S_{\mathrm{W}}},\tag{2.1}$$

where $dU_{\alpha}(x)$ denotes the Haar measure for the generic $U_{\alpha}(x)$ matrix, which represents the parallel transporter on the oriented bond from x to $x + a\hat{\alpha}$. The $U_{\alpha}(x)$ matrices take values in the representation of the G₂ group in terms of real 7 × 7 matrices,⁴ while

$$S_{\rm W} = -\frac{1}{g^2} \sum_{x \in \Lambda} \sum_{0 \le \mu < \nu \le 3} \operatorname{Tr} U_{\mu,\nu}(x)$$
(2.2)

is the gauge-invariant Wilson lattice action [111]. Here, g is the bare lattice coupling and

$$U_{\mu,\nu}(x) = U_{\mu}(x)U_{\nu}(x+a\hat{\mu})U_{\mu}^{\dagger}(x+a\hat{\nu})U_{\nu}^{\dagger}(x)$$
(2.3)

denotes the plaquette stemming from site x and lying in the oriented (μ, ν) plane. In the following, we also introduce the Wilson action parameter β , which for this theory can be defined as $\beta = 7/g^2$.

As usual, expectation values of gauge-invariant quantities \mathcal{O} are then defined as

$$\langle \mathcal{O} \rangle = \frac{1}{Z} \int \prod_{x \in \Lambda} \prod_{\alpha=0}^{3} \mathrm{d}U_{\alpha}(x) \,\mathcal{O} \, e^{-S_{\mathrm{W}}}$$
(2.4)

and can be computed numerically, via Monte Carlo integration. To this purpose, we generated ensembles of matrix configurations using an algorithm that performs first a heat-bath update, followed by five to ten overrelaxation steps, on an SU(3) subgroup of G_2 (in turn, both the heat-bath and overrelaxation steps are based on three updates of SU(2) subgroups [116]). Finally, a G_2 transformation is applied, in order to ensure ergodicity. The parametrization of G_2 that we used is described in refs. [117, 118]. After a thermalization transient, we generate the ensemble to be analyzed by discarding a certain number (which depends on the physical parameters of the simulation—in particular, on the proximity to

⁴Actually, for part of our simulations we also used a different algorithm, using complex matrices and based on the decomposition of the G_2 group discussed in ref. [115]—see ref. [82] for details. Although, intuitively, one would expect the implementation based on the representation in terms of real matrices to be faster to simulate than the one involving complex matrices, this is not necessarily the case. What really determines the efficiency of the simulation algorithm is not simply the CPU time necessary to multiply gauge link variables with each other, but rather the time necessary to sufficiently decorrelate the degrees of freedom in a sequence of configurations produced in a Markov chain during the Monte Carlo process. In this respect, the implementation in terms of complex matrices seems to be more efficient than the one based on real ones, offsetting the drawback of a larger number of elementary multiplications required for products of complex factors. However, clearly this efficiency gain depends (strongly) on the dynamics: for example, in the strong-coupling limit, in which the weight of the configurations contributing to eq. (2.1) reduces to the product of the Haar measures for the link variables, it is trivial to obtain a sequence of decorrelated configurations, simply by choosing the new G_2 elements randomly in the group. While we stress that we did not carry out a systematic performance study to compare the efficiency of our two algorithms in different regimes, we remark that we simply observed that, at least in the regime that we investigated, the implementation based on complex matrices is not less efficient than the one based on real matrices.

the deconfinement temperature, which affects the autocorrelation time of the system) of intermediate configurations between those to be used for our analysis. Typically, the number of configurations for each combination of parameters (β , N_s and N_t) is $O(10^4)$. This leads to an ensemble of (approximately) statistically independent configurations, allowing us to bypass the problem of coping with difficult-to-quantify systematic uncertainties due to autocorrelations. Throughout this work, all statistical errorbars are computed using the gamma method [119]; a comparison on a data subset shows that the jackknife procedure [120] gives roughly equivalent results.

We computed expectation values of hypervolume-averaged, traced Wilson loops at zero temperature

$$W(r,L) = \frac{1}{6N_s^4} \sum_{x \in \Lambda} \sum_{0 \le \mu < \nu \le 3} \frac{1}{7} \operatorname{Tr} \left\{ \mathcal{L}^r_{\mu}(x) \mathcal{L}^L_{\nu}(x+r\hat{\mu}) \left[\mathcal{L}^r_{\mu}(x+L\hat{\nu}) \right]^{\dagger} \left[\mathcal{L}^L_{\nu}(x) \right]^{\dagger} \right\}, \quad (2.5)$$

with

$$\mathcal{L}^{r}_{\mu}(x) = \prod_{n=0}^{r/a-1} U_{\mu} \left(x + n a \hat{\mu} \right), \qquad (2.6)$$

as well as of volume-averaged, traced Polyakov loops at finite temperature

$$P = \frac{1}{N_s^3} \sum_{x \in V_{t=0}} \frac{1}{7} \operatorname{Tr} \mathcal{L}_0^{1/T}(x)$$
(2.7)

(where $V_{t=0}$ denotes the spatial time-slice of Λ at t = 0) and of hypervolume-averaged plaquettes (both at zero and at finite temperature).

From the expectation values of Wilson loops, which we computed with the multilevel algorithm [121, 122], the heavy-quark potential V(r) can be extracted via

$$V(r) = -\frac{1}{L} \ln \langle W(r,L) \rangle.$$
(2.8)

In practice, since we are bound to use loops of finite sizes, in order to avoid possible contamination from an excited state, we perform both a single- $(k_1 = 0)$ and a two-state $(k_1 \text{ free})$ fit

$$\langle W(r,L)\rangle = e^{-LV(r)} + k_1 e^{-LV_1(r)},$$
(2.9)

extracting our results for V from fits in the L range where the results including or neglecting the second addend on the right-hand side of eq. (2.9) are consistent, within their uncertainties.

We determined the values of the lattice spacing a in our lattice simulations (as a function of β) non-perturbatively, comparing different methods. A common strategy to set the scale in lattice simulations of SU(N) Yang-Mills theories is based on the extraction of the value of the string tension in lattice units, σa^2 , which can be obtained from a two-parameter fit of the static quark-antiquark potential V(r) to the Cornell form

$$V(r) = \sigma r + V_0 - \frac{\pi}{12r}.$$
 (2.10)

Strictly speaking, eq. (2.10) is not an appropriate functional form to model the potential in G₂ Yang-Mills theory at large r, because this theory is screening in the infrared limit. However, one can nevertheless use it as an approximate description of the potential at the distances probed in this work, because gluon screening sets in at much longer distances (see also ref. [81]). This enables one to extract the values of the string tension in lattice units σa^2 , at each value of β . Note that the coefficient of the 1/r term in eq. (2.10) is uniquely fixed by the central charge of the underlying low-energy effective theory describing transverse fluctuations of the confining string in four spacetime dimensions [123], while we neglect possible higher-order (in 1/r) terms [124].

An alternative method to set the scale, which is more appropriate for intermediate distances (and conceptually better-suited for an asymptotically screening theory), was introduced in ref. [125] (see also ref. [126] for a high-precision application in SU(3) Yang-Mills theory) and is based on the computation of the quark-antiquark force F(r). Using the force, one can introduce the length scales r_0 and r_1 , respectively defined by

$$r_0^2 F(r_0) = 1.65 \tag{2.11}$$

and

$$r_1^2 F(r_1) = 1. (2.12)$$

The physical values of these scales (in QCD with dynamical quarks) are $r_0 = 0.472(5)$ fm [127–130] and $r_1 = 0.312(3)$ fm [128–132]. Note that, as compared to the method based on the string tension, setting the scale using r_0 or r_1 also has the practical advantage that it is not necessary to go to the large-distance limit, and an improved definition of the force allows one to reduce discretization effects. For these reasons, we used r_1 to set the scale in our lattice simulations.

Other methods to set the scale are discussed in refs. [133, 134] and in the works mentioned therein.

The phase structure of the lattice theory is revealed by the expectation value of the plaquette—averaged over the lattice hypervolume and over the six independent (μ, ν) planes—at T = 0, that we denote as $\langle U_{\rm p} \rangle_0$: similarly to what happens in SU(N) gauge theories, as β is increased from zero to large values, $\langle U_{\rm p} \rangle_0$ interpolates between a strong-coupling regime, dominated by discretization effects, and a weak-coupling regime, analytically connected to the continuum limit. The two regions are separated by a rapid crossover (or, possibly, a first-order transition) taking place at $\beta_c \simeq 9.45$ [82, 83]. This bulk transition is unphysical, and, in order to extract physical results for the thermodynamics of the theory, all of our simulations are performed in the region of "weak" couplings, $\beta > \beta_c$, which is connected to the regime of continuum physics.

In the $\beta > \beta_c$ region, the finite-temperature deconfinement transition is probed by studying the distribution of values and the Monte Carlo history of the bare Polyakov loop (after thermalization): in the confining phase, the distribution of P is peaked near zero, whereas a well-defined peak at a finite value of P develops, when the system is above the critical deconfinement temperature T_c . In the vicinity of T_c , both the distribution of Pvalues $\rho(P)$ (with two local maxima, separated by a region in which $\rho(P)$ gets suppressed when the physical volume of the lattice is increased) and the typical Monte Carlo histories of P (featuring tunneling events, which become more and more infrequent when the lattice volume is increased, between the most typical values of P) give strong indication that the deconfining transition is of first order, in agreement with previous studies [82, 83].⁵

The equilibrium thermodynamics quantities of interest in the present work are the pressure p, the energy density per unit volume ϵ , the trace of the energy-momentum tensor Δ (which has the meaning of a *trace anomaly*, being related to the breaking of conformal invariance of the classical theory by quantum effects), and the entropy density per unit volume s: they can be obtained from the finite-temperature partition function Z via

$$p = T \left. \frac{\partial \ln Z}{\partial V} \right|_{T},\tag{2.13}$$

$$\epsilon = \frac{T^2}{V} \left. \frac{\partial \ln Z}{\partial T} \right|_V,\tag{2.14}$$

$$\Delta = \epsilon - 3p, \tag{2.15}$$

$$s = \frac{1}{V}\ln Z + \frac{\epsilon}{T}.$$
(2.16)

Introducing also the free-energy density

$$f = -\frac{T}{V}\ln Z,\tag{2.17}$$

the pressure can be readily computed using the p = -f identity, which holds in the thermodynamic limit. Using the standard "integral method" of ref. [135], p (or, more precisely, the difference between the pressure at finite and at zero temperature) can thus be obtained as

$$p = \frac{T}{V} \int_{\beta_0}^{\beta} d\beta' \frac{\partial \ln Z}{\partial \beta'} = 6T^4 \int_{\beta_0}^{\beta} d\beta' \left(\langle U_{\rm p} \rangle_T - \langle U_{\rm p} \rangle_0 \right), \qquad (2.18)$$

where $\langle U_p \rangle_T$ denotes the plaquette expectation value at the temperature T, and β_0 corresponds to a point sufficiently deep in the confining phase, i.e. to a temperature at which the difference between p and its zero-temperature value is negligible. The integral in the rightmost term of eq. (2.18) is computed numerically, by carrying out simulations at a set of (finely spaced) β values within the desired integration range, and performing the numerical integration according to the trapezoid rule. Although more sophisticated methods, like those described in ref. [136, appendix A], could allow us to reduce the systematic uncertainties related to the numerical integration, it turns out that this would have hardly any impact on the total error budget of our results.

The lattice determination of the trace of the energy-momentum tensor Δ (in units of T^4) is even more straightforward, as

$$\frac{\Delta}{T^4} = 6N_t^4 \left(\langle U_{\rm p} \rangle_0 - \langle U_{\rm p} \rangle_T \right) \cdot a \frac{\partial \beta}{\partial a}, \qquad (2.19)$$

⁵Note that, since G_2 Yang-Mills theory lacks an underlying exact center symmetry, it is possible that this deconfinement transition could be turned into a crossover by suitably deforming the theory (for example through the inclusion of additional fields in the Lagrangian).

but it requires an accurate determination of the relation between β and a. We carried out the latter non-perturbatively, using the r_1 scale extracted from F(r), as discussed above.⁶

Finally, ϵ and s can be readily computed as linear combinations of p and Δ , using eq. (2.15) and the thermodynamic identity

$$sT = \Delta + 4p. \tag{2.20}$$

It is worth noting that alternative methods to determine the equation of state have been recently proposed in ref. [137] and in refs. [138–141].

3 Numerical results

The first set of numerical results that we present in this section are those aimed at the non-perturbative determination of the scale, i.e. of the relation between the parameter β and the corresponding lattice spacing a. As explained in sect. 2, we compared two different methods to extract this relation: first by evaluating the string tension in lattice units from the area-law decay of large Wilson loops at zero temperature, and then by computing the force and evaluating the r_1 scale defined in eq. (2.12) in lattice units.

To achieve high precision, the numerical computation of Wilson loops at zero temperature was carried out using the multilevel algorithm [121, 122], which yields exponential enhancement of the signal-to-noise ratio for long loops. Fig. 1 shows results for the opposite of the logarithm of Wilson loops of different widths r/a (symbols of different colors) as a function of the loop length in lattice units L/a. The plot displays the results from our simulations at $\beta = 10.4$. The comparison of results obtained from a naïve, brute-force computation (empty circles) and with our implementation of the multilevel algorithm (filled squares) clearly shows that the latter are in complete agreement with the former for short loops, and that the multilevel algorithm outperforms the brute-force approach for large values of L, where the numerical values obtained with the latter are affected by dramatic loss of relative precision.

Our results for the string tension in lattice units, as a function of β , are reported in table 1, which also shows the sizes of the lattices on which the corresponding simulations were carried out (all these zero-temperature simulations were performed on hypercubic lattices of size L_s^4), the range of r/a values used in the fit (including both extrema), as well as the results for the constant term in the Cornell potential in lattice units and the reduced χ^2 . Note that these are two-parameter fits to eq. (2.10), while, as mentioned in section 2, the 1/r term is fixed to be the Lüscher term [123]. In principle, for data at small r/aone could use an improved definition of the lattice distance [126, 142], however this type

⁶Note that eq. (2.19) reveals one technical challenge in this computation: on the one hand, as we mentioned above, the simulations have to be carried out at values of the coupling in the region analytically connected to the continuum limit, i.e. $\beta > \beta_c$. In practice, this corresponds to relatively fine lattice spacings, or $N_t \gtrsim 5$. On the other hand, the N_t^4 factor appearing on the right-hand side of eq. (2.19) shows that the physical signal is encoded in a difference of average plaquette values $\langle U_p \rangle_0$ and $\langle U_p \rangle_T$ (both of which remain finite), that becomes increasingly small when the continuum limit is approached. In practice, the computational costs due to this technical aspect severely restrict the range of N_t values which can be used, and, as a consequence, the lever arm to control the continuum limit.



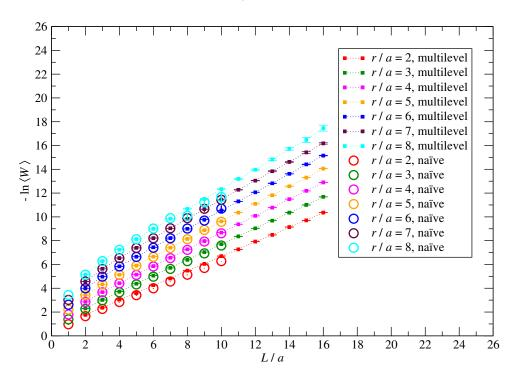


Figure 1. Comparison of Wilson loop expectation values (in logarithmic scale), as a function of the loop sizes, computed with and without the multilevel algorithm. The plot displays a sample of our results at a fixed lattice spacing, from simulations at $\beta = 10.4$.

of correction becomes rapidly negligible at large distances, and hence should not change significantly our estimates of σa^2 , which are dominated by infrared physics.

The values of σa^2 thus computed non-perturbatively can be interpolated by a fit to a suitable functional form, in order to get an expression for a as a function of β in the region of interest. In principle, this can be done in various ways (see, for example, refs. [126, 143, 144]), which, in particular, can include slightly different parametrizations of the discretization effects. One of the simplest possibilities is to fit our data for the logarithm of σa^2 to a polynomial of degree $n_{par} - 1$ in $(\beta - \beta_0)$, where β_0 is a value within the range of simulated data. Choosing $\beta_0 = 10.2$, a parabolic fit with three parameters, however, yields a large $\chi^2_{red} \simeq 6.4$. Different choices of β_0 and/or of $n_{par} \geq 3$ give interpolating functions that are only marginally different (within the uncertainties of the fitted parameters) and do not bring χ^2_{red} down to values close to 1. For example, using a cubic, rather than quadratic, polynomial, the fitted curve changes slightly, and the χ^2_{red} (using all points) changes from 6.4 to 5.2. These unsatisfactory results hint at discretization effects—an indication confirmed by that fact that, excluding the data corresponding to the coarsest lattice spacing,

β	L_s/a	r/a range	σa^2	aV_0	$\chi^2_{ m red}$
9.6	32	[4:7]	0.1335(77)	0.740(35)	0.4
9.8	32	[4:8]	0.0715(17)	0.7469(78)	1.7
10.0	32	[4:8]	0.0471(11)	0.7191(46)	0.12
10.2	32	[4:7]	0.03189(77)	0.6697(35)	1.04
10.4	32	[4:8]	0.02369(66)	0.6729(30)	0.87
10.8	32	[4:9]	0.01682(58)	0.6546(25)	1.82

Table 1. Summary of the fits of our Monte Carlo results for the static quark-antiquark potential, as a function of r, to the Cornell form eq. (2.10), for the string tension σ and the constant term V_0 , both in lattice units. The numerical results for V are obtained from the expectation values of large Wilson loops computed at zero temperature on lattices of size L_s^4 using the multilevel algorithm, according to the procedure discussed in sect. 2. The interval of distances r included in the fits and the corresponding reduced- χ^2 values are also shown.

at $\beta = 9.6$, from the fit, the $\chi^2_{\rm red}$ goes down to 2.2—and call for a modeling of our lattice results via a functional form that could (at least partially) account for lattice-cutoff systematics. Therefore, following ref. [143], we chose to interpolate the values for the string tension in lattice units computed non-perturbatively by a fit to

$$\sqrt{\sigma}a = \frac{c_1 f(\beta)}{1 + c_3 f^2(\beta)}, \qquad f(\beta) = e^{-c_2(\beta - \beta_0)},$$
(3.1)

with $\beta_0 = 9.9$. This yields $c_1 = 0.139(25)$, $c_2 = 0.450(99)$ and $c_3 = -0.42(10)$, with $\chi^2_{\rm red} = 0.73$. Among the systematic uncertainties affecting this scale setting are, for example, those related to the possibility of adding a $c_4 f^4(\beta)$ term in the denominator, or modifying the functional form for f (e.g. multiplying it by a polynomial in β): while not necessarily better-motivated from a theoretical point of view,⁷ these alternative parametrizations do not lead to significant changes in the determination of the scale. The curve obtained from the fit to eq. (3.1) is shown in fig. 2, together with the data; in addition to our results, we also show those obtained in ref. [81], which are essentially compatible with our interpolation (within its uncertainty).

From the results of our three-parameter fit to eq. (3.1), the lattice spacing a could be determined at any β value within the range of interpolation—provided one defines a physical value for the string tension σ : to make contact with real-world QCD, one can, for example, set $\sigma = (440 \text{ MeV})^2$. In addition, the derivative of $\ln(\sqrt{\sigma}a)$ with respect to β is also obtained as

$$-c_2 \frac{1 - c_3 f^2(\beta)}{1 + c_3 f^2(\beta)} \tag{3.2}$$

and the inverse of this quantity could be used in the computation of the trace of the energymomentum tensor Δ , according to eq. (2.19).

⁷In particular, the knowledge of terms predicted by one- or two-loop weak-coupling expansions is of little guidance in this range of couplings, far from the perturbative regime.

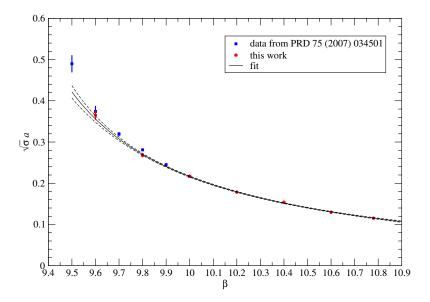


Figure 2. Results for the square root of the string tension in lattice units, as a function of the Wilson-action parameter β . The plot shows our simulation results (red circles) in comparison with those from ref. [81] (blue squares), as well as the interpolating function described by eq. (3.1) for the values of the parameters listed in the text (solid black curve), with the associated uncertainty (dashed black curves).

However, as we mentioned in sect. 2, a determination of the scale based on the extraction of r_0 or r_1 is better-suited for this theory. Thus we proceeded to evaluate the lattice spacing in units of r_1 , using the techniques described in ref. [126] (including, in particular, the tree-level improved definition of the lattice force introduced in ref. [142]). The results are shown in fig. 3, together with their fit to

$$\ln\left(\frac{a}{r_1}\right) = \sum_{j=0}^2 d_j (\beta - \beta_1)^j, \qquad (3.3)$$

with $\beta_1 = 10.1$. The fitted parameters are $d_0 = -1.4807(71)$, $d_1 = -0.916(10)$, $d_2 = 0.230(30)$ and the reduced χ^2 equals 1.37. Our results for r_1/a are reported in table 2.

Note that the scale setting in terms of the r_1 parameter also appears to be "cleaner" than the one based on the string tension, that we discussed above, and insensitive to discretization effects, within the precision of our data. For these reasons, we decided to use r_1 to set the scale in our simulations.

Next, we proceeded to simulations at finite temperature, which we carried out on lattices of sizes $N_s^3 \times N_t$ (in units of the lattice spacing), where the shortest size N_t defines the temperature via $T = 1/(aN_t)$, while $N_s \gtrsim 4N_t$. As we already pointed out, by virtue of ther-

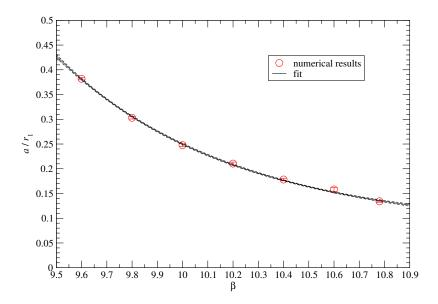


Figure 3. Results for the ratio of the lattice spacing over the r_1 scale, defined by eq. (2.12) in ref. [125], as a function of the Wilson action parameter β . The red symbols denote our numerical results, while the solid black curve and the dashed black lines indicate their fit to eq. (3.3) and the corresponding uncertainty.

β	r_1/a
9.6	2.618(15)
9.8	3.299(28)
10.0	4.037(46)
10.2	4.752(68)
10.4	5.609(81)
10.6	6.32(17)
10.78	7.45(10)

Table 2. Results for r_1/a obtained from our lattice computations at different values of β .

mal screening, an aspect ratio of the order of 4 (or larger) for the "temporal" cross-section of the system is known to provide a sufficient suppression of finite-volume effects in SU(N)gauge theories at the temperatures under consideration [113], while sizable corrections to the thermodynamic quantities are expected to appear at much higher temperatures [112]. Some tests on lattices of different spatial volume confirm that this is the case for G₂ Yang-Mills theory, too, and did not give us any evidence of significant finite-volume corrections.

The parameters of our simulations are summarized in table 3. In order to compute the

N_s	N_t	n_{β}	β -range
16	5	35	[9.62, 10.64]
32	6	60	[9.6, 10.78]
32	8	30	[9.8, 10.7]

Table 3. Parameters of the finite-temperature lattice calculations carried out in this work: N_s and N_t denote the lattice sizes along the space-like and time-like directions (in units of the lattice spacing), n_β denotes the number of β values simulated, for $\beta_{\min} \leq \beta \leq \beta_{\max}$. All simulations at finite temperature are carried out on lattices of sizes $(aN_s)^3 \times (aN_t)$, while those deep in the confined phase (i.e., approximately at T = 0) are performed on lattices of sizes $(aN_s)^4$.

pressure with respect to its value at a temperature close to zero, according to the method described in sect. 2, for each set of finite-temperature simulations we also carried out Monte Carlo simulations on lattices of sizes $(aN_s)^4$, at the same values of the lattice spacing.

The first task consists in identifying, for each value of N_t , the critical coupling corresponding to the transition from the confining to the deconfined phase: by varying β , the lattice spacing *a* can be tuned to $1/(N_tT_c)$. As mentioned in sect. 2, the transition from one phase to the other can be identified by monitoring how the distribution $\rho(P)$ of values of the spatially averaged, bare Polyakov loop *P* varies with β . The confining phase is characterized by a distribution with a peak near zero,⁸ while in the deconfined phase $\rho(P)$ has a maximum at a finite value of *P*, and the transition (or crossover) region can be identified as the one in which $\rho(P)$ takes a double-peak structure, with approximately equal maxima. An example of such behavior is shown in fig. 4, where we plotted the distribution of values of Polyakov loops from lattices with $N_t = 6$ and $N_s = 32$, at three different β values, namely 9.76, 9.765 and 9.77 (corresponding to three different values of the lattice spacing, and, hence, of the temperature).

More precisely, in any finite-volume lattice this identifies a pseudo-critical coupling: as usual, the existence of a phase transition is only possible for an infinite number of degrees of freedom, namely in the thermodynamic, infinite-volume, limit. Thus, the actual critical point corresponding to the thermodynamic phase transition is obtained by extrapolation of the pseudo-critical couplings to the infinite-volume limit.

A more accurate method to determine the location and nature of the transition is based on the study of the Binder cumulant [145-147]

$$B = 1 - \frac{\langle P^4 \rangle}{3 \langle P^2 \rangle^2},\tag{3.4}$$

which is especially useful in computationally demanding problems (see ref. [148, appendix] for an example). For a system in the thermodynamic limit, B takes the value zero if the expectation value of P vanishes, while it tends to 2/3 for a pure phase in which the expectation value of P is finite. Thus, for a second-order phase transition, the values of

⁸The fact that, even in the low-temperature regime, the peak is not exactly at zero is related to the absence of an exact center symmetry in this theory, and to the fact that, as a consequence, the trace of the Polyakov loop is not an actual order parameter.

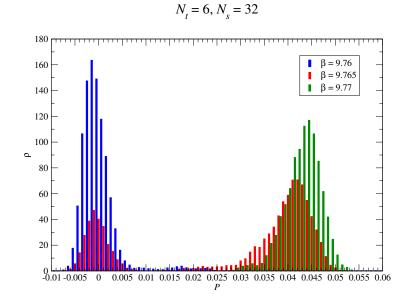


Figure 4. The distribution of values for the spatially-averaged Polyakov loop P at three different temperatures, as obtained from simulations on lattices with $N_t = 6$ and $N_s = 32$ at $\beta = 9.76$ (blue histograms), at $\beta = 9.765$ (red histograms) and at $\beta = 9.77$ (green histograms), reveals the transition from a confining phase at low temperature, in which $\rho(P)$ has a peak close to zero, to a deconfining one at high temperature, in which ρ has a global maximum for a finite value of P.

the Binder cumulant interpolate between these two different limits at "small" and "large" β (i.e. at low and at high temperature, respectively). As the system volume is increased, the Binder cumulant tends to become a function with a sharper and sharper increase in the region corresponding to the critical β . The critical coupling in the thermodynamic limit can thus be estimated from the crossing of these curves. On the other hand, in the presence of a first-order phase transition, in the thermodynamic limit the Binder cumulant tends to 2/3 in both phases, whereas it develops a deep minimum near the transition point [149] (see also ref. [150] for a discussion).

For our present problem, however, this type of analysis is complicated by the fact that in the thermodynamic limit the expectation value of P in the confining phase is finite, but very small. As a consequence, the behavior that can be observed in numerical simulations for manageable lattice sizes is somewhat different from what one would expect for a firstorder phase transition. We studied B for different values of the simulation parameters: one example is shown in figure 5, which refers to simulations on lattices with $N_t = 8$ sites in the Euclidean-time direction, at different values of β and for different spatial volumes. Note that, despite the technical challenge that we just mentioned, the values of B vary rapidly within a narrow β -interval, allowing one to locate the (pseudo-)critical point with quite good precision.

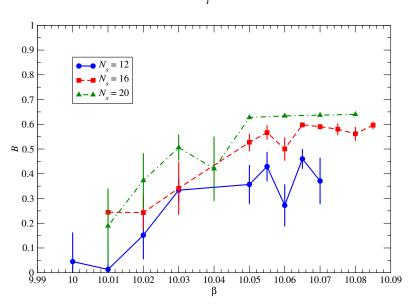


Figure 5. The values of the Binder cumulant *B* defined in eq. (3.4), obtained from lattices of different spatial volume (denoted by symbols of different colors) at fixed N_t (here, $N_t = 8$), reveal the location of the (pseudo-)critical β at which the deconfinement transition takes place (in this case 10.04 ± 0.03).

For our present purposes, however, the main qualitative features of the thermal deconfinement transition in G₂ Yang-Mills theory are already revealed by how the Monte Carlo history of the spatially averaged Polyakov loop and the $\rho(P)$ distribution vary with β and the lattice volume. For β values equal to (or larger than) the critical one, the former exhibits tunneling events between different vacua, which become increasingly rare when the lattice volume grows. This suggest that the passage from the confining to the deconfined phase is a transition of first order. Accordingly, the peaks in the ρ distribution at criticality tend to become separated by an interval of P values, whose probability density is exponentially suppressed when the lattice volume increases.

As an example, in fig. 6 we show the distribution of P values obtained from simulations at the critical point for fixed $N_t = 8$ and fixed lattice spacing, for spatial volumes $(12a)^3$ and $(16a)^3$.

Our observation of a first-order deconfining transition confirms the results of earlier lattice studies of this model [82, 83].

Having set the scale and determined the critical coupling for different values of N_t , we proceed to the computation of equilibrium thermodynamic quantities at different lattice spacings, and to the discussion of their extrapolation to the continuum limit. As pointed out in sect. 2, the static observables of interest in this work are related to each other by

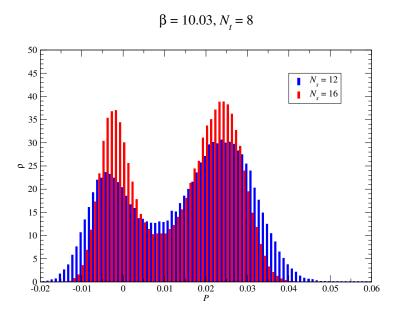


Figure 6. Distribution of values of the spatially-averaged Polyakov loop P close to the deconfinement transition, from simulations on lattices of fixed spacing (and Euclidean time extent) and different spatial volumes, corresponding to $N_s = 12$ (blue histograms) and $N_s = 16$ (red histograms).

elementary thermodynamic identities. Since our numerical determination of the equation of state is based on the integral method introduced in ref. [135], the quantity which is computed most directly is the trace of the energy-momentum tensor Δ : as shown by eq. (2.19), it is just given by the difference between the expectation values of the plaquette at zero and at finite temperature, up to a β -dependent factor. The results from our simulations (at different values of N_t) for the dimensionless Δ/T^4 ratio are shown in fig. 7, as a function of the temperature (in units of the critical temperature). Note that the data from simulation ensembles at different N_t are close to each other, indicating that discretization effects are under good control.

To get results in the continuum limit, we first interpolated our results from each N_t data set with splines, and then tried to carry out an extrapolation to the $a \to 0$ limit, by fitting the values interpolated with the splines (at a sufficiently large number of temperatures) as a function of $1/N_t^2$, including a constant and a linear term.

The first of these two steps is done as follows: we split the data sets in $n_{\rm int}$ intervals defined by $n_{\rm int} - 1$ internal knots, and compute $n_{\rm int} + 3$ (or $n_{\rm int} + 2$) basis splines (B-splines): they define a function basis, such that every spline can be written as a linear combination of those. The systematic uncertainties involved in the procedure are related to the choice of the number of knots, and to the spline degree (quadratic or cubic); these uncertainties can be estimated by comparing the χ^2 values obtained for different choices, and turn out

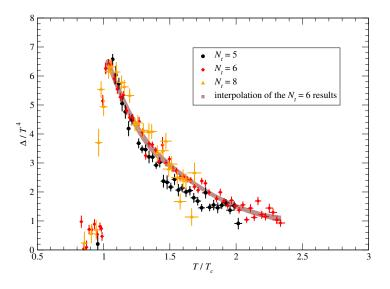


Figure 7. Trace of the energy-momentum tensor, in units of T^4 , as a function of the temperature T (in units of T_c). Results obtained from simulations on lattices with different N_t are denoted by different symbols: black circles for $N_t = 5$, red diamonds for $N_t = 6$, orange triangles for $N_t = 8$. The errorbars shown in the plot account for the statistical uncertainties in the computation of the average plaquettes in eq. (2.19), as well as for statistical and systematic uncertainties related to the non-perturbative determination of the scale and of the critical coupling for each β . The brown band denotes the interpolation of our results from the ensembles corresponding to $N_t = 6$. As discussed in the text, such curve turns out to be essentially compatible with the results obtained from an attempt to carry out the continuum extrapolation (up to small deviations in the latter, which are likely due to statistical effects). Thus, we present the brown curve as an approximate estimate of the continuum limit.

not to be large.

As for the second step (the pointwise extrapolation to the continuum limit), however, we observed that it leads to results which are mostly compatible with the curve obtained from the interpolation of the $N_t = 6$ data set, except for a few (limited) regions, in which the extrapolation is affected by somewhat larger errorbars—an effect likely due to statistical fluctuations in the ensemble obtained from the finest lattice, which tend to drive the continuum extrapolation. Since the latter effects are obviously unphysical, for the sake of clarity of presentation we decided to consider the curve obtained from interpolation of our $N_t = 6$ data (with the associated uncertainties) as an estimate of the continuum limit. This curve corresponds to the brown band plotted in fig. 7.

Our results for the trace anomaly reveal two very interesting features:

1. When expressed per gluon degree of freedom, i.e. dividing by $2 \times d_a$ (where 2 is the number of transverse polarizations for a massless spin-1 particle in 3 + 1 spacetime dimensions, and d_a is dimension of the gluon representation, i.e. $d_a = 14$ for G₂, and

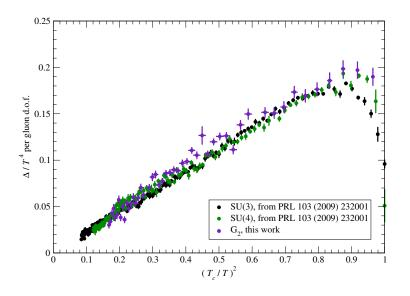


Figure 8. When normalized per gluon d.o.f., the values of Δ/T^4 obtained in G₂ Yang-Mills theory (indaco symbols) are compatible with those obtained in theories with a generic SU(N) gauge group (in particular, here we show the results for N = 3, denoted by black symbols, and for N = 4, displayed by green symbols, obtained in ref. [151] at $N_t = 5$). All G₂ results displayed here were obtained from simulations at $N_t = 6$. Note that in this figure the data are plotted against $(T_c/T)^2$, in order to reveal the approximately perfect proportionality between Δ and T^2 in the deconfined phase (at least in the temperature range investigated in this work, up to a few times T_c): with this choice of axes, this feature manifests itself in the linear behavior observed in the plot.

 $d_{\rm a} = N^2 - 1$ for SU(N) gauge group), the results for Δ/T^4 agree with those obtained in SU(N) Yang-Mills theories.

2. In the deconfined phase (at temperatures up to a few times the deconfinement temperature), Δ is nearly perfectly proportional to T^2 .

This is clearly exhibited in fig. 8, where our lattice results for $\Delta/(2d_{\rm a}T^4)$ at $N_t = 6$ are plotted against $(T_c/T)^2$, together with analogous results for the SU(3) and SU(4) theories (at $N_t = 5$) from ref. [151].⁹ The collapse of data obtained in theories with different gauge groups is manifest, as is the linear dependence on $1/T^2$ in the temperature range shown (implying that Δ is approximately proportional to T^2).

These features were already observed in SU(N) gauge theories, both in four [151–155] and in three [156, 157] spacetime dimensions (the latter provide an interesting theoretical laboratory: see, e.g., ref. [158] and references therein).

Integrating the plaquette differences used to evaluate Δ/T^4 , the pressure (in units of T^4) is then computed according to eq. (2.18) for each N_t . In principle, one could then

⁹Note that cutoff effects at $N_t \ge 5$ are already rather small, so it is meaningful to compare $N_t = 5$ data with those obtained from simulations at $N_t = 6$, at least within the precision of our results.

extrapolate the corresponding results to the continuum limit; however, like for the trace anomaly, it turns out that, at the level of precision of our lattice data, this leads to results which are essentially compatible with those from our $N_t = 6$ ensemble (within uncertainties, including those related to the extrapolation systematics). Therefore, in fig. 9 we show the results for p/T^4 obtained by numerical integration of the curve interpolating the $N_t = 6$ data (solid red curve): this curve can be taken as an approximate estimate of the continuum limit (up to an uncertainty defined by the band within the dashed red curves). As one can see, at the highest temperatures probed in this work the pressure is growing very slowly (due to the logarithmic running of the coupling with the typical energy scale of the thermal ensemble, which is of the order of T) and tending towards its value in the Stefan-Boltzmann limit¹⁰

$$\left(\frac{p}{T^4}\right)_{\rm SB} = \frac{14}{45}\pi^2,$$
 (3.5)

so that at temperatures $T \leq 3T_c$ the system is still relatively far from a gas of free gluons. Fig. 9 also shows our results for the energy density in units of the fourth power of the temperature (ϵ/T^4 , solid blue curve) and for the entropy density in units of the cube of the temperature (s/T^3 , solid green curve), respectively determined according to eq. (2.15) and to eq. (2.20). Like for the pressure, the uncertainties affecting these two quantities are denoted by the bands enclosed by the dashed curves. In the same figure, we also show the values of these quantities in the free limit of the G₂ lattice Yang-Mills theory (with the Wilson discretization) for a lattice with $N_t = 6$ [157, 159, 160]: these values are denoted by the dotted lines on the right-hand side of the plot.

4 Discussion

The features of this exceptional group (in particular: the fact that it has a trivial center) make the G_2 Yang-Mills model very interesting for a comparison with gauge theories based on classical simple Lie groups. As we discussed, previous works already showed that at zero temperature this model bears several qualitative similarities with QCD: the physical spectrum does not contain colored states, and the potential associated with a pair of static color sources is linearly rising at intermediate distances—before flattening out at very large distances, due to dynamical string-breaking. However, a difference with respect to QCD (in which the color charge is screened by creation of dynamical quark-antiquark pairs, which are absent in pure Yang-Mills theory) is that in G_2 Yang-Mills theory screening is due to gluons. At finite temperature, there is numerical evidence that this theory has a first-order deconfinement phase transition (at which the average Polyakov loop modulus jumps from small to finite values), even though this transition is not associated with the breaking of center symmetry [82].

¹⁰Strictly speaking, the Stefan-Boltzmann value of p/T^4 in the *lattice* theory at finite N_t is different from (in particular: larger than) the continuum one: for $N_t = 6$ and for the Wilson gauge action used in this work, the correction is approximately 13%. For a detailed derivation, see ref. [157, eqs. (A.5) and (A.6)] and refs. [159, 160]. The horizontal dotted lines on the right-hand side of fig. 9, showing the Stefan-Boltzmann limits for the three observables plotted, take this correction into account.

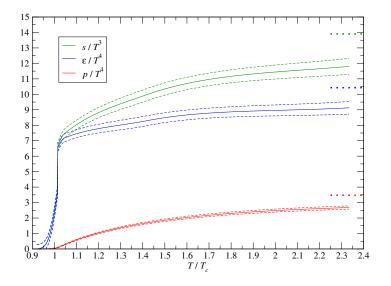


Figure 9. Our estimate for the pressure p in units of T^4 (solid red curve), for the energy density ϵ in units of T^4 (solid blue curve) and for the entropy density s in units of T^3 (solid green curve), as obtained by numerical integration of our results for Δ/T^4 from the $N_t = 6$ ensemble, and according to eq. (2.15) and to eq. (2.20), as discussed in the text. The dashed curves indicate the uncertainties affecting each of these observables. These quantities are shown as a function of the temperature T, in units of deconfinement temperature T_c . The dotted horizontal lines on the right-hand side of the picture represent the values of these observables in the free limit, for the Wilson discretization on a lattice with $N_t = 6$.

Our lattice results confirm the first-order nature of the deconfinement transition in G₂ Yang-Mills theory at finite temperature. This is in agreement with analytical studies available in the literature. In particular, a semiclassical study of the confinement/deconfinement mechanism in different Yang-Mills theories was presented in ref. [86] (a related study, discussing the inclusion of fundamental fermionic matter, is reported in ref. [93], while a generalization to all simple Lie groups has been recently presented in ref. [96]). Generalizing a previous study for the SU(2) case [161], the authors of ref. [86] showed how the properties of the high-temperature phase of a generic Yang-Mills theory can be understood, by studying its $\mathcal{N} = 1$ supersymmetric counterpart on $\mathbb{R}^3 \times S^1$, and by continuously connecting the supersymmetric model to the pure Yang-Mills theory, via soft supersymmetry-breaking induced by a finite gluino mass. This analytical study is possible, by virtue of the fact that, when the S^1 compactification length L becomes small, the theory can be reliably investigated by means of semi-classical methods.¹¹ In particular, analyzing the effective potential describing the eigenvalues of the Polyakov line, it turns out that:

¹¹Note that, since *periodic* boundary conditions are imposed along the compactified direction for all fields (including fermionic ones), the transition in the supersymmetric theory is a *quantum*—rather than a *thermal*—one.

- The phase transition is driven by the competition between terms of perturbative origin [162–165], Bogomol'nyi-Prasad-Sommerfield monopole-instantons, and Kaluza-Klein monopole-instantons (which tend to make the Polyakov-line eigenvalues collapse, namely to break center symmetry) and neutral bions (that stabilize the center).¹²
- This confining/deconfining mechanism is common to all non-Abelian theories, irrespective of the underlying gauge group. The order of the deconfining transition, however, does depend on the gauge group: for the SU(2) case, the mechanism predicts the existence of a second-order transition, whereas for SU($N \ge 3$) and for G₂ the transition is a discontinuous one.

Regarding the latter point, it is worth mentioning that in ref. [169] it was conjectured that the order of the deconfinement phase transition should be determined by the number of gluon degrees of freedom: for larger Lie groups, the passage from the confining phase (in which the number of hadronic states is independent of the size of the gauge group) to the deconfined phase (in which the number of colored states *does* depend on the group size) corresponds to a more abrupt change in the number of relevant degrees of freedom, that can make the transition of first order. The problem has also been studied in lattice simulations in 2 + 1 spacetime dimensions (in which each of the gluon color components has one rather than two—transverse degree of freedom): there, the deconfinement transition is of second order for SU(2) [170, 171] and SU(3) [172, 173] Yang-Mills theories (and the critical indices agree with the Svetitsky-Yaffe conjecture [174]). For the SU(4) theory in 2 + 1dimensions, the order of the deconfinement transition is particularly difficult to identify: it has been studied in refs. [175-177], and the most recent results indicate that the transition is probably a weakly first-order one [176, 177]. For SU(5) gauge group, the transition is a stronger first-order one [177, 178], like for SU(N > 5) [177]. These results confirm that, like in 3+1 dimensions, also in 2+1 dimensions the order of the transition depends on the number of gluon degrees of freedom, with a passage from a continuous to a discontinuous transition when the number of gluon degrees of freedom in the deconfined phase exceeds a number around 15 (see also ref. [89] for further comments about this issue); since the number of gluon degrees of freedom in G_2 Yang-Mills theory in 2 + 1 dimensions is 14, it would be interesting to investigate whether the transition is of first or of second order.

In addition, the results of our lattice simulations also show that the equilibrium thermodynamic observables in this theory are quantitatively very similar to those determined in previous studies of the SU(N) equation of state [151, 153, 154]. In fact, rescaling the various thermodynamic quantities by the number of gluon degrees of freedom, we found that the observables per gluon component in the deconfined phase of G₂ Yang-Mills theory are essentially the same as in SU(N) theories. This is consistent with the observation (based on an analysis of the gluon propagator in Landau gauge) that confinement and deconfinement should not be qualitatively dependent on the gauge group [88]. The same independence from the gauge group has also been observed in the numerical study of Polyakov loops in

 $^{^{12}}$ For further details about these topological objects, see also refs. [166–168] and references therein.

different representations in SU(N) gauge theories [114]: the quantitative similarities with results in the SU(3) theory [179–181] are suggestive of common dynamical features.

In particular, our data show that, in the deconfined phase of G_2 Yang-Mills theory, the trace of the stress-energy tensor Δ is nearly exactly proportional to T^2 for temperatures up to a few times the critical deconfinement temperature T_c . This peculiar behavior was first observed in SU(3) Yang-Mills theory [152] (see also ref. [155] for a more recent, high-precision study) and discussed in refs. [182–186]. Later, it was also observed in numerical simulations of gauge theories with SU(N > 3) [151, 153, 154]. A dependence on the square of the temperature is hard to explain in perturbative terms (unless it accidentally results from cancellations between terms related to different powers of the coupling). Actually, at those, relatively low, temperatures, most likely the gluon plasma is not weakly coupled and non-perturbative effects probably play a non-negligible rôle [187, 188]. While one could argue that this numerical evidence in a relatively limited temperature range may not be too compelling, it is interesting to note that lattice results reveal the same T^2 -dependence also in 2 + 1 spacetime dimensions [156, 157] (for a discussion, see also ref. [189] and references therein). Note that, in the latter case, due to the dimensionful nature of the gauge coupling g, the relation between g^2 and the temperature is linear, rather than logarithmic.

Another interesting recent analytical work addressing the thermal properties of G_2 Yang-Mills theory was reported in ref. [94] (see also ref. [97]): following an idea discussed in refs. [91, 182, 190, 191], in this article the thermal behavior of the theory near T_c is assumed to depend on a condensate for the Polyakov-line eigenvalues, and the effective action due to quantum fluctuations in the presence of this condensate is computed at two loops. The somewhat surprising result is that the two-loop contribution to the effective action is proportional to the one at one loop: this holds both for SU(N) and for G_2 gauge groups. In order to derive quantitative predictions for the pressure and for the Polyakov loop as a function of the temperature, however, non-perturbative contributions should be included, as discussed in ref. [91]. More precisely, the effective description of the deconfined phase of Yang-Mills theories presented in ref. [91] is based on the assumption that, at a given temperature, the system can be modeled by configurations characterized by a constant (i.e. uniform in space) Polyakov line, and that the partition function can be written in terms of an effective potential for the Polyakov-line eigenvalues. By gauge invariance, the Polyakov line can be taken to be a diagonal matrix without loss of generality. For SU(N) gauge groups, the N eigenvalues of this matrix are complex numbers of modulus 1. Since the determinant of the matrix equals 1, the eigenvalues' phases are constrained to sum up to 0 mod 2π . It is convenient to define rescaled phases (to be denoted as **q**), that take values in the real interval between -1 and 1; one can then write an effective potential $\mathcal{V}(\mathbf{q},T)$, which includes different types of contributions (of perturbative and non-perturbative nature). For the G_2 gauge group, the construction exploits the fact that G_2 is a subgroup of SO(7), which, in turn, is a subgroup of SU(7). Starting from SU(7), these conditions reduce the number of independent components of \mathbf{q} down to 2, the rank of G_2 . Thus, the effective potential can take the form

$$\frac{\mathcal{V}(\mathbf{q},T)}{T^4} = -\frac{14}{45}\pi^2 + \frac{4}{3}\pi^2 V_2(\mathbf{q}) - \frac{4\pi^2 T_c^2}{3T^2} \left[c_1 V_1(\mathbf{q}) + c_2 V_2(\mathbf{q}) + c_3 + d_2 V_2^{(7)}(\mathbf{q}) \right], \quad (4.1)$$

where the first term on the right-hand side simply gives the free-energy density for the freegluon gas (according to eq. (3.5) and to the p = -f identity), the next term is the leading perturbative contribution, which can be expressed in terms of Bernoulli polynomials, while the terms within the square brackets are expected to mimic effects relevant close to the deconfinement transition (note the presence of the coefficient proportional to T_c^2 , related to non-perturbative physics, in front of the square brackets): see ref. [91] for the precise definitions and for a thorough discussion.

The effective potential in eq. (4.1) depends on the unknown coefficients c_1 , c_2 , c_3 and d_2 , which, in principle, could be fixed using our data. We carried out a preliminary study in this direction, finding that (with certain, mild assumptions) it is indeed possible to fix values for c_1 , c_2 , c_3 and d_2 yielding Δ/T^4 values compatible with our lattice data. However, the quality of such determination is not very good, because the parameters appear to be cross-correlated and/or poorly constrained. Without imposing additional restrictions, an accurate determination of these parameters would require data of extremely high precision (and a genuine, very accurate continuum extrapolation).

After fixing the parameters of the effective potential defined in eq. (4.1), it would be interesting to test, whether the model correctly predicts the behavior of other observables computed on the lattice near the deconfining transition: this is a task that we leave for the future.

5 Conclusions

The present lattice study of the G_2 Yang-Mills model at finite temperature confirms that this gauge theory has a finite-temperature deconfining phase transition. In agreement with earlier lattice studies [82, 83], we found that the latter is of first order, as predicted using semi-classical methods applicable to all simple gauge groups [86]. In particular, the nature of the deconfinement transition, determined by the form of the effective potential experienced by the Polyakov-loop eigenvalues, results from the competition of different topological objects (and perturbative effects [162]): neutral bions (which generate repulsion among the eigenvalues) and magnetic bions, as well as monopole-instantons (which generate attraction among eigenvalues, like the perturbative terms).

The study of the equation of state that we carried out also shows that the equilibrium thermal properties of G_2 gauge theory are qualitatively and quantitatively very similar to those of all SU(N) theories (up to a trivial proportionality to the number of gluon degrees of freedom), and are compatible with the predictions from recent analytical studies, like those reported in refs. [91, 92, 94]. Recently, analogous conclusions have also been reached for supersymmetric theories [192, 193], using an approach inspired by ref. [194]. These results corroborate the idea of *universality* in the thermal behavior of confining gauge theories. To summarize with a pun, one could say that the exceptional thermodynamics in the title of the present paper "is not so exceptional, after all".

Our findings are also interesting to understand the rôle that different topological excitations play in confinement, and give indications about the non-perturbative dynamics relevant at temperatures close to deconfinement, where truncated weak-coupling expansions are no longer quantitatively accurate.

This work could be generalized along various directions. The temperature range that we investigated could be extended, possibly in combination with the technical refinement of using an improved version of the gauge action, as was done for SU(3) Yang-Mills theory in ref. [155]. It is worth remarking that the multilevel algorithm used to set the scale in the present work has been recently generalized to improved actions [195]. With sufficient computational power, it would be interesting to compare the behavior of the thermodynamic quantities in the confining phase with a gas of free glueballs, possibly modeling the spectrum of excited states in terms of a vibrating bosonic string. This type of comparison was successfully carried out in ref. [196] for SU(3) Yang-Mills theory in 3 + 1 dimensions and in ref. [197] for SU(N) theories in 2 + 1 dimensions. In fact, the investigation of finite-temperature G₂ Yang-Mills theory in 2 + 1 dimensions could be another possible generalization of this work: as we already remarked in sect. 4, the identification of the order of the deconfinement transition in that theory would be particularly interesting.

One could also extend the investigation of the theory, by looking at other observables in the deconfined phase, in particular going beyond those characterizing the equilibrium properties of the QCD plasma. While the present study addresses a model which is interesting as a theoretical test bed, but which is not physically realized in nature, ultimately our aim is to achieve a deeper understanding of phenomenologically relevant aspects of strong interactions at finite temperature. In particular, transport properties describing the real-time evolution of conserved charge densities in the QGP are of the utmost relevance for experimentalists and theorists alike. The lattice investigation of these quantities, however, is particularly challenging (see ref. [53] for a detailed discussion), and until recently has been mostly limited to the SU(3) theory. Given the aspects of *universality* that seem to emerge from the present study and from previous works, it would be interesting to investigate, whether also the spectral functions related to different transport coefficients in G₂ Yang-Mills are qualitatively and quantitatively similar to those extracted in the SU(3) theory—albeit this may prove computationally very challenging.

Another possible generalization would be to investigate the equation of state in a Yang-Mills theory based on another exceptional gauge group. The "most natural" candidate would be the one based on F_4 : this group has rank 4 and dimension 52 and, like G_2 , its center is trivial. The smallest non-trivial irreducible representation of this group, however, is 26dimensional, making lattice simulations of this Yang-Mills theory much more demanding from a computational point of view. We are not aware of any previous lattice studies of F_4 gauge theory.

Acknowledgments

This work is supported by the Spanish MINECO (grant FPA2012-31686 and "Centro de Excelencia Severo Ochoa" programme grant SEV-2012-0249). We thank C. Bonati, F. Buisseret, P. de Forcrand, A. Dumitru, J. Greensite, K. Holland, C. Korthals Altes, M. Pepe,

R. Pisarski and U.-J. Wiese for helpful discussions and comments. The simulations were performed on the PAX cluster at DESY, Zeuthen.

A General properties of the G_2 group and of its algebra

In this appendix we summarize some basic facts about the G_2 group and its algebra. Our discussion mostly follows ref. [74], although (where appropriate) we also provide some additional technical details—in particular as it concerns the representation theory.

 G_2 is the smallest of the five exceptional simple Lie groups, with dim $G_2 = 14$. It is a subgroup of SO(7) and coincides with the automorphism group of the octonions. Equivalently, it can be defined as the subgroup of GL(7) preserving the canonical differential 3-form (given by the canonical bilinear form taking the cross product of two vectors as its second argument). G_2 has an SU(3) subgroup, and $G_2/SU(3)$ is isomorphic to the six-dimensional sphere S^6 [115]. This allows one to decompose a generic G_2 element as the product of a matrix associated with an element of S^6 , times an SU(3) matrix: for an explicit realization, see ref. [82, appendix A]. Another subgroup of G_2 is SO(4) [198].

The Lie algebra of the G_2 generators has dimension 14 and rank 2: its Cartan matrix is

$$\begin{bmatrix} 2 & -3 \\ -1 & 2 \end{bmatrix},\tag{A.1}$$

so that the Π -system includes a long and a short root, at a relative angle $5\pi/6$ (a unique property among all simple Lie algebras). There exist two fundamental representations, which are seven- and fourteen-dimensional, respectively. The weight diagram of the 7dimensional fundamental representation is given by the vertices of a regular hexagon, plus its center. The representation of dimension 14 is the adjoint representation: its weight diagram is given by the vertices of a hexagram, with the addition of two points at its center.

The irreducible representations can be unambiguously labeled by two non-negative integers, (λ_1, λ_2) ; all of the irreducible representations can be cast in real form. The dimension (d) of a generic irreducible representation of label (λ_1, λ_2) is given by the Weyl dimension formula

$$d = \frac{(2\lambda_1 + 3\lambda_2 + 5) \cdot (\lambda_2 + 1) \cdot (\lambda_1 + 3\lambda_2 + 4) \cdot (\lambda_1 + \lambda_2 + 2) \cdot (\lambda_1 + 1) \cdot (\lambda_1 + 2\lambda_2 + 3)}{120}.$$
(A.2)

The trivial representation corresponds to (0,0), whereas the fundamental representation of dimension 7 is associated with labels (1,0), while the adjoint corresponds to (0,1). As a curiosity, note that the dimension of the representation (9,9) is exactly one million. All irreducible representations of dimension not larger than 10^5 are listed in table 4.

Tensor products of irreducible representations are not, in general, irreducible. However, they can be decomposed into sums of irreducible representations. For G_2 , the most straightforward algorithm to compute the decomposition of tensor products of irreducible representations is the one based on girdles (see ref. [200] and references therein), which can be briefly summarized as follows.

(λ_1, λ_2)	d	(λ_1,λ_2)	d	(λ_1,λ_2)	d	(λ_1,λ_2)	d
(0,0)	1	(6,1)	3003	(3, 5)	18304	(4, 6)	53599
(1,0)	7	(9, 0)	3289	(6, 3)	19019	(7, 4)	55614
(0,1)	14	(0, 6)	3542	(0,9)	19096	(2, 8)	56133
(2,0)	27	(3,3)	4096	(2, 6)	19278	(11, 2)	56133'
(1,1)	64	(2, 4)	4914	(8,2)	19683	(3,7)	57344
(0,2)	77	(1, 5)	4928	(14, 0)	20196	(9,3)	59136
(3,0)	77'	(7, 1)	4928 '	(11, 1)	24192	(18, 0)	59983
(4,0)	182	(10, 0)	5005	(5,4)	24948	(14, 1)	61047
(2,1)	189	(5, 2)	5103	(15, 0)	27132	(0, 12)	67158
(0,3)	273	(0,7)	6630	(9,2)	28652	(6, 5)	69160
(1,2)	286	(4, 3)	7293	(7,3)	28672	(1, 10)	74074
(5,0)	378	(11, 0)	7371	(1,8)	29667	(12, 2)	76076
(3,1)	448	(8, 1)	7722	(0, 10)	30107	(19, 0)	76153
(6,0)	714	(6, 2)	8372	(4,5)	30107'	(8, 4)	79002
(2,2)	729	(3, 4)	9177	(3, 6)	33495	(15, 1)	80256
(0,4)	748	(1, 6)	9660	(12,1)	33592	(5, 6)	81081
(1,3)	896	(2,5)	10206	(2,7)	33858	(10, 3)	81719
(4,1)	924	(12, 0)	10556	(16, 0)	35853	(2,9)	88803
(7,0)	1254	(0, 8)	11571	(6,4)	37961	(4,7)	89726
(3,2)	1547	(9,1)	11648	(10,2)	40579	(3,8)	93093
(5,1)	1728	(5,3)	12096	(8,3)	41769	(20, 0)	95634
(0,5)	1729	(7, 2)	13090	(0, 11)	45695	(0, 13)	96019
(2,3)	2079	(13, 0)	14756	(13,1)	45696	(7, 5)	99008
(8,0)	2079'	(4, 4)	15625	(5,5)	46656		
(1,4)	2261	(10, 1)	17017	(17,0)	46683		
(4,2)	2926	(1,7)	17472	(1,9)	47872		

Table 4. The smallest irreducible representations of the G_2 group, sorted by increasing dimension d, up to 10^5 . 1 denotes the trivial representation, while 7 and 14 denote the two fundamental representations (14 being the adjoint representation). Non-equivalent irreducible representations of the same dimension are distinguished by a prime sign (we conventionally choose to use the prime sign for the representation with the largest value of λ_1). Note that, in contrast to the claim of ref. [199], there exists only one irreducible representation of dimension 28652.

In the real vector space of dimension equal to the rank n of the group $(\mathbb{R}^2$ in this case) with coordinates x_1, \ldots, x_n , consider t distinct points $P^{(i)} = \left(P_1^{(i)}, \ldots, P_n^{(i)}\right)$, with $i = 1, \ldots, t$, and define the corresponding set of points S by assigning integer multiplicities $k^{(i)}$ to each $P^{(i)}$:

$$S = \left\{ \left(P^{(1)}; k^{(1)} \right), \dots, \left(P^{(t)}; k^{(t)} \right) \right\}.$$
 (A.3)

A generic set of points $\mathcal S$ can then be uniquely associated with a Laurent polynomial in n

variables

$$\sigma(x_1, \dots x_n) = \sum_{i=1}^t k^{(i)} \left(\prod_{j=1}^n x_j^{P_j^{(i)}} \right),$$
(A.4)

and the operations of addition, subtraction, multiplication and division of sets of points are then defined by the result of the same operations on the associated polynomials.

The girdle $\xi(\lambda_1, \ldots, \lambda_n)$ of a representation of a group is then a particular set of points, with certain well-defined multiplicities: for G₂, the girdles are irregular dodecagons, that are symmetric with respect to both the x_1 and x_2 axes, and whose vertices in the first quadrant are listed in table 5. The multiplicities associated with the vertices in the other quadrants are also ±1, and are alternating around the dodecagon.¹³

i	$P_1^{(i)}$	$P_2^{(i)}$	$k^{(i)}$
1	$(2\lambda_1 + 3\lambda_2 + 5)/\sqrt{48}$	$(\lambda_2 + 1)/4$	1
2	$(\lambda_1 + 3\lambda_2 + 4)/\sqrt{48}$	$(\lambda_1 + \lambda_2 + 2)/4$	-1
3	$(\lambda_1 + 1)/\sqrt{48}$	$(\lambda_1 + 2\lambda_2 + 3)/4$	1

Table 5. Coordinates and multiplicity coefficients of the points belonging to the girdle associated with the G₂ representation of label (λ_1, λ_2) , within the first quadrant of the \mathbb{R}^2 plane. Note that, in each coordinate, the constant term equals the sum of the coefficients of λ_1 and λ_2 .

The character of a given representation with label (λ_1, λ_2) is given by the ratio of polynomials of two girdles:

$$\chi(\lambda_1, \lambda_2) = \frac{\xi(\lambda_1, \lambda_2)}{\xi(0, 0)}.$$
(A.5)

This allows one to decompose arbitrary tensor products of irreducible representations using the fact that, since

$$\chi(\lambda_1, \lambda_2)\chi(\mu_1, \mu_2) = \sum_{(\nu_1, \nu_2)} q_{(\nu_1, \nu_2)}\chi(\nu_1, \nu_2),$$
(A.6)

one also has

$$\frac{\xi(\lambda_1,\lambda_2)\xi(\mu_1,\mu_2)}{\xi(0,0)} = \sum_{(\nu_1,\nu_2)} q_{(\nu_1,\nu_2)}\xi(\nu_1,\nu_2),\tag{A.7}$$

which immediately allows one to identify the $q_{(\nu_1,\nu_2)}$ coefficients, since only girdles appear on the right-hand side of eq. (A.7).

A numerical implementation of the algorithm described above immediately shows that, in particular, the following decomposition laws for tensor products of G_2 representations

¹³Thus, for example, for the trivial representation the point of coordinates $x_1 = -1/(4\sqrt{3})$, $x_2 = 3/4$ has multiplicity -1, while the one of coordinates $x_1 = -1/\sqrt{3}$, $x_2 = 1/2$ has multiplicity 1, and so on.

hold:

$$\mathbf{7} \otimes \mathbf{7} = \mathbf{1} \oplus \mathbf{7} \oplus \mathbf{14} \oplus \mathbf{27},\tag{A.8}$$

$$\mathbf{14}\otimes \mathbf{7} = \mathbf{7} \oplus \mathbf{27} \oplus \mathbf{64},\tag{A.9}$$

$$\mathbf{27} \otimes \mathbf{7} = \mathbf{7} \oplus \mathbf{14} \oplus \mathbf{27} \oplus \mathbf{64} \oplus \mathbf{77}, \tag{A.10}$$

$$\mathbf{14} \otimes \mathbf{14} = \mathbf{1} \oplus \mathbf{14} \oplus \mathbf{27} \oplus \mathbf{77} \oplus \mathbf{77}', \tag{A.11}$$

$$\mathbf{27} \otimes \mathbf{14} = \mathbf{7} \oplus \mathbf{14} \oplus \mathbf{27} \oplus \mathbf{64} \oplus \mathbf{77} \oplus \mathbf{189},\tag{A.12}$$

$$\mathbf{77} \otimes \mathbf{14} = \mathbf{14} \oplus \mathbf{27} \oplus \mathbf{64} \oplus \mathbf{77} \oplus \mathbf{77}' \oplus \mathbf{182} \oplus \mathbf{189} \oplus \mathbf{448}, \tag{A.13}$$

$$\mathbf{77}' \otimes \mathbf{14} = \mathbf{14} \oplus \mathbf{77} \oplus \mathbf{77}' \oplus \mathbf{189} \oplus \mathbf{273} \oplus \mathbf{448}. \tag{A.14}$$

Note that, since both the trivial (1) and the smallest fundamental (7) representation appear on the r.h.s. of eq. (A.8), it is elementary to prove by induction that (at least in principle) G_2 QCD admits color-singlet "hadrons" made of any number $n_{val} \geq 2$ of valence quarks: "diquarks", "baryons", "tetraquarks", "pentaquarks", "hexaquarks", "heptaquarks", et c.

Using the formulas above, the tensor product of three adjoint representations **14** can be decomposed as

$$\begin{array}{l} \mathbf{14} \otimes \mathbf{14} = \mathbf{1} \oplus \mathbf{7} \oplus \mathbf{14} \oplus \mathbf{14} \oplus \mathbf{14} \oplus \mathbf{14} \oplus \mathbf{14} \oplus \mathbf{27} \oplus \mathbf{27} \oplus \mathbf{27} \oplus \mathbf{64} \oplus \mathbf{64} \\ \\ \oplus \mathbf{77} \oplus \mathbf{77} \oplus \mathbf{77} \oplus \mathbf{77} \oplus \mathbf{77} \oplus \mathbf{77}' \oplus \mathbf{77}' \oplus \mathbf{77}' \oplus \mathbf{182} \oplus \mathbf{189} \oplus \mathbf{189} \oplus \mathbf{189} \\ \\ \oplus \mathbf{273} \oplus \mathbf{448} \oplus \mathbf{448}. \end{array}$$
(A.15)

The presence of the representation 7 on the right-hand side of eq. (A.15) implies that in G_2 Yang-Mills theory a fundamental color source can be screened by three gluons.

The G_2 Casimir operators are discussed in ref. [201]; in particular, the functionally independent ones are those of degree 2 and 6. Their eigenvalues can be found in ref. [202, section 5].

The non-perturbative aspects of a non-Abelian gauge theory are related to the topological objects that gauge field configurations can sustain. For the G_2 group, the homotopy groups are listed in table 6—see ref. [203]—, where \mathbb{Z}_1 denotes the trivial group. G_2 is connected, with a trivial fundamental group; its second homotopy group is trivial, too, while the third is the group of integers, hence G_2 gauge theory admits "instantons".

n	$\pi_n(G_2)$	n	$\pi_n(G_2)$	n	$\pi_n(G_2)$
0	\mathbb{Z}_1	6	\mathbb{Z}_3	12	\mathbb{Z}_1
1	\mathbb{Z}_1	7	\mathbb{Z}_1	13	\mathbb{Z}_1
2	\mathbb{Z}_1	8	\mathbb{Z}_2	14	$\mathbb{Z}_{168}\oplus\mathbb{Z}_2$
3	\mathbb{Z}	9	\mathbb{Z}_6	15	$\mathbb{Z}_6\oplus\mathbb{Z}_2\oplus\mathbb{Z}_2$
4	\mathbb{Z}_1	10	\mathbb{Z}_1	16	$\mathbb{Z}_8\oplus\mathbb{Z}_2$
5	\mathbb{Z}_1	11	$\mathbb{Z}\oplus\mathbb{Z}_2$	17	\mathbb{Z}_{240}

Table 6. Lowest homotopy groups of the G_2 group, from ref. [203].

Finally, using the properties of exact sequences (and the additivity of homotopy groups of direct products of groups), it is also trivial to show that $\pi_2 (G_2/[U(1) \times U(1)])$ is $\mathbb{Z} \oplus \mathbb{Z}$:

this implies that, like for SU(3) gauge theory, when the global G_2 group gets broken to its Cartan subgroup, two types of 't Hooft-Polyakov monopoles appear.

References

- N. Brambilla, S. Eidelman, P. Foka, S. Gardner, A. Kronfeld, et al., QCD and Strongly Coupled Gauge Theories: Challenges and Perspectives, Eur.Phys.J. C74 (2014), no. 10 2981, [arXiv:1404.3723].
- [2] N. Cabibbo and G. Parisi, Exponential Hadronic Spectrum and Quark Liberation, Phys.Lett. B59 (1975) 67–69.
- [3] U. W. Heinz and M. Jacob, Evidence for a new state of matter: An Assessment of the results from the CERN lead beam program, nucl-th/0002042.
- [4] PHENIX Collaboration, K. Adcox et al., Formation of dense partonic matter in relativistic nucleus-nucleus collisions at RHIC: Experimental evaluation by the PHENIX collaboration, Nucl. Phys. A757 (2005) 184–283, [nucl-ex/0410003].
- BRAHMS Collaboration, I. Arsene et al., Quark gluon plasma and color glass condensate at RHIC? The Perspective from the BRAHMS experiment, Nucl. Phys. A757 (2005) 1–27, [nucl-ex/0410020].
- [6] B. Back, M. Baker, M. Ballintijn, D. Barton, B. Becker, et al., The PHOBOS perspective on discoveries at RHIC, Nucl. Phys. A757 (2005) 28-101, [nucl-ex/0410022].
- [7] STAR Collaboration, J. Adams et al., Experimental and theoretical challenges in the search for the quark gluon plasma: The STAR Collaboration's critical assessment of the evidence from RHIC collisions, Nucl. Phys. A757 (2005) 102–183, [nucl-ex/0501009].
- [8] ALICE Collaboration, K. Aamodt et al., Suppression of Charged Particle Production at Large Transverse Momentum in Central Pb-Pb Collisions at √s_{NN} = 2.76 TeV, Phys.Lett. B696 (2011) 30-39, [arXiv:1012.1004].
- [9] ALICE Collaboration, K. Aamodt et al., Centrality dependence of the charged-particle multiplicity density at mid-rapidity in Pb-Pb collisions at sqrt(sNN) = 2.76 TeV, Phys.Rev.Lett. 106 (2011) 032301, [arXiv:1012.1657].
- [10] ALICE Collaboration, B. Abelev et al., Charged-particle multiplicity density at mid-rapidity in central Pb-Pb collisions at $\sqrt{s_{NN}} = 2.76$ TeV, Phys.Rev.Lett. **105** (2010) 252301, [arXiv:1011.3916].
- [11] E. Shuryak, Physics of Strongly coupled Quark-Gluon Plasma, Prog.Part.Nucl.Phys. 62 (2009) 48-101, [arXiv:0807.3033].
- [12] STAR Collaboration, K. Ackermann et al., Elliptic flow in Au + Au collisions at $(S(NN))^{**}(1/2) = 130 \text{ GeV}$, Phys.Rev.Lett. 86 (2001) 402–407, [nucl-ex/0009011].
- [13] ALICE Collaboration, K. Aamodt et al., Elliptic flow of charged particles in Pb-Pb collisions at 2.76 TeV, Phys.Rev.Lett. 105 (2010) 252302, [arXiv:1011.3914].
- [14] **ATLAS Collaboration**, G. Aad et al., Measurement of the pseudorapidity and transverse momentum dependence of the elliptic flow of charged particles in lead-lead collisions at $\sqrt{s_{NN}} = 2.76$ TeV with the ATLAS detector, Phys.Lett. **B707** (2012) 330–348, [arXiv:1108.6018].

- [15] **ATLAS Collaboration**, G. Aad et al., Measurement of the azimuthal anisotropy for charged particle production in $\sqrt{s_{NN}} = 2.76$ TeV lead-lead collisions with the ATLAS detector, Phys.Rev. C86 (2012) 014907, [arXiv:1203.3087].
- [16] CMS Collaboration, S. Chatrchyan et al., Measurement of the elliptic anisotropy of charged particles produced in PbPb collisions at nucleon-nucleon center-of-mass energy = 2.76 TeV, Phys.Rev. C87 (2013) 014902, [arXiv:1204.1409].
- [17] **PHENIX Collaboration**, A. Adare et al., Enhanced production of direct photons in Au+Au collisions at $\sqrt{s_{NN}} = 200$ GeV and implications for the initial temperature, *Phys.Rev.Lett.* **104** (2010) 132301, [arXiv:0804.4168].
- [18] **PHENIX Collaboration**, A. Adare et al., Detailed measurement of the e^+e^- pair continuum in p + p and Au + Au collisions at $\sqrt{s_{NN}} = 200$ GeV and implications for direct photon production, Phys.Rev. C81 (2010) 034911, [arXiv:0912.0244].
- [19] R. Vogt, J/ψ production and suppression, Phys.Rept. **310** (1999) 197–260.
- [20] C. Gerschel and J. Hüfner, Charmonium suppression in heavy ion collisions, Ann. Rev. Nucl. Part. Sci. 49 (1999) 255–301, [hep-ph/9802245].
- [21] PHENIX Collaboration, A. Adare et al., J/psi Production vs Centrality, Transverse Momentum, and Rapidity in Au+Au Collisions at s(NN)**(1/2) = 200-GeV, Phys.Rev.Lett. 98 (2007) 232301, [nucl-ex/0611020].
- [22] PHENIX Collaboration, A. Adare et al., J/psi Production in $s(NN)^{**}(1/2) = 200$ -GeV Cu+Cu Collisions, Phys.Rev.Lett. 101 (2008) 122301, [arXiv:0801.0220].
- [23] ATLAS Collaboration, G. Aad et al., Measurement of the centrality dependence of J/ψ yields and observation of Z production in lead-lead collisions with the ATLAS detector at the LHC, Phys.Lett. B697 (2011) 294–312, [arXiv:1012.5419].
- [24] CMS Collaboration, S. Chatrchyan et al., Indications of suppression of excited Υ states in PbPb collisions at $\sqrt{S_{NN}} = 2.76$ TeV, Phys.Rev.Lett. **107** (2011) 052302, [arXiv:1105.4894].
- [25] CMS Collaboration, S. Chatrchyan et al., Suppression of non-prompt J/psi, prompt J/psi, and Y(1S) in PbPb collisions at sqrt(sNN) = 2.76 TeV, JHEP **1205** (2012) 063, [arXiv:1201.5069].
- [26] ALICE Collaboration, B. Abelev et al., J/ψ suppression at forward rapidity in Pb-Pb collisions at $\sqrt{s_{NN}} = 2.76$ TeV, Phys.Rev.Lett. **109** (2012) 072301, [arXiv:1202.1383].
- [27] E. Andersen, F. Antinori, N. Armenise, H. Bakke, J. Ban, et al., Enhancement of central Lambda, Xi and Omega yields in Pb - Pb collisions at 158 A-GeV/c, Phys.Lett. B433 (1998) 209–216.
- [28] WA97 Collaboration, E. Andersen et al., Strangeness enhancement at mid-rapidity in Pb Pb collisions at 158-A-GeV/c, Phys.Lett. B449 (1999) 401–406.
- [29] NA57 Collaboration, F. Antinori et al., Enhancement of hyperon production at central rapidity in 158-A-GeV/c Pb-Pb collisions, J.Phys. G32 (2006) 427–442, [nucl-ex/0601021].
- [30] **STAR Collaboration**, B. Abelev et al., Strange particle production in p+p collisions at $s^{**}(1/2) = 200$ -GeV, Phys.Rev. C75 (2007) 064901, [nucl-ex/0607033].

- [31] STAR Collaboration, B. Abelev et al., Partonic flow and phi-meson production in Au + Au collisions at s(NN)**(1/2) = 200-GeV, Phys.Rev.Lett. 99 (2007) 112301, [nucl-ex/0703033].
- [32] STAR Collaboration, B. Abelev et al., Energy and system size dependence of phi meson production in Cu+Cu and Au+Au collisions, Phys.Lett. B673 (2009) 183–191, [arXiv:0810.4979].
- [33] WA98 Collaboration, M. Aggarwal et al., Transverse mass distributions of neutral pions from Pb-208 induced reactions at 158-A-GeV, Eur.Phys.J. C23 (2002) 225–236, [nucl-ex/0108006].
- [34] **PHENIX Collaboration**, K. Adcox et al., Suppression of hadrons with large transverse momentum in central Au+Au collisions at $\sqrt{s_{NN}} = 130$ -GeV, Phys.Rev.Lett. **88** (2001) 022301, [nucl-ex/0109003].
- [35] **STAR Collaboration**, C. Adler et al., Centrality dependence of high p_T hadron suppression in Au+Au collisions at $\sqrt{s_{NN}} = 130$ -GeV, Phys.Rev.Lett. **89** (2002) 202301, [nucl-ex/0206011].
- [36] **STAR Collaboration**, C. Adler et al., Disappearance of back-to-back high p_T hadron correlations in central Au+Au collisions at $\sqrt{s_{NN}} = 200$ -GeV, Phys.Rev.Lett. **90** (2003) 082302, [nucl-ex/0210033].
- [37] R. Baier, Jet quenching, Nucl. Phys. A715 (2003) 209-218, [hep-ph/0209038].
- [38] H. Stöcker, Collective flow signals the quark gluon plasma, Nucl. Phys. A750 (2005) 121–147, [nucl-th/0406018].
- [39] NA57 Collaboration, F. Antinori et al., Central-to-peripheral nuclear modification factors in Pb-Pb collisions at sqrt $\sqrt{s_{NN}} = 17.3$ -GeV, Phys.Lett. B623 (2005) 17–25, [nucl-ex/0507012].
- [40] **ATLAS Collaboration**, G. Aad et al., Observation of a Centrality-Dependent Dijet Asymmetry in Lead-Lead Collisions at $\sqrt{s_{NN}} = 2.77$ TeV with the ATLAS Detector at the LHC, Phys.Rev.Lett. **105** (2010) 252303, [arXiv:1011.6182].
- [41] CMS Collaboration, S. Chatrchyan et al., Observation and studies of jet quenching in PbPb collisions at nucleon-nucleon center-of-mass energy = 2.76 TeV, Phys.Rev. C84 (2011) 024906, [arXiv:1102.1957].
- [42] CMS Collaboration, S. Chatrchyan et al., Studies of jet quenching using isolated-photon+jet correlations in PbPb and pp collisions at $\sqrt{s_{NN}} = 2.76$ TeV, Phys.Lett. B718 (2013) 773–794, [arXiv:1205.0206].
- [43] M. Spousta, Jet Quenching at LHC, Mod.Phys.Lett. A28 (2013) 1330017, [arXiv:1305.6400].
- [44] ATLAS and CMS Collaborations, G. Veres, Heavy ions: jets and correlations, PoS EPS-HEP 2013 (2013) 143.
- [45] A. Andronic, An overview of the experimental study of quark-gluon matter in high-energy nucleus-nucleus collisions, Int.J.Mod.Phys. A29 (2014) 1430047, [arXiv:1407.5003].
- [46] S. S. Gubser and A. Karch, From gauge-string duality to strong interactions: A Pedestrian's Guide, Ann. Rev. Nucl. Part. Sci. 59 (2009) 145–168, [arXiv:0901.0935].

- [47] J. Casalderrey-Solana, H. Liu, D. Mateos, K. Rajagopal, and U. A. Wiedemann, *Gauge/String Duality, Hot QCD and Heavy Ion Collisions*. Cambridge University Press, Cambridge, 2014.
- [48] O. Philipsen, The QCD equation of state from the lattice, Prog.Part.Nucl.Phys. 70 (2013) 55-107, [arXiv:1207.5999].
- [49] S. Borsányi, Z. Fodor, C. Hoelbling, S. D. Katz, S. Krieg, et al., Full result for the QCD equation of state with 2+1 flavors, Phys.Lett. B730 (2014) 99–104, [arXiv:1309.5258].
- [50] HotQCD Collaboration, A. Bazavov et al., Equation of state in (2+1)-flavor QCD, Phys. Rev. D90 (2014), no. 9 094503, [arXiv:1407.6387].
- [51] T. Bhattacharya, M. I. Buchoff, N. H. Christ, H.-T. Ding, R. Gupta, et al., The QCD phase transition with physical-mass, chiral quarks, Phys.Rev.Lett. 113 (2014) 082001, [arXiv:1402.5175].
- [52] K. K. Szabó, QCD at non-zero temperature and external magnetic fields, PoS LATTICE2013 (2014) 014, [arXiv:1401.4192].
- [53] H. B. Meyer, Transport Properties of the Quark-Gluon Plasma: A Lattice QCD Perspective, Eur.Phys.J. A47 (2011) 86, [arXiv:1104.3708].
- [54] S. Caron-Huot, O(g) plasma effects in jet quenching, Phys. Rev. D79 (2009) 065039, [arXiv:0811.1603].
- [55] A. Majumder, Calculating the Jet Quenching Parameter q̂ in Lattice Gauge Theory, Phys.Rev. C87 (2012) 034905, [arXiv:1202.5295].
- [56] M. Benzke, N. Brambilla, M. A. Escobedo, and A. Vairo, Gauge invariant definition of the jet quenching parameter, JHEP 1302 (2013) 129, [arXiv:1208.4253].
- [57] M. Laine, A non-perturbative contribution to jet quenching, Eur.Phys.J. C72 (2012) 2233, [arXiv:1208.5707].
- [58] J. Ghiglieri, J. Hong, A. Kurkela, E. Lu, G. D. Moore, et al., Next-to-leading order thermal photon production in a weakly coupled quark-gluon plasma, JHEP 1305 (2013) 010, [arXiv:1302.5970].
- [59] M. Laine and A. Rothkopf, Light-cone Wilson loop in classical lattice gauge theory, JHEP 1307 (2013) 082, [arXiv:1304.4443].
- [60] M. Laine and A. Rothkopf, Towards understanding thermal jet quenching via lattice simulations, PoS Lattice 2013 (2013) 174, [arXiv:1310.2413].
- [61] M. Panero, K. Rummukainen, and A. Schäfer, A lattice study of the jet quenching parameter, Phys. Rev. Lett. 112 (2014) 162001, [arXiv:1307.5850].
- [62] I. Cherednikov, J. Lauwers, and P. Taels, On a Wilson lines approach to the study of jet quenching, Eur. Phys. J. C74 (2014) 2721, [arXiv:1307.5518].
- [63] M. D'Onofrio, A. Kurkela, and G. D. Moore, *Renormalization of Null Wilson Lines in EQCD*, JHEP 1403 (2014) 125, [arXiv:1401.7951].
- [64] K. M. Burke, A. Buzzatti, N. Chang, C. Gale, M. Gyulassy, et al., Extracting jet transport coefficient from jet quenching at RHIC and LHC, Phys.Rev. C90 (2014) 014909, [arXiv:1312.5003].
- [65] A. M. Polyakov, Compact Gauge Fields and the Infrared Catastrophe, Phys.Lett. B59 (1975) 82–84.

- [66] T. D. Cohen, Center symmetry and area laws, Phys. Rev. D90 (2014) 047703, [arXiv:1407.4128].
- [67] B. Lucini and M. Panero, SU(N) gauge theories at large N, Phys. Rept. 526 (2013) 93-163, [arXiv:1210.4997].
- [68] M. Panero, Recent results in large-N lattice gauge theories, PoS Lattice 2012 (2012) 010, [arXiv:1210.5510].
- [69] B. Lucini and M. Panero, Introductory lectures to large-N QCD phenomenology and lattice results, Prog.Part.Nucl.Phys. 75 (2014) 1–40, [arXiv:1309.3638].
- [70] L. Del Debbio, M. Faber, J. Greensite, and S. Olejník, Center dominance and Z(2) vortices in SU(2) lattice gauge theory, Phys. Rev. D55 (1997) 2298-2306, [hep-lat/9610005].
- [71] P. de Forcrand and M. D'Elia, On the relevance of center vortices to QCD, Phys.Rev.Lett. 82 (1999) 4582-4585, [hep-lat/9901020].
- [72] J. Greensite, The Confinement problem in lattice gauge theory, Prog.Part.Nucl.Phys. 51 (2003) 1, [hep-lat/0301023].
- [73] P. de Forcrand and O. Jahn, Comparison of SO(3) and SU(2) lattice gauge theory, Nucl. Phys. B651 (2003) 125–142, [hep-lat/0211004].
- [74] K. Holland, P. Minkowski, M. Pepe, and U.-J. Wiese, Exceptional confinement in G(2) gauge theory, Nucl. Phys. B668 (2003) 207–236, [hep-lat/0302023].
- [75] A. Maas and S. Olejník, A First look at Landau-gauge propagators in G(2) Yang-Mills theory, JHEP 0802 (2008) 070, [arXiv:0711.1451].
- [76] L. Liptak and S. Olejník, Casimir scaling in G(2) lattice gauge theory, Phys. Rev. D78 (2008) 074501, [arXiv:0807.1390].
- [77] J. Danzer, C. Gattringer, and A. Maas, Chiral symmetry and spectral properties of the Dirac operator in G2 Yang-Mills Theory, JHEP 0901 (2009) 024, [arXiv:0810.3973].
- [78] B. H. Wellegehausen, A. Wipf, and C. Wozar, Casimir Scaling and String Breaking in G(2) Gluodynamics, Phys. Rev. D83 (2011) 016001, [arXiv:1006.2305].
- [79] B. H. Wellegehausen, A. Wipf, and C. Wozar, Phase diagram of the lattice G₂ Higgs Model, Phys.Rev. D83 (2011) 114502, [arXiv:1102.1900].
- [80] E.-M. Ilgenfritz and A. Maas, Topological aspects of G2 Yang-Mills theory, Phys. Rev. D86 (2012) 114508, [arXiv:1210.5963].
- [81] J. Greensite, K. Langfeld, S. Olejník, H. Reinhardt, and T. Tok, Color Screening, Casimir Scaling, and Domain Structure in G(2) and SU(N) Gauge Theories, Phys. Rev. D75 (2007) 034501, [hep-lat/0609050].
- [82] M. Pepe and U.-J. Wiese, Exceptional Deconfinement in G(2) Gauge Theory, Nucl. Phys. B768 (2007) 21–37, [hep-lat/0610076].
- [83] G. Cossu, M. D'Elia, A. Di Giacomo, B. Lucini, and C. Pica, G(2) gauge theory at finite temperature, JHEP 0710 (2007) 100, [arXiv:0709.0669].
- [84] B. H. Wellegehausen, A. Wipf, and C. Wozar, Effective Polyakov Loop Dynamics for Finite Temperature G(2) Gluodynamics, Phys. Rev. D80 (2009) 065028, [arXiv:0907.1450].
- [85] C. Bonati, Topology and θ dependence in finite temperature G_2 lattice gauge theory, JHEP 03 (2015) 006, [arXiv:1501.01172].

- [86] E. Poppitz, T. Schäfer, and M. Ünsal, Universal mechanism of (semi-classical) deconfinement and theta-dependence for all simple groups, JHEP 1303 (2013) 087, [arXiv:1212.1238].
- [87] D. Diakonov and V. Petrov, Confinement and deconfinement for any gauge group from dyons viewpoint, AIP Conf. Proc. 1343 (2011) 69-74, [arXiv:1011.5636].
- [88] A. Maas, On the gauge-algebra dependence of Landau-gauge Yang-Mills propagators, JHEP 1102 (2011) 076, [arXiv:1012.4284].
- [89] F. Buisseret and G. Lacroix, Comments on Yang-Mills thermodynamics, the Hagedorn spectrum and the gluon gas, Phys.Lett. B705 (2011) 405–409, [arXiv:1105.1092].
- [90] S. Deldar, H. Lookzadeh, and S. M. H. Nejad, Confinement in G(2) Gauge Theories Using Thick Center Vortex Model and domain structures, Phys. Rev. D85 (2012) 054501, [arXiv:1112.4963].
- [91] A. Dumitru, Y. Guo, Y. Hidaka, C. P. K. Altes, and R. D. Pisarski, Effective Matrix Model for Deconfinement in Pure Gauge Theories, Phys. Rev. D86 (2012) 105017, [arXiv:1205.0137].
- [92] G. Lacroix, C. Semay, D. Cabrera, and F. Buisseret, Glueballs and the Yang-Mills plasma in a T-matrix approach, Phys. Rev. D87 (2013), no. 5 054025, [arXiv:1210.1716].
- [93] E. Poppitz and T. Sulejmanpasic, (S)QCD on ℝ³ × S¹: Screening of Polyakov loop by fundamental quarks and the demise of semi-classics, JHEP **1309** (2013) 128, [arXiv:1307.1317].
- [94] A. Dumitru, Y. Guo, and C. P. K. Altes, Two-loop perturbative corrections to the thermal effective potential in gluodynamics, Phys. Rev. D89 (2014) 016009, [arXiv:1305.6846].
- [95] S. M. H. Nejad and S. Deldar, Role of the SU(2) and SU(3) subgroups in observing confinement in the G(2) gauge group, Phys. Rev. D89 (2014) 014510, [arXiv:1401.3968].
- [96] M. M. Anber, E. Poppitz, and B. Teeple, Deconfinement and continuity between thermal and (super) Yang-Mills theory for all gauge groups, JHEP 1409 (2014) 040, [arXiv:1406.1199].
- [97] Y. Guo, Matrix Models for Deconfinement and Their Perturbative Corrections, JHEP 1411 (2014) 111, [arXiv:1409.6539].
- [98] P. de Forcrand, Simulating QCD at finite density, PoS LAT2009 (2009) 010, [arXiv:1005.0539].
- [99] A. Maas, L. von Smekal, B. Wellegehausen, and A. Wipf, The phase diagram of a gauge theory with fermionic baryons, Phys. Rev. D86 (2012) 111901, [arXiv:1203.5653].
- [100] B. H. Wellegehausen, A. Maas, A. Wipf, and L. von Smekal, Hadron masses and baryonic scales in G₂-QCD at finite density, Phys.Rev. D89 (2014) 056007, [arXiv:1312.5579].
- [101] F. Englert and R. Brout, Broken Symmetry and the Mass of Gauge Vector Mesons, Phys. Rev. Lett. 13 (1964) 321–323.
- [102] P. W. Higgs, Broken Symmetries and the Masses of Gauge Bosons, Phys.Rev.Lett. 13 (1964) 508–509.
- [103] D. Son and M. A. Stephanov, QCD at finite isospin density, Phys. Rev. Lett. 86 (2001) 592–595, [hep-ph/0005225].

- [104] S. Hands, J. B. Kogut, M.-P. Lombardo, and S. E. Morrison, Symmetries and spectrum of SU(2) lattice gauge theory at finite chemical potential, Nucl. Phys. B558 (1999) 327–346, [hep-lat/9902034].
- [105] J. Kogut, D. Sinclair, S. Hands, and S. Morrison, Two color QCD at nonzero quark number density, Phys. Rev. D64 (2001) 094505, [hep-lat/0105026].
- [106] S. Hands, S. Kim, and J.-I. Skullerud, Deconfinement in dense 2-color QCD, Eur.Phys.J. C48 (2006) 193, [hep-lat/0604004].
- [107] S. Hands, S. Kim, and J.-I. Skullerud, A Quarkyonic Phase in Dense Two Color Matter?, Phys. Rev. D81 (2010) 091502, [arXiv:1001.1682].
- [108] T. Boz, S. Cotter, L. Fister, D. Mehta, and J.-I. Skullerud, Phase transitions and gluodynamics in 2-colour matter at high density, Eur.Phys.J. A49 (2013) 87, [arXiv:1303.3223].
- [109] M. Mojaza, C. Pica, T. A. Ryttov, and F. Sannino, Exceptional and Spinorial Conformal Windows, Phys. Rev. D86 (2012) 076012, [arXiv:1206.2652].
- [110] B. Müller, Investigation of Hot QCD Matter: Theoretical Aspects, arXiv:1309.7616.
- [111] K. G. Wilson, Confinement of Quarks, Phys. Rev. D10 (1974) 2445–2459.
- [112] F. Gliozzi, The Stefan-Boltzmann law in a small box and the pressure deficit in hot SU(N) lattice gauge theor, J.Phys. A40 (2007) F375-4922, [hep-lat/0701020].
- [113] M. Panero, Geometric effects in lattice QCD thermodynamics, PoS Lattice 2008 (2008) 175, [arXiv:0808.1672].
- [114] A. Mykkänen, M. Panero, and K. Rummukainen, Casimir scaling and renormalization of Polyakov loops in large-N gauge theories, JHEP 1205 (2012) 069, [arXiv:1202.2762].
- [115] A. Macfarlane, The sphere S(6) viewed as a G(2)/SU(3) coset space, Int.J.Mod.Phys. A17 (2002) 2595–2613.
- [116] N. Cabibbo and E. Marinari, A New Method for Updating SU(N) Matrices in Computer Simulations of Gauge Theories, Phys.Lett. B119 (1982) 387–390.
- [117] S. L. Cacciatori, A Simple parametrization for G₂, J.Math.Phys. 46 (2005) 083520, [math-ph/0503054].
- [118] S. L. Cacciatori, B. L. Cerchiai, A. Della Vedova, G. Ortenzi, and A. Scotti, Euler angles for G₂, J.Math.Phys. 46 (2005) 083512, [hep-th/0503106].
- [119] ALPHA Collaboration, U. Wolff, Monte Carlo errors with less errors, Comput. Phys. Commun. 156 (2004) 143–153, [hep-lat/0306017].
- [120] J. Shao and D. Tu, The Jackknife and Bootstrap. Springer-Verlag, New York, 1995.
- [121] M. Lüscher and P. Weisz, Locality and exponential error reduction in numerical lattice gauge theory, JHEP 0109 (2001) 010, [hep-lat/0108014].
- [122] S. Kratochvila and P. de Forcrand, Observing string breaking with Wilson loops, Nucl. Phys. B671 (2003) 103-132, [hep-lat/0306011].
- [123] M. Lüscher, K. Symanzik, and P. Weisz, Anomalies of the Free Loop Wave Equation in the WKB Approximation, Nucl. Phys. B173 (1980) 365.
- [124] O. Aharony and Z. Komargodski, The Effective Theory of Long Strings, JHEP 1305 (2013) 118, [arXiv:1302.6257].

- [125] R. Sommer, A New way to set the energy scale in lattice gauge theories and its applications to the static force and alpha-s in SU(2) Yang-Mills theory, Nucl. Phys. B411 (1994) 839–854, [hep-lat/9310022].
- [126] S. Necco and R. Sommer, The N(f) = 0 heavy quark potential from short to intermediate distances, Nucl. Phys. B622 (2002) 328–346, [hep-lat/0108008].
- [127] PACS-CS Collaboration, S. Aoki et al., Physical Point Simulation in 2+1 Flavor Lattice QCD, Phys.Rev. D81 (2010) 074503, [arXiv:0911.2561].
- [128] HPQCD Collaboration, C. Davies, E. Follana, I. Kendall, G. P. Lepage, and C. McNeile, Precise determination of the lattice spacing in full lattice QCD, Phys.Rev. D81 (2010) 034506, [arXiv:0910.1229].
- [129] A. Bazavov, T. Bhattacharya, M. Cheng, C. DeTar, H. Ding, et al., The chiral and deconfinement aspects of the QCD transition, Phys. Rev. D85 (2012) 054503, [arXiv:1111.1710].
- [130] RBC Collaboration, UKQCD Collaboration, R. Arthur et al., Domain Wall QCD with Near-Physical Pions, Phys. Rev. D87 (2013) 094514, [arXiv:1208.4412].
- [131] HPQCD Collaboration, UKQCD Collaboration, E. Follana, C. Davies, G. Lepage, and J. Shigemitsu, High Precision determination of the pi, K, D and D(s) decay constants from lattice QCD, Phys.Rev.Lett. 100 (2008) 062002, [arXiv:0706.1726].
- [132] R. Dowdall, C. Davies, G. Lepage, and C. McNeile, Vus from pi and K decay constants in full lattice QCD with physical u, d, s and c quarks, Phys.Rev. D88 (2013) 074504, [arXiv:1303.1670].
- [133] R. Sommer, Scale setting in lattice QCD, PoS LATTICE2013 (2014) 015, [arXiv:1401.3270].
- [134] M. Lüscher, Properties and uses of the Wilson flow in lattice QCD, JHEP 1008 (2010) 071, [arXiv:1006.4518].
- [135] J. Engels, J. Fingberg, F. Karsch, D. Miller, and M. Weber, Nonperturbative thermodynamics of SU(N) gauge theories, Phys.Lett. B252 (1990) 625–630.
- [136] M. Caselle, M. Hasenbusch, and M. Panero, The Interface free energy: Comparison of accurate Monte Carlo results for the 3D Ising model with effective interface models, JHEP 0709 (2007) 117, [arXiv:0707.0055].
- [137] T. Umeda, S. Ejiri, S. Aoki, T. Hatsuda, K. Kanaya, et al., Fixed Scale Approach to Equation of State in Lattice QCD, Phys. Rev. D79 (2009) 051501, [arXiv:0809.2842].
- [138] L. Giusti and H. B. Meyer, Thermal momentum distribution from path integrals with shifted boundary conditions, Phys.Rev.Lett. 106 (2011) 131601, [arXiv:1011.2727].
- [139] L. Giusti and H. B. Meyer, Thermodynamic potentials from shifted boundary conditions: the scalar-field theory case, JHEP 1111 (2011) 087, [arXiv:1110.3136].
- [140] L. Giusti and H. B. Meyer, Implications of Poincaré symmetry for thermal field theories in finite-volume, JHEP 1301 (2013) 140, [arXiv:1211.6669].
- [141] L. Giusti and M. Pepe, Equation of state of a relativistic theory from a moving frame, Phys. Rev. Lett. 113 (2014) 031601, [arXiv:1403.0360].
- [142] M. Lüscher and P. Weisz, Coordinate space methods for the evaluation of Feynman diagrams in lattice field theories, Nucl. Phys. B445 (1995) 429-450, [hep-lat/9502017].

- [143] C. R. Allton, Lattice Monte Carlo data versus perturbation theory, Nucl. Phys. Proc. Suppl. 53 (1997) 867–869, [hep-lat/9610014].
- [144] C. Allton, M. Teper, and A. Trivini, On the running of the bare coupling in SU(N) lattice gauge theories, JHEP 0807 (2008) 021, [arXiv:0803.1092].
- [145] K. Binder, Finite size scaling analysis of ising model block distribution functions, Zeitschrift für Physik B Condensed Matter 43 (1981), no. 2 119–140.
- [146] M. S. Challa, D. Landau, and K. Binder, *Finite size effects at temperature driven first order transitions*, *Phys.Rev.* B34 (1986) 1841–1852.
- [147] J. Lee and J. Kosterlitz, Finite-size scaling and Monte Carlo simulations of first-order phase transitions, Phys.Rev. B43 (1991) 3265–3277.
- [148] P. de Forcrand, A. Kurkela, and M. Panero, The phase diagram of Yang-Mills theory with a compact extra dimension, JHEP 1006 (2010) 050, [arXiv:1003.4643].
- [149] K. Vollmayr, J. D. Reger, M. Scheucher, and K. Binder, Finite size effects at thermally-driven first order phase transitions: A phenomenological theory of the order parameter distribution, Zeitschrift für Physik B Condensed Matter 91 (1993), no. 1 113–125.
- [150] K. Binder, K. Vollmayr, H.-P. Deutsch, J. D. Reger, M. Scheucher, and D. P. Landau, Monte carlo methods for first order phase transitions: some recent progress, International Journal of Modern Physics C 03 (1992), no. 05 1025.
- [151] M. Panero, Thermodynamics of the QCD plasma and the large-N limit, Phys.Rev.Lett. 103 (2009) 232001, [arXiv:0907.3719].
- [152] G. Boyd, J. Engels, F. Karsch, E. Laermann, C. Legeland, et al., Thermodynamics of SU(3) lattice gauge theory, Nucl. Phys. B469 (1996) 419-444, [hep-lat/9602007].
- [153] B. Bringoltz and M. Teper, The Pressure of the SU(N) lattice gauge theory at large-N, Phys.Lett. B628 (2005) 113–124, [hep-lat/0506034].
- [154] S. Datta and S. Gupta, Continuum Thermodynamics of the GluoN_c Plasma, Phys.Rev. D82 (2010) 114505, [arXiv:1006.0938].
- [155] S. Borsányi, G. Endrődi, Z. Fodor, S. Katz, and K. Szabó, Precision SU(3) lattice thermodynamics for a large temperature range, JHEP 1207 (2012) 056, [arXiv:1204.6184].
- [156] P. Bialas, L. Daniel, A. Morel, and B. Petersson, Thermodynamics of SU(3) Gauge Theory in 2 + 1 Dimensions, Nucl. Phys. B807 (2009) 547-565, [arXiv:0807.0855].
- [157] M. Caselle, L. Castagnini, A. Feo, F. Gliozzi, U. Gürsoy, et al., Thermodynamics of SU(N) Yang-Mills theories in 2+1 dimensions II. The Deconfined phase, JHEP 1205 (2012) 135, [arXiv:1111.0580].
- [158] M. Frasca, Ground state of Yang-Mills theory in 2+1 dimensions, arXiv:1408.4652.
- [159] J. Engels, F. Karsch, and T. Scheideler, Determination of anisotropy coefficients for SU(3) gauge actions from the integral and matching methods, Nucl. Phys. B564 (2000) 303-324, [hep-lat/9905002].
- [160] T. Scheideler, "Nicht-störungstheoretische Bestimmung der Korrekturen zu Energiedichte und Druck in der reinen SU(3) Eichtheorie." Ph.D. thesis, University of Bielefeld (1998), available for download from http://www2.physik.uni-bielefeld.de/3113.html.
- [161] E. Poppitz, T. Schäfer, and M. Ünsal, Continuity, Deconfinement, and (Super) Yang-Mills Theory, JHEP 1210 (2012) 115, [arXiv:1205.0290].

- [162] D. J. Gross, R. D. Pisarski, and L. G. Yaffe, QCD and Instantons at Finite Temperature, Rev.Mod.Phys. 53 (1981) 43.
- [163] V. Belyaev, Higher Loop Contributions to Effective Potential of Gauge Theory at High Temperature, Phys.Lett. B241 (1990) 91.
- [164] K. Enqvist and K. Kajantie, Hot gluon matter in a constant A(0) background, Z.Phys. C47 (1990) 291–296.
- [165] C. Korthals Altes, Constrained effective potential in hot QCD, Nucl. Phys. B420 (1994) 637–668, [hep-th/9310195].
- [166] M. Ünsal, Magnetic bion condensation: A New mechanism of confinement and mass gap in four dimensions, Phys. Rev. D80 (2009) 065001, [arXiv:0709.3269].
- [167] M. M. Anber and E. Poppitz, Microscopic Structure of Magnetic Bions, JHEP 1106 (2011) 136, [arXiv:1105.0940].
- [168] P. C. Argyres and M. Ünsal, The semi-classical expansion and resurgence in gauge theories: new perturbative, instanton, bion, and renormalon effects, JHEP 1208 (2012) 063, [arXiv:1206.1890].
- [169] K. Holland, M. Pepe, and U. Wiese, The Deconfinement phase transition of Sp(2) and Sp(3) Yang-Mills theories in (2+1)-dimensions and (3+1)-dimensions, Nucl. Phys. B694 (2004) 35–58, [hep-lat/0312022].
- [170] J. Christensen and P. Damgaard, Finite size scaling and conformal symmetry around the (2+1)-dimensional SU(2) deconfinement phase transition, Nucl. Phys. B354 (1991) 339–368.
- [171] M. Teper, The Finite temperature phase transition of SU(2) gauge fields in (2+1)-dimensions, Phys.Lett. B313 (1993) 417–424.
- [172] J. Christensen, G. Thorleifsson, P. Damgaard, and J. Wheater, Thermodynamics of SU(3) lattice gauge theory in (2+1)-dimensions, Nucl. Phys. B374 (1992) 225–248.
- [173] P. Bialas, L. Daniel, A. Morel, and B. Petersson, Three dimensional finite temperature SU(3) gauge theory near the phase transition, Nucl. Phys. B871 (2013) 111–126, [arXiv:1211.3304].
- [174] B. Svetitsky and L. G. Yaffe, Critical Behavior at Finite Temperature Confinement Transitions, Nucl. Phys. B210 (1982) 423.
- [175] P. de Forcrand and O. Jahn, Deconfinement transition in (2+1)-dimensional SU(4) lattice gauge theory, Nucl. Phys. Proc. Suppl. 129 (2004) 709-711, [hep-lat/0309153].
- [176] K. Holland, M. Pepe, and U.-J. Wiese, Revisiting the deconfinement phase transition in SU(4) Yang-Mills theory in 2+1 dimensions, JHEP 0802 (2008) 041, [arXiv:0712.1216].
- [177] J. Liddle and M. Teper, The deconfining phase transition in D=2+1 SU(N) gauge theories, arXiv:0803.2128.
- [178] K. Holland, Another weak first order deconfinement transition: Three-dimensional SU(5) gauge theory, JHEP 0601 (2006) 023, [hep-lat/0509041].
- [179] O. Kaczmarek, F. Karsch, P. Petreczky, and F. Zantow, Heavy quark anti-quark free energy and the renormalized Polyakov loop, Phys.Lett. B543 (2002) 41-47, [hep-lat/0207002].
- [180] A. Dumitru, Y. Hatta, J. Lenaghan, K. Orginos, and R. D. Pisarski, Deconfining phase transition as a matrix model of renormalized Polyakov loops, Phys. Rev. D70 (2004) 034511, [hep-th/0311223].

- [181] S. Gupta, K. Hübner, and O. Kaczmarek, Renormalized Polyakov loops in many representations, Phys. Rev. D77 (2008) 034503, [arXiv:0711.2251].
- [182] P. N. Meisinger, T. R. Miller, and M. C. Ogilvie, Phenomenological equations of state for the quark gluon plasma, Phys. Rev. D65 (2002) 034009, [hep-ph/0108009].
- [183] E. Megías, E. Ruiz Arriola, and L. Salcedo, Dimension two condensates and the Polyakov loop above the deconfinement phase transition, JHEP 0601 (2006) 073, [hep-ph/0505215].
- [184] R. D. Pisarski, Fuzzy Bags and Wilson Lines, Prog. Theor. Phys. Suppl. 168 (2007) 276–284, [hep-ph/0612191].
- [185] E. Megías, E. Ruiz Arriola, and L. Salcedo, Trace Anomaly, Thermal Power Corrections and Dimension Two condensates in the deconfined phase, Phys. Rev. D80 (2009) 056005, [arXiv:0903.1060].
- [186] F. Zuo and Y.-H. Gao, Quadratic thermal terms in the deconfined phase from holography, JHEP 1407 (2014) 147, [arXiv:1403.2241].
- [187] K. Kajantie, M. Laine, K. Rummukainen, and Y. Schröder, *The Pressure of hot QCD up to g⁶ln(1/g)*, *Phys.Rev.* D67 (2003) 105008, [hep-ph/0211321].
- [188] A. Hietanen, K. Kajantie, M. Laine, K. Rummukainen, and Y. Schröder, Three-dimensional physics and the pressure of hot QCD, Phys. Rev. D79 (2009) 045018, [arXiv:0811.4664].
- [189] P. Bicudo, R. D. Pisarski, and E. Seel, Matrix model for deconfinement in a SU(Nc) gauge theory in 2+1 dimensions, Phys. Rev. D89 (2014) 085020, [arXiv:1402.5137].
- [190] R. D. Pisarski, Effective Theory of Wilson Lines and Deconfinement, Phys. Rev. D74 (2006) 121703, [hep-ph/0608242].
- [191] A. Dumitru, Y. Guo, Y. Hidaka, C. P. K. Altes, and R. D. Pisarski, How Wide is the Transition to Deconfinement?, Phys. Rev. D83 (2011) 034022, [arXiv:1011.3820].
- [192] G. Lacroix, C. Semay, and F. Buisseret, The SUSY Yang-Mills plasma in a T-matrix approach, arXiv:1408.0958.
- [193] G. Lacroix, C. Semay, and F. Buisseret, The deconfined phase of $\mathcal{N} = 1$ SUSY Yang-Mills: bound states and the equation of state, arXiv:1408.4979.
- [194] E. V. Shuryak and I. Zahed, Towards a theory of binary bound states in the quark gluon plasma, Phys. Rev. D70 (2004) 054507, [hep-ph/0403127].
- [195] A. Mykkänen, The static quark potential from a multilevel algorithm for the improved gauge action, JHEP 1212 (2012) 069, [arXiv:1209.2372].
- [196] H. B. Meyer, High-Precision Thermodynamics and Hagedorn Density of States, Phys.Rev. D80 (2009) 051502, [arXiv:0905.4229].
- [197] M. Caselle, L. Castagnini, A. Feo, F. Gliozzi, and M. Panero, Thermodynamics of SU(N) Yang-Mills theories in 2+1 dimensions I - The confining phase, JHEP 1106 (2011) 142, [arXiv:1105.0359].
- [198] I. Yokota, Exceptional Lie groups, arXiv:0902.0431.
- [199] http://en.wikipedia.org/wiki/G2_%28mathematics%29#Representations.
- [200] R. Behrends, J. Dreitlein, C. Fronsdal, and W. Lee, Simple Groups and Strong Interaction Symmetries, Rev. Mod. Phys. 34 (1962) 1–40.

- [201] A. Bincer and K. Riesselmann, Casimir operators of the exceptional group G(2), J.Math.Phys. 34 (1993) 5935-5941, [hep-th/9306062].
- [202] M. Englefield and R. King, Symmetric power sum expansions of the eigenvalues of generalised Casimir operators of semi-simple Lie groups, J.Phys. A13 (1980) 2297–2317.
- [203] M. Mimura, The homotopy groups of lie groups of low rank, Journal of Mathematics of Kyoto University 6 (1967), no. 2 131–176.