Charge disorder and variations of T_c in Zn-doped cuprate superconductors

E.V.L. DE MELLO and DAVID MÖCKLI

Instituto de Física, Universidade Federal Fluminense, Niterói, RJ 24210-340, Brazil

PACS 74.81.-g – Inhomogeneous superconductors and superconducting systems, including electronic inhomogeneities

PACS 74.20.-z - Theories and models of superconducting state

PACS 74.62.En – Effects of disorder

PACS 64.75.Jk - Phase separation and segregation in nanoscale systems

Abstract – Impurity doping like Zn atoms in cuprates were systematically studied to provide important information on the pseudogap phase because this process substantially reduces T_c without effect on T^* . Despite many important results and advances, the normal phase of these superconductors is still subject of a great debate. We show that the observed Zn-doped data can be reproduced by constructing a nanoscale granular superconductor whose resistivity transition is achieved by Josephson coupling, what provides also a simple interpretation to the pseudogap phase.

Introduction. – The effect of non-magnetic Zn impurity doping substituting planar Cu was studied in several cuprate superconductors. It was shown that it induces a local magnetic moment in the four neighboring Cu sites by suppressing local antiferromagnetic correlation [1] acting as a stronger carrier scatterer, which causes pair breaking that substantially reduces [2] T_c and the onset of Nernst signal T_{on} . [3] On the other hand, Zn does not significantly modify the pseudogap temperature T^* . [3–6] In this paper we show that these results, even in different systems like YBa₂Cu₃O_{7- δ} (YBCO) and La_{2-x}Sr_xCuO₄ (LASCO), are consistent with a granular superconductor formed by electronic grains.

Some years ago scanning tunneling microscopy (STM) experiments detected nanoscale spatial variations in the electronic density of states in agreement with a granular structure. [7–11] More recently, incommensurate electronic distributions have been measured by many different experiments. [12–18] Resonant elastic X-ray scattering (REXS) experiments in underdoped YBCO reported incommensurate scattering vectors along the Cu-O planes and a corresponding temperature dependent correlation length. [13, 14] Combined REXS and scanning tunneling microscopy (STM) on BSCCO found similar results but, with an increasing incommensurate periodicity with doping and a larger onset temperature of $T \approx 300$ K. [18] Recently, TF- μ SR experiments have also provided evidences for an intrinsic source of electronic inhomogeneity in superconducting cuprates at temperatures much larger than T_c . [19,20]

To model this charge inhomogeneity we perform simulations of a nanoscale phase separation transition with an onset temperature T_{PS} (≈ 300 K used here for YBCO) slightly above the pseudogap temperature T^* . [21, 22] A natural way to simulate an electronic phase separation is through the Cahn-Hilliard (CH) differential equation. [23,24] Solving numerically the CH equation it is possible to follow the time evolution of a conserved order parameter that yields the local charge density distribution into nanoscale patches or puddles of low and high local density. This scenario, originally proposed to phase separation of alloys, is in agreement with the observed charge inhomogeneities mentioned above, in particular with the work of Ref. [12]. We have also shown that these patches occurs at the minima of the the free energy and are separated barriers that confine the charges, favoring the formation of "local" Cooper pairs at low temperatures. [25] On the other hand, we compare the Zn doped effect with that of site or bond dilution ferromagnet. [26] Comparing the effect of Zn concentration with the relative decrease of the average free energy barrier between the patches, we can estimate the average effect of Zn doping in the local dwave superconducting gap, as observed before by STM for the case of Ni doping. [7] Using a simplified expression

for Josephson coupling between the patches, we obtain T_c as function of Zn concentration in good agreement with the experimental results. [3–6]

Simulations of Charge Inhomogeneities. – Following earlier indications of charge disorder in cuprates [27] and STM results on gap inhomogeneities [7] we have proposed an electronic phase separation described by the time dependent non-linear CH differential equation that breaks spatial invariance. In this way we can follow the time evolution of the local charge density as the conserved order parameter. [21,22,24] The simulations show the formation of isolated domains similar to a system quenched from high to low temperatures through the phase separation transition. [28] This is a technical way to study a phase segregation that leads to a nanoscale charge inhomogeneity similar to those measured earlier, [27] and also in recent experiments. [12-20]

The local order parameter yields the GL free-energy and we can follow the formation of free-energy "wells" surrounded by barriers, with alternate regions of low and high density. [25, 29–31] In this segregation process the charges loose part of their kinetic energy what favors the formation of local Cooper pairs. This is the mechanism by which cuprates form electronic granular superconductors, with local pair amplitudes above T_c without long range order. [25]

This approach was successful to relate the time of phase separation boosted by X-ray irradiation and the respective variations of T_c in the La₂CuO_{4-y} system. [29] Here we adopt a similar approach and relate the presence of Zn concentration x with the specific time of phase separation. This is done in analogy with a dilute ferromagnet which the (site or bond) dilution is related with the Curie temperature or the average coupling. [26] Then the Zn concentration is relate with the time evolution of the height of the free energy barrier between the patches or localization degree. In fact, since each Zn atom affects five Cu atoms, the one it substitutes and the four neighbors, we relate the percentage x of Zn with a decrease of 5x% of the GL free-energy barriers. The change of strength with the time evolution of a single barrier is shown in Fig.(1). A similar figure involving the time evolution of two free-energy barriers between two patches is shown in Ref. [29].

Calculations of Local Pairing. – The electronic clustering or localization process described above provides an average hole-hole attraction. [25] This pair-potential is used in the Bogoliubov-deGennes (BdG) self-consistent calculations. Such calculations were done on simulated charge disordered systems of 28×28 sites in a square lattice with a hopping integral t = 0.15 eV. The x = 0 Zn doping system is known to have an average $\Delta_d(x = 0, T \approx 0) \sim$ 41meV from many experiments [32] and this is simulated by an attractive pair potential at T = 0 of 2.30t.

In the simulations, the phase separation is essentially completed with 40000 time steps and this is taken as equivalent to x = 0. As the Zn concentration increases,

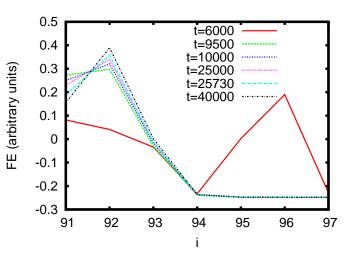


Fig. 1: (Color online) Detail of the time evolution of the GL free-energy barrier between two patches along a line in the x-direction. t=40000 represents the "infinity" time phase separation or the system without Zn. The Zn doped system is simulated by lowering the potential barrier, as discussed in the text.

we assume the phase separation is diminished and we decrease the pair-potential in the same proportion, as the free energy barrier depicted in Fig.(1) diminishes. With this procedure and the BdG calculations, we obtain the *x*-dependent $\Delta_d(x, T \approx 0)$. The results for zero and finite *x* are summarized in Table.1

Calculations of T_c by Phase Coherence. – We now apply the formalism of a granular superconductor and the assumption that the Zn atoms weaken the *d*-wave pair potential to calculate the variation of $T_c(x)$. At low temperatures the patches form independent SC small grains interacting with one another via Josephson coupling, [25] exactly as a granular superconductor. [33]

Detailed studies of the *d*-wave weak links between superconductors have shown that the tunneling currents depends mainly on the maximum lobe amplitude and qualitatively resembles that of a *s*-wave superconductor. [34,35] Under this approximation we assume the average Josephson coupling energy E_J^{Av} between the puddles to be the simple analytical expression derived for coupling between two similar *s*-wave superconductors [36]

$$E_J^{\rm Av}(x,T) = \frac{\pi h \Delta_d^{\rm Av}(x,T)}{2e^2 R_n(x)} \tanh\left[\frac{\Delta_d^{\rm Av}(x,T)}{2k_B T}\right],\qquad(1)$$

where $\Delta_d^{Av}(x,T) = \sum_i^N \Delta_d(\mathbf{r}_i, x, T)/N$ is the average energy gap of all regions of Cooper pairing, and $R_n(x)$ is the average normal resistance between neighboring patches at a temperature just above the phase coherence temperature $T_c(x)$. $R_n(x)$ is proportional to the normal state in-plane resistivity $\rho_{ab}(x,T \gtrsim T_c)$ just above $T_c(x)$ measured in the experiments. [3–5] As explained previously,

when the temperature is lowered, thermal fluctuations diminish, and long-range phase coherence is achieved when $k_BT \approx E_J^{\text{Av}}(T)$ at T_c . The Josephson coupling of Eq.(1) and k_BT_c are plotted in Fig.(2).

The transport properties of Zn-doped materials were studied by many groups. [1, 3-5] We take their values of $T_c(x)$ and use their data of $\rho_{ab}(x, T \gtrsim T_c)$ in Eq.(1). We summarize the experimental and theoretical results to optimum YBCO in Table 1.

Zn(%)	T_c^{exp}	ρ_{ab}	Step	$\Delta_d^{Av}(0)$	T_c^{theo}
0	91 K	7.0	40000	42.8 meV	91.0 K
0.5	84 K	7.7	26000	41.5 meV	84.0 K
1.0	79 K	8.0	25730	39.4 meV	$79.0~{ m K}$
2.0	$67~{ m K}$	9.4	20000	36.4 meV	$67.2~{ m K}$
3.0	$56~{\rm K}$	11.0	9500	33.2 meV	$55.0~{\rm K}$
7.0	$25 \mathrm{K}$	19.0	6000	22.0 meV	24.0 K

Table 1: The first three columns are experimental results of optimum YBCO T_c from two experiments. [3,5] ρ_{ab} is in units of $(\mu\Omega m)$. The last column has our calculations of T_c using the results of $\Delta_d^{Av}(T)$ in Eq.(1) and $T_{PS} \sim 300$ K.

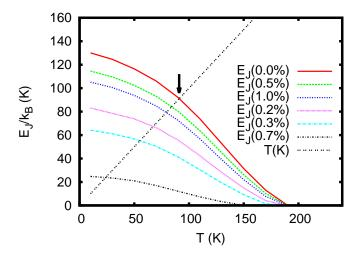


Fig. 2: (Color online) The estimation of $T_c(x)$ from Eq.(1) with the calculated values of $\Delta_d^{Av}(T)$ and the the values of the normal resistivity R_n taken from the experimental $\rho_{ab}(p, T \gtrsim T_c)$. The relation between the time step and the Zn percentage x is listed in Table 1. The arrow indicates $T = T_c$ for x=0, the undoped system.

In Fig.(3) we plot our main results; the theoretical values of $T_c(x)$ extracted from Eq.(1) and Fig.(2) with the experimental data listed in Table 1. We also plot a "pairbreaking" estimation, *i.e.*, $T_c(x) = T_c(0) \times \rho_{ab}(0)/\rho_{ab}(x)$. This linear approximation works well only for x < 3%. At the bottom of Fig.(2) we show results for a film of LASCO with $T_c(x = 0) = 34$ K with experimental data from Ref. [4] and similar calculations but with $T_{PS} \sim 200$ K.

In our approach, the measured onset of Nernst signal [3] $T_{co}(x)$ occurs due to the vortex motion between the

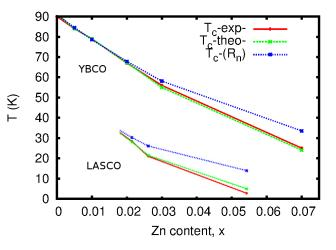


Fig. 3: (Color online) The experimental critical temperature [3, 5] (red), the calculations assuming only the normal resistivity (blue) $\rho_{ab}(p,T \gtrsim T_c)$ and the theoretical T_c using Eq.(1) (green) and the parameters listed in Table 1 for optimum YBCO. At bottom we plot the same for LASCO for x=0.02, 0.025 and 0.055.

patches with higher electronic density that have the larger local *d*-wave amplitude. The Zn doping effect on $T_{co}(x)$ is the same of that on T_c because both depend on the superconducting properties. Concerning the behavior of $T^*(x)$, we do not have a way to calculate this temperature but, if its origin is related to the phase separation, recalling that we use only one single value of $T_{PS} \sim 300 \text{K}$ for Zn doped optimum YBCO, it should be independent of x, as it is measured [1, 3]. On the other hand, if it depends on the superconducting properties it should also decrease, like $T_c(x)$ and the onset of Nernst temperature $T_{co}(x)$. [3,5,6] A more accurate way than resistivity measurements to resolve between these two possibilities is to perform TF- μ SR, similar to what was done on cuprate, [20] to determine if the onset of diamagnetic response depends on the Zn concentration.

Conclusion. – We have proposed that cuprate superconductors undergo a phase separation transition that leads to the formation of incommensurate charge disorder breaking spatial invariance. In this scenario, the Fermi surface rather than being globally defined, changes on nanometer length scales, as observed in some experiments. [7, 12, 18] Contrary to current ideas of competing orders, the charge segregation transition favors the formation of local Cooper pairs and may be the origin of the superconducting state. The electronic regions of low and high density play the hole of grains in a granular superconductor on which T_c is reached by Josephson coupling. This approach explains the STM tunneling asymmetry of cuprates, [18] and several important experiments reporting some sort of inhomogeneous responses. In particular, we show here to

be a key ingredient to reproduce the Zn-doped data on different systems. In the light of the recent incommensurate charge inhomogeneities found in many different cuprate systems, our work furnishes strong evidence of this universal behavior and provides also a simple interpretation to the pseudogap phase above T_c .

* * *

We acknowledges partial financial aid from the Brazilian agencies FAPERJ and CNPq and CAPES.

REFERENCES

- ALLOUL H., BOBROFF J., GABAY M., and HIRSCHFELD P.J., *Rev. Mod. Phys.*, 81 (45) (2009).
- [2] BERNHARD C., TALLON J.L., BUCCI C., DERENZI R., GUIDI G., WILLIAMS G.V.M., NIEDERMAYER CH., Phys. Rev. Lett, 77 (2304) (1996).
- [3] XU Z.A., SHEN J.Q., ZHAO S.R., ZHANG Y.J., and ONG C.K., Phys. Rev. B, 72 (144527) (2005).
- [4] CIEPLAK MARTA Z., ET. AL., App. Phys. Lett., 73 (2823) (1998).
- [5] WALKER D.J.C., MACKENZIE A.P., and COOPER J.R., *Phys. Rev. B*, **51** (15653) (1995).
- [6] ABE Y., SEGAWA K., and ANDO Y., *Phys. Rev. B*, 60 (R15055) (1999).
- [7] MADHAVAN V., HOFFMAN J.E., HUDSON E.W., EISAKI H., UCHIDA S., and DAVIS J.C., *Nature*, **415** (412) (2002).
- [8] GOMES KENJIRO K., PASUPATHY ABHAY N., PUSHP AAKASH, ONO SHIMPEI, ANDO YOICHI, and YAZDANI ALI, *Nature*, 447 (569) (2007).
- [9] MCELROY K., LEE D.H., HOFFMAN J. E., LANG K. M, HUDSON E. W., EISAKI H., UCHIDA S., LEE J., and DAVIS J.C., *Phys. Rev. Lett.*, **94** (197005) (2005).
- [10] PASUPATHY ABHAY N., GOMES KENJIRO K., PARKER COLIN V., WEN JINSHENG, XU ZHIJUN, GU GENDA, ONO SHIMPEI, ANDO YOICHI, and YAZDANI ALI, *Science*, **320** (196) (2008).
- [11] KATO T., MARUYAMA T., OKITSU S., and SAKATA H., J. Phys. Soc. Jpn., 77 (054710) (2008).
- [12] WISE W. D., BOYER M. C., CHATTERJEE KAMALESH, KONDO TAKESHI, TAKEUCHI T., IKUTA H., WANG YAYU and HUDSON E.W., *Nature Physics*, 4 (696) (2008).
- [13] GHIRINGHELLI G., LE TACON M., MINOLA M., BLANCO-CANOSA S., MAZZOLI C, BROOKES N.B., DE LUCA G.M., FRANO A., HAWTHORN D.G., HE F., LOEW T., MORETTI SALA M., PEETS D.C., SALLUZZO M., SU-TARTO R., SAWATZKY G.A., WESCHKE E., KEIMER B. and BRAICOVICH L., Science, 337 (821) (2012).
- [14] CHANG J., BLACKBURN E., HOLMES A.T., CHRIS-TENSEN N.B., LARSEN J., MESOT J., LIANG R., BONN D.A., HARDY W.N., WATENPHUL A., ZIMMERMANN M.V., FORGAN E.M. and HAYDEN S.M., *Nature Physics*, 8 (871) (2012).
- [15] TORCHINSKY D.H., MAHMOOD F., BOLLINGER A.T., BOŻOVIĆ I. and GEDIK N., *Nature Materials*, **12** (387) (2014).
- [16] LE TACON M., BOSAK A., SOULIOU S.M., DELLEA G., LOEW T., HEID R., BOHNEN K.P., GHIRINGHELLI G.,

KRISCH K. and KEIMER B., *Nature Physics*, **10** (52) (2014).

- [17] FRANO A., YEE M.M., YOSHIDA Y., EISAKI H., SCHIERLE E., WESCHKE E., SUTARTO R., HE F., SOUMYA-NARAYANAN A., HE Y., LE TACON M., ELFI-MOV I.S., HOFFMAN J.E., SAWATZKY G.A., KEIMER B. and DAMASCELLI A., Science, 343 (390) (2014).
- [18] AYNAJIAN P., FRANO A., COMIN R., SCHIERLE E., WESCHKE E., GYENIS A., WEN J., SCHNEELOCH J., XU Z., ONO S., GU G., LE TACON M. and YAZDANI A., *Science*, **343** (393) (2014).
- [19] SONIER J.E., ILTON M., PACRADOUNI V., KAISER C.V., SABOK-SAYR S.A., ANDO Y., KOMIYA S., HARDY W.N., BONN D.A., LIANG R. and ATKINSON W.A., *Phys. Rev. Lett.*, **101** (117001) (2008).
- [20] MAHYARI Z.L., CANNELL A., DE MELLO E.V.L., ISHIKADO M., EISAKI H., LIANG R., BONN D.A., HARDY W.N. and SONIER J.E., *Phys. Rev. B*, 88 (144504) (2013).
- [21] DE MELLO E.V.L. and CAIXEIRO E.S., Phys. Rev. B, 70 (224517) (2004).
- [22] DE MELLO E.V.L., KASAL R.B. and PASSOS C.A.C., J. Phys. C.M., 21 (235701) (2009).
- [23] CAHN J.W. and HILLIARD J.E., J. Chem. Phys., 28 (258) (1958).
- [24] DE MELLO E.V.L. and SILVEIRA FILHO O.T., Physica A, 347 (429) (2005).
- [25] DE MELLO E.V.L. and KASAL R.B., Physica C, 472 (60) (2012).
- [26] BROOKS HARRIS A., J. Phys. C: Solid State, 7 (1671) (1974).
- [27] SIGMUND E. and MÜLLER K.A., "Phase Separation in Cuprate Superconductors", () (1993).
- [28] BRAY A.J., Adv. Phys., 43 (347) (1994).
- [29] DE MELLO E.V.L., *Europhys. Lett.*, **98** (57008) (2012).
- [30] DE MELLO E.V.L., Europhys. Lett., 99 (37003) (2012).
- [31] DE MELLO E.V.L. and MÖCKLI D., Europhys. Lett., 102 (17008) (2013).
- [32] HÜFER S., HOSSAIN M.A., DAMASCELLI A. and SAWATZKY G.A., *Rep. Prog. Phys.*, **71** (062501) (2008).
- [33] KETTERSON J.B. and SONG S.N., "Superconductivity", () (1999).
- [34] BARASH Y.S., GALAKTIONOV A.V. and ZAIKIN A.D., *Phys. Rev. B*, **52** (665) (1995).
- [35] BRUDER C., VAN OTTERLO A. and ZIMANYI G.T., Phys. Rev. B, 51 (R12904) (1995).
- [36] AMBEOGAKAR V. and BARATOFF A., Phys. Rev. Lett., 10 (486) (1963).