BUILDING LATE-TYPE SPIRAL GALAXIES BY IN-SITU AND EX-SITU STAR FORMATION

Annalisa Pillepich^{1,2}, Piero Madau², & Lucio Mayer³

¹Harvard–Smithsonian Center for Astrophysics, 60 Garden Street, Cambridge, MA 02138, USA

²Department of Astronomy & Astrophysics, University of California Santa Cruz, 1156 High St., Santa Cruz, CA 95064, USA

³Center for Theoretical Astrophysics and Cosmology, Institute for Computational Science, University of Zurich, Winterthurerstrasse 190, CH-9057 Zurich, Switzerland

Draft version October 8, 2018

ABSTRACT

We analyze the formation and evolution of the stellar components in "Eris", a 120 pc-resolution cosmological hydrodynamic simulation of a late-type spiral galaxy. The simulation includes the effects of a uniform UV background, a delayed-radiative-cooling scheme for supernova feedback, and a star formation recipe based on a high gas density threshold. It allows a detailed study of the relative contributions of "in-situ" (within the main host) and "ex-situ" (within satellite galaxies) star formation to each major Galactic component in a close Milky Way analog. We investigate these two star-formation channels as a function of galactocentric distance, along different lines of sight above and along the disk plane, and as a function of cosmic time. We find that: 1) approximately 70 percent of today's stars formed in-situ; 2) more than two thirds of the ex-situ stars formed within satellites *after* infall; 3) the majority of ex-situ stars are found today in the disk and in the bulge; 4) the stellar halo is dominated by ex-situ stars, whereas in-situ stars dominate the mass profile at distances ≤ 5 kpc from the center at high latitudes; and 5) approximately 25% of the inner, $r \leq 20$ kpc, halo is composed of in-situ stars that have been displaced from their original birth sites during Eris' early assembly history.

Subject headings: Galaxy: formation – Galaxy: halo – galaxies: formation – method: numerical

1. INTRODUCTION

Knowledge of the spatial distribution, kinematics, and chemical composition of stellar populations in the Milky Way galaxy provides invaluable information on the nature of its formation and evolution. In the standard ACDM scenario, hierarchical clustering leads to complex galaxy assembly histories, and the paths leading to the build up of each major stellar component may be different. The thin disk naturally forms from the dissipative infall of gas and angular momentum conservation. But old stars in the thick disk may be brought in by satellites (Abadi et al. 2003) or result from the dynamical heating of the thin stellar disk by minor mergers (e.g., Kazantzidis et al. 2008). The bulge of the Milky Way has signatures of both "classical" and "pseudo-bulges". Classical bulges are thought to form early, before the present disks were actually assembled, and rapidly, perhaps following a major merger with a satellite (Hernquist & Barnes 1991). They may have composite stellar populations made of the stars acquired from the infalling satellites and the newly created stars in the starburst triggered by the mergers (e.g., Zavala et al. 2012). Pseudobulges, on the other hand, may grow slowly through internal secular processes that heat the inner disk (Kormendy & Kennicutt 2004; Athanassoula 2005; Debattista et al. 2006) or form quickly at high redshift via a combination of non-axisymmetric disk instabilities and tidal interactions or mergers (Guedes et al. 2013). Finally, the Galactic stellar halo may form from the disruption of accreted, lower-mass satellites (e.g., Searle & Zinn 1978; Bullock & Johnston 2005; Abadi et al. 2006; Bell et al. 2008; Pillepich et al. 2014b). The same accretion and merger events are thought to be responsible for the displacement of stars formed within the bulge and the thin

disk and found at tens of kpc distance from the Galactic center: these are the so called disk-heated stars, kickedout disk stars, or "in-situ halo stars", the existence of which has been inferred from observations (Carollo et al. 2010; Nissen & Schuster 2010; Dorman et al. 2013) and predicted by simulations (e.g Zolotov et al. 2009; Purcell et al. 2010).

One basic structural distinction to be made is therefore between stars formed "in situ", i.e., from gas condensing within the innermost regions of the main host, and those formed "ex-situ", i.e., in some progenitor satellite dwarf of the parent galaxy. This grouping may be key, e.g., to understand stellar metallicity gradients, abundance ratios, kinematics, ages, degree of substructure, and the importance of dissipative processes in the assembly of each major Galactic component. Recent theoretical studies of the relative contributions of these different star-formation channels have come mostly in two flavors: either via a combination of N-body simulations with semi-analytic models and/or stellar tagging techniques (particle tagging for ex-situ stars only; Cooper et al. 2010, 2013); or via gas dynamics simulations of individual highly-resolved galaxies (Abadi et al. 2006; Zolotov et al. 2009; Tissera et al. 2012, 2013, 2014; Marinacci et al. 2014) and of large samples of galaxies (Oser et al. 2010; Font et al. 2011; McCarthy et al. 2012; Lackner et al. 2012). Some of these works have prevalently focused on the galactic stellar halos. Nevertheless, a comprehensive and coherent picture is still elusive and a series of issues are still pressing: What is the relative importance of accreted, in-situ and satellite stars as a function of distance from the galactic center? How does this balance depend on halo mass? What physical mechanisms are responsible for the displacement of stars within and between its different morphological components? How many satellites contributed to the accreted stellar halo mass, when were they accreted, what were their properties before infall? Are there differences between the stars belonging to surviving self-bound satellites and the debris stars of disrupted accretion events? Are the lowest metallicity stars accreted or formed insitu? Where do we expect to find the oldest stars, in globular clusters, satellite dwarf spheroidals, the halo, or the bulge? Are the most metal-poor stars also the oldest? And how do these predictions depend on the specific merger and star formation histories of individual galaxies?

In this paper, we analyze "Eris", one of the highest resolution, smoothed particles hydrodynamics (SPH) simulations ever run of a Milky Way-like galaxy formed from cosmological initial conditions (Guedes et al. 2011). We investigate the contribution of in-situ and ex-situ stars, first simply as a function of distance and then by distinguishing among the different morphological components. We follow the assembly history of the main host and the two star-formation channels, and keep track of different sub-classes of ex-situ stars to properly describe the complexity of the phenomena under study. Our operational distinction between in-situ and ex-situ stars is meant to properly reflect the chemical and physical properties of the interstellar medium (ISM) out of which stars formed. The high mass, spatial, and time resolution of Eris are unprecedented in this type of analyses. Eris is the first simulated galaxy to satisfy a series of observational constraints for the Milky Way in terms of mass budget in the various components, structural properties, and scaling relations between mass and luminosity. In particular, the combination of resolution and subgrid prescriptions allows to resolve the giant cloud complexes where star formation actually occurs in the ISM, to prevent artificial fragmentation, and to avoid the spurious formation of stars in small gas overdensities at large distances from the natural, dense sites of star-formation activity. All this makes Eris an excellent and reliable tool to understand the interplay between in-situ and ex-situ star formation, and a plausible high-resolution benchmark to aid the comparison across theoretical results and the interpretation of Milky Way's observations.

The plan of the paper is as follows. We introduce the specifics of the simulation, the adopted techniques, and the definitions of in-situ and ex-situ stars in Section 2. In Section 3 we outline the assembly history of our simulated Milky Way analog. Our main results on the interplay between in-situ and ex-situ stars across the main host are given in Section 4. The spatial, kinematics, and chemical properties of in-situ and ex-situ stars are quantified and discussed in Section 5. We briefly discuss our findings in Section 6 and summarize in Section 7.

2. METHODS AND DEFINITIONS

2.1. Simulation

Eris (Guedes et al. 2011) is a cosmological zoom-in simulation of a $M_{\rm vir} = 8 \times 10^{11} {\rm M}_{\odot}$ galaxy halo followed from z = 90 to the present epoch using the parallel TreeSPH code GASOLINE (Wadsley et al. 2004). It includes Compton cooling, atomic cooling, and metallicity-dependent radiative cooling at low temperatures. A uniform UV

background modifies the ionization and excitation state of the gas and is implemented using a modified version of the Haardt & Madau (1996) spectrum. The target halo was selected to have a quiet recent merger history, i.e., to have had no major mergers (mass ratio $\geq 1:10$) after z = 3. The Mpc-size high resolution region was resampled with 13 million dark matter particles and an equal number of gas particles, for a mass resolution of $m_{\rm DM} = 9.8 \times 10^4 \,\mathrm{M_{\odot}}$ and $m_{\rm SPH} = 2 \times 10^4 \,\mathrm{M_{\odot}}$. The gravitational softening length was fixed to 124 physical pc for all particle species from z = 9 to the present time, and evolved as 1/(1+z) at earlier times. Star particles form in cold gas that reaches a density threshold of $n_{\rm SF} = 5$ atoms cm⁻³, and are created stochastically with an initial mass $m_* = 6 \times 10^3 \,\rm M_{\odot}$ distributed following a Kroupa et al. (1993) initial mass function. Supernova (SN) explosions deposit an energy of 8×10^{50} ergs and metals into a "blastwave radius", and the heated gas has its radiative cooling delayed following Stinson et al. (2006). The use of a high threshold for star formation has the effect of increasing the efficiency of SN feedback through the injection of energy in localized high-density regions.

2.2. Halo Finder and Stellar Tracking

We have identified the main halo and its subhalos using the spherical overdensity Amiga Halo Finder (AHF, Gill et al. 2004; Knollmann & Knebe 2009). The AHF uses all particles (dark matter, gas, and stars) to find the centers of halos and subhalos as peaks in the particle density distribution. Spherical symmetry is then assumed to define the boundary of an isolated halo, $R_{\rm vir}$, as the point where the mean average density drops below the overdensity $\Delta_{\rm vir}$ (equal at z = 0 to 364 times the cosmological mean background density). A procedure to remove gravitationally unbound particles is recursively applied based on energy criteria. Effectively, the virial radius of AHF subhalos is defined as the distance of the most distant bound particle to the center of the subhalo. Here, the center of a (sub)halo is chosen as the center of mass of all its bound particles.

We have run the AHF on 400 snapshots between z = 90and z = 0 spaced at time intervals of ~ 30 Myr. This allows us to follow reliably the merger histories of individual subhalos as well as the timelines of stars in the simulation. A catalog of all the luminous satellites ever fallen into the main host was compiled that is complete since redshift 10 and for stellar masses larger than $M_* = 5 \times 10^4 M_{\odot}$ at accretion. Halo infall occurs when the center of a future satellite crosses for the first time the virial radius of the main host. At every snapshot, we flag every star of the simulation with the ID of the smallest bound halo which it is bound to, according to the AHF catalog at that snapshot. For each star, we record its formation time (when the star particle forms out of a gas particle), accretion or infall time (when its host subhalo enters the Milky Way's virial radius), and stripping time (when the star is stripped from its host after infall). Formation times, easily convertible in stellar ages, are sampled more frequently than snapshot outputs, and have an uncertainty of half-a-million years. Accretion and stripping times depend on the frequency of snapshot outputs, with the stripping time of a star being by construction always larger or equal to its accretion time.

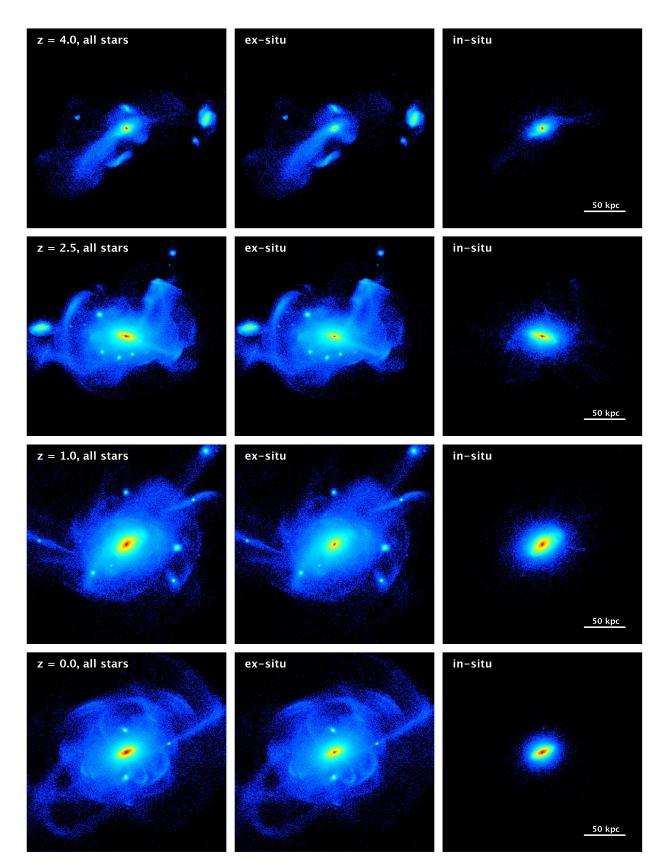


FIG. 1.— Random projection Eris's stellar density field in a (240 comoving kpc)³ box, from $z \sim 4$ (top) to today (bottom). The middle and right columns show only stars formed ex-situ and in-situ, respectively. Surface mass densities range from 100 to $10^8 M_{\odot} kpc^{-2}$.

The orbital properties of the subhalo host at accretion and the energy of its stars determine the difference between accretion and stripping times, which can be as large as a few Gyrs. Stars that form after infall in an orbiting satellite are assigned an accretion time equal to their formation time.

2.3. In-Situ vs. Ex-Situ

We define as "in situ" all stars within Eris' virial radius at the time of analysis that, at the time of formation, were bound only to the main host. Their progenitor gas particles became bound to the parent galaxy either by smooth accretion or following the tidal and ram-pressure gas stripping of satellite systems. Stars within Eris' virial radius that formed in self-bound subhalos either prior or after infall are called "ex situ" (labeled below as *pre-infall* or *post-infall*, respectively). At the time of analysis, ex-situ stars can still be bound to a surviving satellite or be the stellar debris of a disruption event (labeled below as satellite or smooth, respectively). This classification largely ensures that the in-situ and ex-situ stellar channels reflect the kinematics and chemical enrichment properties of the main host and its satellite population, respectively. Some ambiguity still remains in the case of stars that form out of gas that was just stripped from infalling satellites (see also Puchwein et al. 2010; Font et al. 2011) and that has not yet mixed with the surroundings. We assign to the ex-situ (post-infall) category those stars that formed from gas stripped less than 150 Myr earlier; a longer interval between gas stripping and star formation results in in-situ stars instead. This minimal time cutoff is sufficient to prevent those stars – which would otherwise be tagged "in-situ" - to exhibit phase-space properties similar to the satellite gas they originate from, resulting in intriguing yet not-necessarily realistic in-situ stellar streams and in-situ stellar shells reaching galactocentric distances of hundreds of kpc. We have tested a series of choices and found that our results are converged for cutoff times larger than about 100 Myr between gas stripping and star formation.

3. BUILD-UP OF ERIS' STELLAR COMPONENT

At redshift 0, Eris is a late-type spiral galaxy of virial radius $R_{\rm vir} = 235$ kpc and total stellar mass $M_* = 3.9 \times 10^{10} \,\rm M_{\odot}$; the latter is comparable to the Milky Way's $M_* = 4.6 \pm 0.3 \times 10^{10} \,\rm M_{\odot}$ recently determined by Bovy & Rix (2013). The simulated system is resolved with $N_{\rm DM} = 7 \times 10^6$, $N_{\rm gas} = 3 \times 10^6$, and $N_* = 8.6 \times 10^6$ dark matter, gas, and star particles, respectively. Its rotation curve has a value at 8 kpc (the solar circle) of $V_{c,\odot} = 206 \,\rm km \, s^{-1}$, in good agreement with the recent determination of the local circular velocity, $V_{c,\odot} = 218 \pm 6 \,\rm km \, s^{-1}$, by Bovy et al. (2012b). Its total surface mass density, measured within a height of 1.1 kpc above and below the disk plane at the Sun location, is 48 $\rm M_{\odot} pc^{-3}$, remarkably consistent with the range of local surface densities recently derived by Bovy & Rix (2013). Mock *i*-band images show that Eris has an *i*-band absolute magnitude of $M_i = -21.7$, an extended stellar disk of exponential scale length $R_d = 2.5$ kpc, a pseudobulge with Sérsic index n = 1.4, and a

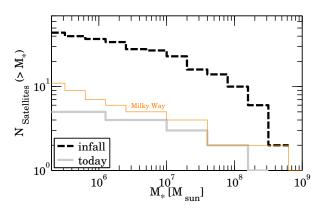


FIG. 2.— Cumulative stellar mass function of Eris satellites within $R_{\rm vir}$ at infall (black-dashed curve) and today (grey solid line). The orange curve denotes the stellar mass function of "classical" Milky Way dwarf satellites (McConnachie 2012).

bulge-to-disk ratio B/D=0.35 (Guedes et al. 2011). As shown in Guedes et al. (2013), a disk-like star-forming structure is already in place at $z \sim 4$, and by $z \sim 3.5$ it has already grown massive enough to dominate the angular momentum distribution of the stellar component. The present-day u - r = 1.52 mag color of Eris is consistent with the colors of galaxies that host pseudobulges (Guedes et al. 2013). Eris's surface brightness profile shows a downbending break at approximately five disk scale lengths, as observed in many nearby spiral galaxies (Pohlen & Trujillo 2006). Eris falls on the Tully-Fisher relation, on the locus of the $\Sigma_{\rm SFR}$ - $\Sigma_{\rm HI}$ plane occupied by nearby spiral galaxies, and on the stellar mass-halo mass relation at z = 0. The predicted correlations of stellar age with spatial and kinematic structures are in good qualitative agreement with the correlations observed for mono-abundance stellar populations in the Milky Way (Bird et al. 2013). Twin simulations of the Eris halo that include metal-dependent radiative cooling at high temperature $(T > 10^4 \text{ K})$ and the explicit diffusion of heat and metals between SPH particles have been shown to reproduce quantitatively the properties of the circumgalactic medium of galaxies at $z \sim 3$ (Shen et al. 2012, 2013).

Figure 1 depicts the evolution from redshift 4 to today of the stellar density field in Eris, projected in a cube of 240 comoving kpc on a side. The three columns compare the contributions from all the stars, the ex-situ stars, and the in-situ stars, using a fixed color scheme that ranges from 10^2 to $10^8 M_{\odot} \text{ kpc}^{-2}$ in surface mass density. At every epoch, the fossil records of past accretion events and mergers are clearly seen in the two left-most columns, at distances between ten and \gtrsim a hundred kpc from the center: incompletely phase-mixed material appears as stellar streams, shells, plumes, tidal tails, and self-bound satellite systems (e.g. Martínez-Delgado et al. 2010).

The cumulative stellar mass function of Eris satellites is plotted in Figure 2. Today, there are only five luminous satellites in Eris, with maximum circular velocities ranging from 8 to 33 km s⁻¹ and stellar masses ranging from 9×10^5 to $2 \times 10^8 M_{\odot}$ in stellar mass. These are the only survivors of approximately 50 luminous subhalos at infall. Perhaps because of the particular assembly history and/or the star formation and feedback prescrip-

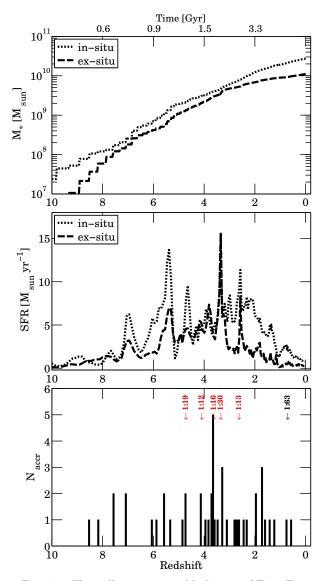


FIG. 3.— The stellar mass assembly history of Eris. Top panel: Stellar mass as a function of redshift for all in-situ and ex-situ stars identified within the virial radius at z = 0. Middle panel: Star formation rates. Bottom panel: Time distribution of Eris accretion events, including only luminous satellites. The red labels marks all the z < 5 luminous mergers with mass ratios larger than 1:30. An accretion event below z = 1 is also marked with the black label (mass ratio) "1:63" as it is among the 5 most luminous satellites ever fallen onto Eris.

tions, Eris shows a deficit of faint satellites relative to the distribution of "classical" luminous Milky Way's dwarfs (see, e.g., McConnachie 2012), a limitation worth keeping in mind when interpreting our results.¹

Details of the star formation history of Eris are given in Figure 3. The top panel shows the assembly history of all in-situ and ex-situ star particles identified today within the virial radius. Approximately 70% of the total stellar mass formed in situ, and two thirds of the ex-situ stars formed after infall, i.e. in satellites that are orbit-

TABLE 1 Eris stellar masses and fractions to total at z = 0, decomposed in the different star-formation modes.

	Stellar Mass $[M_{\odot}]$	Fraction to Total [%]	
All	$3.9 imes 10^{10}$	100	
In-situ	2.7×10^{10}	71.1	
Ex-situ	1.1×10^{10}	28.9	
Ex-situ (pre-infall)	2.9×10^9	7.5	
Ex-situ (post-infall)	8.2×10^9	21.4	
Ex-situ (smooth)	1.1×10^9	27.4	
Ex-situ (satellites)	$5.6 imes10^8$	1.5	

ing or merging with the parent halo. Ex-situ stars that form before infall are associated with 10 main accretion events occurring between redshift 4 and 0.7. The delay between subhalo accretion and stellar stripping is typically 2 billion years at all times after redshift 2.5. In the second and third panels of Figure 3, we report the rates of star formation of in-situ and ex-situ stars and the number of accreted luminous satellites, respectively. In-situ star formation dominates at all redshifts, but for a lapse of time between $4.5 \lesssim z \lesssim 3$ that is characterized by repeated and relatively massive accretion events (see bottom panel). The simulated galaxy is currently forming stars at approximately 1 M_{\odot} yr⁻¹. The in-situ star formation rate is sustained above a level of 5 M_{\odot} yr⁻¹ at all times 5 $\lesssim z \lesssim 2$, with peaks of star formation above $15 \text{ M}_{\odot} \text{ yr}^{-1}$ at z = 5.4, 3.3, and 2.6. Interestingly, two of these peaks occur in correspondence to two major accretion events. Star formation in Eris' progenitor satellites is less bursty and sizeable compared to the main halo: star formation rates in the dwarf population range from 2 to 5 M_{\odot} yr⁻¹ between $z \sim 6$ and $z \sim 2$.

Table 1 summarizes the mass budget among Eris different stellar components at the present epoch. About a quarter of the ex-situ post-infall stars have formed out of gas that was stripped too recently from infalling satellites to have undergone chemical and phase mixing with the surroundings (see Section 2.3). The stellar accretion history of Eris reflects the criteria with which its host halo was selected from a sample of candidates: a Milky Way-size halo with a particularly quiescent merger history. Although dark subhalos are being accreted also at low redshifts, the last luminous satellite fell onto Eris at z = 0.54, 5 billion years ago, with a total mass ratio of 1:180. The most recent merger with mass ratio > 1:20 occurred at z = 2.66; this is also the most massive halo ever accreted by the parent host, with $M_{\rm vir} = 1.8 \times 10^{10} \,\mathrm{M_{\odot}}$ and $M_* = 6.3 \times 10^8 \,\mathrm{M_{\odot}}$ at infall. This massive system is responsible for more than 35 per cent of the ex-situ stars formed after infall. Before getting completely destroyed by $z \sim 1$, it deposits more than $10^9 \,\mathrm{M_{\odot}}$ in stars within the innermost regions of Eris. Eris does not undergo any major > 1:4 merger during its whole assembly history. At z < 5, we count only 5 mergers with mass ratios > 1:30. These are all luminous satellites with infall at z > 2.5.

¹ A lower number of surviving satellites in Eris, however, does not necessarily imply an underestimated or overestimated ex-situ fraction compared to the Milky Way's, as this also depends on the number, mass and star-formation efficiency of satellites ever fallen in onto the Milky Way, for which no observational constraints are available.

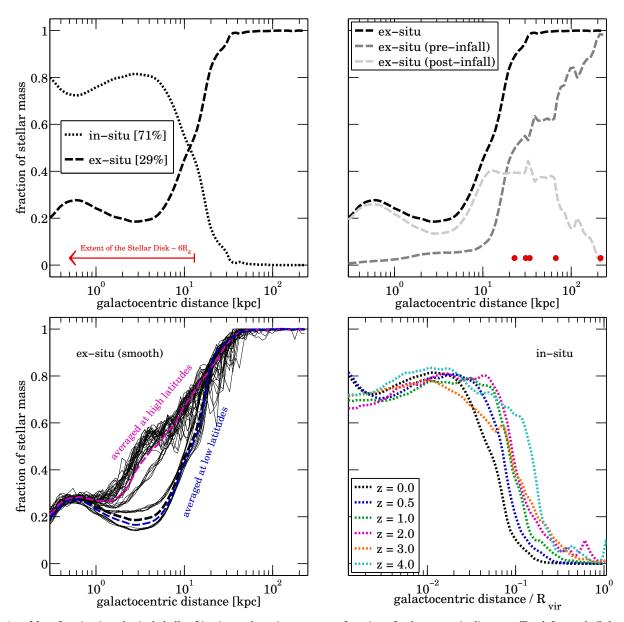


FIG. 4.— Mass fraction in spherical shells of in-situ and ex-situ stars as a function of galactocentric distance. Top left panel: Sphericallyaveraged stellar mass fractions of in-situ (dotted line) and ex-situ (dashed line) stars at z = 0. The label marks the total mass fraction over the whole halo, 71% for in-situ stars and 29% for ex-situ stars. Top right panel: Same for all (black line), pre-infall (dark grey line) and post-infall (light grey line) ex-situ stars. The red filled circles denote the locations of Eris' surviving satellites at z = 0. Bottom left panel: Same for all ex-situ stars not in satellites ("smooth") along different lines of sight. The whole sky average (black line) is compared with mass profiles at high (> 30 degrees from the disk plane, magenta lines) and low (< 30 degrees from the disk plane, blue lines) latitudes. The in-situ contribution drops much faster at high latitudes than along the stellar disk. Bottom right panel: Same for all in-situ stars at different redshifts and as a function of galactocentric distance in units of the virial radius $R_{\rm vir}$. Note that in the two bottom panel we have removed the contribution of satellite stars to the overall normalization so that features along the profiles at fixed redshift reflect the spatial properties of the smooth stellar component.

4. FRACTIONS OF IN-SITU AND EX-SITU STARS

In Figure 4, we show the relative contributions of insitu and ex-situ stars to the total stellar mass as a function of galactocentric distance and cosmic time. The top left panel gives the fractional mass in spherical shells of in-situ and ex-situ stars at z = 0, including stars in satellites. Although in-situ stars dominate the overall stellar mass budget, ex-situ stars prevail at large radii. The transition zone between in-situ and ex-situ dominance is narrow and occurs at about 10 kpc from the center. At radii larger than 30 kpc, the contribution of in-situ stars drops below 5% in mass. Normalized mass profiles for pre- and post-infall ex-situ stars are depicted in the top right panel, together with the location of surviving luminous satellites today. The bump in the ex-situ component within the innermost 1 kpc region comes from stars brought into the bulge by a massive luminous satellite that continued forming stars until redshift 1 while spiralling down after infall, and that was ultimately disrupted. There is a second bump in the contribution of ex-situ post-infall stars at distances $\gtrsim 30$ kpc that is associated with the two most massive satellites surviving today and visible in the density maps of Figure 1 (the other satellites are too small to leave a prominent signature in the mass profiles). The two subhalos are characterized by 10-billion-years prolonged star formation histories, with about 2×10^9 M_{\odot} in stars formed and subsequently stripped after infall. The contribution of post-infall ex-situ stars undergoes a sharp drop at distances larger than 60-70 kpc for two main reasons: 1) the bulk of such stars are formed within a handful of the most massive satellites that quickly spiral in toward the center owing to dynamical friction and that thereby leave less sizable debris at large distances; and 2) bursts of star formation in such massive satellites appear to occur following their pericenter passages, never larger than a few tens of kpc.

To quantify the lumpiness and asymmetry of the stellar halo visible by eye in Figure 1, we show in the bottom left panel of Figure 4 the profiles of ex-situ stars along lines of sight at different azimuthal and polar angles relative to Eris' stellar disk. The observer has been located at the galaxy center. Owing to the presence of the stellar disk, the in-situ to ex-situ balance is strikingly different at distances smaller than ~ 20 kpc, with the in-situ (exsitu) contribution decreasing (increasing) much faster at high than at low latitudes: the transition between in-situ and ex-situ stars occurs at about 3-5 kpc from the center along directions perpendicular to the disk. Spherical symmetry does not hold even at galactocentric distances larger than ~ 15 kpc: the scatter and variety in the lineof-sight profiles at high latitudes demonstrate that finegrained structures such as stellar streams and shells are also visible in the ex-situ vs. in-situ balance. Finally, the bottom right panel depicts the spherically-averaged mass profiles of in-situ stars at different redshifts. Note how the in-situ fractional contribution can be several times larger at early times than today for distances greater than 0.02 $R_{\rm vir}$. The transition radii where ex-situ stars start dominating the mass profile are different at different redshift, yet always in the range between ~ 10 and 20 comoving kpc at z < 4. We expand on these features in the next section.

4.1. Time Evolution

Figure 5 tracks the evolution of the global in-situ mass fraction (top panel), ex-situ mass fraction (middle panel), and of the transition radius between in-situ and ex-situ domination (bottom panel), as a function of redshift. In what follows, we adopt an evolving boundary equal to $0.06 R_{\rm vir}$ to separate stars belonging to the "inner" and "outer" regions of the galaxy: at z = 0, such boundary corresponds to 15 kpc, the extent of Eris' stellar disk (about 6 times the disk scale length). The in-situ mass fraction remains between 60 and 80% of the total at all epochs, with a shallow minimum around the epoch of merger activity at $z \sim 3$, when the ex-situ fraction is maximized. Note how, beyond the extent of the z = 0stellar disk, the contribution of ex-situ stars reaches a local minimum around $z \sim 1.1$: this is the time when the most massive satellite finally merges with the main host, after having repeatedly perturbed its innermost regions for the preceding $\sim 10^9$ years. After $z \sim 1$, the exsitu outer component steadily grows up to the current

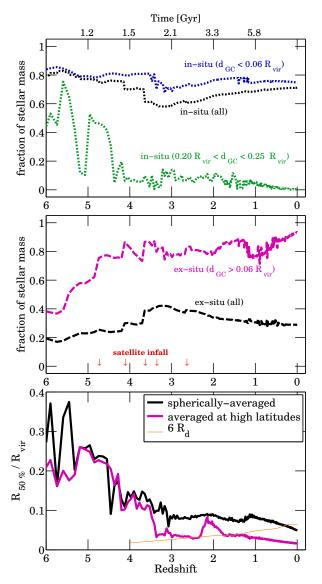


FIG. 5.— Top panel: Evolution of the in-situ mass fraction as a function of redshift within the halo (dotted black curve), within the inner $0.06R_{\rm vir}$ (i.e. 15 kpc or 6 disk scale lengths at z = 0, blue dotted curve), and across a spherical shell between 0.2 and 0.25 $R_{\rm vir}$ from the galaxy center (green dotted line). Middle panel: Evolution as a function of redshift of the ex-situ mass fraction within the halo (black dashed curves) and within the volume beyond $0.06R_{\rm vir}$. The red arrows mark the more important mergers characterizing Eris' assembly history. Bottom panel: Radius (in units of $R_{\rm vir}$) where the in-situ and ex-situ stellar densities are equal, as a function of redshift. For reference, Eris' disk scale length (Guedes et al. 2013), multiplied by 6, is shown by the solid thin orange line.

~90 percent for all stars at $d_{\rm GC} > 0.06 R_{\rm vir}$, during the long, recent period of relatively quiet accretion history when no satellite –luminous nor dark– plunges at small impact parameters towards Eris' center. Conversely, the contribution of in-situ stars to the outer regions of Eris was as large as 20-25 percent, several times higher than their current balance today. The picture presented so far, where the ex-situ to in-situ balance in different regions of the galaxy is modulated by the merger history of the host, suggests the possibility that in-situ stars may be displaced by several kpc from their birth sites during the

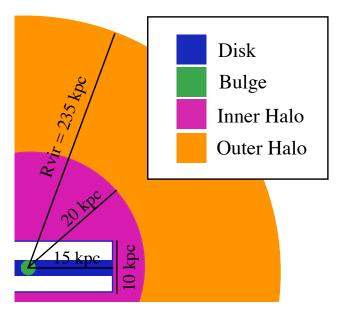


FIG. 6.— Schematic illustration of the simple spatial decomposition adopted in this analysis for Eris. See text for details.

early assembly history of Eris.²

Finally, in the bottom panel of Figure 5, the evolution of the transition scale between in-situ and ex-situ stars (the radius where the local density of in-situ stars drops below 50% of the total) is given as a function of redshift, in units of Eris' time-varying virial radius. This transition scale is shown in the case of stellar densities that are spherically-averaged across the whole sky, and at high galactic latitudes from Eris's stellar disk. This is well defined since $z \sim 3.5$ and is aligned to today's stellar plane since $z \sim 2$, when it temporarily flips by almost 90 degrees (causing the bump in the magenta curve). Below redshift 2, the transition radius between in-situ and ex-situ stars remains approximately constant. After the last satellite sinks into the central regions of the system at $z \sim 1$, the transition radius decreases slowly from 7% of the virial radius to today's 5%, as in-situ stars displaced from their birth sites at early times appear to fall back towards the center of Eris.

4.2. In-Situ and Ex-Situ By Components

We complete our description of the interplay between ex-situ and in-situ stars by providing their relative contributions within the different morphological stellar components: disk, bulge, inner, and outer halo. We opt for a simple spatial decomposition rather than one based on stellar kinematics, chemical properties, or photometry. Such decomposition is easily reproducible by observers and allows us to predict potential trends in the bulk properties of the Milky Way's components without being biased a priori towards specific regions of the stellar-property space.

The adopted decomposition is schematically illustrated in Figure 6. The coordinate system is defined by the angular momentum of Eris' stellar disk, identified by the orbital circularity as in Guedes et al. (2011, 2013): this is the only kinematically derived quantity. A sphere of 1.5 kpc radius around the center of mass of Eris' halo is termed the *bulge*. The stellar *disk* is a cylinder of ± 1.5 kpc thickness and 15 kpc radius: it includes the so-called thin and thick disks and excludes the bulge. To avoid interpretation difficulties, we exclude from our analysis a cylindrical, 10 kpc-thick region around the disk. All the volume beyond such "transition" region is called the *halo*. Following Carollo et al. (2010), we distinguish between the inner halo within 20 kpc from the center and the *outer halo* beyond: we do so to study possible trends at large galactocentric distances. As seen above, the separation between an inner and an outer halo cannot be motivated in Eris by the transition from an in situ-dominated to an ex situ-dominated regime, as this occurs at 11 kpc (spherically-averaged) and 5 kpc (along directions perpendicular to the disk). Our decomposition is a good proxy of more sophisticated kinematic+photometric decompositions, which yields in Eris a disk scale height and disk length at z = 0 of 490 pc and 2.5 kpc, respectively (Guedes et al. 2011; Bird et al. 2013). The mass of the so-defined outer stellar halo, excluding satellites, is $\sim 1.3 \times 10^9 M_{\odot}$, in good agreement with observational estimates of the Galactic stellar halo (of order $10^9 M_{\odot}$ Morrison 1993; Bell et al. 2008; Deason et al. 2012; Rashkov et al. 2013).

As detailed in Table 2, 87 percent of the stellar mass in Eris resides within the bulge and the disk, whereas the stellar halo accounts for only 6 percent of the total. More than one fifth of the disk and bulge stellar content is composed by ex-situ stars (23 and 24 percent respectively). Conversely, ex-situ stars make approximately 75 and 97 percent of the inner and outer halo, respectively. Interestingly, there are at present four times more ex-situ mass in the disk and in the bulge than in the halo. A quarter of the inner halo is composed of in-situ stars that have been displaced from their original birth, even though these account for only a few times $10^8 M_{\odot}$ in stellar mass. Finally, about 20 percent of the outer stellar halo mass is enclosed in five self-bound satellites with infall redshift ≤ 1.6 .

5. STELLAR PROPERTIES AND OBSERVATIONAL SIGNATURES

As they depend on the star-formation history of the main host, in-situ stars are expected to span a variety of ages, metallicities, and kinematic properties. Similarly, the properties of ex-situ stars mirror the star-formation histories of satellite dwarfs before and after infall. In this section we measure such properties in Eris' stars and discuss them in light of recent observations of the Milky Way stellar disk and halo. We characterize each star in the simulation by the following quantities: galactocentric distance, galactocentric radial velocity, formation redshift or age, iron abundance, and orbital circularity. The orbital energy of a star is closely connected to its radial velocity, while the orbital circularity encodes information

 $^{^2}$ Note that the displacement of disk stars due the presence of spiral density waves (radial migration, either inwards and outwards) is the manifestation of a different phenomenon than the one we are witnessing here: although certainly in place, radial migration can justify displacements only by up to the extent of the stellar disk. Moreover, spiral-induced resonances associated with radial migration cannot alone justify the thickening and heating of a stellar disk (see Vera-Ciro et al. 2014), let alone displacements by many kpc beyond the disk scale-height of Eris.

 TABLE 2

 Stellar masses, in-situ and ex-situ fractions in each major stellar component.

	Milky Way	Disk	Bulge	Inner Halo	Outer Halo
Total stellar mass	$3.9\times10^{10}\rm M_{\odot}$	$1.9\times10^{10}\rm M_{\odot}$	$1.5\times10^{10}\rm M_{\odot}$	$7.8\times10^8{\rm M}_\odot$	$1.7\times10^9{\rm M}_\odot$
In-situ Ex-situ Ex-situ (satellites)	$\begin{array}{c} 71 \ \% \\ 29 \ \% \\ 1.5 \ \% \end{array}$	$77\ \%$ $23\ \%$	76 % 24 %	25 % 75 %	$3\% \\ 97\% \\ 21\%$

about orbital angular momentum and eccentricity. Here, we define a star's circularity ϵ as the ratio between its angular momentum component along the stellar disk axis and the angular momentum it would have if it was on a circular orbit at the given radius, i.e., $\epsilon \equiv J_z/J_c(r_*)$. For a rotationally-supported stellar component (as the thin disk), the circularity distribution peaks at $\epsilon = 1$; a positive circularity denotes an orbit corotating with the disk, while a negative value implies counter rotation.

In Figure 7, the aforementioned stellar characteristics are shown for in-situ and ex-situ stars, as a function of galactocentric distance, color-coded according to stellar densities per logarithmic bin in distance. The radial velocity-distance plot for ex-situ stars (top right panel) is a typical phase-space diagram (e.g. Bullock & Johnston 2005), which reveals surviving satellites as well as longlived fine-grained structures such as shells and streams (in configuration space). A population of "hot" ex-situ stars can be identified in the disk, at small galactocentric distances: these are stars brought in corotating, circular orbits by the last significant merger at redshift 1 ("exsitu disk"), which is also responsible for the formation of a light dark-matter disk in Eris (Pillepich et al. 2014a).

Ex-situ stars are typically older than in-situ, with a median age of 11.3 Gyr compared to 9.8 Gyr. The age distribution of ex-situ stars is broadened towards young ages by star formation that occurs in satellites after infall. Distant "smooth" halo stars have median ages that decline from 11.2 Gyr at 20 kpc (inner halo) to 9.8 Gyr at 70 kpc (outer halo). The median age in Eris' inner halo is in close agreement with the age of the inner halo of the Milky Way, 11.4 ± 0.7 Gyr (Kalirai 2012), whereas the same Milky Way's observations seem to suggest an even older outer stellar halo. However, the mean ages we measure in the whole inner and outer halos (10.3)and 9.9 Gyr, respectively) are actually indistinguishable in light of their large standard deviations, 2.6 and 1.8 Gyrs respectively. At fixed (large) galactocentric distance, in-situ stars have median ages that are systematically younger than their ex-situ neighbors, by about 2.5-3 Gyr. This observation per se does not support the popular picture of a younger, inner halo dominated by in-situ stars, but may provide some insight on the mechanisms at play.

All the surviving satellites in our simulation are characterized by extended star formation histories, with durations spanning from about 3 to about 10 Gyrs: these can be seen as vertical stripes in the second panel from the top on the right (Figure 7). None of the satellites is currently star forming, but the two most massive surviving dwarfs at z = 0 have stellar populations as young as 1 or 2 Gyrs. Although it is possible that the adopted numerical SPH scheme may artificially underestimate the impact of ram-pressure stripping on the gaseous content of orbiting subhalos (see e.g. Sijacki et al. 2012), we note here that our simulated satellites appear broadly consistent with resolved stellar population studies of Local Volume dwarfs (Weisz et al. 2011, 2014), which also show the signatures of extended star-formation activity.

The in-situ metallicity distribution peaks at [Fe/H] = -0.5, while its median vary from [Fe/H] = -0.4 in the innermost regions of the galaxy, to about [Fe/H] = -1.3at 10 kpc. Whereas the metallicity trend and slope is in qualitative agreement with observations of disk galaxies, we note that the simulated abundances are systematically lower by 0.5 in [Fe/H] than the measured metallicities in the Galaxy's disk (e.g. Bovy et al. 2012a; Cheng et al. 2012, from SEGUE data). This is likely caused by the steep Kroupa et al. (1993) IMF adopted for the Eris run, which produces IMF-averaged metal yields that are a factor of 3 smaller compared to more recent determinations. Ex-situ stars are more metal-poor than in-situ, with a distribution that peaks at [Fe/H] = -0.9 and is less skewed towards high abundances. The inner and outer halos of Eris have mean iron abundances of [Fe/H] = -1.5 and [Fe/H] ~ -1.3 , respectively, with broad distributions. This appears partially in contrast with halo stars measurements by, e.g., Carollo et al. (2007) or An et al. (2013), who identify a negative metallicity trend from the inner, $[Fe/H] \sim -1.6$, to the outer, $[Fe/H] \sim -2.0$ halo. It is unclear at this stage whether the discrepancy is caused by our (non-standard) definition of inner halo or by a different assembly history between Eris and the Milky Way. We note, however, that our metallicity profiles in the stellar halo are consistent with the results of other numerical works, where metallicity gradients in the galaxy outskirts vary with the accretion history (Tissera et al. 2013, 2014), but where median iron abundances are never lower than -1.5 when averaged over the whole volume of the outer halo (e.g. Font et al. 2006, 2011).

Finally, the bottom panels of Figures 7 depict the distributions of circularity. Eris in-situ stars features a sizeable rotationally-supported disk-like structure $(\epsilon = 1)$ with a subdominant non-rotating bulge $(\epsilon = 0)$. At distances $\gtrsim 10$ kpc, in-situ stars are distributed rather symmetrically around $\epsilon = 0$, with only a modest hint of prograde rotation: from their kinematics prop-

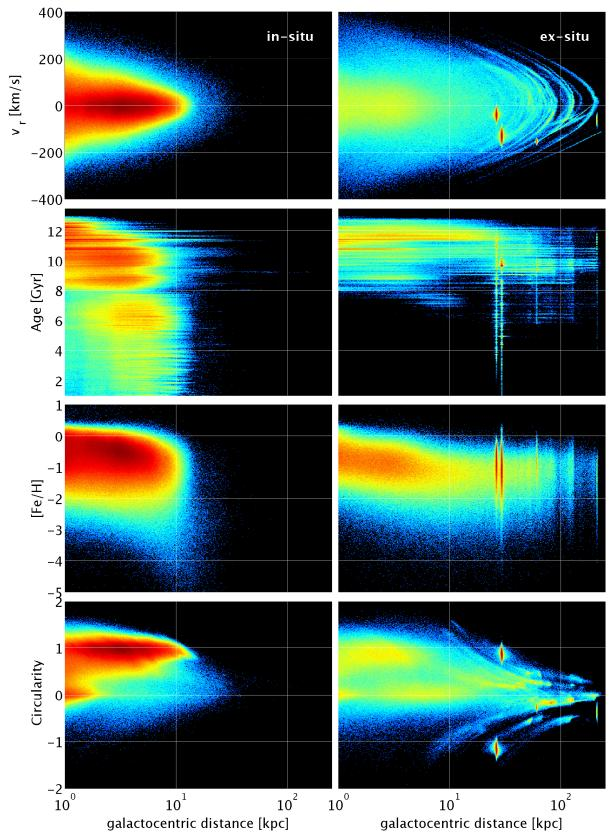


FIG. 7.— Present-day distributions of in-situ (left panels) and ex-situ (right panels) stars in Eris. From top to bottom: distribution in the radial velocity-distance, age-distance, metallicity-distance, and circularity-distance plane, color-coded according to stellar densities per logarithmic bin in distance. The ex-situ category includes stars in self-bound satellites, readily visible as localized overdensities at a fixed distance.

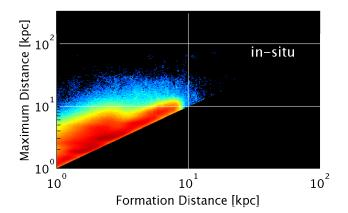


FIG. 8.— Maximum distance from the center of Eris reached by in-situ stars across their lifetimes vs. their distance at formation. Units are in physical kpc, color coded according to the stellar densities per logarithmic bin in distance (dark red corresponds to more than 10^3 stars per squared bin with $\Delta(\log_{10}d[kpc]) = 0.006$).

erties only, they appear rather indistinguishable from the background of ex-situ stars at similar locations. Structures in the circularity-distance plane of ex-situ stars are more complex, with both satellites and debris stars retaining the orbital and phase-space properties of the associated accretion event. Satellites are accreted both in a corotating as well as in a counter rotating fashion relative to the stellar disk. At small distances, the ex-situ distribution is strongly shifted towards positive circularities because dynamical friction is more efficient at dragging towards the disk plane incoming satellites that are on prograde orbits relative to the disk.

6. DISCUSSION

In the previous sections, we have shown two interesting features of the stellar spatial distribution in Eris: 1) in-situ stars, which formed within the innermost regions of the galaxy, can be found far in the stellar halo, tens of kpc away from their original birth sites; 2) ex-situ stars, formed within satellite galaxies before or after infall, can be found today in the disk and bulge of the main host. The same mergers which bring ex-situ stars towards the baryonic disk are also responsible for the displacement of in-situ stars into the halo. While the details of the heating process will be addressed in another paper, Figure 8 demonstrates that many in-situ stars effectively travel large distances from their formation sites during their lifetimes. There we show that in-situ stars indeed formed in the highest density regions of the simulated galaxy, i.e. within 10-12 physical kpc away from the galactic center (about 5-6 times the scale length of Eris' stellar disk today). Moreover, our analysis suggests that some in-situ stars have traveled during their lifetime to even larger galactocentric distances than where we find them today: more than $10^9 M_{\odot}$ in-situ stars have traveled to distances $\gtrsim 12$ physical kpc during Eris assembly history, even though this number drops to about $10^8 M_{\odot}$ for maximum distances larger than 20 physical kpc.

7. SUMMARY

We have analyzed the assembly history of the stellar components in "Eris", a cosmological N-body+SPH simulation of a close Milky Way analog. The combination of high mass, spatial, and time resolution allows a detailed study of the relative contributions of in-situ star formation within the main host and ex-situ star accretion from satellite galaxies. The classification adopted for this study is meant to ensure that the chemical and physical properties of the two categories naturally reflect the characteristics of the ISM out of which they have formed. We have identified and kept track of different sub-categories of ex-situ stars, including a smooth component consisting of tidally-striped stars, those still belonging to surviving satellites at the present epoch, stars formed before vs. those formed after infall.

We have investigated the balance between the in-situ and ex-situ channels, as a function of galactocentric distance and among the different morphological stellar components of the galaxy. Our main results with Eris can be summarized as follows:

- Approximately 70 percent of today's stars formed in-situ, and more than two thirds of the ex-situ stars formed within satellites *after* infall (Table 1);
- Both in-situ and ex-situ stars have undergone sizable galactocentric displacements during their lifetimes: the majority of Eris' ex-situ stars are found today in the disk and in the bulge, whereas approximately 25% of the inner (≤ 20 kpc) halo is composed of in-situ stars that have been displaced from their original birth sites during Eris' early assembly history (Table 2);
- The stellar halo which by our definition accounts for only 6 percent of the total stellar mass – is dominated by ex-situ stars, whereas in-situ stars dominate the mass profile at distances ≤ 5 kpc from the center at high latitudes (Figure 4);
- The transition radius where the local density of insitu stars drops below 50 percent of the total appears to be only mildly dependent on the merger history of the host halo, and it measures $\lesssim 5$ percent of the virial radius at all times after redshift 3-4 (Figure 5);
- Across the whole galaxy, ex-situ stars are on average 1.5 Gyr older and more metal poor than in-situ stars: their distributions are broad, and skewed towards the young and metal-rich tails by those stars formed within orbiting satellites with *extended* star formation histories (Section 5);
- The circularity distribution of ex-situ and in-situ stars plotted as a function of current distance from the center encodes a wealth of information: the stellar halo in Eris appears a multicomponent ensemble with both smooth and localized phase-space structures in both prograde and retrograde orbits with respect to the stellar disk (Figure 7).

Our analysis of Eris' assembly and star-formation history shows that infalling satellites spanning the whole

mass-ratio range contribute to the build-up of the stellar halo, whereas the more massive satellites are responsible for both depositing ex-situ stars within the innermost regions of the galaxy and for displacing in-situ stars from their original birth sites. Additional work is required to understand the physical mechanism responsible for the lifting of in-situ disk stars into the halo, and to quantify the impact on our findings of 1) different halo masses, 2) diverse, more violent merger histories, and 3) alternative implementations of the star formation efficiencies in dwarf galaxies at high redshifts, for which observations

- Abadi, M. G., Navarro, J. F., & Steinmetz, M. 2006, MNRAS,
- 365, 747 Abadi, M. G., Navarro, J. F., Steinmetz, M., & Eke, V. R. 2003, ApJ, 597, 21

- ApJ, 597, 21
 An, D., et al. 2013, ApJ, 763, 65
 Athanassoula, E. 2005, MNRAS, 358, 1477
 Bell, E. F., et al. 2008, ApJ, 680, 295
 Bird, J. C., Kazantzidis, S., Weinberg, D. H., Guedes, J., Callegari, S., Mayer, L., & Madau, P. 2013, ApJ, 773, 43
 Bovy, J., & Rix, H.-W. 2013, ApJ, 779, 115
 Bovy, J., Rix, H.-W., & Hogg, D. W. 2012a, ApJ, 751, 131
 Bovy, J., et al. 2012b, ApJ, 759, 131
 Bullock, J. S., & Johnston, K. V. 2005, ApJ, 635, 931
 Carollo, D., et al. 2007, Nature, 450, 1020

- Carollo, D., et al. 2007, Nature, 450, 1020

- Carollo, D., et al. 2007, Nature, 450, 1020
 2010, ApJ, 712, 692
 Cheng, J. Y., et al. 2012, ApJ, 752, 51
 Cooper, A. P., D'Souza, R., Kauffmann, G., Wang, J., Boylan-Kolchin, M., Guo, Q., Frenk, C. S., & White, S. D. M. 2013, arXiv.org, 6283
 Cooper, A. P., et al. 2010, MNRAS, 406, 744
 Deason, A. J., et al. 2012, MNRAS, 425, 2840
 Debattista, V. P., Mayer, L., Carollo, C. M., Moore, B., Wadsley, J., & Quinn, T. 2006, ApJ, 645, 209
 Dorman, C. E., et al. 2013, arXiv.ore, 4179

- Dorman, C. E., et al. 2013, arXiv.org, 4179 Font, A. S., Johnston, K. V., Bullock, J. S., & Robertson, B. E.
- 2006, ApJ, 646, 886
 Font, A. S., McCarthy, I. G., Crain, R. A., Theuns, T., Schaye, J., Wiersma, R. P. C., & Dalla Vecchia, C. 2011, MNRAS, 416, 2802
- Gill, S. P. D., Knebe, A., & Gibson, B. K. 2004, MNRAS, 351, 399 Guedes, J., Callegari, S., Madau, P., & Mayer, L. 2011, ApJ, 742,
- Guedes, J., Mayer, L., Carollo, M., & Madau, P. 2013, ApJ, 772,
- 36 Haardt, F., & Madau, P. 1996, ApJv.461, 461, 20
- Hernquist, L., & Barnes, J. E. 1991, Nature (ISSN 0028-0836), 354, 210

- Kalirai, J. S. 2012, Nature, 486, 90
 Kazantzidis, S., Bullock, J. S., Zentner, A. R., Kravtsov, A. V., & Moustakas, L. A. 2008, ApJ, 688, 254
- Knollmann, S. R., & Knebe, A. 2009, ApJSupplement, 182, 608 Kormendy, J., & Kennicutt, R. C. J. 2004, Annual Review of
- Astronomy & Astrophysics, 42, 603 Kroupa, P., Tout, C. A., & Gilmore, G. 1993, MNRAS(ISSN 0035-8711), 262, 545 Lackner, C. N., Cen, R., Ostriker, J. P., & Joung, M. R. 2012,
- MNRAS, 425, 641

are still ambiguous.

Support for this work was provided by the NSF through grants OIA-1124453 and AST-1229745, and by NASA through grant NNX12AF87G. The Eris Simulation was carried out at NASA's Pleiades supercomputer. AP thanks Alexander Knebe for providing support and input on the Amiga Halo Finder, and Sijing Shen, Alis Deason, Ryan Cooke, and Connie Rockosi for many stimulating discussions on the topic of this paper.

REFERENCES

- Marinacci, F., Pakmor, R., & Springel, V. 2014, MNRAS, 437,
- 1750
- 1750
 Martínez-Delgado, D., et al. 2010, AJ, 140, 962
 McCarthy, I. G., Font, A. S., Crain, R. A., Deason, A. J., Schaye, J., & Theuns, T. 2012, MNRAS, 420, 2245
 McConnachie, A. W. 2012, AJ, 144, 4
 Morrison, H. L. 1993, AJ(ISSN 0004-6256), 106, 578
 Nissen, P. E., & Schuster, W. J. 2010, å, 511, L10
 Oser, L., Ostriker, J. P., Naab, T., Johansson, P. H., & Burkert, A. 2010, ApJ, 725, 2312
 Pillepich, A., Kuhlen, M., Guedes, J., & Madau, P. 2014a, ApJ, 784, 161

- 784, 161
- Pillepich, A., et al. 2014b, arXiv.org, 1174
- Pohlen, M., & Turjillo, I. 2006, å, 454, 759
 Puchwein, E., Springel, V., Sijacki, D., & Dolag, K. 2010, MNRAS, 406, 936
 Purcell, C. W., Bullock, J. S., & Kazantzidis, S. 2010, MNRAS,
- 404, 1711
- Rashkov, V., Pillepich, A., Deason, A. J., Madau, P., Rockosi, C. M., Guedes, J., & Mayer, L. 2013, ApJLetters, 773, L32
 Searle, L., & Zinn, R. 1978, ApJ, 225, 357

- Stenle, L., & Zhill, R. 1978, ApJ, 229, 357
 Shen, S., Madau, P., Aguirre, A., Guedes, J., Mayer, L., & Wadsley, J. 2012, ApJ, 760, 50
 Shen, S., Madau, P., Guedes, J., Mayer, L., Prochaska, J. X., & Wadsley, J. 2013, ApJ, 765, 89
 Sijacki, D., Vogelsberger, M., Kereš, D., Springel, V., & Hernquist, L. 2012, MNRAS, 424, 2999
 Stinson, G., Seth, A., Katz, N., Wadsley, J., Governato, F., & Quinn, T. 2006, MNRAS, 373, 1074
 Tissera, P. B., Beers, T. C., Carollo, D., & Scannapieco, C. 2014, MNRAS, 376
 Tissera, P. B., Scannapieco, C. Beers, T. C. & Carollo, D. 2013
- MNRAS, 510
 Tissera, P. B., Scannapieco, C., Beers, T. C., & Carollo, D. 2013, MNRAS, 432, 3391
 Tissera, P. B., White, S. D. M., & Scannapieco, C. 2012, MNRAS, 420, 255
 Vera-Ciro, C., D'Onghia, E., Navarro, J., & Abadi, M. 2014, arXiv perg. 2217
- arXiv.org, 3317 Wadsley, J. W., Stadel, J., & Quinn, T. 2004, New Astronomy, 9,
- 137
- Weisz, D. R., Dolphin, A. E., Skillman, E. D., Holtzman, J., Gilbert, K. M., Dalcanton, J. J., & Williams, B. F. 2014,
- Weisz, D. R., et al. 2011, ApJ, 739, 5
 Zavala, J., Avila-Reese, V., Firmani, C., & Boylan-Kolchin, M. 2012, MNRAS, 427, 1503
 Zolotov, A., Willman, B., Brooks, A. M., Governato, F., Brook, C. P. Horge, D. W. Owing, T. & Stingon, C. 2000, ApJ, 702
- C. B., Hogg, D. W., Quinn, T., & Stinson, G. 2009, ApJ, 702, 1058